S [42 (HA301)



MINISTRY OF HEALTH

BRITISH LIBRARY

1.1AN 1948

OF POLITICAL AND ECONOMIC SCIENCE.

Housing Return for England and Wales 30th November, 1947

> Presented by the Minister of Health to Parliament by Command of His Majesty December 1947

LONDON
HIS MAJESTY'S STATIONERY OFFICE

NINEPENCE NET

Cmd. 7288

## Total Provision of Housing Accommodation in Great Britain as at 30th November, 1947

#### SUMMARY

The total number of new permanent houses, flats, temporary houses and other family units of accommodation provided has been as follows:—

| to been as tollows and a   | At 30th                              | Novemb                     | er, 1947                             | For the month of<br>November, 1947 |                  |                             |  |
|--|--------------------------------------|----------------------------|--------------------------------------|------------------------------------|------------------|-----------------------------|--|
| The Street of th | England<br>and<br>Wales              | Scotland                   | Great<br>Britain                     | England<br>and<br>Wales            | Scotland         | Great<br>Britain            |  |
| New Permanent Houses  Local Authorities*  Under Licence  Housing Associations  Government Departments  Rebuilding war destroyed houses—  | 90,734<br>55,195<br>845<br>542       | 13,685<br>1,816<br>16<br>2 | 104,419<br>57,011<br>861<br>544      | 10,238<br>2,357<br>66<br>78        | 1,257<br>87<br>— | 11,495<br>2,444<br>66<br>78 |  |
| Local Authorities<br>Under Licence   | 5,391<br>11,515                      | 382<br>31                  | 5,773<br>11,546                      | 312<br>879                         | 3                | 316<br>882                  |  |
| Total  | 164,222                              | 15,932                     | 180,154                              | 13,930                             | 1,351            | 15,281                      |  |
| Temporary Houses Local Authorities Government Departments  | 111,553                              | 23,326<br>66               | 134,879                              | <sup>2</sup> ,354                  | 882              | 3,236                       |  |
| Use of Existing Premises Conversions and adaptations—  | ed flui                              | 11 22 VA                   | esaliter<br>erm                      | intervel.                          | destruction of   |                             |  |
| Local Authorities Under Licence Government Departments Repair of unoccupied war  | 35,013<br>22,478<br>120              | 2,639<br>6                 | 35,059<br>25,117<br>126              | 613<br>1,294<br>43                 | 138              | 613<br>1,432<br>43          |  |
| damaged dwellings— Local Authorities Under Licence Requisitioned Properties Temporary huts   | 108,221<br>21,823<br>27,753<br>3,480 | 3,298                      | 108,221<br>21,823<br>31,051<br>3,480 | 662<br>1,306<br>140                | 8                | 662<br>1,306<br>148         |  |
| Service Camps— Local Authorities Government Departments  | 13,862                               | 1,786                      | 15,648                               | 579<br>8                           | - 49<br>         | 530                         |  |
| Grand Total  | 509,095                              | 47,099                     | 556,194                              | 20,932                             | 2,338            | 23,270                      |  |

<sup>\*</sup> In Scotland, includes houses completed by Scottish Special Housing Association.
(...) represents "Not available".
(—) represents "Nil".

# Housing Return for England and Wales as at 30th November, 1947

This return is the twenty-third of a series of monthly progress statements on housing in England and Wales. The figures in the present return show the position up to 30th November, 1947, and relate from 1st April, 1945. The return includes an Appendix A giving general tables relating to England and Wales as a whole and to various subdivisions by types of authority and by geographical distribution.

A detailed statement for each of the 1,469 housing authorities will shortly be published as a separate document (Appendix B.).

## TOTAL PROVISION OF HOUSING ACCOMMODATION SUMMARY

The total number of new permanent houses, flats, temporary houses and other family units of accommodation provided has been as follows:—

| TAGE CONTROL TAGE  | At              |           | At              |               |                 |              |
|--|-----------------|-----------|-----------------|---------------|-----------------|--------------|
|  | 31st Oct        | tober,    | 30th, November, |               | Increase        |              |
|  | 1947            |           | 1947            |               |                 |              |
| New Permanent Houses   |                 |           |                 |               | 0               |              |
| Local Authorities  | 80,496          |           | 90,734          |               | 10,238          |              |
| Private Builders under licence   | 52,838          |           | 55,195          |               | 2,357           |              |
| Housing Associations   | 779             |           | 845             |               | 66<br>78        |              |
| Government Departments   | 464             |           | 542             |               | 10              |              |
| Rebuilding of war destroyed  |                 |           |                 | , , , , ,     |                 |              |
| houses   |                 |           | F 20T           |               | 312             |              |
| Local Authorities  | 5,079           |           | 5,391           |               | T tonner        |              |
| Private Builders under   | 10,636          |           | 11,515          |               | 879             |              |
| licence  | 10,030          | 150,292-  |                 | 164,222-      |                 | 13,930       |
| TI-man in the same of the same | T eRe           | 150,292   |                 | continud      |                 | 1            |
| Temporary Houses   |                 | 100 100   |                 | 111,553       |                 | 2,354        |
| Local Authorities  |                 | 109,199   |                 | 353           |                 | 3            |
| Government Departments   |                 | 220       |                 | 333           |                 |              |
| Use of Existing Premises   |                 | 2-1-1-1-1 |                 | · 方面 1000 的复数 |                 |              |
| Conversion and adaptation of   |                 |           |                 |               | tore grave      |              |
| existing premises—   |                 |           | 3 Education     |               | 612             |              |
| Local Authorities  | 34,400          |           | 35,013          |               | 613             |              |
| Private Builders under   |                 |           | 22 178          |               | 1,294           |              |
| licence (a)  | 21,184          |           | 22,478          |               | 43              |              |
| Government Departments   | 77              |           | 120             |               | 18 2173         |              |
| Repair of unoccupied (i.e., severe-  |                 |           |                 |               |                 |              |
| ly damaged) war damaged  |                 |           |                 |               |                 |              |
| dwellings—   | TOT 550         |           | 108,221         |               | 662             |              |
| Local Authorities Private Builders under   | 107,559         |           | 100,222         |               |                 |              |
|  | 20,517          |           | 21,823          |               | 1,306           |              |
| licence (a)  | 20,517          | 183,737-  |                 | 187,655-      | of the tree     | 3,918        |
| Unoccupied houses requisitioned  | Rote            | - 3,737   |                 | and more than |                 |              |
| for residential purposes   |                 | 27,613    |                 | 27,753        |                 | 140          |
| Temporary Huts (b)   |                 | 3,480     |                 | 3,480         |                 | STORET       |
| Service Camps—   |                 | 2852      |                 | torities      |                 | The American |
| Local Authorities  |                 | 13,283    |                 | 13,862        |                 | 579          |
| Government Departments   |                 | 209       |                 | 217           |                 | 8            |
| 16,101 20,032 2,348 13,03N   | 21 000,7        | A CEPIC   | 906             | LEYOX         | Grand           | 20.022       |
| Grand Total  |                 | 488,163   |                 | 509,095       |                 | 20,932       |
| A second transfer of the second transfer of t | Like the second | Y         | Andrew Services | Lanbalani     | Barrell Barrell | 5 4 5        |

(a) Relates to accommodation provided since 1st April, 1946.

(b) All in the London Region. Programme was completed in August, 1946.

Besides the total provision of additional accommodation as set out above, 756,000 dwellings which were damaged during the war but not so severely as to be unfit for occupation were repaired during the thirty-two months ending 30th November, 1947.

See Appendix A, Summary Tables A and B.

## HOUSES UNDER CONSTRUCTION—SUMMARY

The number of new permanent houses and flats and of temporary houses under construction at 31st October, 1947, and at 30th November, 1947, was as follows:—

| Carried and in spinory comments  | PASTORER      | At                              | At   |  |
|--|---------------|---------------------------------|--|--|
|  |               | 31st October,                   | 30th November,   | Increase or  |
| New Permanent Houses   | Shbi<br>m/sei | 1947                            | 1947   | decrease   |
| Local Authorities—   | ar 687        | tained                          | do ed or beelrold  | us erstnol'  |
| Other than Aluminium   | TED.          | 174,927                         | 173,226  | - 1,701  |
| Private Builders under licence   | UM            | 22,545                          | 21,027   | - 1,518  |
| Housing Associations   | ivi           | 1,661                           | 1,684  | STATE OF THE STATE |
| Corromment D.  | EM.           | 2,327                           | 2,413.   | 23   |
| Rebuilding of war destroyed houses   | 3             | -,3-/                           | 2,413  | 200  |
| Local Authorities  | irel anal     | 2,448                           | 2,192  | 276  |
| Private Builders under licence   | Dage L        | 13,143                          | 12,864   | - 256  |
| sta not samende anistina la concess  |               | in and ani                      | stang e a dell   | - 279  |
| Local Authorities—   |               | 217,051                         | 213,406  | - 3,645  |
| Aluminium  |               | 610                             | ideT in creeks a   |  |
| Temporary Houses   | •••           | 610                             | 1,452  | 842  |
| Local Authorities  |               |                                 | THE SALE AND COLOR   |  |
|  |               | 4,027                           | 4,165  | 138  |
| Government Departments   | KEN, HA       | 7                               | 4  | - 3  |
| t which nouses can be enecied  |               | un guillers                     | loon <del>s lo s</del> oside   | o to <del>Lin di li</del> M  |
| sas pod ever en minum tex  |               | 221,695                         | 219,027  | - 2,668  |
| A TE Williams of methods at the Control of the Cont |               | ALL THE RESERVE AND ADDRESS AND | The state of the s | -  |

See Appendix A, Summary Table C and Table 3.

## ACQUISITION AND DEVELOPMENT OF SITES—LOCAL AUTHORITIES

The site position of the Local Authorities at 30th November, 1947, compared with that at 31st July, 1945, and that at 31st October, 1947, was as follows:—

| 10 11 1 1 1 1 1 1 1 1 1 1 1 1 1 1 1 1 1 | dy, ir   |                     | At 31st July, 194  | Tenders ap    |
|---|----------|---------------------|--|---------------|
| 01,14 100,14                            | Bo       | Temporary<br>Houses | Permanent<br>Houses  | Total         |
| Sites acquired (estimated)              | HI : 180 | 73,725              | 305,230  | 378,955       |
| Site development begun                  | er .cos  | 44,567              | 107,825  | 152,392       |
| Site development completed              | e addit  | 34,197              | partitioning for M   | serricient De |
|   |          |                     | At 31st October, 1   | 1947          |
| Sites of which possession obtained      | AL PART  | 124,461             | 706,070  | 830,531       |
| Site development begun                  | and in   | 124,461             | 288,845  | 413,306       |
| Site development completed              | to with  | 124,461             | 207,244  | 331,705       |
| Development concurrent with erection    | n of     |                     | in the gas news at   |               |
| dwellings—layout plans approved         | contro   | niver Inary         | 254,447  | 254,447       |
| TOTAL UNIT THE THEOLOGY SOUR            | ing ter  | At                  | 30th November, 1   | 947           |
| Sites of which possession obtained      |          | 124,458             | 717,525  | 841,983       |
| Site development begun                  |          | 124,458             | 295,716  | 420,174       |
| Site development completed              |          | 124,458             | 210,618  | 335,076       |
| Development concurrent with erection    | n of     | to bue is n         | nder construction  | 333,~7~       |
| dwellings—layout plans approved         | •••      |                     | 258,475  | 258,475       |
| Con Ameri                               | I A      | 77.11               | The state of the s | A MANAGER AND |

See Appendix A, Tables 1 and 3.

#### PERMANENT HOUSES-LOCAL AUTHORITIES

The following figures show the progress made on the construction of permanent houses by Local Authorities by 30th November, 1947, compared with 31st July, 1945, and 31st October, 1947. Non-Traditional houses, other than permanent aluminium houses, and experimental houses erected by the Ministry of Works have been included:—

| A PERSONAL PROPERTY OF THE PARTY OF THE PART | 31st July,<br>1945 | 31st October, | 30th November, |
|--|--------------------|---------------|----------------|
| Tenders authorised to be obtained  | 21,687             | 340,119       | 344,210        |
| Tenders approved   | 731                | 303,968       | 308,054        |
| Tenders rejected   | Nil                | 15,565        | 16,459         |
| Houses—construction begun  | Nil                | 255,423       | 263,960        |
| Houses under construction at end   |                    |               |                |
| of period  | Nil                | 174,927       | 173,226        |
| Houses completed   | Nil                | 80,496        | 90,734         |

The figures shown above do not include houses built in replacement of those destroyed during the war, which are shown separately on page 8.

Appendix A, Table 2, contains information in respect of building schemes for all permanent houses, except permanent aluminium houses. This information is shown in Tables 2 a and 2 b for traditional and non-traditional types respectively, the sum of these two Tables being shown at Table 2.

## PERMANENT NON-TRADITIONAL HOUSES (except Permanent Aluminium Houses)

With the object of accelerating the rate at which houses can be erected a number of methods of house construction have been evolved which, for ease of reference, are known as "non-traditional". In Appendix A, Table II, a list of the main types is given together with details regarding the numbers of each type for which tenders have been approved and the numbers completed. Information regarding the development of sites and the preparation of housing schemes for non-traditional houses is included in the figures shown in Appendix A, Tables I, 2, 8 and 9, and is shown in detail in Table 2b.

The position as at 30th November, 1947, compared with that at 31st October, 1947, was as follows:—

| 17 party party and the party and the common and the | 31st October, | 30th November, |
|---|---------------|----------------|
| The transfer of the transfer of the way and the     | 1947          | 1947           |
| Tenders approved                                    | 72,974        | 75,593         |
| Houses—construction begun                           | 57,817        | 60,652         |
| Houses under construction at end of period .        | 41,001        | 41,159         |
| Houses completed                                    | 16,816        | 19,493         |

A total number of 30,642 B.I.S.F. and 1,380 Howard houses have been allocated to Local Authorities. 20,000 applications have been received from Local Authorities and Government Departments for Airey Rural component sets.

See Appendix A, Tables 2b and 11.

#### PERMANENT ALUMINIUM HOUSES

Since the erection of permanent Aluminium houses does not make the same calls on building labour and materials as do other houses details in respect of this type are shown separately.

The position at 30th November, 1947, compared with that at 31st October, 1047, was as follows:—

| The season of th |            |     | 31st October,<br>1947 | 30th November<br>1947 |
|--|------------|-----|-----------------------|-----------------------|
| Tenders approved   |            |     | 9,439                 | 11,447                |
| Houses—construction begun  |            |     | 610                   | 1,452                 |
| Houses under construction at end of  | of period, | ın- |                       |                       |
| cluding slabbing   |            |     | 610                   | 1,452                 |
| Houses completed   |            |     | Nil                   | Nil                   |
| See Appendix   | x A, Table | 20. |                       |                       |
|  |            |     |                       |                       |

#### **ERECTION OF TEMPORARY HOUSES**

All sites for temporary houses have now been handed over to the Ministry of Works for slabbing and house erection. The comparative progress on slabbing and erection of temporary houses by 30th November, 1947, compared with 31st July, 1945, and 31st October, 1947, has been as follows:—

|  |        | 31st July,     | 31st October,  | 30th November, |
|--|--------|----------------|--|----------------|
| THE THE PARTY NEEDS AND PARTY OF THE PARTY O |        | 1945           | 1947   | 1947           |
| Slabbing begun   |        | 21,496         | 124,129  | 124,320        |
| Slabbing completed   | to the | 7,685          | 118,608  | 120,358        |
| Houses—erection begun  |        | 4,352          | 113,226  | 115,718        |
| Houses under erection at er  | nd of  |                |  |                |
| period   |        | 2,651          | 4,027  | 4,165          |
| Houses erected   |        | 1,701          | 109,199  | 111,553        |
| See  | Append | lix A. Table 3 | Conclusion of the Control of the Con |                |

In addition to the number of houses shown above as erected 28 and 30 houses have been completed in all respects in the Southern and South Eastern Regions respectively, but cannot be handed over for occupation until connected to electricity and other services.

#### PERMANENT HOUSES—UNDER LICENCE

The number of houses on licences issued to private persons and the number of houses completed have been as follows up to the end of October and November, 1947, respectively:—

|  | 31st October, | 30th November, |
|--|---------------|----------------|
|  | 1947          | 1947           |
| Number of houses on licences issued        | 81,597        | 81,940         |
| Houses—construction begun                  | 75,383        | 76,222         |
| Houses under construction at end of period | 22,545        | 21,027         |
| Houses completed                           | 52,838        | 55,195         |

The figures shown above do not include houses built in replacement of those destroyed during the war, which are shown separately on page 8.

The total number of houses on licences issued by the end of November has been arrived at after allowing for those licences notified as having lapsed.

See Appendix A, Table 4a.

#### PERMANENT HOUSES—HOUSING ASSOCIATIONS

The number of houses on licences issued or in respect of which approval has been given and the number of houses completed to the end of October and November, 1947 respectively, have been as follows:—

| and the state of t | 31st October, | 30th November, |
|--|---------------|----------------|
| oto 1  | 1947          | 1947           |
| Number of houses on licences issued  | 437           | 365            |
| Number of houses on approvals given  | 0             | 2,952          |
| Houses—construction begun  | 2,440         | 2,529          |
| Houses under construction at end of period   | 1,661         | 1,684          |
| Houses completed   | 779           | 845            |
| See Appendix A, Table 4b.  | MARCHAN       | The Smull      |

#### HOUSES—GOVERNMENT DEPARTMENTS

The construction of houses and the conversion or adaptation of premises into family units of accommodation is authorised by Government Departments for the families of police, prison staffs, the Defence Services and other Government employees. The number of new houses for which tenders have been approved and the number completed to the end of October and November, 1947, respectively, have been as follows:—

| A things arrows removement in earlier               | 31st Octo           | ber, 1947 | 30th November, 1947 |                     |
|---|---------------------|-----------|---------------------|---------------------|
|   | Permanent<br>houses |           | Permanent houses    | Temporary<br>houses |
| Tenders approved                                    | 3,868               | 1,249     | 4,004               | 1,249               |
| Houses—construction begun Houses under construction | 2,791               | 357       | 2,955               | 357                 |
| at end of period                                    | 2,327               | 7         | 2,413               | 4                   |
| Houses completed                                    | 464                 | 350       | 542                 | 353                 |

The number of family units of accommodation provided by the conversion or adaptation of existing premises to the end of November was 120.

## REBUILDING OF WAR DESTROYED HOUSES

The rebuilding of war destroyed houses by private builders can be undertaken only under licence. Rebuilding by Local Authorities can be begun with the approval of the Ministry of Health and War Damage Commission. Information in respect of a few Local Authorities may be incomplete and the figures quoted are subject to adjustment. The position at the end of November compared with that at the end of October, 1947, was as follows:—

| 12-1 1-7                                 |   |        |       |         |               |                |
|--|---|--------|-------|---------|---------------|----------------|
|  |   |        |       | 38 00   | 31st October, | 30th November, |
| 100 A TE A | 159'8   |        |       |         | 1947          | 1947           |
| Local Authorities—Ho                     | uses approved   |        |       |         | 7,970         | 8,042          |
| Private Builders—Hou                     |   |        | 1     | redict  | 25,796        | 26,248         |
| Houses—construction  Local Auth          |   | espec  | r Ho  | ted in  | 7,527         | 7,583          |
| Private bui                              |   | ····   | 301   |         | 23,779        | 24,379         |
| Houses under construc                    | tion at end of  | period |       |         |               |                |
| Local Auth                               | orities   | 2.3.21 |       | TIME    | 2,448         | 2,192          |
| Private bui                              | Commence of the second |        | 20.71 | on.He   | 13,143        | 12,864         |
| Houses completed—                        |   | met a  | is in |         | an Dessigni   |                |
| Local Auth                               | orities   |        |       | vely in | 5,079         | 5,391          |
| Private but                              |   |        |       |         | 10,636        | 11,515         |
|  | See Appe  | ndix A | , Tal | ole 5a. | cantings of   | Numberof       |

#### USE OF EXISTING PREMISES

Apart from new building additional accommodation for family units has also been provided by Local Authorities and by private builders under licence by the repair or adaptation of existing premises.

Information relating to accommodation provided by private builders under licence became available for the first time in April, 1946. That in respect of the repair of unoccupied war damaged dwellings may be incomplete for a few Local Authorities and the figures quoted are subject to adjustment. The position at the end of November, 1947 was as follows:—

| position at the end of l                      | November, 1947  | was as fol         | llows:—         |   |                                 |
|---|---|--------------------|-----------------|---|---------------------------------|
| Charles approved 1 25                         | Fami  | lv Units of        | Accommod        | lation Provi  | ded                             |
|   | n contracts let 1st January, 1st J 1946, to 19 1th November, 30th S | anuary,            |                 | November,   | Total, April, 1945, to          |
| Conversions and adaptations                   | 27,430  | 3,943              | 851             | 613   | 35,013                          |
| Repairs of unoccupied war - damaged dwellings | 40,695  | OVEREN             | 645             | 662   | 108,221                         |
|   | Family U  | nits of Acc        | commodation     | n Provided  | MERCHANIA MANAGEMENT            |
| crisil event mabus dist                       | On licences issued  | October,           | Novemb          | ber, Apr  | Total, il, 1946, to mber, 1947, |
| Private Builders<br>under licence             | was :   | oliol as n         | and event       | postinely   | Establica<br>Establica          |
| Conversions and adapta-<br>tions              | 53,252  | 1,469              | 1,294           |   | 22,478                          |
| Repair of unoccupied war - damaged dwellings  | 54,220<br>See Appendix A,   | 889<br>Tables 5b a | 1,306<br>and 6. | na to pue<br>Sobun essi<br>Sobun essi<br>Sobun essi | 21,823                          |
|   |   | Is and             |                 |   |                                 |

#### OTHER HOUSING ACCOMMODATION

A total of 31,366 flats and houses of less than 12 rooms was released from occupation by the Services and Government Departments over the period 1st May, 1945, to 31st October, 1947. Some of the dwellings on release were taken over by the Local Authorities.

The total number of requisitioned dwellings held by the Local Authorities for residential purposes was 97,028 at the end of November; of these 61,432

were situated in the London region.

Of the total of 97,028 requisitioned dwellings held by the Local Authorities, 69,275 were held at 31st March, 1945. From that date to 31st October, 1947, there was a net increase in unoccupied houses requisitioned by Local Authorities for residential purposes of 27,613 and a further 140 were requisitioned in November, 1947, making a net increase of 27,753 houses in the 32 months to 30th November, 1947.

#### SERVICE CAMPS—TEMPORARY ACCOMMODATION

In addition to accommodation referred to above, there were at 30th November, 1947, 17,719 families occupying accommodation in 1,223 camps redundant to the needs of the Services or Government Departments, which had been offered to Local Authorities for housing purposes and were considered suitable for those purposes. In the main these camps had been taken over by Local Authorities as part of their pool of housing accommodation or were being managed by them on behalf of the Ministry of Health.

Those family units of accommodation included in the number quoted above that are shown in the Summary on page 4, are at least up to the standard of the temporary accommodation already included in the Summary.

Accommodation for a further 2,262 families was occupied in 194 camps which are still required for Government purposes, or are unsuitable for housing, or are still subject to decision as to their future use.

Accommodation in camps remaining under the control of Service Departments has been provided for 217 families of men still serving in the Forces.

## HOUSES LET TO COAL MINERS AND AGRICULTURAL WORKERS

The number of new permanent and temporary houses built by Local Authorities that have been let to miners and agricultural workers up to the end of November, 1947, was as follows:—

|                             | Coal N              | Iiners              | Agriculture         | al Workers          |
|-----------------------------|---------------------|---------------------|---------------------|---------------------|
|                             | Permanent<br>Houses | Temporary<br>Houses | Permanent<br>Houses | Temporary<br>Houses |
| November, 1947              | 595                 | 160                 | 418                 | 31                  |
| Total to end November, 1947 | 4.437               | 770                 | 3,623               | 705                 |

The total numbers let to agricultural workers relate from 1st April, 1945. Those let to coal miners relate from 1st April, 1947. Information in respect of earlier months is not available.

#### PROGRESS OF INDIVIDUAL HOUSING AUTHORITIES

Of the total of 1,469 Authorities there were at the 30th November, 1947, 8 Authorities, excluding L.C.C. and Metropolitan Boroughs, who had as yet no sites of which possession had been obtained. Of these Authorities 6 were urban areas (mainly small urban districts) and 2 rural districts; the population in these areas represents 0.069 per cent. of the total population of England and Wales. There were 9 Authorities, excluding L.C.C. and Metropolitan Boroughs, who had not obtained authority to go to tender on a specific scheme. The population in the area of these Authorities represents 0.074 per cent. of the total population of England and Wales.

The increase of the numbers of Local Authorities over those shown in the previous Return is due to the abandonment of a project previously reported.

See Appendix A, Table 7.

#### HOUSING LABOUR FORCE

Returns of the number of operatives aged 16 and over employed on the construction of new houses are now based on a new system of collecting the data recently instituted by the Ministry of Works. The estimate of 232,900 so employed in England and Wales at the end of November may still be incomplete and, therefore, subject to adjustment. It should be noted that this estimate relates to operatives engaged both on the construction of permanent houses and on the preparation of housing sites. In view of the change in the basis of collecting the data, and of the possible incompleteness of the new return, comparisons of the numbers engaged on new housing at the end of January and at the end of November respectively might be misleading. The number employed on war damage repairs decreased from 100,100 at the end of October, 1947, to 98,100 at the end of November.

See Appendix A, Table 12.

#### BUILDING MATERIALS AND COMPONENTS

Details of production of the more important building materials and components are included in Appendix A. The information relates to Great Britain as a whole; separate details in respect of England and Wales are not available. It should be noted that the production of the items listed is utilised not only for the construction of and installation in new dwellings but also for repairs and replacements and building work other than house building.

In general the production in any given month is not known until towards the end of the following month. It is not therefore always possible for the complete data relating to the month under review to be available in time for inclusion in the Return.

See Appendix A, Table 13.

#### APPENDIX A-NOTES

The material contained in this Return is derived from a census of the housing position at 31st December, 1945, and the reports of subsequent progress completed by the Local Authorities. Certain information is obtained from Government Departments. Where this is the case the items concerned have been annotated. At the 12th December, 1947, reports of progress had not been received from 4 Authorities for the months of October and November and from 32 Authorities for the month of November. Reports of progress in November were due to be received by the 5th December, 1947. Reports received after 12th December arrived too late to be included in the figures shown in this report relating to progress in November. By 12th December, 1947, 1,433 reports had been received.

#### Classification of Urban and Rural Authorities

The classification of Urban Authorities other than the L.C.C. and Metropolitan Boroughs into Large Towns and Cities, Medium Towns and Cities and Small Towns has been made in terms of population. The classification has been made as follows based on the estimated population at mid-1939 as returned by the Registrar General.

Large Towns and Cities ... over 75,000

Medium Towns and Cities ... over 25,000 and up to 75,000

Small Towns ... ... 25,000 and under

The Rural Authorities comprise all Rural District Councils.

The total population of England and Wales as at mid-1939 is divided between the various groups of cities and towns and Rural Authorities as follows:—

| Urban Areas   | or-pile<br>full<br>fid-19 | Number of Housing<br>Authorities | Estimated Population                 | Percentage of total in<br>England and Wales |
|---|---------------------------|----------------------------------|--------------------------------------|---|
| Large Towns and Cities. Medium Towns and Cities Small Towns | 800.;<br>S                | . 218                            | 14,655,000<br>9,116,000<br>6,399,000 | 35·3<br>22·0<br>15·4                        |
| T.TS  | A, TQQ, S<br>A, DUN B     | . 30                             | 4,013,000                            | 9.7   |
| Rural Authorities   | A.T.I.E.S                 | 475                              | 7,277,000                            | 17.6  |
| Total   | rato.s                    | 1,469                            | 41,460,000                           | 100.0                                       |

#### Regions

Certain changes in the composition of the Northern, North Midlands and North Western Regions were made as from 1st April, 1946. As from that date the "North Eastern Region" became known as "East and West Ridings". The Description and composition of the Regions are now as follows—

Northern ... Cumberland, Durham, Northumberland, Westmorland and the North Riding of Yorkshire.

East and West The East and West Ridings of Yorkshire. Ridings.

North Midlands ... Derbyshire (except the High Peak District), Leicestershire, Lincolnshire, Northamptonshire (including the Soke of Peterborough), Nottinghamshire and Rutland.

Eastern ... Bedfordshire, Cambridgeshire (including the Isle of Ely), Essex, Hertfordshire, Huntingdonshire, Norfolk and Suffolk, except such parts of Essex and Hertfordshire as are within the London Region.

London ... London (Administrative County), Middlesex and parts of Kent, Essex, Hertfordshire and Surrey.

Southern ... Berkshire, Buckinghamshire, Dorset, Hampshire (including the Isle of Wight) and Oxfordshire.

South Western ... Cornwall, Devon, Gloucestershire, Somerset and Wiltshire.

Wales ... The whole of Wales and Monmouthshire.

Midlands ... Herefordshire, Shropshire, Staffordshire, Warwickshire and Worcestershire.

North Western ... Cheshire, Lancashire and the High Peak District of Derbyshire.

South Eastern ... Sussex, Kent and Surrey except such parts of Kent and Surrey as are within the London Region.

The changes in regional composition referred to above should be borne in mind in comparing the regional classifications shown in the Tables in Appendix A in this return with those shown in returns published before 30th April.

A 5

The total population of England and Wales as at mid-1939 was divided between the Regions as follows:-

| The state of the s | aliba ( | Number of<br>Housing<br>Authorities  | Population<br>at<br>Mid-1939 | Percentage of total<br>in England and<br>Wales |
|--|---------|--|------------------------------|--|
| Northern   |         | 123  | 3,003,100                    | 7.3  |
| East and West Riding   | gs      | 118  | 3,975,700                    | 9.6  |
| North Midlands   |         | 131  | 3,065,100                    | 7.4  |
| Eastern  |         | 159  | 2,691,400                    | 6.5  |
| London   |         | 96   | 8,746,500                    | 21.1   |
| Southern   | 2628    | 109  | 2,317,400                    | 5.6  |
| South Western  |         | 167  | 2,672,700                    | 6.5  |
| Wales  |         | 168  | 2,465,200                    | 5.9  |
| Midlands   |         | è 121  | 3,986,500                    | 9.6  |
| North Western  |         | 178  | 6,236,500                    | 15.0   |
| South Eastern  |         | 00   | 2,299,900                    | 5.5  |
| Total  |         | 1,469  | 41,460,000                   | 100.0  |
|  |         | AND PROPERTY OF THE PARTY OF TH |                              |  |

#### Tables 8 and 9

Table 8 shows the numbers of sites at different stages from the initial stage of selection to the stage when the site is available for construction.

Between the selection of the site and the completion of houses ready for occupation there is a long chain of events equivalent to the "pipeline" of materials and components of mass production in the engineering industry.

In general the use of the site for housing requires consideration from the point of view of regional and town planning, local transport facilities and so on. Sites have then to be acquired, a layout agreed, and roads, sewers and other services provided generally in advance of beginning the actual erection of houses. The actual construction of the houses themselves is the final process in the chain of production, which also, of course, comprises the fabrication of building materials and components ready for use.

Table 9 shows the number of houses at different stages towards completion beginning with the preparation of house plans.

Many of the initial stages in the erection of houses such as the preparation of house plans, bills of quantities and the chain of events leading to the acceptance of a tender are, in many cases, undertaken concurrently with the work of developing the corresponding sites.

South Eastern ... Sussex, Kent and Surrey except such parts of Henry

SUMMARY TABLE "A" TOTAL PROVISION OF HOUSING ACCOMMODATION IN ENGLAND AND WALES and the

Unit = Number of Dwellings and Family Units of Accommodation

| Charles a la social  | Cint   | - Ivuin                  | ber of Dw      | enings and                                     | 1 Famil                | y Units o        | of Accom                      | modation                                  |
|--|--|--------------------------|----------------|--|------------------------|------------------|-------------------------------|---|
| le ani<br>beyon<br>ass   | New<br>Perma-<br>nent<br>Houses  | Tempo-<br>rary<br>Houses | and<br>Adapta- | Repair<br>of unoc-<br>cupied<br>War<br>Damaged | Tem-<br>porary<br>Huts | Service<br>Camps | Requisi-<br>tioned<br>Proper- | Total                                     |
| lazoI  A   |  | THE RECTAL               | tions          | Houses   | PI-HUNG!               |                  | ties                          | de la company                             |
| (1)  | (2)  | (3)                      | (4)            | (5)  | (6)                    | (7)              | (8)                           | (9)                                       |
|  |  | A. N                     | umber          | each mo  |                        |                  | , (-)                         | , (9)                                     |
| T AND THE PARTY OF | 100  |                          |                |  |                        |                  |                               | 1   |
| Total to end   | - 12   | S. /816                  | of the state   | and the second                                 |                        |                  |                               |   |
| December, 1945   |  | 8,939                    | 8,606          |  | 2,822                  |                  | 15,090                        | )   |
| JanJun., 1946  | 12,132   |                          |                | 86,243   |                        |                  |                               | 7171,93                                   |
| JulDec., 1946  | )  | 21,767                   | 10,735         | J  | 590                    |                  | 5,009                         |   |
| JanMar., 1947  | 40,200   | 49,164                   | 15,369         | 21,655   | 68                     | 9,241            | 5,224                         | 140,92                                    |
| Apr. Tun. 1947   | 18,269   | 7,801                    | 6,487          | 6,219  | _                      | 1,652            | 1,293                         | 41,69                                     |
| AprJun., 1947  | 30,674   | 10,080                   | 6,378          | 7,719  | CUS (CI                | 564              | 495                           | 55,91                                     |
| JulSep., 1947<br>October   | 35,003   | 8,058                    | 5,709          | 4,706  | -                      | 1,218            | 310                           | 55,00                                     |
| A TANK THE PARTY OF THE PARTY O | 14,014   | 3,740                    | 2,377          | 1,534  | -                      | 845              | 192                           | 22,70                                     |
| November   | 13,930   | 2,357                    | 1,950          | 1,968  | 0.00                   | 587              | 140                           | 20,93                                     |
| Total to end   |  | A I                      | 4 365          | 1.1806.4                                       | 1.950.                 | I Lan            | V-08 : 894V                   | 1:2100                                    |
| November   | 164,222  | 111,906                  | 57,611         | 130,044  | 2 490                  | 5                | No little black               | steelel.                                  |
| A COUNTY OF THE REAL PROPERTY OF THE PARTY O | 104,222  | 111,900                  | 3/,011         | 130,044  | 3,480                  | 14,079           | 27,753                        | 509,09                                    |
| B. Numb  | er at and  | Novem                    | hom alas       | -1C-11   | Tr                     | 72               | 100                           | 70397075                                  |
| B. Numb  | ci at ent  | Novem                    | ber clas       | sinea by                                       | Urban                  | and Ru           | iral Area                     | IS  |
| Urban Areas  |  |                          |                |  |                        |                  |                               |   |
| Large Towns and  |  |                          |                |  |                        |                  |                               |   |
| Cities   | 47,002   | 45,698                   | 13,366         | 40,286   | 100                    |                  |                               |   |
| Medium Towns   | 4//  | 43,090                   | 13,300         | 40,200   | evol.                  | 00 is 11         | dun.                          | •   |
| and Cities   | 42,166   | 27,360                   | 13,654         | 19,956   |                        |                  |                               |   |
| Small Towns  | 36,276   | 15,864                   | 9,054          |  | 3.0                    |                  |                               |   |
| .C.C. and  | 30,270   | 13,004                   | 9,034          | 4,207  |                        |                  |                               | •••                                       |
| Metropolitan   |  | 1 0 09                   |                | Tors ex  |                        |                  |                               | N. S. |
| Boroughs   | 5,627  | T. 4 700                 | 12 826         | 606-0  |                        |                  |                               |   |
| Rural  | 3,02/  | 14,723                   | 13,836         | 63,679   |                        |                  |                               | •••                                       |
| Authorities  | 33,151   | 8,261                    | 7,701          | 1,916  | 1 2.5                  |                  |                               |   |
|  | 33,-3-   | 0,201                    | 7,701          | 1,910  |                        | 1 .09            | and Mar                       |   |
| C  | Numbo  | m at am d                | NT 1           | 927  |                        | _   0.02         | patrace C                     | AND RED LE                                |
| u.   | Nullibe  | r at end                 | Novemi         | per class                                      | ified by               | Region           | 18                            | th forting                                |
| Region   |  |                          | 1              | 1  | - Long-ine             |                  |                               |   |
| Northern   | 12,978   | 7,680                    | 1,564          | 132  |                        | TOOR             |                               |   |
| East and West  | rolasiling   | d as other               | 2,304          | 132  | s is re                | 1,037            | 253                           | 23,644                                    |
| Ridings  | 12,694   | 9,530                    | 2,358          | 1,998  |                        | 8                | - 006                         | 0   |
| North Midlands   | 15,630   | 6,756                    | 2,515          |  |                        | 844              | 1,096                         | 28,520                                    |
| Eastern  | 15,774   | 7,247                    |                | 404  |                        | 746              | 970                           | 27,021                                    |
| London   | 21,165   | 27,896                   | 3,199          | 5,230  | 2 190                  | 1,451            | 3,671                         | 36,572                                    |
| Southern   | 12,924   | 7,567                    | 24,241         | 101,792  | 3,480                  | 1,339            | 10,230                        | 190,143                                   |
| South Western  | 12,924   |                          | 4,488          | 3,482  | 1 688                  | 1,364            | 2,937                         | 32,762                                    |
| Wales  | THE R. P. LEWIS CO., LANSING, MICH.  | 8,540                    | 5,280          | 1,633  | 100                    | 1,529            | 3,497                         | 33,383                                    |
| Midlanda   | 7,317  | 5,772                    | 1,323          | 344  | -                      | 1,265            | 576                           | 16,597                                    |
| North Western  | 19,371   | 9,755                    | 1,737          | 2,287  | TO 2                   | 2,252            | 708                           | 36,110                                    |
| South Eastern  | 21,553   | 14,904                   | 3,570          | 2,206  | Cara                   | 1,073            | 624                           | 43,930                                    |
| Lastelli   | 11,912   | 6,259                    | 7,336          | 10,536   | -                      | 1,179            | 3,191                         | 40,413                                    |
| PIT L ADOLD  | The state of the s | 1 70                     | F COT          | Trend at                                       | The state of           |                  |                               |   |

Note:—The figures shown are on a calendar month basis except those relating to temporary houses which are on a "four week" or "five week" basis. Due to the incidence of the Christmas holiday five "five week" months have been included in 1946, there being two such months in the fourth quarter of that year. New Permanent Houses (Column 2) includes war destroyed houses rebuilt.

Information regarding accommodation provided in Service Camps and Requisi-

tioned Properties classified by Urban and Rural Areas is not available.

A dash (—) represents "Nil".

The total number of family units of accommodation provided in Service Camps (Col. (7)) takes into account a reduction of 28 units in February, 1947.

#### SUMMARY TABLE "B"

## PERMANENT HOUSING—CONSTRUCTION COMPLETED IN ENGLAND AND WALES

| AND STREET WEST TO SERVICE STREET   | A CAMERICAN      | THE CHIEF  | INDIVISION A       | J                | Jnit = Nu                 | imber of l                              | Dwellings.      |
|---|------------------|--|--------------------|------------------|---------------------------|---|-----------------|
| Kequisi-<br>tioned though to the design the second sec | Local            | Private<br>Builders  | Housing            | Govern-<br>ment  |                           | ding of<br>estroyed<br>uses             | Total           |
|   | Authori-<br>ties | Under<br>Licence   | Associa-<br>tions  | Depart-<br>ments | Local<br>Authori-<br>ties | Private<br>Builders<br>Under<br>Licence | Total           |
| (1)   | (2)              | (3)  | (4)                | (5)              | (6)                       | (7)                                     | (8)             |
| 5.000 - 1.71,933  | A.               | Numb   | er each n          | nonth            |                           |   | oj-nel-         |
| TARIOS ESTABLISMENT   | 10 10            | 460,19   | P 5 5 5            | 13000            | 40,000                    | OPET                                    | M- ON           |
| Total to end  | 229              | 893  | 3 8 8 8 8          | 08951            | 30.600                    | 1                                       | 1               |
| December, 1945 JanJun., 1946  | 2,164            | 6,796  | > 10               | 1.856.8          | 7 1,240                   | 800                                     | 12,132          |
| JanJun., 1946<br>JulDec., 1946  | 16,469           | 19,755   | 86                 | 73               | 1,540                     | 2,277                                   | 40,200          |
| JanMar., 1947   | 9,038            | 7,025  | 49                 | 43               | 570                       | 1,544                                   | 18,269          |
|   | 18,920           | 8,386  | 157                | 118              | 722                       | 2,371                                   | 30,674          |
| T 1 0   |                  | The state of the s | 322                |                  | 717                       | 2,627                                   | 35,003          |
| - A A T A SHE SEE THE   | 23,917           | * 7,243  | 155                | 177              | 290                       | 1,017                                   | 14,014          |
| 37 1  |                  | 2,740  | 66                 | 53<br>78         |                           | 879                                     |                 |
| The second of the shall be  | 10,238           | 2,357  | edelo so           | 70               | 312                       | 0/9                                     | 13,930          |
| Total to end November   | 90,734           | 55,195   | 845                | 542              | 5,391                     | 11,515                                  | 164,222         |
| Urban Areas Large Towns and   |                  | 102.4<br>702.4   | 1.420.21<br>1.60.6 | 15.864<br>15.864 | 30,170                    |   | MA PRO          |
| Cities Medium Towns and   | 25,417           | 13,127   | 81                 | 163              | 2,026                     | 6,188                                   | 47,002          |
| Cities  | .22,971          | 14,448   | 47                 | 46               | 941                       | 3,713                                   | 42,166          |
| Small Towns   | 21,612           | 13,270   | 329                | 149              | 237                       | 679                                     | 36,276          |
| L.C.C. and Metro-   | 2 2 7 0          | 700  |                    | 76               | 2,080                     | 451                                     | F 607           |
| politan Boroughs<br>Rural Authorities   | 2,918<br>17,816  | 109  | 53<br>335          | 168              | 107                       | 451                                     | 5,627<br>33,151 |
| C. Nu   | mber at          |  | ember cla          | assified l       | by Region                 | ns                                      | Region Add      |
| Region  | Stanes:          | 1000 a   | - 100 xx           |                  | 15,630                    | gbasib                                  | ik iknow        |
| Northern  | 9,107            | 2,804  | 441                | 64               | 216                       | 346                                     | 12,978          |
| East and West Ridings   | 7,406            | 4,627  | E I DALE           | 00000            | 230                       | 431                                     | 12,694          |
| North Midlands  | 9,033            | 6,349  | 4 604              | 25               | 40                        | 183                                     | 15,630          |
| Eastern   | 8,002            | 6,402  | 84                 | 100              | 150                       | 1,035                                   | 15,773          |
| ondon   | 8,828            | 5,449  | 60                 | 36               | 2,590                     | 4,202                                   | 21,165          |
| Southern  | 6,809            | 4,848  | 37                 | 141              | 139                       | 950                                     | 12,924          |
| South Western   | 8,120            | 3,295  | 74                 | 9                | 554                       | 852                                     | 12,904          |
| Wales   | 5,173            | 1,497  | 200                | 62               | 210                       | 375                                     | 7,317           |
| T: 11 1 .   | 10,166           | 7,379  | 109                | 21               | 438                       | 1,259                                   | 19,372          |
| T . T TTT .   | 12,353           | 7,239  | 40                 | 25               | 602                       | 1,294                                   | 21,553          |
|   |                  |  | 40                 | 59               | 222                       | 588                                     | 11,912          |
| South Eastern   | 5,737            | 5,306  | 10 2               | 39               | 222                       | 300                                     | 11,91-          |

Note.—Houses completed by Government Departments up to the end of the 3rd Quarter, 1946, have been shown as completed in that Quarter. The actual dates of completion are not available.

A dash (—) represents "Nil". ch (—) represents "Nil".

The individual and abommoons to elian vilimat to redmun later additional resources of the resources

## PERMANENT HOUSING—UNDER CONSTRUCTION IN ENGLAND AND WALES

|  | C SATISTIC                               | Hadi Vi   |   | 1  |   |  |  | Dwelling   |
|--|--|---|---|--|---|--|--|--|
| Issali<br>(exclu-<br>gody<br>Alman   | Local A                                  | uthorities  | Private<br>Builders   | Housing                                    | Govern-<br>ment   | Rebuild<br>War De<br>Hou                               | stroved  | Total (excluding   |
|  | Alumi-<br>nium                           | All Others  | Under<br>Licence  | Associa-<br>tions                          | Depart-<br>ments  | Local<br>Authori-<br>ties                              | Under  | Alumi-<br>nium<br>Houses   |
| (1)  | (2)                                      | (3)   | (4)   | (5)  | (6)   | (7)  | Licence (8)  | (9)  |
|  |  | A. N  | lumber a  | t end ead                                  | Transcent de la constitución de |  | (9)  | (9)  |
| Total to end   |  |   |   |  |   |  | Da   | r of less  |
| December,  |  |   |   | FIST                                       | 182 1   | in   | 11.32  | Decemb   |
| 1945   |  | 12,788  | 5,000(a)  |  |   | 1,9  | 1  | TO 720   |
| JanJun., 46  | NO STORY                                 | 63,465  | 30,765  | 163  |   | 3,147  | 4,548  | 19,732   |
| JulDec., 46<br>JanMar., 47   |  | 124,837   | 30,461  | 475  | 1,316   | 3,533  | 10,730   | 171,352  |
| AprJun., 47  | -  | 138,915   | 27,363  | 573  | 1,537   | 3,400  | 12,121   | 183,900  |
|  | -  | 159,308   | 25,109  | 1,072                                      | 1,867   | 3,214  | 13,127   | 203,69   |
| 0 1 1  | 80                                       | 173,820   | 23,786  | 1,443                                      | 2,027   | 2,698  | 13,134   | 216,908  |
| November   | 610                                      | 174,927   | 22,545  | 1,661                                      | 2,327   | 2,448  | 13,143   | 217,051  |
| November   | 1,452                                    | 173,226   | 21,027  | 1,684                                      | 2,413   | 2,192  | 12,864   | 213,406  |
| Total at end<br>November   | 1,452                                    | 173,226   | 21,027  | 1,684                                      | 2,413   | 2,192  | 12,864   | 213,406  |
| B. Ni  | ımber a                                  | end Nov   | ember c   | lassified                                  | hy IIrha  | n and D.   |  |  |
|  |  |   | 1   |  | oj Ciba   | n and M  | irai Area  | IS .   |
| Urban Areas  | A SIE D                                  | Property of   | A CANAL   |  | W. 12 12-16   |  |  |  |
| Large Towns  | and the same                             | T. C.   |   |  |   |  |  |  |
| and Cities   | 170                                      | 44,781  | 4,963   | 75   | 207   | 703  | 6 221  |  |
| Medium   | 1200                                     |   |   | 13   | 20.7  | 103  | 6,324  | 57,053   |
| Towns and  |  | 101   | 293   | 152  | .02 .38   | CEP   BY   | g loan   |  |
| Cities   | 520                                      | 39,420  | 4,997   | 307  | 374   | 175  | 4 220  |  |
| Small Towns  | 272                                      | 39,121  | 4,868   | 684  | 263   | 31   | 4,239  | 49,512   |
| L.C.C. and   |  |   |   |  |   | 31   | 467  | 45,434   |
| Metro-   |  |   |   |  |   |  |  |  |
| politan  |  | 100   | 134   | 188  |   |  | en   |  |
| Boroughs<br>Rural  | -  | 17,334  | 278   | 309  | 25  | 1,278  | 1,635  | 20 9 = 0   |
| Authorities  | 100                                      |   | 00  | ***  |   | -,-,-  | 1,033  | 20,859   |
| rationities  | 490                                      | 32,570  | 5,921   | 309  | 1,544   | 5  | 199  | 40,548   |
|  |  |   |   | ATENDO GOOD                                |   |  |  |  |
|  | C. Nu                                    | mber at   | end Nove  | ember cla                                  | SHE W.  |  | ns   |  |
| Region   | C. Nu                                    | mber at   | end Nove  | ember cla                                  | SHE W.  |  | ns   | MEN SEPT   |
| Region<br>Northern   | - 86                                     | 216 274   | and or  | 132132                                     | assified 1  |  | ns   | Magazi<br>An Mac   |
| Northern   | C. Nu                                    | mber at 6   | end Nove  | ember cla                                  | SHE W.  |  |  | 18,886   |
| Northern<br>East & West  | 56                                       | 16,393  | 1,344   | 132132                                     | assified 1  | by Region  | ns 245   | 18,886   |
| Northern<br>East & West<br>Ridings   | - 86                                     | 216 274   | and or  | 132132                                     | assified 1  | by Region  |  |  |
| Northern East & West Ridings North Midlands  | 56<br>77                                 | 16,393  | 1,344   | 559  | 330<br>23   | by Region  | 245  |  |
| Northern East & West Ridings North Midlands Eastern  | 56<br>77<br>547                          | 16,393<br>14,527<br>15,194  | 1,344<br>1,325<br>2,480   | 559 —                                      | 330<br>23<br>337  | Dy Region<br>15<br>132<br>20                           | 245  | 16,191   |
| Northern East & West Ridings North Midlands Eastern London   | 56<br>77<br>547<br>220                   | 16,393<br>14,527<br>15,194<br>13,982  | 1,344<br>1,325<br>2,480<br>2,045  | 559<br>—<br>120<br>68                      | 330<br>23<br>337<br>470   | 15<br>132<br>20<br>18                                  | 245<br>184<br>93<br>608  | 16,191<br>18,244   |
| Northern East & West Ridings North Midlands Eastern London   | 56<br>77<br>547                          | 16,393<br>14,527<br>15,194<br>13,982<br>30,456  | 1,344<br>1,325<br>2,480<br>2,045<br>2,357                                 | 559<br>——————————————————————————————————— | 330<br>23<br>337<br>470<br>109  | Dy Region<br>15<br>132<br>20                           | 245<br>184   | 16,191<br>18,244<br>17,191   |
| Northern East & West Ridings North Midlands Eastern London Southern  | 56<br>77<br>547<br>220                   | 16,393<br>14,527<br>15,194<br>13,982  | 1,344<br>1,325<br>2,480<br>2,045  | 559<br>—<br>120<br>68                      | 330<br>23<br>337<br>470   | 15<br>132<br>20<br>18                                  | 245<br>184<br>93<br>608  | 16,191<br>18,244<br>17,191<br>42,410   |
| Northern East & West Ridings North Midlands Eastern London Southern South Western                              | 56<br>77<br>547<br>220                   | 16,393<br>14,527<br>15,194<br>13,982<br>30,456<br>11,313                              | 1,344<br>1,325<br>2,480<br>2,045<br>2,357<br>1,567                        | 559<br>——————————————————————————————————— | 330<br>23<br>337<br>470<br>109<br>364   | 15<br>132<br>20<br>18<br>1,645                         | 245<br>184<br>93<br>608<br>7,486                               | 16,191<br>18,244<br>17,191<br>42,410   |
| Northern East & West Ridings North Midlands Eastern London Southern South Western Wales                        | 56<br>77<br>547<br>220<br>—              | 16,393<br>14,527<br>15,194<br>13,982<br>30,456<br>11,313<br>9,436                     | 1,344<br>1,325<br>2,480<br>2,045<br>2,357<br>1,567                        | 559<br>——————————————————————————————————— | 330<br>23<br>337<br>470<br>109  | 15<br>132<br>20<br>18<br>1,645                         | 245<br>184<br>93<br>608<br>7,486                               | 16,191<br>18,244<br>17,191<br>42,410<br>14,189   |
| Northern East & West Ridings North Midlands Eastern London Southern South Western Wales Midlands               | 56<br>77<br>547<br>220<br>—<br>73<br>449 | 16,393<br>14,527<br>15,194<br>13,982<br>30,456<br>11,313<br>9,436<br>11,821           | 1,344<br>1,325<br>2,480<br>2,045<br>2,357<br>1,567                        | 559  120 68 357 239 22                     | 330<br>23<br>337<br>470<br>109<br>364<br>178<br>92  | 15<br>132<br>20<br>18<br>1,645<br>37                   | 245<br>184<br>93<br>608<br>7,486<br>669                        | 16,191<br>18,244<br>17,191<br>42,410<br>14,189   |
| Northern East & West Ridings North Midlands Eastern London Southern South Western Wales Midlands               | 56<br>77<br>547<br>220<br>—              | 16,393<br>14,527<br>15,194<br>13,982<br>30,456<br>11,313<br>9,436                     | 1,344<br>1,325<br>2,480<br>2,045<br>2,357<br>1,567                        | 559<br>——————————————————————————————————— | 330<br>23<br>337<br>470<br>109<br>364<br>178  | 15<br>132<br>20<br>18<br>1,645<br>37<br>96             | 245<br>184<br>93<br>608<br>7,486<br>669<br>1,085<br>299        | 16,191<br>18,244<br>17,191<br>42,410<br>14,189<br>11,721<br>13,190                               |
| Northern East & West Ridings North Midlands Eastern London Southern South Western Wales Midlands North         | 56<br>77<br>547<br>220<br>—<br>73<br>449 | 16,393<br>14,527<br>15,194<br>13,982<br>30,456<br>11,313<br>9,436<br>11,821<br>15,673 | 1,344<br>1,325<br>2,480<br>2,045<br>2,357<br>1,567<br>904<br>932<br>2,387 | 559  120 68 357 239  22 201                | 330<br>23<br>337<br>470<br>109<br>364<br>178<br>92<br>100   | 15<br>132<br>20<br>18<br>1,645<br>37<br>96<br>46       | 245<br>184<br>93<br>608<br>7,486<br>669<br>1,085               | 16,191<br>18,244<br>17,191<br>42,410<br>14,189<br>11,721<br>13,190                               |
| Northern East & West Ridings North Midlands Eastern London Southern South Western Wales Midlands               | 56<br>77<br>547<br>220<br>—<br>73<br>449 | 16,393<br>14,527<br>15,194<br>13,982<br>30,456<br>11,313<br>9,436<br>11,821           | 1,344<br>1,325<br>2,480<br>2,045<br>2,357<br>1,567                        | 559  120 68 357 239 22                     | 330<br>23<br>337<br>470<br>109<br>364<br>178<br>92  | 15<br>132<br>20<br>18<br>1,645<br>37<br>96<br>46       | 245<br>184<br>93<br>608<br>7,486<br>669<br>1,085<br>299<br>932 | 16,191<br>18,244<br>17,191<br>42,410<br>14,189<br>11,721<br>13,190<br>19,387                     |
| Northern East & West Ridings North Midlands Eastern London Southern South Western Wales Midlands North Western | 56<br>77<br>547<br>220<br>—<br>73<br>449 | 16,393<br>14,527<br>15,194<br>13,982<br>30,456<br>11,313<br>9,436<br>11,821<br>15,673 | 1,344<br>1,325<br>2,480<br>2,045<br>2,357<br>1,567<br>904<br>932<br>2,387 | 559  120 68 357 239  22 201                | 330<br>23<br>337<br>470<br>109<br>364<br>178<br>92<br>100   | 15<br>132<br>20<br>18<br>1,645<br>37<br>96<br>46<br>94 | 245<br>184<br>93<br>608<br>7,486<br>669<br>1,085<br>299        | 18,886<br>16,191<br>18,244<br>17,191<br>42,410<br>14,189<br>11,721<br>13,190<br>19,387<br>27,193 |

Note.—(a) Estimate.

A dash (-) represents "Nil",

PERMANENT HOUSING—
TENDERS APPROVED AND LICENCES ISSUED IN ENGLAND AND WALES Unit = Number of Dwellings.

| Ento'T bu                          | on Te          | nthorities<br>enders<br>roved | nders oved Private Builders  |                   |  | Rebuild<br>War De<br>Hou  | estroyed   | Total<br>(excluding                 |
|------------------------------------|----------------|-------------------------------|--|-------------------|--|---------------------------|--|-------------------------------------|
| istaté<br>ninter se<br>(asemolt se | Alumi-<br>nium | All Others                    | Under<br>Licence   | Associa-<br>tions | Depart-<br>ments   | Local<br>Authori-<br>ties | Private<br>Builders<br>Under<br>Licence  | Aluminium Houses)                   |
| (1)                                | (2)            | (3)                           | (4)  | (5)               | (6)  | (7)                       | (8)  | (9)                                 |
| 4                                  |                | A.                            | Number   | r each me         | onth   |                           | The sub-man  | 1                                   |
| Total to end                       |                | 11111                         | HI HORO  | DUG TO TH         | GEERING  |                           | -41  | 200                                 |
| December,                          |                |                               | -  |                   |  |                           | be   | a od Lave                           |
| 1945                               |                | 34,674                        | 25,972   | )                 | /  | )                         | )  | James                               |
| Le cart                            |                |                               |  | > 365             | 00.2 L 88  | 7 4,552                   | 7,452  | 184,147                             |
| JanJun., 46                        | 4 - 18         | 83,963                        | 27,169   | )                 | 132 20   | J                         | )  | ]                                   |
| JulDec., 46                        | 11-            | 102,061                       | 17,729   | 851               | 2,127  | 1,701                     | 8,980<br>3,306   | 133,449 42,258                      |
| JanMar., 47                        | 61-00          | 32,938                        | 4,821  | 296               | 44I<br>473   | 456<br>823                | 2,769  | 37,380                              |
| AprJun., 47<br>JulSep., 47         | 6,683          | 26,648                        | 5,722<br>4,817   | 945<br>894        | 435  | 331                       | 2,641  | 36,092                              |
| October                            | 2,756          | 3,393                         | 521  | 436               | 392  | 107                       | 648  | 5,497                               |
| November                           | 2,008          | 4,086                         | 310  | 122               | 136  | 72                        | 452  | 5,178                               |
|                                    |                |                               |  |                   |  |                           |  |                                     |
| Total to end<br>November           | 11,447         | 308,054                       | 81,940   | 3,317             | 4,004  | 8,042                     | 26,248   | 431,605                             |
| B. Nu                              | ımber a        | t end No                      | vember o   | classified        | by Urba  | n and R                   | ural Are   | as                                  |
|                                    |                | 1                             |  |                   |  |                           |  |                                     |
| Urban Areas                        |                | in each the                   |  | 2355500           |  | 0-6- 927 10 1             | ARTON BASS   | net native                          |
| Large Towns                        |                | 0 (                           |  |                   | 270  | 0.007                     | 13,617   | 120,969                             |
| and Cities                         | 1,358          | 83,736                        | 20,156   | 154               | 379  | 2,927                     | 13,017   | 120,909                             |
| Medium towns and Cities            | 3,418          | 71,384                        | 20,257   | 495               | 415  | 1,239                     | 8,460  | 102,250                             |
| Small Towns                        | 2,857          | 68,737                        | 18,971   | 1,314             | 537  | 235                       | 1,161  | 90,955                              |
| L.C.C. and                         | 2,037          | 00,737                        | ,51-   | 7,5               | 52,0   | lan lan                   | an   | wal Harr                            |
| Metro-                             |                |                               |  |                   |  |                           |  | ME DO.                              |
| politan                            |                |                               | 1.14   |                   |  | 7 13                      |  | -015114                             |
| Boroughs                           | -              | 25,044                        | 418  | 654               | 95   | 3,544                     | 2,242  | 31,997                              |
| Rural<br>Authorities               | 3,814          | 59,153                        | 22,138   | 700               | 2,578  | 97                        | 768  | 85,434                              |
| - Not the Dest                     |                | A had                         | 1 00   | 2.5               | 10.1   | 1 Dedie                   | 20   | leiste dan j                        |
|                                    | C. Nu          | mber at                       | end Nov  | ember cl          | assined  | by Regio                  | нѕ   | 1                                   |
| Region                             | ermile         | A TOWN                        | neeks t  | MINESTON          | 0.020 345  | TOTAL STATE               |  |                                     |
| Northern                           | 1,674          | 30,221                        | 4,672  | 1,140             | 465  | 238                       | _ 589  | 37,325                              |
| East & West                        | 1,0/4          | 3-,                           | 1  |                   |  | As Da                     |  | Table 1                             |
| Ridings                            | 1,699          | 27,527                        | 6,337  | _                 | 65   | 358                       | 826  | 35,113                              |
| North                              |                | 100                           | 74 44  | p in              |  | 0                         | 266  | 27 777                              |
| Midlands                           | 1,781          | 27,456                        | 9,454  | 120               | 400  | 81                        |  | 37,777<br>36,291                    |
| Eastern                            | 933            | 24,403                        | 8,990  | 210               | 720  | 185                       | 1,783  | 72,664                              |
| London                             | 7 25           | 46,225                        | 8,218  | 739               | 211  | 4,533                     | 12,738   | 30,624                              |
| Southern                           | 225            | 20,649                        | 7,015  | 352               | 640  | 101                       | 1,/0/  | 35,524                              |
| South                              |                |                               | 4.530  | 98                | 265  | 597                       | 2,073  | 28,693                              |
| Western                            | 1,357          | 21,141                        | 4,519  | 6                 | 175  | 233                       | 695  | 22,980                              |
|                                    | 2,059          | 19,320                        | 2,551  | 490               | 286  | 646                       | 2,239  | 45,344                              |
| Wales                              | T 070          | 30,221                        | 11,462   | 490               | 200  | 1 45                      | -,-39  |                                     |
| Midlands                           | 1,070          | 2 , 1 5 1 1                   | A STATE OF THE STA |                   | The state of the s |                           | The state of the s | The late of the late of the late of |
| Midlands<br>North                  |                | 001                           |  | 134               | 523  | 678                       | 1,964  | 55,112                              |
| Midlands                           | 380            | 41,723                        | 10,090   | 134               | 523  | 678                       | 1,964  | 55,112                              |

Note.—Dwellings on tenders approved by Government Departments up to the end of the 4th Quarter, 1946, have been shown as approved in that quarter. The actual dates on which approval was given are not available.

The total number of houses (Columns (4) and (5)) has been arrived at after allowing for licences notified as having lapsed. The information shown in Sections B and C of the Table relates to the total number of houses on licences issued as at the end of November, 1947.

A dash (—) represents "Nil"

## PERMANENT HOUSING—HOUSING AUTHORITIES IN ENGLAND AND WALES

SITES—ACQUIRED AND DEVELOPED

Unit = Number of dwellings to be re

| Under Constructed tion at end      | Use for<br>Housing<br>agreed | Possession obtained | Develope<br>before e  | Develop-<br>ment to be<br>concurrent<br>with  |   |   |
|------------------------------------|------------------------------|---------------------|---|---|---|---|
| (c) (d)                            | dinon d                      | dimon do            | Lay-out plans approved  | Develop-<br>ment<br>begun   | Develop-<br>ment<br>completed   | erection of<br>dwellings<br>—Lay-out<br>plans<br>approved |
| (I)                                | (2)                          | (3)                 | (4)   | (5)   | (6)   | (7)   |
| - 705,00 cm 501,                   | 2 3,8                        | A. Number           | er each me  | onth  | CHEY CHEY   | i and a   |
| Total to end                       | 01 1 110                     | A CONTRACTOR        | E 400   | 334 (8) (9)   | 108 . OM  | 1   |
| December, 1945                     | 496,621                      |                     | 1   | 122,942   | 15 15   | 600.  |
| JanJun., 1946                      | 190,049                      | > 566,753           | 257,504   | 77,064  | 45,447  | 68,845  |
| JulDec., 1946                      | 106,309                      | 1 300,733           | 237,304   |   | 72,095  | 63,854  |
| JanMar., 1947                      | 54,952                       | 45,438              | 26,948  | 27,805  | 36,412  | 59,311  |
| AprJun., 1947                      | 34,103                       |                     |   | 14,032  | 13,964  | 18,667  |
| JulSep., 1947                      | 31,614                       | 41,304<br>38,670    | 15,090  | 19,990  | 17,843  | 20,339  |
| Ostahan                            |                              |                     | 19,322  | 18,553  | 16,977  | 18,137  |
| NT                                 | 15,155                       | 13,905              | 9,948   | 8,459   | 4,506   | 5,294   |
| November                           | 10,616                       | 11,455              | 1,737   | 6,871   | 3,374   | 4,028   |
| Total to end                       | IN LIKE IN                   | and ha sea          | EERRIO TENTE  | ROYOF DIE   | JE TOURTHE  |   |
| November                           | 939,419                      | 717,525             | 330,549   | 295,716   | 210,618   | 258,475   |
| Urban Areas Large Towns and Cities | 244.246                      | 290                 | 1384 - 14 - 14<br>137   | 081   |   | ino has   |
| Medium Towns                       | 244,346                      | 207,335             | 95,255  | 86,466  | 54,736  | 61,534  |
| and Cities                         | 198,653                      | 156,909             | 84,129  | 75,859  | 51,941  | 47,315  |
| Small Towns                        | 197,436                      | 152,066             | 72,213  | 64,187  | 48,095  | 53,062  |
| .C.C. and                          |                              | NE THE UEO.         | 153 4 644   | 979 39  | 8 8   | Malacine A  |
| Metropolitan                       |                              |                     |   |   |   |   |
| Boroughs                           | 119,086                      | 73,193              | 31,004  | 29,969  | 27,806  | 35,666  |
| Authorities                        | 179,898                      | 128,022             | 47,948  | 39,235  | 28,040  | 60,898  |
| C.                                 | Number                       | at end Nov          | ember clas  | sified by F   | Regions   | et nand Vie   |
| Region                             | 0. 755                       | 15 17 80            | Parent Sal  |   | PE   ::-  | Lair VIV. die   |
| Northern                           | 68,216                       | F0.007              | 07 000  | 22.66-  | 86 - 1 - 6  | - La Journale   |
| East and West                      | 00,210                       | 52,921              | 27,303  | 23,669  | 15,996  | 22,651  |
| D:1:                               | e test                       | AVE BURE            | The same of the same  |   |   | maning  |
|                                    | 107,123                      | 94,315              | 34,392  | 31,426  | 21,721  | 15,547  |
| North Midlands                     | 81,341                       | 61,782              | 28,080  | 25,878  | 19,384  | 22,286  |
| Eastern                            | 75,142                       | 55,786              | 25,705  | 20,095  | 13,157  | 25,213  |
| ondon                              | 166,161                      | 111,798             | 52,019  | 48,957  | 41,677  | 50,965  |
| outhern                            | 51,654                       | 42,181              | 19,592  | 17,811  | 13,406  | 14,329  |
| outh Western                       | 59,338                       | 47,148              | 24,656  | 22,328  | 14,025  | 14,840  |
| Wales                              | 60,963                       | 42,677              | 18,476  | 15,949  | 11,330  | 14,071  |
| Midlands                           | 101,670                      | 75,337              | 39,326  | 36,214  | 26,829  | 22,266  |
| North Western                      | 113,644                      | 92,066              | 41,498  | 37,473  | 22,407  | 40,156  |
| South Eastern                      | 54,167                       | 41,514              | 19,502  | 15,916  | 10,686  | 16,151  |
| ble Me. 22 and in                  |                              | 72,524              | -9,502  | -3,910  | 10,000  | 10,131  |
|                                    |                              |                     | THE RESERVE AND DESCRIPTION OF THE PERSON NAMED IN COLUMN TWO | THE RESERVE TO SHARE THE PARTY OF THE PARTY | THE RESERVE AND ADDRESS OF THE PARTY OF THE |   |

Note.—The number of sites at each stage includes every site which has reached that stage or a later stage towards the erection of a house. House sites shown in Col. (7) are included only in Cols. (2) and (3).

Reductions as compared with previous months in the number of houses for which sites have been agreed or possession obtained (Cols. (2) and (3)) are due to the abandonment of projects previously reported.

Reductions as compared with previous months in the number of houses for which site layout plans have been approved or development begun before the erection of dwellings (Cols. (4) and (5)) are due to the decision to develop the site concurrently with the erection of dwellings, which are shown in Column (7).

#### PERMANENT HOUSING—HOUSING AUTHORITIES IN **ENGLAND AND WALES**

#### ALL TYPES EXCEPT ALUMINIUM HOUSES

## HOUSES AND FLATS—TENDERS APPROVED AND CONSTRUCTION BEGUN

Unit = Number of dwellings to be provided

| ment to be concerned to write the write wri | Schemes<br>authorised<br>to proceed<br>to tender<br>(2)                      | Tenders approved   | Tenders<br>rejected  | Construc-<br>tion<br>begun<br>(5)  | Completed (6)   | Under<br>Construc-<br>tion at end<br>of period<br>(7)  |
|--|--|--|--|--|---|--|
| THE VALLEY THE   | THE PERSON NAMED IN COLUMN   |  | r each me  |  |   |  |
| August   hattie  | 1  |  |  | 1 1  |   | 1  |
| Total to end   | 100  | Stem beg   |  | 19   |   | (1)  |
| December, 1945   | 75,876   | 34,674   | 3,081  | 13,017   | 229   | 12,788   |
| JanJun., 1946  | 96,610   | 83,963   | 2,499  | 52,841   | 2,164   | 63,465   |
| JulDec., 1946  | 86,332   | 102,061  | 3,863  | 77,841   | 16,469  | 124,837  |
| JanMar., 1947  | 33,743   | 32,938   | 1,949  | 23,116   | 9,038   | 138,915  |
| AprJun., 1947  | 26,533   | 26,648   | 1,828  | 39,313   | 18,920  | 159,308  |
| JulSep., 1947  | 17,701   | 20,291   | 1,929  | 38,429   | 23,917  | 173,820  |
| October  | 3,324  | 3,393  | 416  | 10,866   | 9,759   | 174,927  |
| November   | 4,091  | 4,086  | 894  | 8,537  | 10,238  | 173,226  |
| Total to end   |  |  | CE TO PROPER   |  | + * * * * * * * * * * * * * * * * * * *                     | Carther of the Annual Pro-   |
| November   | 344,210  | 308,054  | 16,459   | 263,960  | 90,734  | 173,226  |
|  | 8  |  | N. STAN  | 1100   |   | TodoloroM  |
| B. Numb  | er at end N  | ovember cl   | lassified b  | y Urban and  | d Rural A   | reas   |
| Thomas I Bia   | ORS WORK   | ens Tens   | oned II esa  | President  | ro Lison  | Service .  |
| Urban Areas  |  |  |  |  |   |  |
| Large Towns  |  |  |  |  |   |  |
| and Cities   | 89,210   | 83,736   | 3,615  | 70,198   | 25,417  | 44,781   |
| Medium Towns   |  |  |  |  |   |  |
| and Cities   | 78,716   | 71,384   | 4,476  | 62,391   | 22,971  | 39,420   |
| Small Towns  | 77,180   | 68,737   | 3,290  | 60,733   | 21,612  | 39,121   |
| L.C.C. and   | 14 TOOM  | 1255   |  | 246 T 20g  |   | 20110  |
| Metropolitan   |  |  |  |  | in hint   | T sombile  |
| Boroughs   | 28,334   | 25,044   | 142  | 20,252   | 2,918   | 17,334   |
|  |  |  |  |  |   |  |
| Rural  | 86   | MA FIRE  |  | ARE TO BE A T  |   | anwoll list  |
|  | 70,770   | 59,153   | 4,936  | 50,386   | 17,816  | 32,570   |
| Rural  |  |  |  |  | 718   | 32,570   |
| Rural Authorities C.   |  |  |  | 50,386 sified by Re  | ns  | 32,570   |
| Rural Authorities C. Region  | Number a   | t end Nove   | ember clas   | sified by Re   | egions  | Spronte M. sellies and sellies |
| Rural Authorities  C.  Region Northern   |  |  |  |  | ns  | 32,570   |
| Rural Authorities  C.  Region Northern East and West   | Number a   | t end Nove   | ember clas   | esified by Re  | egions<br>9,107   | 16,393   |
| Rural Authorities  C.  Region Northern East and West Ridings   | Number a   | 30,221<br>27,527   | 1,910<br>2,288   | 25,500<br>21,933   | 9,107<br>7,406  | 16,393   |
| Rural Authorities  C.  Region Northern East and West   | Number a   | t end Nove   | ember clas   | esified by Re  | egions<br>9,107   | 16,393<br>14,527<br>15,194   |
| Rural Authorities  C.  Region Northern East and West Ridings North Midlands Eastern  | Number a   | 30,221<br>27,527   | 1,910<br>2,288   | 25,500<br>21,933   | 9,107<br>7,406<br>9,033<br>8,002                            | 16,393<br>14,527<br>15,194<br>13,982   |
| Rural Authorities  C.  Region Northern East and West Ridings North Midlands Eastern London   | 32,000<br>30,171<br>31,567   | 30,221<br>27,527<br>27,456   | 1,910<br>2,288<br>718<br>2,076<br>2,655                      | 25,500<br>21,933<br>24,227<br>21,984<br>39,284                               | 9,107<br>7,406<br>9,033<br>8,002<br>8,828                   | 16,393<br>14,527<br>15,194<br>13,982<br>30,456   |
| Rural Authorities  C.  Region Northern East and West Ridings North Midlands Eastern London Southern  | 32,000<br>30,171<br>31,567<br>28,628   | 30,221<br>27,527<br>27,456<br>24,403   | 1,910<br>2,288<br>718<br>2,076                               | 25,500<br>21,933<br>24,227<br>21,984   | 9,107<br>7,406<br>9,033<br>8,002<br>8,828<br>6,809          | 16,393<br>14,527<br>15,194<br>13,982<br>30,456<br>11,313   |
| Rural Authorities  Region Northern East and West Ridings North Midlands Eastern London Southern South Western  | 32,000<br>30,171<br>31,567<br>28,628<br>54,055                               | 30,221<br>27,527<br>27,456<br>24,403<br>46,225                               | 1,910<br>2,288<br>718<br>2,076<br>2,655                      | 25,500<br>21,933<br>24,227<br>21,984<br>39,284                               | 9,107<br>7,406<br>9,033<br>8,002<br>8,828                   | 16,393<br>14,527<br>15,194<br>13,982<br>30,456<br>11,313<br>9,436  |
| Rural Authorities  C.  Region Northern East and West Ridings North Midlands Eastern London Southern  | 32,000<br>30,171<br>31,567<br>28,628<br>54,055<br>22,250                     | 30,221<br>27,527<br>27,456<br>24,403<br>46,225<br>20,649                     | 1,910<br>2,288<br>718<br>2,076<br>2,655<br>816               | 25,500<br>21,933<br>24,227<br>21,984<br>39,284<br>18,122                     | 9,107<br>7,406<br>9,033<br>8,002<br>8,828<br>6,809          | 16,393<br>14,527<br>15,194<br>13,982<br>30,456<br>11,313   |
| Rural Authorities  C.  Region Northern East and West Ridings North Midlands Eastern London Southern Southern   | 32,000<br>30,171<br>31,567<br>28,628<br>54,055<br>22,250<br>23,733<br>21,902 | 30,221<br>27,527<br>27,456<br>24,403<br>46,225<br>20,649<br>21,141           | 1,910<br>2,288<br>718<br>2,076<br>2,655<br>816<br>906<br>592 | 25,500<br>21,933<br>24,227<br>21,984<br>39,284<br>18,122<br>17,556<br>16,994 | 9,107<br>7,406<br>9,033<br>8,002<br>8,828<br>6,809<br>8,120 | 16,393<br>14,527<br>15,194<br>13,982<br>30,456<br>11,313<br>9,436  |
| Rural Authorities  C.  Region Northern East and West Ridings North Midlands Eastern London Southern South Western Wales  | 32,000<br>30,171<br>31,567<br>28,628<br>54,055<br>22,250<br>23,733           | 30,221<br>27,527<br>27,456<br>24,403<br>46,225<br>20,649<br>21,141<br>19,320 | 1,910<br>2,288<br>718<br>2,076<br>2,655<br>816<br>906        | 25,500<br>21,933<br>24,227<br>21,984<br>39,284<br>18,122<br>17,556           | 9,107 7,406 9,033 8,002 8,828 6,809 8,120 5,173             | 16,393<br>14,527<br>15,194<br>13,982<br>30,456<br>11,313<br>9,436<br>11,821  |

Note.—The number of houses at each stage includes every house which has reached that

stage or a later stage towards the erection of a house.

This table includes all permanent houses except permanent aluminium houses.

Details in respect of traditional houses are shown separately in Table No. 2a and in respect of non-traditional houses, other than permanent Aluminium houses, in Table 2b.

Information in respect of permanent Aluminium houses is shown in Table 2c. Details of non-traditional houses by types are shown in Table No. 11.

The above figures do not include houses built in replacement of those destroyed during the war, which are shown in Table No. 5a,

TABLE No. 2a

#### PERMANENT TRADITIONAL HOUSING-HOUSING AUTHORITIES IN ENGLAND AND WALES

## HOUSES AND FLATS—TENDERS APPROVED AND CONSTRUCTION BEGUN

| to tender (2)   | approved (3)  | Construc-<br>tion<br>begun<br>(4)                                | Completed (5)  | Construc-<br>tion at end<br>of period<br>(6)                             |
|---|---|--|--|--|
| A. Nu   | mber each   | month  |  |  |
| 151,060<br>58,832<br>23,295<br>16,391<br>10,221<br>1,339<br>1,486 | 100,279<br>75,993<br>23,310<br>18,012<br>11,722<br>1,678<br>1,467 | 59,842<br>59,649<br>17,950<br>27,997<br>25,089<br>7,079<br>5,702 | 2,143<br>13,950<br>7,552<br>15,325<br>17,438<br>7,272<br>7,561 | 57,699<br>103,398<br>113,796<br>126,468<br>134,119<br>133,926<br>132,067 |
| 262,624   | 232,461   | 203,308  | 71,241   | 132,067  |
|   | A. Nu  151,060 58,832 23,295 16,391 10,221 1,339 1,486            | A. Number each  151,060  | A. Number each month    151,060                                | A. Number each month    151,060  |

#### Small Towns ... L.C.C. and Metropoli-64,783 57,194 50,754 18,636 32,118 tan Boroughs 22,760 19,784 15,793 2,188 Rural Authorities ... 13,605 54,431 46,052 14,862 40,954 26,092

## C. Number at end November classified by Regions

| Region Northern East and West Ridings North Midlands Eastern London Southern South Western Wales Midlands North Western South Eastern South Eastern | 25,560 | 24,007 | 20,261 | 7,535  | 12,726 |
|---|--------|--------|--------|--------|--------|
|   | 21,382 | 19,812 | 16,916 | 5,725  | 11,191 |
|   | 24,488 | 21,179 | 18,973 | 7,409  | 11,564 |
|   | 22,234 | 18,449 | 16,902 | 6,446  | 10,456 |
|   | 43,075 | 35,924 | 30,180 | 6,484  | 23,696 |
|   | 14,708 | 13,463 | 12,072 | 4,631  | 7,441  |
|   | 15,317 | 13,247 | 12,000 | 5,643  | 6,357  |
|   | 15,002 | 12,878 | 10,982 | 3,651  | 7,331  |
|   | 24,896 | 23,481 | 20,767 | 8,457  | 12,310 |
|   | 37,924 | 34,297 | 30,009 | 10,298 | 19,711 |
|   | 18,038 | 15,724 | 14,246 | 4,962  | 9,284  |

Note.—The number of houses at each stage includes every house which has reached that stage or a later stage towards the erection of a house.

The above figures do not include houses built in replacement of those destroyed during the war, which are shown in Table No. 5a.

#### ALL TYPES EXCEPT ALUMINIUM HOUSES

#### HOUSES-TENDERS APPROVED AND CONSTRUCTION BEGUN

Unit = Number of dwellings to be provided.

| to the fact of the particular and the particular an |   |                  | _ and dod              |               |   |
|--|---|------------------|------------------------|---------------|---|
| tine as not bould to bound to tel  | Schemes<br>authorised<br>to proceed<br>to tender<br>(2) | Tenders approved | Construction begun (4) | Completed (5) | Under<br>Construc-<br>tion at end<br>of period<br>(6) |
| The state of the s | A. Nu   | mber each        | month                  |               | from the Late   |
| 2 119 RE 510   | \$48,84 TE  | 100,270          | deo.det 1              | 400           | June, 1949  |
| Total to end   | 59,640  | 75,993           | 486,00                 | 1010          | 1.3944111   |
| June, 1946   | 21,426  | 18,358           | 6,016                  | 250           | 5,766   |
| July-December, 1946  | 27,500  | 26,068           | 18,192                 | 2,519         | 21,439  |
| January-March, 1947  | 10,448  | 9,628            | 5,166                  | 1,486         | 25,119  |
| April-June, 1947   | 10,142  | 8,636            | 11,316                 | 3,595         | 32,840  |
| July-September, 1947   | 7,480   | 8,569*           | 13,340                 | 6,479         | 39,701  |
| October  | 1,985   | 1,715            | 3,787                  | 2,487         | 41,001  |
| November   | 2,605   | 2,619            | 2,835                  | 2,677         | 41,159  |
| Total to end November  | 81,586  | 75,593           | 60,652                 | 19,493        | 41,159  |

### B. Number at end November classified by Urban and Rural Areas

| THE REPORT OF THE PROPERTY OF THE PARTY OF T |        |        |        | owns and |        |
|--|--------|--------|--------|----------|--------|
| Urban Areas  | 786.8  | 中国的。   |        |          | seist) |
| Large Towns and Cities   | 28,600 | 28,055 | 22,115 | 8,036    | 14,079 |
| Medium Towns and Cities Small Towns  | 18,676 | 17,634 | 14,667 | 4,797    | 9,870  |
| L.C.C. and Metropolitan Boroughs   | 5,574  | 5,260  | 4,459  | 730      | 3,729  |
| Rural Authorities  | 16,339 | 13,101 | 9,432  | 2,954    | 6,478  |

### C. Number at end November classified by Regions

|  | 24-1                                       | M-1 32 63                                  | 28,933                                    | 7 4 4 4 4                                 |  |
|--|--|--|---|---|--|
| Region  Northern  East and West Ridings  North Midlands  Eastern  London | 6,440<br>8,789<br>7,079<br>6,394<br>10,980 | 6,214<br>7,715<br>6,277<br>5,954<br>10,301 | 5,239<br>5,017<br>5,254<br>5,082<br>9,104 | 1,572<br>1,681<br>1,624<br>1,556<br>2,344 | 3,667<br>3,336<br>3,630<br>3,526<br>6,760<br>3,872 |
| Southern South Western Wales Midlands North Western                      | 7,542<br>8,416<br>6,900<br>6,944<br>8,102  | 7,186<br>7,894<br>6,442<br>6,740<br>7,426  | 6,050<br>5,556<br>6,012<br>5,072<br>5,749 | 2,178<br>2,477<br>1,522<br>1,709<br>2,055 | 3,079<br>4,490<br>3,363<br>3,694<br>1,742          |
| South Eastern  | 4,000                                      | 3,444                                      | 2,517                                     | 775                                       | 1,/42  |

Note.—The number of houses at each stage includes every house which has reached that stage or a later stage towards the erection of a house.

The above figures do not include houses built in replacement of those destroyed during the war, which are shown in Table No. 5a.

\* Revised figure.

CHIAN CHARLE NO. 2c

## PERMANENT NON-TRADITIONAL HOUSING—HOUSING AUTHORITIES IN ENGLAND AND WALES

#### **ALUMINIUM HOUSES**

## HOUSES-TENDERS APPROVED AND CONSTRUCTION BEGUN

Unit = Number of dwellings to be provided.

| (I)  | dino    | Tenders approved | Construction begun | Completed (4) | Under<br>Construction<br>at end of<br>period<br>(5) |
|--|---------|------------------|--------------------|---------------|---|
| ORDITAL TORTH OFFICE OF | A.      | Number ea        | ch month           | 0101          | Total to end  |
| July, 1947   | 2.5.1   | 1,916            | BIENA_             | 1947_         | alf-nei   |
| August   | 3.00    | 1,621            | 586,8              | 73.61         | Jant-Jant3  |
| September  | P.S. P. | 3,146            | 80                 |               | 80  |
| October Ros  | 500     | 2,756            | 530                |               | 610   |
| November   |         | 2,008            | 842                | and Mare      | 1,452   |
| Total to end November  | 8.35.8  | 11,447           | 1,452              | oveniper 121  | 1,452   |

#### B. Number at end November classified by Urban and Rural Areas

| Urban Areas                   |     |       |             |           | Mena Aren  |
|-------------------------------|-----|-------|-------------|-----------|------------|
| Large Towns and Cities        |     | 1,358 | 170         | The same  | 170        |
| Medium Towns and Cities       |     | 3,418 | 520         | - 200     | 520        |
| Small Towns                   | 2   | 2,857 | 272         | Ha-       | 272        |
| L.C.C. and Metropolitan       | 080 |       | 1354 T7,354 | 1         | Smell Toya |
| Boroughs<br>Rural Authorities |     | -     | -           | Metarr    | bes -D.D.  |
| Rurai Authorities             |     | 3,814 | 490         | EDD Greek | 490        |

#### C. Number at end November classified by Regions

| Region                |         |              | 3,351          |  |                    |
|-----------------------|---------|--------------|----------------|--|--------------------|
|                       |         | 1,674        | 56             |  | 56                 |
| East and West Ridings | d March |              | 77             | 5  | 77                 |
| North Midlands        |         |              | 547            | O Lange  | 547                |
|                       | a. 181  |              | 220            | _  | 220                |
| London                |         | Stan mana Sa | 3,2244 - 8,224 | A  | 13 0 00 000        |
| Southern              |         | 225          | 000 00 10000   |  | No. of the Parties |
| South Western         |         | 1,357        | 73             | eda <u> </u>   | 73                 |
| Wales                 |         | 2,059        | 449            |  | 449                |
| Midlands              | . 12.   | 1,070        | 30             | _  | 30                 |
| North Western         | .0.     | 380          | 12,522 22,522  | about a  | a best circula     |
| South Eastern         | 2       | 269          | 020021 020 ET  | and the same of th | In sales With      |

Note.—The number of houses at each stage includes every house which has reached that stage or a later stage towards the erection of a house.

The number of houses shown as "under construction" includes those sites on which "slabbing" is in progress.

A dash (—) represents "Nil".

#### TEMPORARY HOUSING-ENGLAND AND WALES SITES ACQUIRED, DEVELOPED AND HOUSES ERECTED

Unit = Number of dwellings to be provided.

| Hous<br>allocat | es opment  | - GAYO | Part of        | Maria Maria    | E - TO CAVE TO L |                          |
|-----------------|------------|--------|----------------|----------------|------------------|--------------------------|
| to be provided. | Com-       | Begun  | Com-<br>pleted | Erection begun | Erected          | Under erection at end of |
| (1) (2)         | pleted (3) | (4)    | (5)            | (6)            | (7)              | period (8)               |

#### A. Number each month

| (2) (4)                              | -1-8    | (6)     | (s)     |                | 1              | (2)            |                |
|--------------------------------------|---------|---------|---------|----------------|----------------|----------------|----------------|
| Total to end Dec., 1945              | all all | 62,506  | 55,238  | 35,886         | 20,919         | 8,939          | 11,980         |
| ‡JanJune, 1946                       |         | 32,286  | 32,935  | 35,998         | 31,689         | 21,767         | 21,920         |
| øJulDec., 1946                       |         | 16,654  | 19,736  | 24,472         | 35,518         | 49,044         | 8,376          |
| **JanMar., 1947                      |         | 4,318   | 4,333   | 3,135          | 5,703<br>8,288 | 7,79I<br>9,967 | 6,288<br>4,609 |
| §Apr.–Jun., 1947<br>§Jul.–Sep., 1947 |         | 5,686   | 5,338   | 7,725<br>8,489 | 7,846          | 7,960          | 4,495          |
| *October                             |         | 252     | 918     | 2,903          | 3,263          | 3,731          | 4,027          |
| †November                            |         | 第二      | 191     | 1,750          | 2,492          | 2,354          | 138            |
| Total to end November                | 124,458 | 124,458 | 124,320 | 120,358        | 115,718        | 111,553        | 4,165          |

#### B. Number at end November classified by Urban and Rural Areas

| Urban Areas<br>Large Towns and                        |                  |                 |                  |                  |                  | reas             |            |
|---|------------------|-----------------|------------------|------------------|------------------|------------------|------------|
| Cities  | 52,302           | 52,302          | 52,254           | 50,252           | 48,044           | 45,651           | 2,393      |
| Medium Towns and Cities Small Towns L.C.C. and Metro- | 29,911<br>17,354 | 29,911          | 29,891<br>17,334 | 29,242<br>16,686 | 27,983<br>16,263 | 27,347<br>15,841 | 636<br>422 |
| politan Boroughs<br>Rural Authorities                 | 15,225<br>9,666  | 15,225<br>9,666 | 15,225<br>9,616  | 15,193<br>8,985  | 14,875<br>8,553  | 14,723<br>7,991  | 152<br>562 |

#### C. Number at end November classified by Regions

| Charles and Charle |        |             |                                    |                                   | no                       | Rega                    |            |
|--|--------|-------------|------------------------------------|-----------------------------------|--------------------------|-------------------------|------------|
| Region   |        | 2 2 1 8 7 1 | 1,074                              |                                   | 2.                       | 100                     | manife to  |
| Northern   | 8,046  | 8,046       | 8,046                              | 7,831                             | 7,700                    | 7,680                   | 20         |
| E. and W. Ridings  | 11,581 | 11,581      | 11,493                             | 10,734                            | 10,056                   | 9,530                   | 526        |
| North Midlands   | 6,965  | 6,965       | 6,965                              | 6,884                             | 6,846                    | 6,756                   | 90         |
| Eastern  | 8,244  | 8,244       | 8,244                              | 8,023                             | 7,654                    | 7,227                   | 427        |
| London   | 29,386 | 29,386      | 29,386                             | 29,230                            | 28,476                   | 27,886                  | 590        |
| Southern   | 8,223  | 8,223       | 8,223                              | 8,173                             | 7,776                    | 7,364                   | 412        |
| South Western  | 9,457  | 9,457       | 9,437                              | 9,145                             | 8,655                    | 8,540                   | 115        |
| Wales  | 7,239  | 7,239       | 7,209                              | 7,081                             | 6,692                    | 5,772                   | 920        |
| Midlands   | 12,522 | 12,522      | 12,522                             | 11,287                            | 10,518                   | 9,735                   | 783<br>181 |
| North Western  | 15,959 | 15,959      | 15,959                             | 15,348                            | 14,988                   | 14,807                  |            |
| South Eastern  | 6,836  | 6,836       | 6,836                              | 6,622                             | 6,357                    | 6,256                   | IOI        |
|  |        |             | Charles Balletin Balletin Balletin | Contraction of the Contraction of | The second second second | Line Asian by Asian San |            |

Note. — The number at each stage includes every site or house which has reached that stage or a later stage towards

The number at each stage includes every site of house which has reached that stage of a later stage the erection of a house.
 All sites have now been handed over to the Ministry of Works for the erection of houses.
 Information in respect of columns 4-8 is received from the Ministry of Works.
 Twenty-seven week period. § Thirteen week period. \*Five week period. † Four week period. Twenty-six week period. \*Twelve week period. A dash (—) represents "Nil."

NEW DWELLINGS ERECTED BY PRIVATE BUILDERS UNDER LICENCE OTHER THAN REBUILDING OF WAR DESTROYED

Unit = Number of dwellings.

| Number of dwellings.                                    | On licences issued                             |                   |                            | Under                      |                         |  |
|---|--|-------------------|----------------------------|----------------------------|-------------------------|--|
| Com- Under con- com- com- struction com- struction com- | For<br>owner<br>occupa-<br>tion or<br>for sale | For letting       | Total                      | Con-<br>struction<br>begun | com-<br>pleted          | Con-<br>struction<br>at end of<br>period   |
| (1)   | (2)  | (3)               | (4)                        | (5)                        | (6)                     | (7)  |
|   | A.   | Number            |                            |                            |                         | A STATE OF THE STA |
| Total to end  | 33.70  | евер дова         | MadasuM                    | - A                        |                         |  |
| December, 1945 JanJun., 1946 JulDec., 1946              | 24,433<br>15,360                               | 2,736<br>2,369    | 25,972<br>27,169<br>17,729 | } 38,454<br>19,451         | 893<br>6,796            | 5,000(a)<br>30,765<br>30,461   |
| JanMar., 1947<br>AprJun., 1947<br>JulSep., 1947         | 4,030<br>5,138<br>4,201                        | 791<br>584<br>616 | 4,821<br>5,722<br>5,817    | 3,927<br>6,132<br>5,920    | 7,025<br>8,386<br>7,243 | 27,363<br>25,109<br>23,786   |
| October<br>November                                     | 408  | 113               | 521<br>310                 | 1,499<br>839               | 2,740<br>2,357          | 22,545   |
| Total to end November                                   | 3055.2   | NILE.             | 81,940                     | 76,222                     | 55,195                  | 21,027   |
| B. Number at  | end Nover                                      | nber class        | sified by l                | Urban and                  | Rural Ar                | eas  |
| Urban Areas Large Towns and                             |  |                   | 2,792                      |                            |                         | Jepan Area   |
| Cities<br>Medium Towns and                              | 12,300   | 723               | 20,156                     | 18,090                     | 13,127                  | 4,963  |
| Cities Small Towns L.C.C. and Metro-                    | 11,613   | 1,355             | 20,257<br>18,971           | 19,445                     | 14,448                  | 4,997<br>4,868   |
| politan Boroughs<br>Rural Authorities                   | 192<br>12,445                                  | 3,483             | 418<br>22,138              | 3 <sup>8</sup> 7<br>20,162 | 109                     | 278<br>5,921   |
| C. Nu   | mber at e                                      | nd Novem          | ber class                  | ified by R                 | egions                  |  |
| Region  | 110  | 007               | 120                        | (2)                        | estile                  | restrict in the  |
| Northern East and West Ridings<br>North Midlands        | 2,892<br>3,412<br>5,811                        | 370<br>212<br>856 | 4,672<br>6,337<br>9,454    | 4,148<br>5,952<br>8,829    | 2,804<br>4,627<br>6,349 | 1,344<br>1,325<br>2,480  |

Eastern 2,045 8,990 6,402 London 5,245 8,218 7,806 5,449 4,848 657 2,357 Southern 3,851 688 7,015 6,415 ... 1,567 South Western 2,551 522 4,519 4,199 3,295 904 Wales 932 2,387 1,681 217 2,551 2,429 1,497 Midlands 671 6,726 11,462 9,766 7,379 ... North Western 485 2,786 6,497 10,090 10,025 7,239 South Eastern 8,632 5,492 1,249 8,206 5,306 2,900

Note.—Houses on licences issued to the end of December, 1945, cannot be sub-divided between those intended for owner occupation or for sale and those to be available for letting (Cols. 2 and 3). The classification under these two heads in Sections B and C of the Table relates only to licences issued from January, 1946, to November, 1947,

The total number of houses on licences issued has been arrived at after allowing for licences notified as having lapsed. The information shown in Sections B and C of the Table relates to the total number of houses on licences issued as at the end of November, 1947.

Information in respect of new dwellings being built by Housing Associations now being shown in Table 4(b), was in months prior to August, 1946 included with dwellings being erected by private builders under licence. For this reason strict comparison between this Table and Table 4 in such Returns is not possible.

(a) Estimate.

OR OF SITES

ELY DAMAGED) WAR DAMAGED

#### NEW DWELLINGS ERECTED BY HOUSING ASSOCIATIONS UNDER LICENCE AND BY APPROVAL

| Unit = Number of dwellings.   |                  |              |            |  |  |  |  |  |
|---|------------------|--------------|------------|--|--|--|--|--|
| struction con- struction struction com- pleted period (a) (b) (c)   | Under<br>Licence | By Approval  | Total      | Con-<br>struction<br>begun   | Con-<br>struction<br>com-<br>pleted<br>(6) | Under<br>Con-<br>struction<br>at end of<br>period<br>(7) |  |  |
| About the Residence of | 100              | noni inao    | 190inur    |  |  |  |  |  |
|   | A.               | Number       | each mo    | onth   |  |  |  |  |
| Total to end  |                  | 1 cala game) | e nemel to | lassin   | 2 101                                      | maritmass()  |  |  |
| June, 1946  | 327              | 38           | 365        | 173  | 10   | 163  |  |  |
| JulDec., 1946   | 400              | 451          | 851        | 398  | 86   | 475  |  |  |
| JanMar., 1947   | 36               | 260          | 296        | 147  | 49   | 573  |  |  |
| AprJun., 1947   | 60               | 885          | 945        | 656  | 157  | 1,072  |  |  |
| JulSep., 1947   | 114              | 780          | 894        | 693  | 322  | 1,443  |  |  |
| October   | 20               | 416          | 436        | 373  | 155  | 1,661  |  |  |
| November  | 839              | 122          | 122        | 89   | 66   | 1,684  |  |  |
| Total to end November   | 365              | 2,952        | 3,317      | 2,529  | 845  | 1,684  |  |  |
| B. Number at  | t end Nov        | ember clas   | ssified by | y Urban an   | nd Rural A                                 | reas   |  |  |
| Urban Areas<br>Large Towns and  | 000.81           | - da 1.02    |            | 1806, Q.J.   | Tens and                                   | meria dedr<br>of speci<br>Cidas                          |  |  |
| Cities<br>Medium Towns and  | 134              | 20           | 154        | 156  | 81   | 75   |  |  |
| Cities  | 47               | 448          | 495        |  | 47   | 307  |  |  |
| Small Towns   | 43               | 1,271        | 1,314      | 1,013  | 329  | 684  |  |  |
| L.C.C. and Metro-   | 1887             | - BIE        |            | 1 261 11   | artenodo                                   | THE RESIDENCE  |  |  |
| politan Boroughs  | 65               | 589          | 654        | 362  | 53   | 309  |  |  |
| Rural Authorities   | 76               | 624          | 700        | 644  | 335  | 309  |  |  |
| C. Nu   | mber at          | end Novem    | ber clas   | sified by F  | Regions                                    | and Miden  |  |  |
|   | 129 8            | 1000         | 120        | 0.000  | 100  | 211  |  |  |
| Northern<br>East and West Ridings   | 41               | 1,099        | 1,140      | 1,000  | 441  | 559  |  |  |
| North Midlands  | 4,199            | 120          | 120        | 120  | -  | 120  |  |  |
| Eastern   | 20               | 190          | 210        | 152  | 84   | 68   |  |  |
| London  | 96               | 643          | 739        | 417  | 60   | 357  |  |  |
| Southern  | 36               | 316          | 352        | 276  | 37   | 239  |  |  |
| South Western   | 10               | 88           | 98         | 96   | 74   | 22   |  |  |
| Wales   |                  | 6            | 6          | -  |  | -  |  |  |
| Midlands  | 90               | 400          | 490        | 310  | 109  | 201  |  |  |
| North Western   | 72               | 62           | 134        | 134  | 40   | 94   |  |  |
| South Eastern   | e ties hed       | 28           | 28         | The second secon | ols 2 and                                  | 24   |  |  |
| o, to Nevenber, sque,   | proffin 19       | at atout be  | acce issu  | only do lace   | 400 E TO 200                               | 15 321 10  |  |  |

Note.—In Returns issued prior to August, 1946, information in respect of new dwellings erected by Housing Associations was included in the Table showing new dwellings erected by private builders under licence.

The total number of houses on licences issued has been arrived at after allowing for licences notified as having lapsed. Information shown in columns (2) and (4) of Sections B and C of the Table relates to the total number of houses as at the end of November, 1947.

A dash (-) represents "Nil."

#### REBUILDING OF WAR DESTROYED HOUSES

| odation.                         |  | A lo arin     | I viewaii                       |                | Houses or      | ce o Vi sa X               | 511                             |                    | dation.              |
|----------------------------------|--|---------------|---------------------------------|----------------|----------------|----------------------------|---------------------------------|--------------------|----------------------|
| ACAMAN C                         | SUCS   | By            | y Local A                       | uthoriti       | ies            | By Priv                    | ate Builde                      | ers unde           | er Licence           |
| Under , repair? at end of period | bale!  | Ap-<br>proved | Con-<br>struc-<br>tion<br>begun | Com-<br>pleted | of (           | On<br>licences<br>issued   | Con-<br>struc-<br>tion<br>begun | Com-<br>pleted     | of                   |
| (1)                              |  | (2)           | (3)                             | (4)            | period (5)     | (6)                        | (7)                             | (8)                | period (9)           |
| 100 100 to 100                   | M CONT   | 10            | A. N                            | umber          | each m         | onth                       | S. 18 . 1.                      | 25, 1945<br>1040 ( | December<br>December |
| Total April,                     | 1945   | 1 0           | 16,79                           | 287,8          | a la vos.      |                            | I,II,                           | Topp:              | . 5001-30            |
| to end June,<br>JulDec.,         | 1946   | 4,552         | 4,387                           | 1,240          | 3,147<br>3,533 | 7,45 <sup>2</sup><br>8,980 | 5,348<br>8,459                  | 800                | 4,548                |
| JanMar.,                         | 1947   | 456           | 437                             | 570            | 3,400          | 3,306                      | 2,935                           | 1,544              | 12,121               |
| AprJun.,<br>JulSep.,             | 1947   | 823           | 536                             | 722            | 3,214<br>2,698 | 2,769<br>2,641             | 3,377                           | 2,371              | 13,127               |
| October                          | 1947   | 331           | 40                              | 290            | 2,448          | 648                        | 1,026                           | 1,017              | 13,134               |
| November                         | 16   | 72            | 56                              | 312            | 2,192          | 452                        | 600                             | 879                | 12,864               |
| Total to end<br>November         | A STATE OF THE PARTY OF THE PAR | 8,042         | 7,583                           | 5,391          | 2,192          | 26,248                     | 24,379                          | 11,515             | 12,864               |

#### B. Number at end November classified by Urban and Rural Areas

| Mint of the            | Arab Francisco | 20,00     | 063 20  | 61 648   | The state of | 0,0.2.1.1  | - apity          | D Bon L      |
|------------------------|----------------|-----------|---------|--|--------------|--|------------------|--------------|
| Urban Areas            |                |           |         |  |              | 100  | Lewus            |              |
| Large Towns and Cities | 0.007          | 0.700     | 2,026   | 702  | 13,617       | TO TTO   | 6 - 99           | 6 224        |
| Medium Towns           | 2,927          | 2,729     | 2,020   | 703  | 13,017       | 12,512   | 0,100            | 6,324        |
| and Cities             | 1,239          | 1,116     | 941     | 175  | 8,460        | 7,952  | 3,713            | 4,239        |
| Small Towns            | 235            | 268       | 237     | 31   | 1,161        | 1,146  | 679              | 467          |
| L.C.C. and             | -33            |           | 01      |  |              |  | 13               | 7.7          |
| Metropolitan           | Minn           |           | d New   |  |              | E Hagier   | City and and and | 3-32 340 441 |
| Boroughs               | 3,544          | 3,358     | 2,080   | 1,278  | 2,242        | 2,086  | 451              | 1,635        |
| Rural                  | e Recker       | d bellies | nin son | organization Life  |              | Server DE -  |                  |              |
| Authorities            | 97             | II2       | 107     | 5  | 768          | 683  | 484              | 199          |
|                        | S SECTION SEC  |           | 1       | STATE OF THE STATE |              | The second secon | 1 2 4 3 5        | The second   |

#### C. Number at end November classified by Regions

| The state of the s |            |            | - Darry lysik | The state of the s |         |             |                 |              |
|--|------------|------------|---------------|--|---------|-------------|-----------------|--------------|
| Region   |            |            | 4 1 1 1 1     |  |         |             | 20064           | oute of such |
| Northern   | 238        | 231        | 216           | 15   | 589     | 591         | 346             | 245          |
| East and West  |            |            | *             | 1000   |         |             |                 |              |
| Ridings  | 358        | 362        | 230           | 132  | 826     | 615         | 431             | 184          |
| North Midlands   | 81         | 60         | 40            | 20   | 266     | 276         | 183             | 93           |
| Eastern  | 185        | 168        | 150           | 18   | 1,783   | 1,643       | 1,035           | 608          |
| London   | 4,533      | 4,235      | 2,590         | 1,645  | 12,738  | 11,688      | 4,202           | 7,486        |
| Southern   | 181        | 176        | 139           | 37   | 1,787   | 1,619       | 950             | 669          |
| South Western  | 597        | 650        | 554           | 96   | 2,073   | 1,937       | 852             | 1,085        |
| Wales  | 233        | 256        | 210           | 46   | 695     | 674         | 375             | 299          |
| Midlands   | 646        | 532        | 438           | 94   | 2,239   | 2,191       | 1,259           | 932          |
| North Western  | 678        | 622        | 602           | 20   | 1,964   | 1,929       | 1,294           | 635          |
| South Eastern  | 312        | 291        | 222           | 69:  | 1,288   | 1,216       | 588             | 628          |
| f Columns (c) and (d)  | n rosessai | -Adminus 1 | RE LEAD       | la . madimental  | OIT MAN | diame mis + | a sero facility |              |

TABLE No. 5b REPAIR OF UNOCCUPIED (SEVERELY DAMAGED) WAR DAMAGED DWELLINGS

| Unit = Number of Houses or Family Units of Accommodation | Unit | = 1 | Number | of | Houses | OF | Family | Units | of | Accommodation. |
|--|------|-----|--------|----|--------|----|--------|-------|----|----------------|
|--|------|-----|--------|----|--------|----|--------|-------|----|----------------|

| and the Laboratory of      | Unit =                 | Number of      | Houses or I                            | Family Uni               | ts of Accomn                          | nodation.                     |
|----------------------------|------------------------|----------------|--|--------------------------|---------------------------------------|-------------------------------|
| eonson Lacture for         |                        | Local Author   | rities                                 | By Pr                    | ivate Builder<br>Licence              | s under                       |
| Under Com-                 | On<br>Contracts<br>let | Completed      | Under<br>repair<br>at end of<br>period | On<br>licences<br>issued | Completed                             | Under repair at end of period |
| (1)                        | (2)                    | (3)            | (4)                                    | (5)                      | (6)                                   | (7)                           |
| Bonsq                      |                        | Doce           | g The same                             |                          |                                       |                               |
| THE WHAT IS NOT THE        |                        | A. Number      | r each mo                              | nth                      | (2)                                   |                               |
|                            |                        |                |  |                          |                                       |                               |
| Total to end               |                        | diaont do      | Vuinber, 62                            | LA.                      |                                       |                               |
| December, 1945             |                        | 82,836         | •••                                    |                          |                                       |                               |
| JanJun., 1946              | 21,298                 |                | 13,840                                 | 20,078                   | 3,407                                 | 4,852                         |
| JulDec., 1946              | 11,199                 | 14,207         | 8,735                                  | 16,799                   | 7,448                                 | 6,203                         |
| JanMar., 1947              | 2,671                  | 3,545          | 7,949                                  | 6,052                    | 2,674                                 | 6,697                         |
| AprJun., 1947              | 1,987                  | 4,154          | 5,701                                  | 4,546                    | 3,565                                 | 6,191                         |
| JulSep., 1947              | 944                    | 2,172          | 4,423                                  | 4,013                    | 2,534                                 | 6,070                         |
| October                    | 1,468                  | 645            | 5,305                                  | 1,585                    | 889                                   | 5,698                         |
| November                   | 1,128                  | 662            | 6,101                                  | 1,147                    | 1,306                                 | 5,487                         |
| Total to end<br>November   | 200 11 58              | 108,221        | 6,101                                  |                          | * * * * * * * * * * * * * * * * * * * | 5,487                         |
| November                   |                        | 100,221        | 0,101                                  |                          |                                       | 3,407                         |
| Urban Areas                | A box and              | all in part    | assince by                             | eveVI has                | d Rural Ar                            | .H. W                         |
| Large Towns and Cities     | 9,017                  | 32,950         | 136                                    | 16,004                   | 7,336                                 | 1,161                         |
| Medium Towns               |                        |                |  | 0                        | 6                                     | T 262                         |
| and Cities                 | 12,326                 | 15,550         | 3,794                                  | 8,715                    | 4,406                                 | 1,363                         |
| Small Towns  L.C.C. and    | 1,279                  | 2,057          | I,O                                    | 3,435                    | 2,150                                 | 240                           |
| Metropolitan               | 17 002                 | 56,882         | 2,151                                  | 23,657                   | 6,797                                 | 2,265                         |
| Boroughs Rural Authorities | 981                    | 782            | 10                                     | 2,409                    | 1,134                                 | 458                           |
| Rurar Ruthorners           | 901                    | 100            |  | , 1 3                    | nu)                                   | Megropol                      |
| - COPA 1 10F, 13           | 160.1 330              | , was a second | 1 000.5                                | 16 E & 3 ST              | 12.E                                  | Bornughs                      |
| C.                         | Number a               | at end Nove    | mber class                             | sified by F              | Regions                               | Himming.                      |
| Region                     |                        |                |  |                          |                                       |                               |
| Northern                   | 7                      | 6              |  | 269                      | 126                                   | 107                           |
| East and West              | ragon (u.              | POTTIERRED TO  | numayon E                              | #10 JH 38(f)             | a and the same                        |                               |
| Ridings                    | 1,300                  | 1,300          |  | 1,449                    | 698                                   | 159                           |
| North Midlands             | -                      |                | _                                      | 406                      | 404                                   | 31                            |
| Eastern                    | 7,979                  | 3,545          | 3,714                                  | 2,708                    | 1,685                                 | 153                           |
| London                     | 24,710                 | 92,481         | 2,296                                  | 29,063                   | 9,311                                 | 2,920                         |
| 0 11                       | 568                    | 1,272          | 7                                      | 3,338                    | 2,210                                 | 142                           |
| Q . 14 TTT 12              | 265                    | 1,267          | 49                                     | 1,495                    | 366                                   | 83                            |
|                            | 85                     | 108            | 6                                      | 432                      | 236                                   | 107                           |
| Wales                      |                        | 229            | 1021                                   | 5,333                    | 2,058                                 | 5                             |
| Midlands                   | 70                     | 1,642          | 10                                     | 1,407                    | 564                                   | 425                           |
| North Western              | 751<br>4,960           | 6,371          | 19                                     | 8,320                    | 4,165                                 | 1,355                         |
| South Eastern              | 4,900                  | 0,3/1          | 19                                     | 0,320                    | 7,00                                  | 1030 17 1000                  |

Note.—It is now estimated that there were 751,000 occupied war damaged dwellings repaired between April, 1945, and end of October, 1947, in addition to the repair of unoccupied (severely damaged) war damaged dwellings shown above. A further 5,000 occupied dwellings were repaired in November, making a total of 756,000 repaired to the end of that month.

Information for the period April to December, 1945, is not available in respect of Columns (2) and (5) and in respect of Column (6) is available from April, 1946, onwards. The classifications in Sections B and C relating to houses on contracts let and on licences issued covers the period January, 1946, to November, 1947, and as regards houses completed under licence the period April, 1946, to November, 1947.

### CONVERSIONS AND ADAPTATIONS OF EXISTING PREMISES

Unit = Number of Family Units of Accommodation provided.

| Sumber of Housing Authorities.   | A 11                                       | Local  |   | ate Builders<br>Licence                   |
|--|--|--|---|---|
| tovage.  | On<br>Contracts<br>let<br>(2)              | Completed (3)                                      | On licences granted (4)                     | Completed (5)                             |
| into incident of A   | . Number ea                                | ach month  |   |   |
| Total to end December, 1945<br>JanJun., 1946   | Number ea                                  | 8,606  | 15,103                                      | 2.084                                     |
| Total to end December, 1945  [anJun., 1946  [ulDec., 1946  | 8,106<br>10,366                            | 8,606<br>7,751<br>8,752                            | 15,103                                      | 2,984<br>6,617                            |
| Fotal to end December, 1945  [anJun., 1946  [ulDec., 1946  [anMar., 1947  AprJun., 1947                          | 8,106<br>10,366<br>3,636<br>2,219          | 8,606<br>7,751<br>8,752<br>3,344<br>2,995          | 15,103<br>14,119<br>6,685<br>6,197          | 2,984                                     |
| Total to end December, 1945  Jan.—Jun., 1946  Jul.—Dec., 1946  Jan.—Mar., 1947  Apr.—Jun., 1947  Dul.—Sep., 1947 | 8,106<br>10,366<br>3,636<br>2,219<br>1,927 | 8,606<br>7,751<br>8,752<br>3,344<br>2,995<br>2,101 | 15,103<br>14,119<br>6,685<br>6,197<br>6,598 | 2,984<br>6,617<br>3,143<br>3,383<br>3,588 |
| Total to end December, 1945  JanJun., 1946  JulDec., 1946  JanMar., 1947  AprJun., 1947                          | 8,106<br>10,366<br>3,636<br>2,219          | 8,606<br>7,751<br>8,752<br>3,344<br>2,995          | 15,103<br>14,119<br>6,685<br>6,197          | 2,984<br>6,617<br>3,143<br>3,383          |

#### B. Number at end November classified by Urban and Rural Areas

| Urban Areas  Large Towns and Cities  Medium Towns and Cities  Small Towns  L.C.C. and Metropolitan | 5,026 | 7,641  | 11,752 | 5,725 |
|--|-------|--------|--------|-------|
|  | 5,702 | 8,340  | 11,107 | 5,271 |
|  | 4,135 | 4,022  | 10,341 | 4,955 |
| Boroughs Rural Authorities   | 8,584 | 11,931 | 7,688  | 1,905 |
|  | 3,983 | 3,079  | 12,364 | 4,622 |

#### C. Number at end November classified by Regions

| Region   |      | in Nil   | I HN   | ghs ghs  | C.C. and M  |
|--|------|--|--|--|---|
| Northern East and West Ridings North Midlands Eastern London Southern South Western Wales Midlands North Western South Eastern | <br> | 551<br>1,095<br>1,654<br>1,674<br>13,011<br>2,165<br>1,918<br>512<br>608<br>820<br>3,422 | 567<br>980<br>1,239<br>1,694<br>20,237<br>2,003<br>2,125<br>555<br>835<br>942<br>3,836 | 2,053<br>2,990<br>2,677<br>3,591<br>12,355<br>6,022<br>7,040<br>1,976<br>2,181<br>4,183<br>8,184 | 997<br>1,378<br>1,274<br>1,502<br>3,995<br>2,471<br>3,155<br>728<br>883<br>2,604<br>3,491 |

Note.—Information relating to contracts let by local authorities and to licences granted to private builders (Cols. 2 and 4) is not available for the period April to December, 1945. The classification under these two heads in Sections B and C of the Table relates only to family units of accommodation on contracts let or on licences granted from January, 1946, to November, 1947, inclusive. In respect of Col. (5) information is available only from April, 1946, onwards. The classification in Sections B and C of this column relates only to the period April, 1946, to November, 1947.

## PERMANENT HOUSING—HOUSING AUTHORITIES IN ENGLAND AND WALES WITHOUT BUILDING SCHEMES OR HOUSES COMPLETED AT END OF NOVEMBER

#### A.—Without Building Schemes

Unit = Number of Housing Authorities.

TABLE No. 7

| ilicences Completed   | obta          | no authori<br>in tenders<br>cific schem   | on a   | With no tenders approved |   |                                     |  |
|---|---------------|---|--|--------------------------|---|-------------------------------------|--|
| (I) (I)   | No. (2)       | Per cent. of Authorities of each type (3) | Per cent.<br>of<br>total<br>popula-<br>tion<br>(4) | No.                      | Per cent. of Authorities of each type (6) | Per cent. of total popula- tion (7) |  |
| County Boroughs L.C.C. and Metropolitan Boroughs Boroughs Urban Districts Rural Districts | Nil I Nil 6 2 | Nil<br>3·3<br>Nil<br>1·05<br>0·42         | Nil  | Nil<br>Nil<br>14<br>6    | Nil<br>3·3<br>Nil<br>2·45<br>1·26         | Nil                                 |  |
| Total, excluding L.C.C. and Met. Boroughs   | 8             | 0.56                                      | 0.072  | 20                       | 1.39                                      | 0.234                               |  |

#### B.—Without Houses Completed

| TOTAL THE TAXABLE PROPERTY OF THE PROPERTY OF  | Wit                | th no build<br>begun                      | ing                                 | With no houses completed |  |                                     |  |
|--|--------------------|---|-------------------------------------|--------------------------|--|-------------------------------------|--|
| T. 1848 Inc. of London.  Examination of the Control | No.                | Per cent. of Authorities of each type (3) | Per cent. of total popula- tion (4) | No.                      | Per cent.<br>of<br>Authori-<br>ties of<br>each type<br>(6) | Per cent. of total popula- tion (7) |  |
| County Boroughs<br>L.C.C. and Metropolitan   | Nil                | Nil                                       | Nil                                 | Nil                      | Nil  | Nil                                 |  |
| Boroughs Urban Districts Rural Districts   | 1<br>1<br>17<br>11 | 3·3<br>0·32<br>2·97<br>2·32               | 0·002<br>0·212<br>0·133             | 16<br>37<br>97<br>60     | 53·33<br>11·97<br>16·96<br>12·63                           | I·12<br>I·62<br>I·14                |  |
| Total, excluding L.C.C. and Met. Boroughs  | 29                 | 2.02                                      | 0.347                               | 194                      | 13.48  | 3.88                                |  |

Note.—The number of housing authorities at each stage in the above table is included in the figure at each subsequent stage towards the completion of building schemes, e.g., authorities without authority to obtain tender on a specific scheme appear at each subsequent stage.

The greater part of the housing provision for the County of London area is made by the London County Council and the fact that no tenders have yet been approved for a number of Metropolitan Borough Councils does not mean that provision is not being made for the needs of those Boroughs.

The increase in the number of Urban Districts with no authority to obtain tender is due to the abandonment of a project previously reported.

## SITES FOR PERMANENT HOUSING—HOUSING AUTHORITIES IN ENGLAND AND WALES

Number at each stage at end of each month

A. Initial stages before development

Unit = Number of dwellings to be provided.

| -dra RadinaY -d<br>ten trai bettini<br>betonga 1s7   | elvhi ershas'i<br>le isy toa tu<br>leis tolibana   | or Locker<br>to repeat or f<br>I son erecur  | Possession of yet approved   | Layout plans approved and   |  |  |   |
|--|--|--|--|---|--|--|---|
| At end of :—   | Under consideration for Housing  | Use agreed<br>but posses-<br>sion not yet<br>obtained  | in advance<br>of erection<br>of<br>dwellings   | con-<br>currently<br>with<br>erection of<br>dwellings   | Undecided  | Tenders not<br>yet approved<br>where devel-<br>opment to be<br>"in<br>advance"   | Construction of Houses not yet begun where development to be "con- current" (8)   |
| 201.C1   | DOOLET   | I Yes  |  | SPAC NO.  | 010 0  | 1  |   |
| December, 1945 March, 1946 June September October November December January, 1947 February March April May June July August September October November | 31,777<br>53,383<br>46,416<br>40,234<br>43,305<br>47,017<br>35,443<br>37,921<br>36,921<br>36,245<br>33,448<br>32,346<br>31,193<br>30,048<br>36,207<br>33,775<br>34,367<br>32,380 | 119,249<br>133,113<br>153,863<br>228,927<br>220,886<br>215,680<br>226,226<br>225,328<br>233,605<br>233,740<br>235,119<br>231,531<br>226,539<br>219,132<br>222,248<br>221,483<br>220,223<br>221,894 | 67,193<br>87,789<br>88,643<br>72,391<br>72,210<br>70,030<br>69,177<br>69,844<br>69,881<br>69,449<br>67,577<br>67,397<br>68,376<br>68,767<br>72,231<br>72,311<br>76,529 | 75,101<br>68,722<br>60,983<br>46,273<br>43,533<br>43,909<br>41,550<br>43,084<br>42,019<br>39,905<br>40,321<br>43,406<br>48,096<br>44,469<br>44,4391<br>45,047<br>43,595<br>43,935 | 2,035<br>3,533<br>3,965<br>4,332<br>4,432<br>4,885<br>6,512<br>6,677<br>7,244<br>7,708<br>7,153<br>7,495<br>7,444<br>7,224<br>7,118<br>6,870<br>7,688<br>8,037 | 28,603<br>30,268<br>35,616<br>12,320<br>12,091<br>16,150<br>16,472<br>17,879<br>17,892<br>18,508<br>17,166<br>16,856<br>18,822<br>17,668<br>17,668<br>17,668<br>17,668<br>17,668 | 55,642<br>76,233<br>89,157<br>113,013<br>118,647<br>125,458<br>131,839<br>132,335<br>136,791<br>140,101<br>140,045<br>139,894<br>140,152<br>147,486<br>144,736<br>139,058<br>137,900<br>137,374 |

#### B. Sites to be developed in advance of construction of Houses

| fetoT          | Tenders<br>approved          |                              | Work begun             | Development completed—<br>Construction of Houses |                        |                   |              |
|----------------|------------------------------|------------------------------|------------------------|--|------------------------|-------------------|--------------|
|                | work not<br>yet begun<br>(2) | Under 25<br>per cent.<br>(3) | 25<br>per cent.<br>(4) | 50<br>per cent.<br>(5)                           | 75<br>per cent.<br>(6) | not yet begun (7) | begun<br>(8) |
| December, 1945 | 12,653                       | 17,513                       | 16,869                 | 16,418   | 26,695                 | 31,739            | 13,708       |
| March, 1946    | 6,162                        | 34,008                       | 10,017                 | 15,704   | 19,734                 | 46,075            | 48,671       |
| June           | 10,895                       | 30,322                       | 19,461                 | 12,820   | 19,861                 | 52,944            | 64,598       |
| September      | 5,960                        | 24,128                       | 7,630                  | 13,575   | 33,397                 | 71,443            | 64,254       |
| October        | 9,207                        | 22,117                       | 13,226                 | 11,752   | 26,981                 | 71,994            | 72,386       |
| November       | 12,927                       | 22,192                       | 13,215                 | 12,080   | 25,507                 | 72,018            | 77,961       |
| December       | 13,221                       | 19,035                       | 13,730                 | 13,167   | 27,923                 | 70,424            | 83,530       |
| January, 1947  | 17,031                       | 24,564                       | 10,088                 | 13,570   | 29,049                 | 68,816            | 89,789       |
| February       | 17,540                       | 26,219                       | 9,350                  | 12,353   | 29,012                 | 67,902            | 93,073       |
| March          | 24,101                       | 23,586                       | 10,469                 | 11,697   | 28,173                 | 71,719            | 96,199       |
| April          | 25,140                       | 23,152                       | 12,395                 | 10,502   | 28,923                 | 72,794            | 101,692      |
| May            | 23,241                       | 26,669                       | 11,346                 | 13,225   | 26,699                 | 70,241            | 108,592      |
| June           | 18,887                       | 26,959                       | 10,907                 | 13,509   | 24,697                 | 70,571            | 115,190      |
| July           | 19,770                       | 28,573                       | 8,757                  | 12,971   | 27,356                 | 70,434            | 120,979      |
| August         | 19,643                       | 27,235                       | 11,125                 | 12,900   | 26,114                 | 69,931            | 127,609      |
| September      | 20,829                       | 26,493                       | 11,542                 | 13,475   | 26,138                 | 68,216            | 134,522      |
| October        | 22,299                       | 26,894                       | 14,964                 | 12,077   | 27,666                 | 67,760            | 139,484      |
| November       | 19,549                       | 31,357                       | 11,825                 | 14,373   | 27,543                 | 66,295            | 144,323      |
| FS1. FREE DE   | 1.08                         | 1 174.02                     | e80,00%                | 13,279   | 171,6                  |                   | ctober       |

Note.—The stages of development shown above relate to the position reached by sites as whole.

## ERECTION OF PERMANENT HOUSES AND FLATS—HOUSING AUTHORITIES IN ENGLAND AND WALES

Number at each stage at end of each month

A. Initial Stages

Unit = Number of dwellings to be provided.

TABLE No. 9

TABLE No. 11

| At end of :—   | Preliminary House Plans submitted but final plans not approved (2) | Final Plans<br>approved but no<br>authority given<br>to proceed to<br>tender<br>(3) | Authorised to proceed to tender but tenders not yet invited  (4) | Tenders invited<br>but not yet sub-<br>mitted for appro-<br>val  (5) | Tenders submitted but not yet approved  (6) |
|----------------|--|---|--|--|---|
| December, 1945 | 9,280  | 27,434  | 15,405   | 16,529   | 9,268                                       |
| March, 1946    | 9,532  | 28,097  | 26,882   | 15,309   | 10,152                                      |
| Tune           | 8,456  | 25,853  | 28,279   | 13,384   | 12,186                                      |
| September      | 7,618  | 37,428  | 17,887   | 12,006   | 15,815                                      |
| October        | 8,567  | 35,005  | 16,713   | 9,442  | 17,169                                      |
| November       | 8,710  | 34,310  | 16,914   | 8,829  | 13,357                                      |
| December       | 8,511  | 39,399  | 16,972   | 7,411  | 13,737                                      |
| January, 1947  | 7,708  | 39,678  | 17,139   | 7,435  | 13,520                                      |
| February       | 7,570  | 40,228  | 17,557   | 7,371  | 15,530                                      |
| March          | 7,881  | 40,347  | 16,324   | 7,941  | 14,660                                      |
| April          | .8,768   | 40,300  | 16,820   | 7,178  | 14,104                                      |
| May            | 7,293  | 54,712  | 15,343   | 6,824  | 14,578                                      |
| T              | 7,892  | 52,856  | 16,142   | 8,199  | 14,469                                      |
| July           | 6,610  | 54,196  | 14,593   | 7,037  | 14,125                                      |
| August         | 7,547  | 55,434  | 13,746   | 7,539  | 14,249                                      |
| September      | 9,682  | 52,239  | 13,268   | 7,074  | 15,878                                      |
| October        | 7,537  | 55,150  | 12,833   | 6,485  | 16,833                                      |
| November       | 7,521  | 55,724  | 12,887   | 6,465  | 16,804                                      |

#### B. Built or Building

|                  | Authorised to proceed  | in to train o                               | Buildin                  | g begun                |   |  |
|------------------|--|---|--------------------------|------------------------|---|--|
| At end of:       | to tender<br>but tenders<br>not yet<br>approved<br>(Totals<br>Cols. 4, 5<br>6 above) | Tenders approved but building not yet begun | Total<br>No. on<br>Sites | No. under construction | Completed<br>and ready<br>for<br>occupation | Total construc- tion begun (Cols. 5 and 6) |
| (I)              | (2)  | (3)   | (4)                      | (5)                    | (6)   | (7)  |
| 10.073 14 17.074 | 19.3344  | 1000.0                                      | 22 677                   | 12,788                 | 229   | 13,017                                     |
| December, 1945   | 41,202   | 12,003                                      | 22,671                   | 32,378                 | 741   | 33,119                                     |
| March, 1946      | 52,343   | 20,840                                      | 50,238<br>82,478         | 63,465                 | 2,393                                       | 65,858                                     |
| June             | 53,849   | 36,159                                      |                          | 97,972                 | 7,377                                       | 105,349                                    |
| September        | 45,708   | 56,470                                      | 112,702                  | 110,719                | 10,521                                      | 121,240                                    |
| October          | 43,324   | 56,286                                      | 132,221                  | 119,147                | 14,059                                      | 133,206                                    |
| November         | 39,100   | 55,682<br>55,958                            | 150,344                  | 124,837                | 18,862                                      | 143,699                                    |
| December         | 38,120   | 57,838                                      | 177,063                  | 131,551                | 22,784                                      | 154,335                                    |
| January, 1947    | 38,094   | 58,713                                      | 184,089                  | 135,754                | 24,410                                      | 160,164                                    |
| February         | 40,458   | 54,111                                      | 199,525                  | 138,915                | 27,900                                      | 166,815                                    |
| March            | 38,925   | 39,396                                      | 222,514                  | 145,260                | 33,154                                      | 178,414                                    |
| April            | 38,102   | 36,765                                      | 234,787                  | 152,619                | 39,718                                      | 192,337                                    |
| May              | 36,745   | 26,272                                      | 254,012                  | 159,308                | 46,820                                      | 206,128                                    |
| June             | 38,810   | 24,965                                      | 265,329                  | 164,516                | 54,250                                      | 218,766                                    |
| July             | 35,755   | 20,695                                      | 275,548                  | 170,284                | 61,309                                      | 231,593                                    |
| August           | 35,534   | 16,082                                      | 284,493                  | 173,820                | 70,737                                      | 244,557                                    |
| September        | 36,220   | 13,279                                      | 290,689                  | 174,927                | 80,496                                      | 255,423                                    |
| October          | 36,151<br>36,156   | 12,186                                      | 295,868                  | 173,226                | 90,734                                      | 263,960                                    |
| November         | 30,130   | 12,100                                      | 299,000                  | -73,                   | 100   | elody                                      |

## TEMPORARY HOUSES IN ENGLAND AND WALES

Number at each stage at end of each month

A. Sites and Site Development

Unit = No. of Houses to be provided.

| islati                        |                | Possession obtained               | De                       | evelopment be   | gun to exten    | t of :—         | Fully developed              | Carpeto-tons      |
|-------------------------------|----------------|-----------------------------------|--------------------------|-----------------|-----------------|-----------------|------------------------------|-------------------|
| At end of :—                  |                | develop-<br>ment not<br>yet begun | Under<br>25<br>per cent. | 25<br>per cent. | 50<br>per cent. | 75<br>per cent. | slabbing<br>not yet<br>begun | Total (Cols. 2-6) |
| (1)                           | Tarini<br>Cara | (2)                               | (3)                      | (4)             | (5)             | (6)             | (7)                          | (8)               |
| December, 1945<br>March, 1946 |                | 22,506<br>26,140                  | 1,357                    | 4,522<br>3,314  | 5,427           | 11,365          | 7,268                        | 45,177            |
| June<br>September             | •••            | 22,282                            | 985                      | 2,531           | 2,965<br>5,352  | 6,479<br>3,828  | 9,728<br>6,619               | 39,879<br>34,978  |
| October November              |                | 7,109<br>5,009                    | 1,732                    | 1,894 2,218     | 714<br>469      | 1,699           | 4,956<br>3,868               | 13,148            |
| December                      |                | 4,078                             | 2,045<br>1,788           | 1,021           | 218<br>799      | 1,986           | 2,746<br>3,537               | 9,348<br>8,426    |
| January, 1947<br>February     |                | 3,109<br>3,610                    | 1,742<br>769             | 729<br>710      | 1,129           | 903<br>451      | 3,414                        | 7,612<br>6,203    |
| March<br>April                |                | 2,678<br>1,464                    | 1,845<br>1,524           | 547<br>525      | 210<br>207      | 461             | 3,522                        | 5,741             |
| May June                      |                | 1,028                             | 669                      | 448             | 313<br>294      | 387             | 4,173                        | 4,127<br>2,845    |
| July<br>August                |                | 1,010                             | III                      | 100.1           | 42              | 358             | 3,870<br>2,905               | 2,416<br>1,443    |
| September                     |                | 191                               | 10a T                    | <u> </u>        | 10              | 95              | 1,458<br>998                 | 363<br>191        |
| November                      |                | TEE-A                             | 389                      | 8,5265          | -               | = ::            | 332<br>138                   | work.             |

#### B. Erection of Houses

| At end of:—  | Available<br>for<br>slabbing,<br>but slab-<br>bing not<br>yet begun<br>(2)                            | Slabbing in hand but not completed  | Slabbing completed, erection not yet begun (4)   | Total slabbed or under slabbing (Cols. 3 and 4) (5)   | Erection begun but not completed   | Erected (7)  | Total erected or under erection (Cols. 6 and 7)  |
|--|---|---|--|---|--|--|--|
| December, 1945 March, 1946 June September October November December January, 1947 February March April May June July August September October November | 7,268 9,728 6,619 4,956 3,868 2,746 3,537 3,414 4,091 3,522 4,173 4,571 3,870 2,905 1,458 998 332 138 | 19,352<br>19,243<br>16,289<br>12,201<br>11,609<br>12,230<br>11,553<br>10,846<br>12,084<br>12,751<br>12,137<br>11,019<br>10,364<br>9,832<br>9,425<br>7,506<br>5,521<br>3,962 | 14,967<br>17,786<br>19,276<br>15,757<br>11,978<br>10,143<br>8,230<br>7,682<br>6,540<br>5,662<br>5,203<br>5,219<br>5,099<br>5,206<br>5,557<br>5,742<br>5,382<br>4,640 | 34,319<br>37,029<br>35,565<br>27,958<br>23,587<br>22,373<br>19,783<br>18,528<br>18,624<br>18,413<br>17,340<br>16,238<br>15,463<br>15,038<br>14,982<br>13,248<br>10,903<br>8,602 | 11,980<br>15,546<br>21,902<br>22,448<br>19,321<br>15,144<br>8,376<br>7,064<br>6,556<br>6,288<br>5,541<br>5,025<br>4,609<br>4,203<br>4,133<br>4,495<br>4,027<br>4,165 | 8,939<br>19,482<br>30,706<br>48,495<br>60,136<br>68,904<br>79,750<br>83,719<br>85,541<br>87,541<br>91,456<br>94,465<br>97,508<br>101,019<br>103,229<br>105,468<br>109,199<br>111,553 | 20,919<br>35,028<br>52,608<br>70,943<br>79,457<br>84,048<br>88,126<br>90,783<br>92,097<br>93,829<br>96,997<br>99,490<br>102,117<br>105,222<br>107,362<br>109,963<br>113,226<br>115,718 |

Note.—The number quoted in Column (7) of "A" and Column (2) of "B" includes a proportion of sites not fully developed but which are deemed to be available for slabbing. Such sites have been regarded as fully developed for the purpose of inclusion in Column (5) of Table 3. They are not included in Columns (3) to (6) of "A" above. Information in respect of Section B is received from the Ministry of Works.

#### PERMANENT NON-TRADITIONAL HOUSING IN ENGLAND AND WALES. ALL TYPES EXCEPT ALUMINIUM HOUSES. HOUSES—TENDERS APPROVED AND CONSTRUCTION BEGUN

Unit = number of dwellings to be provided.

#### NUMBER AT END NOVEMBER

| Al you of begolves<br>faio in begolves<br>ambigues<br>Leison les transcript<br>and transcript<br>Testers | ype _  | 25/33         | Tenders<br>Approved | Construction<br>Begun  | Completed  | Under<br>Construction<br>at end<br>of Period |
|--|--|---------------|---------------------|--|------------|--|
| (10)   | (1)  | (8)           | (2)                 | (3)  | (4)        | (5)  |
| Airey Urban  | L 201,   | 121           | 694                 | 646  | 165        | 481  |
| Airey Rural  | 828  | 2003<br>2008  | 8,997               | 5,120  | 263        | 4,857  |
| British Iron and   | Steel Fede   | ration        | 29,782              | 27,215   | 10,645     | 16,570                                       |
| British Steel Con  | nstruction   | 844           | 258                 | 218  | 138        | .80  |
| Cornish Unit   | 100  | 200           | 806                 | 358  | 65         | 293  |
| Cussins  |  | 210           | 1,074               | 743  | 148        | 595  |
| Dyke C. C. C.  | 8  | \$13<br>\$110 | 114                 | 26   | 021.1      | 26   |
| Hill   | 989  | 100           | 1,091               | 855  | 125        | 730  |
| Howard   | 23   | 1             | 1,404               | 1,404  | 1,198      | 206  |
| Laing Easiform   |  |               | 8,626               | 6,762  | 2,357      | 4,405  |
| Lamella  |  |               | 266                 | 254  | 42         | 212  |
| L. C. System   |  | 23            | 2,000               | 238  | skieling A | 238  |
| Orlit  | in the last  | 15.10         | 4,698               | 3,977  | 599        | 3,378  |
| Spooner  |  |               | 406                 | 308  | 96         | 212  |
| Steane   |  |               | 226                 | 176  |            | 176  |
| Swedish  | 616.73   | 989           | 2,434               | 2,404  | 2,074      | 330  |
| Tarran   | 1.819.55   | -610          | 1,445               | 929  | 23         | 906  |
| Trusteel   | 19:51  | 358           | 974                 | 681  | 42         | 639  |
| Unity  | Begge  | 1             | 938                 | 626  | 64         | 562  |
| Wates  | 0228<br>8820   | 4.54<br>5.1.8 | 3,125               | 2,455  | 320        | 2,135  |
| Wimpey "No fi  | nes "  | 088           | 3,220               | 2,738  | 302        | 2,436  |
| Woolaway   | 8001.pa  | E 204         | 422                 | 246  | 86         | 160  |
| Other types  | 1 2874 T   | 982           | 2,611               | 2,291  | 747        | 1,544  |
| Total  | Tro.a.   | 500           | 75,611              | 60,670   | 19,499     | 41,171                                       |
|  | THE RESIDENCE OF THE PARTY OF T |               |                     | The state of the s |            |  |

Note.—Included in this Table are 18 Swedish houses approved for construction by a Housing Association under the Housing Act, 1936, Section 94. Of these 12 are under

construction and 6 are completed. Permanent Aluminium houses are not included in this Table. Information in respect of this type is shown in Table 2c.

A dash (—) represents "Nil."

LABOUR—ESTIMATED NUMBER OF MALE EMPLOYEES IN THE BUILDING AND CIVIL ENGINEERING INDUSTRIES IN GREAT BRITAIN

| that Page  | I                       | st July,<br>945 | 1947                    | (a) (h)  |                           | 47 (a)                         |  |
|--|-------------------------|-----------------|-------------------------|----------|---------------------------|--------------------------------|--|
| Operatives aged 16 and over employed on  | England<br>and<br>Wales | Scotland        | England<br>and<br>Wales | Scotland | England<br>and<br>Wales   | Scotland                       |  |
| Housing  | 101                     | 10.6            | Squares                 |          | a pairi                   |                                |  |
| (1) War Damage Repairs to  | ler li                  | -81             | Squares                 | -        | -                         | mojsk                          |  |
| Houses (b) (estimated) (2) Erection of Temporary   | 203,000,                | 600             | 100,100                 | 900      | 98,100                    | 900                            |  |
| Houses (3) Construction of Permanent   | 13,100                  | 1,400           | 7,100                   | 3,400    | 6,200                     | 3,300                          |  |
| Houses and Preparation of  |                         |                 | Rolls of                |          | disi                      | Roofing                        |  |
| Housing Sites (excluding German Prisoners of   | PP T                    |                 | PR 192                  | pan sand | ini.I No.                 | lings, V                       |  |
| War) (c) (4) Repair and Maintenance to   | 11,900                  | 5,500           | 236,300                 | 31,200   | 232,900                   | 28,600                         |  |
| Houses (estimated) (5) Conversion and Adaptations  | 60,000                  | 10,000          | 127,100                 | 18,000   | 127,100                   | 18,000                         |  |
| (estimated) (d)  | 32,000                  | 6,000           | 45,000                  | 4,900    | 45,000                    | 4,900                          |  |
| Total  | 320,400                 | 23,500          | 515,600                 | 58,400   | 509,300                   | 55,700                         |  |
| Other Building and Civil   | 343,                    | 900             | 574,                    | 000      | 565,000                   |                                |  |
| Engineering (6) War Damage Repairs (estimated)   | 16.0                    | 000             | 27,                     | 200      | 27,200                    |                                |  |
| (7) Construction and Repair of Factories, Public Utilities,                                      |                         | oor la          | mi saab ("              | -300 b   |                           |                                |  |
| Commercial, Agricultural and other Premises (e)  |                         | MET 1           | Louis                   |          |                           | ad in a                        |  |
|  | 175,                    | 100             | 402,8                   | 800      | 401,                      | 800                            |  |
| Total number of Operatives employed aged 16 and over (f)   | 535,0                   | 000             | 1,004,0                 | 000      | 994,                      | 000                            |  |
| Total number of workers aged 16<br>and under 65 insured in the<br>Building and Civil Engineering |                         | 4               | Postsup<br>Note (b      | d Case-  | da swah<br>oro<br>irtinga | ink Wie<br>nent De<br>plairy F |  |
| Industry (g)   | 597,0                   | 000             | 1,127,0                 | 000      |                           | adital                         |  |
| (8) German Prisoners of War<br>engaged on preparation of   | 90 . 39                 | -81             |                         |          |                           | edinii                         |  |
| Housing Sites  | 6,7                     | 766             | 5,5                     | 554      | 5,535                     |                                |  |

(a) Provisional.

(b) Operatives engaged on repair both of unoccupied (i.e., severely damaged) war damaged houses and upon repair of war damaged occupied houses.

(c) The figures for October and November are derived from a new system of collecting the data and may be incomplete. Comparisons with the number employed in the comparable categories at the end of January, might be misleading. These figures do not include the number of Building and Civil Engineering workers directly employed by Local Authorities. The numbers of such workers in England and Wales were 19,803 and 19,480 in October and November respectively.

(d) This estimate relates to men engaged on work on existing premises resulting in additional accommodation but not necessarily in the provision of new family units.

(e) The numbers shown under this head may be overstated since they may include operatives employed on the construction of permanent houses.

(f) Source—Ministry of Works (based on Census and Sample Returns).

(g) Source—Ministry of Labour. Owing to differences in classification it is not possible to relate the number of "insured workers" to the number of "operatives employed."

(h) Revised.

(...) represents "Not yet available."

## PRODUCTION OF BUILDING MATERIALS

| TE ON WHEN I  | TTm:A                      | vei situ     | Milki d      | Average                | per month                  | Total       |
|---|----------------------------|--------------|--------------|------------------------|----------------------------|-------------|
| Material or Component                               | Unit<br>(In<br>thousands)  | July<br>1945 | Dec.<br>1945 | Jan.–<br>June,<br>1946 | July-<br>December,<br>1946 | for<br>1946 |
| (I)   | (2)                        | (3)          | (4)          | (5)                    | (6).                       | (7)         |
| Cement  | Tons                       | 373          | 387          | 489                    | 607                        | 6,574       |
| Bricks<br>Roofing materials                         | Note (b)                   | 101          | 114          | 209                    | 366                        | 3,450       |
| Clay tiles  | Squares                    | 21.1         | 19.5         | 29·I                   | 57.2                       | 517.7       |
| Concrete tiles                                      | Squares                    | 4.14         | 5.4          | 13.9                   | 42.9                       | 340.9       |
| Slates  | Squares                    | 18.3         | 19.4         | 21.3                   | 24.7                       | 276.2       |
| Asbestos cement Slates<br>Asbestos cement sheeting: | Squares                    | 0,           | 00,500       | Testami                | est (b) whell              | DES Z.S.    |
| Flat  | Tons                       | -4.71        | 5.41         | 6.6                    | 6.8                        | 80.6        |
| Corrugated  | Tons                       | 13.8†        | 13.9†        | 19.3                   | 21.1                       | 242·I       |
| Roofing felt  | Rolls of                   |              | T.64         | 186                    | 221                        | 2 120       |
| Callings Well Linings and                           | 24 sq. yds.                | 144†         | 146†         | 100                    | 221                        | 2,439       |
| Ceilings, Wall Linings and<br>Floorings             |                            |              | 1            |                        | The state of               |             |
| Plaster gypseous                                    | Tons                       | 9.91         | 12.0         | 15.1                   | 16.7                       | 190.7       |
| Plasterboard  | Sq. yds.                   | 2,121†       | 2,329†       | 2,971                  | 3,131                      | 36,612      |
| Classia Wall  | 1                          |              | 3            | Adaptation             | bas solets                 | 151 405     |
| Glazed Wall<br>Ceramic Floor                        | Sq. yds.                   | 198          | 284          | 363                    | 484                        | 5,125       |
| Floor (clay)  | Sq. yds.                   | 45.1         | 69.5         | 85.1                   | 120                        | 1,230       |
| Pipes (Water, Gas, etc.)                            |                            |              |              |                        | 0.70                       | 11.69       |
| Lead  | Tons                       | 1.27         | 3.62         |                        | 3.72                       | 44.68       |
| Copper Soil Pipes:                                  | Tons                       | 1.58         | 1.72         | 2 29                   | 4 39                       | 29 2        |
| Cast Iron   | ) Equiv.                   | .18          | .69          | 1.17                   | 1.84                       | 18.04       |
| 200   | tons of                    | 2 cop 3      |              |                        | (baten)                    |             |
| Asbestos Cement                                     | cast iron                  |              | ]            | e maysil b             | a acironal                 | 4.0         |
| Stoneware Pipes and Con-                            | Tons                       | 19.3         | 20.3         | 28.0                   | 40.0                       | 407.9       |
| duits<br>Rainwater Goods, Rainwater                 | Equiv.                     | 19.3         | 20 3         | SERVICE CONTRACTOR     | 400                        | Harris .    |
| pipes, gutters, etc.                                | tons of                    | .88          | 1.18         | 2.36                   | 3.95                       | 37.8        |
| Asbestos cement                                     | ] cast iron                |              |              | avina                  | io. wimu                   |             |
| Manhole Covers and Frames                           | Equiv.tons                 |              | 1.56         | 2.48                   | 3.14                       | 33.7        |
| Metal Windows and Case-                             | of cast iron<br>Feet super |              | 1.54         | 2.51                   | 3.44                       | 35.7        |
| ment Doors  | Note (b)                   |              | - 54         | dit mi beth            | nder 64 ins                | i fitta     |
| Sanitary Fittings                                   |                            |              |              | Engineerin             | IlviO bus no               | i dist      |
| Baths   | 0,751.1                    | 8.8          | 12.2         | 19.4                   | 26·4<br>76·1               | 274.9       |
| Lavatory Basins                                     | -                          | 17.5         | 23:5         | 48·I<br>38·0           | 54.4                       | 551.9       |
| Sinks W.C. Pans                                     |                            | 18·3<br>37·5 | 39·2<br>53·4 | 64.9                   | 89.7                       | 915         |
| W.C. Pans   |                            | 37 3         | 33 4         |                        | sing Situa                 | a Alexander |
| Solid Fuel  | 4.0                        |              | 3.7          | 8.8                    | 15.4                       | 145.5       |
| Electric  | -                          | 5.2          | 8.6          | 11.8                   | 15.4                       | 163.5       |
| Gas   | a la balancia              | 10.3         | 15.1         | 23.9                   | 32.0                       | 355 0       |
| Fires Solid Fuel                                    | nod belguook               | bankeed      | not war      | 42.0                   | 57.1                       | 595.2       |
| Wash Boilers  | erived from                | aber are d   | tevol, he    | October a              | apit seriorati v           |             |
| Electric  | oun oilt idib              | 3.8          | 8.0          | 13.5                   | 19.3                       | 196.8       |
| Gas   | disoland on                | 13.0         | 25.6         | 34.6                   | 3.9                        | 466.4       |
| Furnace Pans (solid fuel) Solid Fuel                | noinell hi t               | rokiow als   | 1.0          | 13                     | 0.96                       | 6.5         |
| Electric Components                                 |                            | Mariana      | est tedas    | wolf has               | schiol in 19               | grabns.     |
| Ceiling Blocks                                      | aize no arte               | no bens      | 262          | 410                    | 716                        | 6,762       |
| Ceiling Roses                                       | ine provisi u              | at vinsa     | 298          | 383                    | 497                        | 5,280       |
| Conduit Boxes                                       | BERGRIDAN ON               |              | 195          | 430                    | 1,053                      | 5,254       |
| Plugs   | demails and                | 300          | >571         | 705                    | 663                        | 5,768       |
| Sockets Switches                                    | of the second              | 711          | 531          | 824                    | 1,078                      | 11,408      |
| Switches Meters                                     | 10 auditoria d             | A OF THE     | 33-          | etakaka lo             | te Chuist subj             |             |
| Electric  | 1000                       | 19.7         | 58.2         | 80.3                   | 109.6                      | 1,139       |
| Gas   |                            | 47.8         | 75.3         | 1 type produ           | 82.7                       | 894.6       |

Notes:—Sources—Ministry of Works.

Ministry of Supply.

Iron and Steel Board.

(a) Provisional.

(b) Unit is shown in millions

(c) Pressed steel type production commenced July, 1946.
 Aluminium type production to end November, 1947, Was 14,132 tons and is not included in the figures quoted above.
 (d) Estimated figures.

| TABLE No. 1  | AIN                                | REAT BRI                                       | UNENTS-(                                     | AND GOM                                    |
|--|------------------------------------|--|--|--|
|  | month                              | Rate pe  | per month                                    | Average                                    |
| Remarks  | November,<br>1947 (a)<br>(11)      | October,<br>1947 (a)<br>(10)                   | July to<br>September,<br>1947<br>(9)         | January<br>to June,<br>1947<br>(8)         |
| Includes production in Northern Ireland.   | 632†<br>413                        | 817*<br>467                                    | 676<br>407                                   | 472<br>341                                 |
| Isunna<br>ogarev A<br>Odrahen Labertana  | 75·1<br>64·4<br><br>2·5            | 81·2<br>73·9<br><br>2·0                        | 73·5<br>58·2<br>                             | 55·9<br>43·2<br>19·2                       |
| Imposits by Country of   | 5·8†<br>20·6†                      | 7·4*<br>25·0*                                  | 6.3  | 6.5  |
| Includes production in Northern Ireland.   | 279                                | 276  | 236  | 202  |
| Parter care Sange Sanges Stanges Spanges .   | 16·3†<br>3656†                     | 20·0*<br>4,422*                                | 16·5<br>3,465                                | 14·1<br>2,990                              |
| Norway 31,609 Foland 177,379 Commany Loss. Czechoslovskia, Yngo-   | 531<br>47<br>210                   | 534<br>38<br>195                               | 484<br>33<br>172                             | 447<br>31<br>152                           |
| Total pipe production, including that for industrial use.  | 4.16                               | 4.59   | 3·99<br>2·94                                 | 3·5<br>2·8                                 |
| Teral Imperss (a) 5.4. (d. 235.430 5 1   | 2.05                               | 2.39   | 2.16   | 2.2  |
| Home Produced   100      | •36†                               | .50*   | •38  | •36  |
| Total available side and a side of the same and a side of the side | 46.9                               | 49.8   | 42.5   | 38.3                                       |
| Includes cast iron and pressed steel type See Note (c). Includes cast iron, concrete (steel insert) and fabricated steel types. Includes steel and aluminium frames.   | 2·91†<br>1·93†<br>2·7<br>3·9       | 3·56*<br>2·17*<br>3·41                         | 5·24<br>1·75<br>2·87<br>3·78                 | 4·81<br>1·62<br>3·04                       |
| Includes cast iron and pressed steel types. Includes fireclay, earthenware and presses steel types. Fireclay and earthenware types.  | 36·8<br>99·2<br>71·5<br>111·9      | 43·1<br>101·4<br>71·2<br>118·3                 | 31·0<br>84·7<br>61·6<br>98·3                 | 27·8<br>77·9<br>54·8<br>90·9               |
| Includes combination and back to back grate  | 20·7<br>24·3<br>40·4               | 23·8<br>25·9<br>42·0                           | 18·8<br>21·1<br>33·8                         | 20·9<br>16·2<br>30·2                       |
| Include openable stoves, open grates an  | 110.6                              | 117.1  | 82.8   | 73.7                                       |
| independent boilers.   | 15·0<br>35·4<br>6·6<br>1·6         | 19·6<br>39·0<br>5·5<br>2·2                     | 16·1<br>35·9<br>4·2<br>1·6                   | 16·5<br>32·8<br>4·9<br>1·6                 |
| There is a marked variation diving the mite this country, due both to the logging a of the ports in the Baitte Sea and is the Granive in this constry in the latter part of the first open and in the latter part of the same of the constraint of the | 558<br>484<br>1160<br>2481<br>1425 | 1,308<br>605<br>590<br>1,432<br>1,036<br>1,463 | 1,334<br>434<br>531<br>1,216<br>863<br>1,364 | 1,419<br>450<br>412<br>999<br>686<br>1,181 |
|  | 176·1<br>95·0                      | 176.2  | 148·5<br>85·9                                | 116·5<br>84·0                              |

35

Figures relate to calendar months, except for certain items where they relate to five or four week periods and are marked and † respectively.

(...) represents "Not available." (—) represents "Nil."

Revised figures have been inserted in respect of certain items where additional information has become available since the sublication of the previous Return.

#### SOFTWOOD TIMBER: UNITED KINGDOM

1946/47 compared

| 77 (21)  | 1935  | -1938                     | - (02)                 | 1946                |                         |  |  |  |  |
|--|---|---------------------------|------------------------|---------------------|-------------------------|--|--|--|--|
| lon in Northern Iroland,   | on box green h                                | 632                       | Average per Month      |                     |                         |  |  |  |  |
| Constitution of the Consti | Annual<br>Average                             | Monthly<br>Average        | January<br>to<br>March | April<br>to<br>June | July<br>to<br>September |  |  |  |  |
|  |   |                           | March                  | Juno                |                         |  |  |  |  |
| Imports by Country of Origin.  |   | 20.01                     | \$ 10.18-3             | 8.6%                | # 1.61                  |  |  |  |  |
| Canada U.S.A   | 401,909<br>45,772                             | 33,522<br>3,814           | 27,641<br>8,516        | 28,975<br>3,368     | 23,254<br>1,105         |  |  |  |  |
| U.S.S.R. and Baltic<br>States<br>Finland   | 554,463<br>565,486                            | 46,205<br>47,124          | 4,795                  | 2,323               | 10,291                  |  |  |  |  |
| Sweden<br>Norway   | 422,107<br>31,609                             | 35,176<br>2,634<br>14,782 | 13,650                 | 2,770               | 25,992<br>25            |  |  |  |  |
| Poland Germany Czechoslovakia, Yugo-   | 177,379                                       | 85                        | 378                    | 2,072               | 6,650                   |  |  |  |  |
| slavia and Roumania<br>Other countries   | 28,918<br>6,742                               | 2,410<br>562              | <b>)</b> 1,102         | 1,460               | 1,233                   |  |  |  |  |
| Total Imports (b)  | 2,235,410                                     | 186,284                   | 56,082                 | 40,968              | 68,550                  |  |  |  |  |
| Home Produced  | 1   | 48p.                      | 8,659                  | 8,825               | 7,854                   |  |  |  |  |
| Total available  |   | 46×a=                     | 64,741                 | 49,793              | 76,404                  |  |  |  |  |
| Imports by Class of Timber.  | ri sasa salud                                 | el ties                   | 3.5682                 | 20 50 50 4          | 1.88.1                  |  |  |  |  |
| Hewn Sawn  | 19,710  | 1,642<br>150,917          | 544<br>49,989          | 2,680<br>35,246     | 5,208<br>61,629         |  |  |  |  |
| Planed or Dressed Boxboards, etc   | 316,766<br>87,933                             | 26,397<br>7,328           | 2,989<br>2,560         | 1,179               | 706<br>1,007            |  |  |  |  |
| Total  | 2,235,410                                     | 186,284                   | 56,082                 | 40,968              | 68,550                  |  |  |  |  |
| Stocks at end of period (d) Imported Home Produced   | indes fireclas<br>test types<br>eclay and car | 998251 Ind                | 498,400                | 308,500<br>1,640    | 140,700                 |  |  |  |  |
| Total  | lades combini                                 | 20 · 7 Inc                | 498,740                | 310,140             | 150,890                 |  |  |  |  |

Notes :- Source-Board of Trade.

tems where they relate to five or foot when periods and see toorked.

serveds stone where additional information has become available store the

(a) The total supplies of softwood timber shown in the above table necessarily relate to all qualities and dimensions although only certain qualities and dimensions are normally used in building. Softwood timber is required for use in the repair and construction of ships, the repair and construction of railway passenger and goods vehicles, furniture, agricultural equipment, packing cases, etc. An allocation between the various uses of the supplies available each quarter is agreed inter-departmentally and implemented through the timber licensing machinery.

There is a marked variation during the course of the year in the monthly flow of imports into this country, due both to the logging seasons in the country of origin and to the freezing of the ports in the Baltic Sea and in the Gulf of St. Lawrence. Normally the bulk of imports arrive in this country in the latter part of the calendar year.

(—) represents "Nil." (...) represents "Not available."

#### IMPORTS AND PRODUCTION (a)

with Average 1935/38

TABLE No. 13 (continued) Unit-Standards

| 194                             | 16                                    | PATRIC CHE NO                   | 1947                               |                                   |                                   |                                     |  |  |  |  |  |
|---------------------------------|---------------------------------------|---------------------------------|------------------------------------|-----------------------------------|-----------------------------------|-------------------------------------|--|--|--|--|--|
| Average<br>per month            | Total                                 | Av                              | erage per mo                       | onth                              | Each Month                        |                                     |  |  |  |  |  |
| October to<br>December          | Year (c)                              | January<br>to March             | April<br>to June                   | July to<br>September              | October                           | November                            |  |  |  |  |  |
| 40,608<br>57                    | 57 37,006 408                         |                                 | 40,477<br>12,876                   | 57,888<br>21,099                  | 63,908<br>35,687                  | 56,150<br>27,037                    |  |  |  |  |  |
| 3,957<br>18,736<br>30,127<br>10 | 11,873<br>109,894<br>217,683<br>105   | 333<br>3,266<br>6,187           | 5,582<br>6,781<br>16               | 1,871<br>28,749<br>32,802<br>10   | 1,500<br>29,897<br>29,035<br>19   | 24,954<br>20,069<br>25              |  |  |  |  |  |
| 13,437                          | 67,611                                | 11,646                          | 25,989                             | 43,636                            | 35,275                            | 27,520                              |  |  |  |  |  |
| 1,114                           | 9,532                                 | 550                             | 1,464                              | 2,898                             | 1,484                             | 2,301                               |  |  |  |  |  |
| 108,046                         | 811,436                               | 40,719                          | 93,185                             | 188,953                           | 196,805                           | 158,056                             |  |  |  |  |  |
| 7,069                           | 87,224                                | 4,154                           | 6,026                              | 6,166                             | 6,472                             | 150,050                             |  |  |  |  |  |
| 115,115                         | 898,660                               | 44,873                          | 99,211                             | 195,119                           | 203,277                           |                                     |  |  |  |  |  |
| 7                               |                                       | 1111                            |                                    |                                   | 111-                              | 4-17.7                              |  |  |  |  |  |
| 7,875<br>97,746<br>800<br>1,625 | 46,910<br>707,050<br>36,635<br>20,841 | 6,747<br>31,581<br>931<br>1,460 | 14,219<br>74,912<br>1,050<br>3,004 | 30,335<br>155,617<br>701<br>2,300 | 27,867<br>165,744<br>128<br>3,066 | 20,884<br>132,026<br>1,309<br>3,837 |  |  |  |  |  |
| 108,046                         | 811,436                               | 40,719                          | 93,185                             | 188,953                           | 196,805                           | 158,056                             |  |  |  |  |  |
| 205,000 9,480                   |                                       |                                 | 139,315<br>6,842                   | 414,887<br>6,851                  | 512,231<br>6,769                  |                                     |  |  |  |  |  |
| 214,480                         |                                       | 117,045                         | 146,157                            | 421,738                           | 519,000                           |                                     |  |  |  |  |  |

<sup>(</sup>b) Imports of roundwood logs of pine, spruce, etc., which averaged 71,666 standards in the pre-war years and 18,115 standards in 1946 are not included in the above table.

<sup>(</sup>c) Includes imports and home production during the period January to November on which information in respect of individual months is not at present available.

<sup>(</sup>d) The stock at the end of December, 1945, was 559,000 and 4,130 standards for imported and home produced timber respectively. There is normally a marked seasonal change in the stocks of imported timber correlated with the flow of imports.

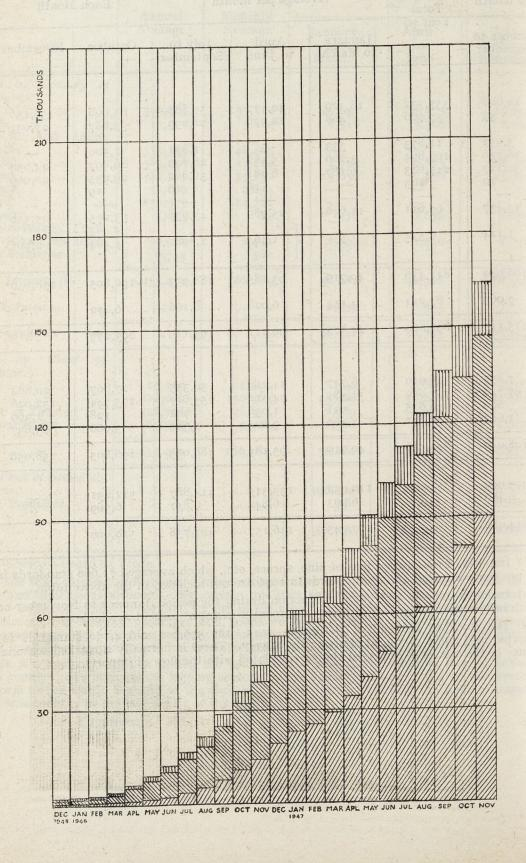
#### PERMANENT HOUSES CONSTRUCTION COMPLETED



REBUILDING OF WAR DESTROYED

UNDER LICENCE

BY LOCAL AUTHORITY AND
GOVERNMENT DEPARTMENTS



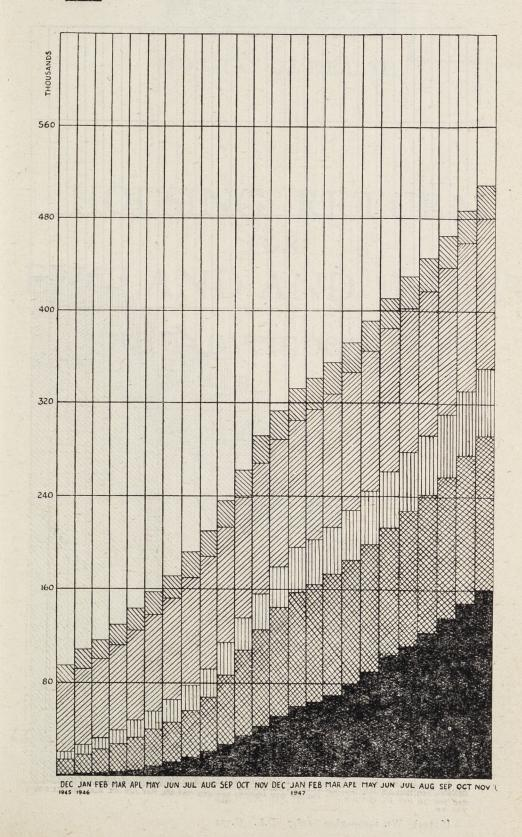
#### TOTAL PROVISION OF HOUSING ACCOMMODATION



REQUISITIONED DWELLINGS WAR-DAMAGED HOUSES REPAIRED CONVERSIONS AND ADAPTATIONS

TEMPORARY DWELLINGS

PERMANENT DWELLINGS



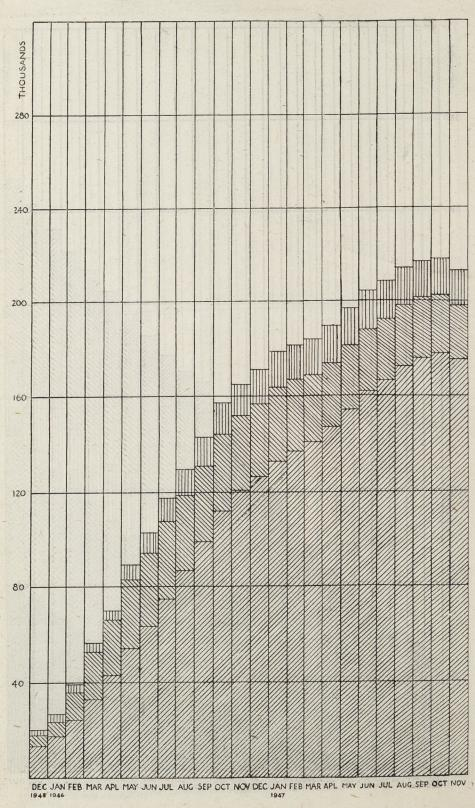
PERMANENT HOUSES UNDER CONSTRUCTION

R

REBUILDING OF WAR DESTROYED

UNDER LICENCE

BY LOCAL AUTHORITY AND GOVERNMENT DEPARTMENTS



(61344) Wt. 1409—2600 12/47 D.L. G.372

S[42 (HA300]



MINISTRY OF HEALTH

DESTINH LIBRARY

-8,14M 1948

OF FOLITICAL AND ECONOMIC SCIENCE.

HOUSING RETURN
FOR
ENGLAND AND WALES
30th November, 1947

Appendix B

LONDON: HIS MAJESTY'S STATIONERY OFFICE

1947

PRICE IS. 3d. NET

\* Progress Reports for October and November, 1947, not received. § Progress Reports for November, 1947 not received.

† Temporary Houses completed but not occupied.

See Note 2. See Note 9.

#### NOTES

- 1. An alphabetical index of Regions and Counties is shown on page 78.
- 2. The data shown in this Appendix has been based on Appendix B to the Housing Return for England and Wales for the 31st January, 1946, and includes additions and alterations notified in monthly Progress Reports up to and including November, 1947, received from Local Authorities. In cases where entries in the Progress Reports were incomplete or inconsistent the information contained in this Appendix has been compiled in the light of evidence contained in the Census Return and in the Progress Reports as a whole. The tabular statement shows the position as at the 30th November. In certain instances Progress Reports have not been received in time for inclusion. Those-local authorities in respect of whom Progress Reports for October and November, 1947, have not been received are marked with \* and § respectively. The data in respect of permanent housing shown for such authorities relates to the position as at the 30th September and 31st October, 1947,
- 3. The term "under construction" in Columns (4), (7), (9), (16) and (18), means that the contractor has actually begun work on the construction of the dwellings. In some instances work has begun on all dwellings in a particular contract; in a few cases it would appear that all the dwellings in a particular scheme have been shown as "under construction" on the Progress Report although work has not necessarily started on all of them.
- 4. In certain instances the Ministry of Works are undertaking the erection of groups of experimental permanent non-traditional houses on sites provided by housing authorities. These houses have been included in the data shown for the authorities concerned.
- 5. Where Tenders (or Estimates in the case of Direct Labour) for site development (Roads and Sewers) have been approved by the Ministry of Health but where work on the site has not begun, the sites have not been shown as under development (Col (2)).
- 6. In the few instances where sites developed before the war by private enterprise are being taken over by the local authority but possession has not yet been obtained, the relevant figures have been entered in Column (2).
- 7. Permanent Houses. Permanent Aluminium houses are shown separately from other types in Columns (6), (7) and (8). "Houses under construction" (Columns (4) and (7)) and "Houses completed" (Columns (5) and (8)) are included in "Houses in tenders approved" (Columns (3) and (6)) otherwise, figures in each column are not included in any
- 8. It should be noted that the greater part of the housing provision for the County of London is made by the London County Council. It is not, therefore, possible to relate the data shown in this Appendix for each Metropolitan Borough to the housing needs of the population of the Borough.

The bulk of the preliminary work in connection with the provision of permanent houses made by certain housing associations in the County of London area is undertaken by the Metropolitan Boroughs. The information is included in Columns (3), (4) and (5).

Certain data on temporary houses in respect of the London County Council and the Metropolitan Boroughs have been consolidated.

- 9. The erection of some temporary houses has been completed but their connection to electric and other services has not been effected. Where this is the case the number of temporary houses shown as completed (Column (14)) has been marked ‡ and the name of the Local Authority and the number of houses completed but not ready for occupation are stated at the foot of the page. Such houses are not included in the number shown as completed in Column (14).
- 10. The total number of dwellings on licences issued (Column 15) includes licences issued both in regard to new dwellings and to the rebuilding of war destroyed dwellings. An analysis of the respective numbers falling into these two categories is shown in Tables 4a, 4b and 5a of Appendix A to the Housing Return.

The total number of licences shown in Column 15 also takes into account information received from local authorities in respect of any licences that may have lapsed. The data received in respect of licences may not in all cases be complete and may, therefore, be subject to correction.

- 11. The numbers of houses on licences issued or approved under Section 94 of the Housing Act, 1936, under construction and completed by Housing Associations are included in Columns (3), (4) and (5) respectively. In Returns prior to that for 31st July, 1947, this information was included in Columns (14), (15 and (16). The numbers of such houses included in Columns (3), (4) and (5) are shown at the foot of each page for each Local
- 12. Temporary Houses. In returns up to that for 31st October, 1947, the numbers of temporary houses allocated to Local Authorities have been shown in Column (10). Since all houses allocated are now "under construction" or 'completed" this column has been omitted.

#### TABULAR STATEMENT FOR EACH HOUSING

Position as at 30th

Unit = Number of

|  |   | Housing                               | Authorities                       | and Housi                       | ng Associati                     | ons—Perm                          | anent Housin |                                   | mt = Nu                    | moer of                       |
|--|---|---------------------------------------|-----------------------------------|---------------------------------|----------------------------------|-----------------------------------|--------------|-----------------------------------|----------------------------|-------------------------------|
| Si   | tes   |                                       |                                   |                                 | House                            | es and Flats                      |              |                                   |                            | Est.                          |
| Possession obtained  | Developed or under  | except                                | New Dwelling Aluminium            | ngs<br>Houses                   | Alt                              | ıminium H                         | ouses        | Rebuild<br>Destroyed              | Pop.<br>Mid-<br>1939<br>in |                               |
| develop-<br>ment or<br>house<br>erection<br>not yet<br>begun | develop-<br>ment<br>house<br>erection<br>not yet<br>begun | No.<br>on tenders<br>approved         | struction                         | Com-<br>pleted                  | No.<br>on<br>tenders<br>approved | No.<br>under<br>con-<br>struction | Completed    | No.<br>under<br>con-<br>struction | Com-<br>pleted             | 000°s                         |
| (1)  | (2)   | (3)                                   | (4)                               | (5)                             | (6)                              | (7)                               | (8)          | (9)                               | (10) I                     | (11)                          |
| 334  | 155   | 629                                   | 328                               | 277                             | _                                |                                   |              |                                   |                            | 61                            |
| =  | =   | 326<br>418                            | 234<br>234                        | 58<br>134                       | 100                              |                                   | — ·          |                                   |                            | 22<br>27                      |
| —<br>—<br>—<br>—<br>118                                      |   | 118<br>74<br>388<br>80                | 58<br>18<br>196<br>72             | 60<br>32<br>92<br>8             | Ξ                                |                                   |              |                                   | 1111                       | 5<br>4<br>11<br>9             |
| 24<br>172<br>176   | 120<br>340  | 32<br>152<br>302<br>156<br>56         | 28<br>82<br>176<br>98<br>32       | 2<br>30<br>126<br>20<br>22      |                                  |                                   |              |                                   |                            | 2<br>26<br>18<br>26<br>11     |
| 14<br>66   | 14  | 64<br>128                             | 48<br>52                          | 14<br>66                        |                                  | =                                 |              | =                                 | = \                        | 11<br>21                      |
| 330<br><br>150   | 276<br>————————————————————————————————————               | 714<br>1,178<br>1,802<br>2,710<br>617 | 315<br>563<br>982<br>1,540<br>357 | 245<br>174<br>500<br>526<br>218 | -<br>48<br>113                   |                                   |              |                                   | -<br>6<br>30<br>6          | 77<br>117<br>110<br>183<br>70 |
|  | 433<br>87<br>242<br>290                                   | 207<br>228<br>310<br>730              | 136<br>107<br>124<br>400          | 71<br>118<br>122<br>54          |                                  |                                   |              | _<br>_<br>_<br>2                  | <u>-</u><br>12             | 19<br>18<br>31<br>67          |

(a) See Note 11. Column (3) 118, Column (4) 58, Column (5) 60. (e) See Note 11. Column (3) 156, Column (4) 30, Column (5) 126. (b) See Note 11. , 388, , 196, , 92. (f) See Note 11. , 44, , 12, , 6. (c) See Note 11. , 32, , 28, , 2. (g) See Note 11. , 128, , 52, , 66. (d) See Note 11. , 56, , 54, , — (h) See Note 11. , 8, , —, , 8.

## AUTHORITY IN ENGLAND AND WALES

November, 1947

dwellings to be provided.

APPENDIX B

| Housing Authority   | Tem   | porary Hous                   | ing                             | Но                                    | ousing und                 | er Licence                   | —Permaner          | nt Housing                       |
|---|---|-------------------------------|---------------------------------|---------------------------------------|----------------------------|------------------------------|--------------------|----------------------------------|
|   |   | Houses                        |                                 | 412                                   | 1                          | v Dwelling                   | R                  | ebuilding War<br>royed Dwellings |
| Name  | Unde<br>con-<br>structi<br>includi<br>slabbir | on Compl                      |                                 | Total<br>No. on<br>Licences<br>issued | Under<br>con-<br>struction | Complete                     |                    | - Completed                      |
| (12)  | (13)  | (14)                          |                                 | (15)                                  | (16)                       | (17)                         | (18                | ) (19)                           |
| NORTHERN  |   |                               |                                 |                                       |                            |                              |                    | (10)                             |
| Cumberland  | TR  |                               |                                 |                                       |                            | 11                           |                    |                                  |
| COUNTY BOROUGH  |   | 1 1 22                        |                                 |                                       |                            |                              |                    |                                  |
| Carlisle  |   |                               |                                 |                                       |                            | 1 3745                       |                    |                                  |
|   | -   | 118                           |                                 | 108                                   | 59                         | - 45                         | -                  | -                                |
| BOROUGHS  |   |                               |                                 |                                       |                            |                              |                    |                                  |
| Whitehaven<br>Workington  | =   | 50                            |                                 | 77<br>48                              | 29<br>18                   | 48<br>18                     | =                  |                                  |
| URBAN DISTRICTS   |   |                               |                                 |                                       |                            |                              |                    |                                  |
| Cockermouth (a) Keswick Maryport (b) Penrith  | -   | = 20                          | 1                               | 20<br>26<br>14<br>20                  | 6<br>12<br>9<br>8          | 14<br>6<br>3<br>10           |                    |                                  |
| Alston with Garrigill (c) Border (d) Cockermouth (e) Ennerdale (f) Millom  Penrith Wigton (g) |   | 35<br>110<br>—                |                                 | 2 4 -                                 | 24<br>24<br>1<br>3<br>15   | 38<br>38<br>-<br>3           | HIII               |                                  |
| Durham  |   |                               |                                 |                                       |                            |                              |                    |                                  |
| COUNTY BOROUGHS   |   |                               |                                 |                                       |                            |                              |                    |                                  |
| Darlington Gateshead South Shields Sunderland West Hartlepool                                 |   | 200<br>—<br>364<br>958<br>200 | 216<br>114<br>207<br>338<br>255 |                                       | 24<br>38<br>37<br>19<br>77 | 80<br>44<br>38<br>168<br>147 | -<br>33<br>50<br>4 | -<br>44<br>96<br>-               |
| BOROUGHS  |   |                               |                                 |                                       |                            |                              |                    |                                  |
| Durham Hartlepool (h) Jarrow Stockton-on-Tees   |   | 150<br>50<br>200              | 72<br>14<br>—<br>219            | -                                     | 22                         | 27<br>12<br>—<br>150         | <u>-</u>           | 2                                |

(82537)

| AL | 1 | TIT | AD. | - |
|----|---|-----|-----|---|
|    |   |     |     |   |

| 7   |   | Housing A                             | uthorities a                       | nd Housing                       | g Association                    | ns—Permai                         | nent Housing                            |  | 1000  |                                 |
|---|---|---------------------------------------|------------------------------------|----------------------------------|----------------------------------|-----------------------------------|---|--|---|---------------------------------|
| Sit   | tes   |                                       |                                    |                                  | Hous                             | es and Flat                       | 3                                       |  |   | Est.<br>Pop.                    |
| Possession  | Developed                                   | except                                | New Dwellin<br>Aluminium           | igs<br>Houses                    | Alu                              | ıminium He                        | ouses                                   | Rebuildin<br>Destroyed                 | ng War<br>Dwellings                                 | Mid-<br>1939<br>in              |
| obtained<br>develop-<br>ment or<br>house<br>erection<br>not yet | or under development house erection not yet | No.<br>on tenders<br>approved         | No.<br>under<br>con-<br>struction  | Com-<br>pleted                   | No.<br>on<br>tenders<br>approved | No.<br>under<br>con-<br>struction | Completed                               | No.<br>under<br>con-<br>struction      | Com-<br>pleted                                      | 000's                           |
| begun (1)   | begun (2)                                   | (3)                                   | (4)                                | (5)                              | (6)                              | (7)                               | (8)                                     | (9)                                    | (10)  | (11)                            |
| $\frac{100}{6}$   | 114<br>82<br>200<br>76                      | 54<br>292<br>120<br>339<br>273        | 30<br>196<br>90<br>238<br>129      | 24<br>54<br>30<br>80<br>114      |                                  |                                   |   |  | <u>14</u> <u>-</u> 5                                | 4<br>21<br>35<br>31<br>17       |
| 46  | 74<br>—<br>166<br>370<br>186                | 342<br>156<br>669<br>162<br>146       | 140<br>104<br>300<br>110<br>42     | 154<br>52<br>139<br>—<br>54      |                                  | -<br>-<br>-<br>-                  |   |  |   | 20<br>18<br>37<br>28<br>26      |
| 180<br>—<br>—   | 96<br>178<br>8                              | 82<br>208<br>464<br>100<br>248        | 48<br>126<br>146<br>60<br>82       | 32<br>56<br>254<br>30<br>98      | 28<br>—                          | 13 =                              |   |  |   | 23<br>19<br>29<br>14<br>29      |
| 130<br>272<br>60<br>—   | 92<br>136<br>224<br>—<br>10                 | 110<br>212<br>198<br>50<br>203<br>174 | 70<br>120<br>72<br>39<br>131<br>76 | 26<br>92<br>92<br>11<br>68<br>71 | 72<br>112<br>—<br>21             |                                   |   |  | — — — — — — — — — — — — — — — — — — —               | 14<br>19<br>50<br>3<br>17<br>23 |
| 82<br>88<br>40<br>149   | 72<br>165<br>19<br>131<br>6                 | 96<br>364<br>89<br>526<br>838         | 38<br>198<br>55<br>392<br>433      | 50<br>50<br>28<br>134<br>388     |                                  |                                   |   | ei Easta                               | <u>-</u><br>- 6                                     | 17<br>42<br>9<br>32<br>81       |
| 645<br>16<br>44<br>70   | 62<br>105<br>—<br>94<br>52                  | 236<br>270<br>198<br>470<br>53        | 98<br>100<br>40<br>164<br>33       | 64<br>78<br>130<br>266<br>8      | 46<br>92<br>—<br>—               | 16                                |   | -                                      |   | 15<br>34<br>7<br>24<br>9        |
| 369<br>716  | 290<br>206                                  | 1,998<br>1,115                        | 1,216<br>526                       | 522<br>477                       | =                                | =                                 | =                                       |  | 12<br>46  | 293<br>67                       |
| 650<br>   | 120<br>15<br>—<br>374                       | 180<br>423<br>170<br>406              | 134<br>243<br>135<br>224           | 46<br>166<br>31<br>132           | 59<br>—                          |                                   | ======================================= | =                                      | $\begin{array}{c} 10 \\ 28 \\ \hline 2 \end{array}$ | 12<br>35<br>10<br>45            |
| 8 .<br>   | 42<br>400<br>137                            | 216<br>84<br>132<br>352<br>567        | 110<br>34<br>59<br>220<br>252      | 66<br>20<br>73<br>124<br>312     | 80<br>20<br>—                    |                                   | 30 Column                               | —————————————————————————————————————— |   | 7<br>4<br>30<br>27<br>21        |

(a) See Note 11. Column (3) 54, Column (4) 30, Column (5) 24.
(b) See Note 11. " 19, " 19, " —
(c) See Note 11. ", 50, ", 39, " — 11.
(d) See Note 11. ", 6, ", 6, ", —
(e) See Note 11. ", 18, ", 18, ", —

(continued)

| Housing Authority   | Tempora   | ry Housing                    | Н                                     | ousing unde             | r Licence—1               | Permanent I             | Housing                                 |
|---|---|-------------------------------|---------------------------------------|-------------------------|---------------------------|-------------------------|---|
| And the second  | Но  | uses                          |                                       | New                     | Dwellings                 |                         | lding War<br>ed Dwellings               |
| Name  | Under<br>con-<br>struction<br>including<br>slabbing | Completed                     | Total<br>No. on<br>Licences<br>issued | Under con-<br>struction | Com-<br>pleted            | Under con-<br>struction | Completed                               |
| (12)  | (13)  | (14)                          | (15)                                  | (16)                    | (17)                      | (18)                    | (19)                                    |
| Durham—cont.  URBAN DISTRICTS  Barnard Castle (a)  Billingham  Bishop Auckland  Blaydon  Baldon (b) |   | 100<br>105<br>102             | 15<br>26<br>29<br>18                  | 5<br>1<br>2<br>2        | 9<br>19<br>14<br>10       |                         | - 2<br>- 1                              |
| Boldon (b)  Brandon and Byshottles Chester-le-Street Consett Crook and Willington Felling           |   | 70<br>80<br>130<br>102<br>100 | 9<br>30<br>75<br>6                    | 13<br>                  | 23<br>8<br>8<br>28<br>-4  | 4                       |   |
| Hebburn<br>Hetton<br>Houghton-le-Spring<br>Ryton<br>Seabam  |   | 105<br>                       | 4<br>36<br>22<br>1                    | 22<br>6                 | $\frac{2}{14}$ 16 1       |                         | <u>2</u><br>                            |
| §Shildon Spennymoor Stanley Tow Law (c) Washington Whickham   |   | 44<br>66<br>150<br>—<br>100   | 11<br>4<br>2<br>-<br>17<br>44         | 2<br>1<br>—<br>7<br>9   | 8<br>2<br>2<br>           | , I                     |   |
| RURAL DISTRICTS   |   |                               |                                       |                         |                           |                         |   |
| Barnard Castle Chester-le-Street Darlington Durham Easington  |   | 101<br>66<br>416              | 3<br>26<br>26<br>2<br>30              | 3<br>12<br>18<br>-<br>4 | <br>14<br>5<br>2<br>7     |                         |   |
| Lanchester Sedgefield Stockton Sunderland Weardale  | =   | 56                            | 17<br>57<br>58<br>27<br>11            | 5<br>29<br>5<br>10<br>6 | 12<br>26<br>48<br>15<br>4 |                         |   |
| Northumberland COUNTY BOROUGHS Newcastle-upon-Tyne Tynemouth  | 353   | 1,037                         | 377<br>151                            | 18<br>20                | 270<br>65                 | 20<br>34                | 69 22                                   |
| BOROUGHS Berwick-upon-Tweed Blyth Morpeth Wallsend  |   | 50<br>150<br>71<br>163        | 24<br>10<br>—<br>81                   | 4<br>1<br>-<br>20       | 14<br>7<br>—<br>20        | 4 — 12                  |   |
| URBAN DISTRICTS Alnwick Amble (d) Ashington (e) Bedlingtonshire Gosforth                            |   | 50<br>67<br>50<br>115         | 8<br>7<br>7<br>10<br>123              | 6<br>5<br>5<br>2<br>42  | -<br>1<br>2<br>6<br>81    |                         | 1 - 1 - 1 - 1 - 1 - 1 - 1 - 1 - 1 - 1 - |

(82537)

Completed

(14)

95

50

Total

No. on

Licences

(15)

76

Housing under Licence—Permanent Housing

Com-pleted

(17)

33

63

48

15

2 8

13

Rebuilding War Destroyed Dwellings

Completed

(19)

Under

con-struction

(18)

New Dwellings

Under con-struction

(16)

37

Temporary Housing

Houses

Under

con-struction

including slabbing

(13)

(continued)

Housing Authority

Name

(12)

URBAN DISTRICTS—cont.

Newbiggin-by-Sea (a)

Northumberland—cont.

Hexham Longbenton

Newburn

URBAN DISTRICTS

Saltburn and Marske-by-Sea

Guisborough (c)

Northallerton

Eston

Loftus Malton

Pickering

|  |  | Housing A                     | Authorities a                     | and Housing               | g Association                    | ns—Perma                                | nent Housing                            | Alteron                           |                      | 7                       |
|--|--|-------------------------------|-----------------------------------|---------------------------|----------------------------------|---|---|-----------------------------------|----------------------|-------------------------|
| Site   | es   |                               |                                   |                           | House                            | s and Flats                             |   |                                   |                      | Est.<br>Pop.            |
| Possession                                       | Developed  | except                        | New Dwellin<br>Aluminium          | igs<br>Houses             | Alu                              | minium Ho                               | ouses                                   | Rebuild<br>Destroyed              | ing War<br>Dwellings | Mid-<br>1939<br>in      |
| obtained develop- ment or house erection not yet | or under develop-<br>ment house erection not yet | No.<br>on tenders<br>approved | No.<br>under<br>con-<br>struction | Com-<br>pleted            | No.<br>on<br>tenders<br>approved | No.<br>under<br>con-<br>struction       | Completed                               | No.<br>under<br>con-<br>struction | Com-<br>pleted       | 000's                   |
| begun (1)  | begun (2)  | (3)                           | (4)                               | (5)                       | (6)                              | (7)                                     | (8)                                     | (9)                               | (10)                 | (11)                    |
|  |  |                               |                                   |                           |                                  |   |   | ENDERN                            |                      | , ,                     |
| 246<br>262<br>262                                | 82<br>24<br>—                                    | 82<br>230<br>140<br>364       | 42<br>106<br>48<br>198            | 124<br>86<br>158<br>20    | 91                               | ======================================= | =                                       |                                   | 10                   | 9<br>22<br>9<br>20<br>9 |
| 300  | 296  | 100                           | 56<br>108                         | 71                        | 52                               | _                                       | _ = = = = = = = = = = = = = = = = = = = | 2                                 | -                    | 28<br>28                |
| 88   | 262  | 250                           | 97                                | 91                        | 8 -                              |   | _                                       | porgatility                       | Lane                 |                         |
| 70<br>26<br>152                                  | 40<br>99<br>—<br>124                             | 78<br>60<br>50<br>140<br>38   | 46<br>52<br>40<br>40<br>22        | 12<br>8<br>-<br>26<br>10  | 26<br>-<br>48<br>-               |   |   |                                   |                      | 12<br>5<br>5<br>13<br>7 |
| 16<br>708  | 52<br>40   | 46<br>132<br>161              | 34<br>84<br>125                   | 12<br>32<br>1             | =                                | =                                       | =                                       | =                                 | =                    | 8<br>20<br>15<br>4      |
| 2<br>26  | =  | 110<br>36                     | 78 12                             | 10                        | =                                | =                                       | =                                       | _                                 | _                    | 6                       |
| 64<br>472  | 106  | 16<br>152                     | 6<br>96                           | 46                        | =                                | =                                       | =,                                      | =                                 | =                    | 2<br>18                 |
| 10<br>34   | =  | 8 —                           | 4                                 | =                         | =                                | =                                       | =                                       | =                                 | _                    | 5 6                     |
| 64<br>84   | 44 60  | 41<br>198                     | 23<br>108                         | 44                        | _                                | -                                       | =                                       | =                                 | 5000 S               | 17<br>17                |
| 54   | 1,161  | 874                           | 442                               | 316                       | 20                               | -                                       | _                                       | 7                                 | 10                   | 140                     |
| 172<br>—<br>—<br>—                               | 191<br>64<br>44<br>28                            | 236<br>48<br>505<br>202       | 144<br>14<br>277<br>90            | 74<br>34<br>182<br>82     |                                  |   | ======================================= | =                                 | -<br>8<br>-          | 24<br>6<br>41<br>22     |
| 30<br>108<br>—                                   | 70<br>24<br>10                                   | 286<br>116<br>23<br>66<br>87  | 172<br>74<br>15<br>36<br>56       | 62<br>42<br>8<br>20<br>21 |                                  |   |   |                                   | 11                   | 31<br>8<br>7<br>4<br>5  |
| 12<br>58   | _  | 34                            | 20<br>24                          | 6 4                       | _                                | _                                       | _                                       | _                                 | =                    | 4 7                     |
| 58   | 136  | 28 (a                         | ) See Note ) See Note ) See Note  |                           | FO                               | olumn (4) -                             | Column (5                               | 5) 8.                             |                      |                         |

\_ 7 3 85 = 78 Prudhoe 153 Seaton Valley (b) 119 Whitley Bay 192 21 53 54 42 RURAL DISTRICTS Alnwick 32 Belford 7 Bellingham Castle Ward 23 -10 Glendale 6 6 Haltwhistle 2 Hexham 19 12 4 Morpeth \_ Norham and Islandshires 2 Rothbury 2 Westmorland BOROUGHS Appleby Kendal 40 41 19 18 URBAN DISTRICTS Lakes 2 7 Windermere 9 RURAL DISTRICTS North Westmorland 10 5 South Westmorland 92 25 57 York-North Riding COUNTY BOROUGH Middlesbrough 290 415 38 252 2 BOROUGHS Redcar 60 41 16 21 Richmond 26 21 Scarborough 150 86 32 40 3 11 Thornaby-on-Tees 64

150

36

36

8

28

21

|  |   | Housing A                          | uthorities a                      | ad Housing  | Association                             | ns—Permai                               | nent Housing |   |                     |                             |
|--|---|------------------------------------|-----------------------------------|---|---|---|--------------|---|---------------------|-----------------------------|
| Sit  | es  | The second second                  |                                   |   | House                                   | es and Flats                            | s            |   |                     | Est.<br>Pop.                |
| Possession   | Developed<br>or under                                     | except A                           | New Dwellin<br>Aluminium          | gs<br>Houses  | Alu                                     | minium Ho                               | ouses        | Řebuildi<br>Destroyed                   | ng War<br>Dwellings | Mid-<br>1939<br>in          |
| obtained develop- ment or house erection not yet begun | develop-<br>ment<br>house<br>erection<br>not yet<br>begun | No. on tenders approved            | No.<br>under<br>con-<br>struction | Com-<br>pleted  | No.<br>on<br>tenders<br>approved        | No.<br>under<br>con-<br>struction       | Completed    | No.<br>under<br>con-<br>struction       | Completed (10)      | 000's                       |
| (1)  | (2)   | (3)                                | (4)                               | (5)   | (6)                                     | (7)                                     | (8)          | (9)                                     | (10)                | (11)                        |
| 14,  | 104   | 152<br>146<br>96                   | 69<br>116<br><b>72</b>            | 35<br>4<br>—  |   | <u>-</u>                                | =            | =                                       |                     | 5<br>13<br>12               |
| 4<br>4<br>-<br>4<br>2                                  | 4<br>-4<br>30<br>228                                      | 24<br>22<br>22<br>44<br>130        | 14<br>22<br>14<br>38<br>95        | 8<br>-<br>8<br>6<br>23  |   |   |              |   |                     | 4<br>6<br>2<br>11<br>16     |
| 14<br>22<br>12<br>—                                    | 14<br>32<br>—<br>16                                       | 42<br>12<br>44<br>60<br>8          | 35<br>6<br>30<br>44<br>8          | 7<br>6<br>14<br>16  | ======================================= | ======================================= |              |   |                     | 5<br>5<br>7<br>6<br>2       |
| 53<br>2<br>—<br>6<br>6                                 |   | 86<br>34<br>-<br>42<br>58          | 54<br>18<br>-<br>22<br>38         | 12<br>—<br>20<br>16   |   |   |              | = =                                     |                     | 8<br>-5<br>2<br>19<br>7     |
|  | 38<br>—<br>—<br>—<br>—                                    | 14<br>157<br>96<br>12<br>76        | 14<br>117<br>54<br>8<br>42        | $     \begin{array}{c c}                                    $ | ======================================= |   |              | = |                     | 4<br>16<br>12<br>3<br>12    |
|  | -19   |                                    |                                   |   | engelog an<br>percental di              |   |              | 8704                                    |                     |                             |
| 309  | 2,752<br>69   | 650<br>878                         | 384<br>438                        | 214<br>400  | =                                       | -                                       | _            | 132                                     | 109                 | 318<br>102                  |
| 852<br>—<br>54   |   | 166<br>80<br>30                    | 123<br>34<br>22                   | 37<br>34<br>—   | =                                       |   |              | =                                       | - E                 | 14<br>22<br>2               |
|  | 48<br>5<br>464<br>82<br>—                                 | 28<br>89<br>116<br>126<br>58<br>50 | 24<br>41<br>82<br>106<br>48<br>12 | 46<br>22<br>20<br>10<br>38                                    | 50                                      |   |              |   |                     | 6<br>4<br>30<br>4<br>4<br>4 |
| 114<br>122<br>12<br>48<br>42                           | 148<br>6<br>—<br>21                                       | 96<br>70<br>165<br>108<br>230      | 68<br>48<br>133<br>28<br>52       | 26<br>22<br>8<br>12<br>150                                    | = =                                     |   |              |   | -3<br>              | 17<br>9<br>12<br>11<br>18   |

| Housing Authority  |              | Tempora   | ary Housing    | Н                                     | ousing unde             | er Licence—                | Permanent I             | Housing                    |
|--|--------------|---|----------------|---------------------------------------|-------------------------|----------------------------|-------------------------|----------------------------|
|  |              | Но  | ouses          |                                       | New                     | Dwellings                  |                         | ilding War<br>ed Dwellings |
| Name   |              | Under<br>con-<br>struction<br>including<br>slabbing | Completed      | Total<br>No. on<br>Licences<br>issued | Under con-<br>struction | Completed                  | Under con-<br>struction | Completed                  |
| (12)   | 18), 1       | (13)  | (14)           | (15)                                  | (16)                    | (17)                       | (18)                    | (10)                       |
| York—North Riding—con<br>URBAN DISTRICTS—<br>Scalby<br>Skelton and Brotton<br>Whitby | t.<br>-cont. | _   | 43             | 44 33 33                              | 19<br>2<br>19           | 24<br>30<br>12             | 1                       | (19)                       |
| RURAL DISTRICTS Aysgarth Bedale Croft Easingwold Flaxton                             |              |   | 50             | 2<br>24<br>3<br>42<br>72              | 1<br>2<br>1<br>14<br>7  | 1<br>13<br>1<br>25<br>59   |                         | 6                          |
| Helmsley<br>§Kirkby Moorside<br>Leyburn<br>Malton<br>Masham                          |              | =   |                | 22<br>12<br>22<br>2<br>2              | 5<br>3<br>6<br>2<br>2   | 7<br>3<br>12<br>—          |                         |                            |
| Northallerton Pickering Reeth Richmond Scarborough                                   |              |   |                | 27<br>8<br>-<br>7<br>49               | 5<br>1<br>-<br>3<br>14  | 12<br>5<br>—<br>3<br>27    | _<br>_<br>_<br>1        |                            |
| Startforth<br>Stokesley<br>Thirsk<br>Wath<br>Whitby                                  |              |   |                | 67<br>30<br>—                         | 18<br>4<br>—<br>6       | 47<br>26<br>—              |                         |                            |
| EAST AND WEST RIDI   | NGS          |   |                |                                       |                         |                            |                         |                            |
| York—East Riding (with York C.B.) COUNTY BOROUGHS Kingston-upon-Hull York            | N. I         | 376   | 2,081<br>449   | 801<br>285                            | 21 4                    | 353<br>155                 | 144                     | 248<br>53                  |
| BOROUGHS Beverley Bridlington Hedon  |              |   | 75<br>100<br>— | 56<br>173<br>20                       | 1<br>7<br>7             | 49<br>105<br>8             | 9 5                     | 7 15                       |
| URBAN DISTRICTS Driffield Filey Haltemprice Hornsea Norton Withernsea                |              |   |                | 21<br>23<br>191<br>21<br>1            | 5<br>14<br>8<br>6<br>—  | 16<br>8<br>163<br>15<br>1  | -<br>8<br>-<br>1        | 12<br>12                   |
| RURAL DISTRICTS Beverley Bridlington Derwent Driffield Holderness                    |              |   | 51             | 86<br>21<br>63<br>19<br>44            | 25<br>4<br>7<br>5<br>16 | 56<br>16<br>51<br>13<br>21 | =<br>-<br>1<br>1        |                            |

| Housing Authorities and Housing Associations—Permanent Housing |   |                                       |                                     |                                    |                                  |   |           |                                       |   |                                 |
|--|---|---------------------------------------|-------------------------------------|------------------------------------|----------------------------------|---|-----------|---------------------------------------|---|---------------------------------|
| Site   | es  | alliyer I e                           |                                     |                                    | House                            | s and Flats                             |           |                                       |   | Est.<br>Pop.                    |
| Possession obtained  | Developed<br>or under                                     | except                                | New Dwelli<br>Aluminium             | ngs<br>Houses                      | Alu                              | minium H                                | ouses     | Rebuilding War<br>Destroyed Dwellings |   | Mid-<br>1939<br>in              |
| develop-<br>ment or<br>house<br>erection<br>not yet            | develop-<br>ment<br>house<br>erection<br>not yet<br>begun | No.<br>on tenders<br>approved         | No.<br>under<br>con-<br>struction   | Com-<br>pleted                     | No.<br>on<br>tenders<br>approved | No. • under con- struction              | Completed | No.<br>under<br>con-<br>struction     | Com-<br>pleted                          | 000's                           |
| begun (1)  | (2)   | (3)                                   | (4)                                 | (5)                                | (6)                              | (7)                                     | (8)       | (9)                                   | (10)                                    | (11)                            |
| 38<br>76<br>16   | 48 84   | 114<br>134<br>162                     | 64<br>68<br>74                      | 6<br>30<br>82                      | <b>2</b> 0                       | =                                       |           |                                       |   | 11<br>7<br>13                   |
| 921<br>  | 374<br>843<br>76<br>1,422<br>208                          | 543<br>1,005<br>310<br>940<br>766     | 294<br>820<br>150<br>434<br>371     | 187<br>173<br>108<br>506<br>231    | 149<br>—<br>25<br>—              |   |           |                                       | = | 72<br>288<br>53<br>72<br>97     |
| 394<br>8,576<br>—<br>23,272<br>716                             | 226<br>3,072<br>204<br>878<br>116                         | 546 -<br>3,446<br>798<br>2,212<br>488 | 445<br>872<br>274<br>1,398<br>286   | 49<br>362<br>476<br>812<br>130     |                                  | ======================================= | =         |                                       | 98 4                                    | 126<br>497<br>77<br>522<br>59   |
| 630<br>94<br>100<br>—<br>308                                   | 8<br>358<br>—<br>28                                       | 268<br>132<br>186<br>303<br>242       | 188<br>120<br>88<br>216<br>152      | 44<br>10<br>86<br>18<br>36         |                                  |   |           |                                       | = | 40<br>30<br>20<br>44<br>55      |
| 45<br>45<br>45<br>—<br>110                                     | 154<br>92<br>351<br>214<br>4<br>56                        | 406<br>34<br>367<br>256<br>88<br>90   | 152<br>22<br>191<br>150<br>58<br>44 | 162<br>12<br>153<br>86<br>14<br>46 | 38                               |   |           |                                       |   | 39<br>14<br>22<br>28<br>8<br>21 |
| 550<br>15<br>126<br>—  | 358<br>20<br>106<br>—<br>98                               | 82<br>283<br>130<br>—<br>164          | 64<br>91<br>86<br>—<br>86           | 6<br>111<br>14<br>—<br>72          | 36<br>-<br>-<br>-<br>45          | _<br>_<br>_<br>_<br>_<br>               | =         |                                       |   | 19<br>24<br>10<br>10<br>18      |
| 715<br>312<br>18   | 108<br>130<br>82<br>—<br>142                              | 87<br>320<br>248<br>110<br>30         | 42<br>192<br>162<br>12<br>24        | 27<br>50<br>-<br>30<br>6           |                                  |   |           |                                       |   | 22<br>43<br>22<br>17<br>8       |
| 124<br>438<br>116  | 198<br>—<br>30  | 80<br>126<br>338<br>60<br>20          | 2<br>102<br>212<br>54<br>18         | 48<br>24<br>126<br>6               |                                  |   |           |                                       |   | 6<br>14<br>24<br>10<br>2        |
| 112<br>-<br>89   | 78<br>—   | 106<br>12<br>80<br>288<br>188         | 90<br>12<br>42<br>115<br>159        | 16<br>-<br>3<br>83<br>29           |                                  |   |           |                                       |   | 4<br>5<br>19<br>14<br>10        |

| Housing Authority                | Tempora   | ry Housing | He                                    | ousing und                 | er Licence—    | Permanent H         | lousing                   |
|----------------------------------|---|------------|---------------------------------------|----------------------------|----------------|---------------------|---------------------------|
|                                  | Но  | uses       |                                       | New                        | Dwellings      |                     | lding War<br>ed Dwellings |
| Name                             | Under<br>con-<br>struction<br>including<br>slabbing | Completed  | Total<br>No. on<br>Licences<br>issued | Under<br>con-<br>struction | Com-<br>pleted | Under con-struction | Completed                 |
| (12)                             | (13)  | (14)       | (15)                                  | (16)                       | (17)           | (18)                | (19)                      |
| York—East Riding—cont.           |   |            |                                       |                            |                |                     |                           |
| RURAL DISTRICTS—cont.            |   |            |                                       | 3                          |                |                     |                           |
| Howden<br>Norton                 | -   |            | 26                                    | 6                          | 17             | -                   | _                         |
| Pocklington                      | 15  | 30         | <b>7 3</b> 9                          | 5<br>16                    | 20             | _                   |                           |
| 2 coming ton                     | 10  | 30         | 33                                    | 10                         | 20             |                     |                           |
| York—West Riding COUNTY BOROUGHS |   |            |                                       | 900                        |                |                     |                           |
| Barnsley                         | 124   | 222        | 56                                    | 13                         | 40             | _                   |                           |
| Bradford                         | -   | 301        | 127                                   | 14                         | 74             | 2                   | _                         |
| Dewsbury                         | _   | 150        | 88                                    | 24                         | 64             | _                   | -3                        |
| Doncaster<br>Halifax             | 190   | 200        | 223                                   | 36                         | 122            | 2                   | 3                         |
|                                  | 136   | 164        | 99                                    | 41                         | 54             | -                   |                           |
| Huddersfield                     | -   | 250        | 151                                   | 3                          | 134            | _                   | _                         |
| Leeds                            | 208   | 1,002      | 1071                                  | 230                        | 829            | -                   | 7                         |
| Rotherham<br>Sheffield           | 635   | 280        | 180                                   | 69                         | 90             | -                   | -                         |
| Wakefield                        | 633   | 1,386      | 664                                   | 24                         | 419            | 3                   | 87<br>2                   |
| Wakeneid                         |   | 150        | 69                                    | 24                         | 40             | 3                   | 2                         |
| BOROUGHS                         |   |            |                                       |                            |                |                     |                           |
| Batley                           | -   | 100        | 73                                    | 14                         | 50             |                     | _                         |
| Brighouse                        | _   | 93         | 30                                    | 1                          | 28             |                     |                           |
| Goole                            | -   | -          | 3                                     | 2                          | 1              |                     | - 40                      |
| Harrogate ·                      | -   | 104        | 74                                    | 10                         | 64             | _                   | _                         |
| Keighley                         |   | 95         | 45                                    | 7                          | 37             | -                   |                           |
| Morley                           |   | 100        | 55                                    | 12                         | 43             |                     |                           |
| Ossett                           | _   | 40         | 54                                    | 23                         | 21             |                     |                           |
| Pontefract                       | _   | 60         | 94                                    | 29                         | 63             | _                   | _                         |
| Pudsey                           | _   | 16         | 42                                    | 30                         | 6              | -                   | _                         |
| Ripon                            | _   | \          | 25                                    | 15                         | 10             | _                   | _                         |
| Todmorden                        |   | 64         | -                                     |                            | -              | -                   | -                         |
| URBAN DISTRICTS                  |   |            |                                       |                            |                |                     |                           |
| Adwick-le-Street                 |   | _          | _                                     | _                          | _              | _                   |                           |
| Aireborough                      | -   | 50         | 45                                    | 9                          | 34             | -                   | _                         |
| Baildon                          | _   | -          | 35                                    | 7                          | 28             | -                   |                           |
| Barnoldswick                     | -   | 50         | - 00                                  | -                          | 10             | 8                   |                           |
| Bentley-with-Arksey              |   | 50         | 38                                    |                            | 13             | 8                   |                           |
| Bingley                          | _   | _          | 50                                    | 21                         | 20             | _                   | _                         |
| Castleford                       | 88  | 90         | 28                                    | 2                          | 17             | -                   | 1                         |
| Colne Valley                     | -   |            | 39                                    | 5                          | 32             | -                   | _                         |
| Conisbrough                      | 80  | 45         | -                                     | -                          | _              | 36-                 | -                         |
| Cudworth                         | 80  | 19         | 3                                     | 3                          |                | _                   |                           |
| Darfield                         |   | 20         | 2                                     | -                          | 2              | _                   | _                         |
| Darton                           |   | 50         | 20                                    | 10                         | 10             | -                   | -                         |
| Dearne                           | -   |            | 3                                     | 1                          | 1              | -                   |                           |
| Denby Dale<br>Denholme           |   | 8          | 3 3                                   | 3                          | _              | =                   |                           |
| Dodworth                         |   |            | 4                                     |                            | . 2            |                     |                           |
| Earby                            | _   | _          |                                       |                            | - 4            |                     |                           |
| Elland                           |   | -          | -                                     | _                          | _              | _                   |                           |
| Featherstone                     |   | 40         | 5                                     | -                          | 1              | _                   | _                         |
| Garforth                         |   | - 1        | 36                                    | 6                          | 30             | N-0-                | _                         |

| and the last   | Theosphay).   | Housing A                      | Authorities a                     | and Housin   | g Association                    | ons—Perma                         | nent Housing | g                                 |                | -819                      |
|--|---|--------------------------------|-----------------------------------|--|----------------------------------|-----------------------------------|--------------|-----------------------------------|----------------|---------------------------|
| Sit  | es  |                                |                                   |  | House                            | s and Flats                       |              |                                   |                | Est.<br>Pop.              |
| Possession obtained  | Developed<br>or under                                     |                                | New Dwellin<br>Aluminium          |  | Alu                              | minium H                          | ouses        | Rebuild<br>Destroyed              |                | Mid-<br>1939<br>in        |
| develop-<br>ment or<br>house<br>erection<br>not yet<br>begun | develop-<br>ment<br>house<br>erection<br>not yet<br>begun | No.<br>on tenders<br>approved  | No.<br>under<br>con-<br>struction | Com-<br>pleted   | No.<br>on<br>tenders<br>approved | No.<br>under<br>con-<br>struction | Completed    | No.<br>under<br>con-<br>struction | Com-<br>pleted | 000's                     |
| (1)  | (2)   | (3)                            | (4)                               | (5)  | (6)                              | (7)                               | (8)          | 9)                                | (10)           | (11)                      |
| 74<br>100<br>228   | 26<br>—<br>—<br>—<br>226                                  | 164<br>94<br>274<br>187<br>50  | 74<br>54<br>214<br>104<br>26      | 28<br>12<br>60<br>44   |                                  | 7 -                               |              |                                   |                | 10<br>9<br>13<br>19<br>8  |
| 450<br>194<br>336  | 64<br>126<br>54<br>28<br>126                              | 78<br>92<br>46<br>46<br>60     | 42<br>14<br>18<br>30<br>35        | 12<br>54<br>8<br>8<br>23                                     | 132<br>—<br>—<br>—               |                                   |              |                                   |                | 12<br>15<br>16<br>17<br>7 |
| 13<br>58<br>91   | 12<br>126<br>36   | 264<br>242<br>86<br>192<br>86  | 206<br>54<br>68<br>118<br>34      | 30<br>102<br>—<br>70<br>12                                   | 46                               |                                   |              |                                   |                | 9<br>11<br>5<br>18<br>12  |
| -<br>132<br>-<br>20  | 88<br>78<br>—<br>—<br>—<br>104                            | 100<br>88<br>64<br>65<br>152   | 60<br>38<br>64<br>45<br>69        | 40<br>12<br>-<br>10<br>71                                    |                                  |                                   |              |                                   |                | 19<br>11<br>6<br>9<br>18  |
| 10<br>250<br>—<br>260  | 18<br>6<br>90<br>54                                       | 96<br>204<br>134<br>83<br>128  | 42<br>112<br>82<br>83<br>68       | 60<br>52<br>—<br>36  | 30 -                             |                                   |              | .=                                |                | 5<br>25<br>17<br>10<br>10 |
| 550<br>200   | 360<br>46<br>150<br>—<br>234                              | 110<br>34<br>150<br>96<br>328  | 69<br>26<br>98<br>18<br>198       | $\begin{array}{c c} 34 \\ \hline 4 \\ \hline 24 \end{array}$ | <u>-</u> 50                      | -<br>-<br>30                      |              |                                   |                | 31<br>5<br>13<br>19<br>36 |
| 470<br>52<br>176   | 104<br>—<br>—<br>—<br>36                                  | 170<br>80<br>176<br>28<br>86   | 114<br>70<br>90<br>—<br>58        | 18<br>50<br>18<br>28   | 38<br>-<br>28<br>-<br>-          |                                   |              |                                   |                | 16<br>10<br>12<br>2<br>13 |
| 22<br>336  | 46  | 272<br>160                     | 171<br>144                        | 99   | 23 <u>-</u>                      | -                                 | -            | _                                 | -              | 18 13                     |
| 745<br>30<br>735   | -<br>2<br>-<br>72<br>4                                    | 2<br>310<br>74<br>212<br>46    | 2<br>158<br>28<br>130<br>24       | 48<br>44<br>82<br>—  | 185<br>—<br>220<br>—             |                                   |              |                                   | =              | 5<br>50<br>9<br>49<br>4   |
| 130<br>4<br>50<br>51<br>46                                   | 14  | 260<br>108<br>112<br>168<br>82 | 94<br>41<br>59<br>56<br>61        | 160<br>38<br>33<br>2<br>—                                    | 84 —                             |                                   |              |                                   |                | 16<br>11<br>8<br>7<br>11  |

| Housing Authority   | Temporar  | ry Housing         | Но                                    | Housing under Licence—Permanent Housing |                            |   |                         |  |
|---|---|--------------------|---------------------------------------|---|----------------------------|---|-------------------------|--|
|   | Ho  | uses               |                                       | New                                     | Dwellings                  | Rebuil<br>Destroye                      | ding War<br>d Dwellings |  |
| Name  | Under<br>con-<br>struction<br>including<br>slabbing | Completed          | Total<br>No. on<br>Licences<br>issued | Under con-                              | Com-<br>pleted             | Under con-<br>struction                 | Completed               |  |
| (12)  | (13)  | (14)               | (15)                                  | (16)                                    | (17)                       | (18)                                    | (19)                    |  |
| York—West Riding—cont. URBAN DISTRICTS—cont. Hebden Royd Heckmondwike Hemsworth Holmfirth | _<br>_<br>_   | 30<br>50<br>—      | 13<br>16<br>1<br>16                   | 9<br>12<br>1<br>7                       | 4 4 - 9                    |   |                         |  |
| Horbury  Horsforth Hoyland Nether Ilkley  | 13  | 90                 | 28<br>84<br>17<br>54                  | 6<br>8<br>2<br>18                       | 74<br>12<br>35             |   |                         |  |
| Kirkburton<br>Knaresborough   |   |                    | 47<br>19                              | 17<br>4                                 | 29<br>15                   |   | 数三                      |  |
| Knottingley Maltby Meltham Mexborough Mirfield  | =   | 50                 | 51<br>10<br>—<br>18                   | 26<br>4<br>—<br>10                      | 25<br>6<br>-<br>8          |   |                         |  |
| Normanton Otley Penistone   | 100<br>50   | 100<br>—           | 20<br>20<br>33<br>11                  | 2<br>-4<br>-8                           | 18<br>16<br>31<br>3        | _                                       | —*<br>—                 |  |
| Queensbury and Shelf<br>Rawmarsh  | _   | 50                 | 28<br>13                              | 4                                       | 24 9                       | 1 - 1 - 1 - 1 - 1 - 1 - 1 - 1 - 1 - 1 - |                         |  |
| Ripponden Rothwell §Royston Saddleworth Selby   |   | 70<br>12<br>—      | 46<br>17<br>24<br>25                  | 16<br>9<br>10<br>5                      | 30<br>8<br>14<br>17        |   |                         |  |
| Shipley Silsden Skipton Sowerby Bridge Spenborough  |   | 100                | 32<br>-<br>2<br>2<br>25               | 3<br>-<br>2<br>7                        | 27<br>-<br>2<br>-<br>18    |   |                         |  |
| Stanley Stocksbridge Swinton Tickhill Wath-upon-Dearne                                    | 50<br>—<br>28                                       | 40<br>50<br>50<br> | 26<br>15<br>2<br>6<br>13              | 7<br>1<br>1<br>3<br>2                   | 19<br>13<br>1<br>3         |   |                         |  |
| Wombwell<br>Worsborough   | =   | 50                 | 32<br>21                              | 13                                      | 30 8                       |   | 生                       |  |
| RURAL DISTRICTS Bowland Doncaster Goole Hemsworth Hepton                                  |   | 105<br>            | 4<br>91<br>14<br>51                   | 1<br>15<br>7<br>33                      | 3<br>67<br>7<br>17         |   |                         |  |
| Kiveton Park Nidderdale Osgoldcross Penistone Ripon and Pateley Bridge                    |   |                    | 51<br>52<br>31<br>14<br>42            | 18<br>15<br>7<br>4<br>20                | 33<br>35<br>23<br>10<br>11 |   |                         |  |

| ke and   |   | Housing Authorities and Housing Associations—Permanent Housing |                                   |                   |                                  |                                   |           |                                   |                |                    |
|--|---|--|-----------------------------------|-------------------|----------------------------------|-----------------------------------|-----------|-----------------------------------|----------------|--------------------|
| ) Sit  | es  |  |                                   |                   | House                            | es and Flats                      |           |                                   |                | Est.<br>Pop.       |
| Possession obtained  | Developed<br>or under                                     |  | New Dwellin<br>Aluminium          |                   | Alu                              | ıminium H                         | ouses     | Rebuildi<br>Destroyed             |                | Mid-<br>1939<br>in |
| develop-<br>ment or<br>house<br>erection<br>not yet<br>begun | develop-<br>ment<br>house<br>erection<br>not yet<br>begun | No.<br>on tenders<br>approved                                  | No.<br>under<br>con-<br>struction | Com-<br>pleted    | No.<br>on<br>tenders<br>approved | No.<br>under<br>con-<br>struction | Completed | No.<br>under<br>con-<br>struction | Com-<br>pleted | <b>000</b> 's      |
| (1)  | (2)   | (3)  | (4)                               | (5)               | (6)                              | (7)                               | (8)       | J (9) I                           | (10)           | (11)               |
|  |   |  | 9.                                | 200               |                                  |                                   | Jess      | 67 0 10 1                         |                |                    |
| - 162  | 366   | 700  | 210                               | 234               | 50                               | _                                 | _         | _                                 |                | 41                 |
| 40<br>138  | 18<br>204   | 68<br>26<br>124  | 38<br>18<br>74                    | 30<br>4<br>16     | =                                | =                                 | =         |                                   | =              | 6<br>14<br>22      |
| 243<br>94  | 180   | 199<br>70  | 125<br>40                         | 54                | 50                               | =                                 | =         | _                                 |                | 26<br>31           |
| 820<br>160<br>4  | 68  | 167<br>238<br>24   | 136<br>160<br>16                  | 23<br>42<br>8     | 180                              | =                                 |           | _                                 |                | 19<br>17<br>6      |
| 602  | 154   | 244  | 108                               | 50                | 18                               | - 20-                             | _         |                                   | - //           | 31                 |
|  |   |  | ,                                 |                   |                                  |                                   |           |                                   |                |                    |
|  |   |  |                                   |                   |                                  |                                   |           |                                   |                |                    |
| 1,683  | 375   | 986  | 322                               | 482               | -                                |                                   | _         | , 18                              | - 134          | 138                |
| 134  | 113<br>102  | 502<br>424   | 279<br>244                        | 211<br>98         | 63<br>70                         | 55                                | _         | =                                 | -1             | 65<br>32           |
| 250  | 332<br>48   | 165<br>100   | 91<br>56                          | 68<br>26          | 20                               | 7                                 | _         | -                                 |                | 22 5               |
| 10<br>54<br>—  | 40 -8   | 40<br>122<br>176   | 24<br>54<br>57                    | 8<br>50<br>63     |                                  | =                                 | =         | =                                 | _              | 5<br>3<br>15<br>10 |
| <del>-</del> 62  | 97  | 104<br>174   | 62<br>72                          | 32<br>64          | =                                | _                                 | =         | =                                 | _              | 8 7                |
| 318  | 12<br>146   | 158<br>310<br>80   | 56<br>192<br>64                   | 50<br>46<br>8     | =                                | 100                               | =         | _                                 | =              | 23<br>26<br>16     |
|  | 200   | 193  | 78                                | 79                | _                                | _                                 | _         | -                                 | -              | 17                 |
| 72   | 130   | 130<br>42<br>126   | 59<br>30<br>26                    | 71<br>12<br>54    | 50<br>89                         | =                                 |           |                                   | _              | 17<br>21<br>5      |
|  |   | 1  |                                   |                   |                                  |                                   |           |                                   |                | 11                 |
| 64<br>72<br>28   | 14<br>34  | 98<br>230  | 86<br>78<br>86                    | 6<br>14<br>108    |                                  |                                   |           |                                   | _              | 19 26              |
| 298<br>418   | 177<br>977  | 178<br>800   | 148<br>536                        | 22<br>122         | 127<br>155                       | 71<br>130                         | -         |                                   | _              | 43 70              |
| <br>435<br>344   | 75<br>92<br>312   | 260<br>544<br>556  | 82<br>246<br>301                  | 168<br>203<br>115 | 43<br>50                         | =                                 |           | =                                 | =              | 27<br>60           |

| Housing Authority                    | Temporar  | ry Housing | Ho                                    | ousing under               | Licence—P      | ermanent H              | Iousing                   |
|--------------------------------------|---|------------|---------------------------------------|----------------------------|----------------|-------------------------|---------------------------|
|                                      | Но  | uses       |                                       | New I                      | Owellings      |                         | lding War<br>ed Dwellings |
| Name                                 | Under<br>con-<br>struction<br>including<br>slabbing | Completed  | Total<br>No. on<br>Licences<br>issued | Under<br>con-<br>struction | Com-<br>pleted | Under con-<br>struction | Completed                 |
| (12)                                 | (13)  | (14)       | (15)                                  | (16)                       | (17)           | (18)                    | (19)                      |
| York—West Riding—cont.               |   |            |                                       |                            |                |                         | 4                         |
| RURAL DISTRICTS—cont.                |   |            |                                       | 4.2                        |                |                         |                           |
| Rotherham<br>Sedburgh                | -   | 150        | 212                                   | 43                         | 142            |                         | _                         |
| Selby                                |   |            | 28                                    | 8                          | 18             | 100-10                  | -                         |
| Settle<br>Skipton                    | -   | -          | 16                                    | 14                         | 2              | _                       | =                         |
|                                      |   |            | 24                                    | 3                          | 20             | -                       | -                         |
| Tadcaster Thorne                     | 40  | 50         | 72                                    | 27                         | 43             | -                       | _                         |
| Wakefield                            | 40  | 40         | 44 49                                 | 5 11                       | 37<br>26       |                         |                           |
| Wetherby<br>Wharfedale               | -   | _          | 55                                    | 21                         | 30             |                         | 2                         |
| Wortley                              | _   | 80         | 51 86                                 | 20                         | 31<br>78       |                         | -                         |
|                                      |   |            |                                       |                            | 70             |                         |                           |
| NORTH MIDLANDS                       |   |            |                                       |                            |                | 1.0                     |                           |
| Derby—(less High Peak District)      |   |            |                                       |                            | otav<br>ona    |                         |                           |
| COUNTY BOROUGH<br>Derby              |   | 293        | 118                                   | 25                         | 81             | 6                       | 4                         |
| BOROUGHS<br>Chesterfield<br>Ilkeston |   | 150<br>100 | 232<br>62                             | 58<br>16                   | 146<br>40      | 71'<br>0 —              |                           |
| URBAN DISTRICTS                      |   |            |                                       | NEW AND                    |                |                         |                           |
| Alfreton                             | _   | -          | 30                                    | 10                         | 15             | _                       | ******                    |
| Ashbourne<br>Bakewell                | 20  | 10         | 18 5                                  | 2 3                        | 11 2           | -                       | -                         |
| Belper                               | -   | 40         | 79                                    | 14                         | 45             |                         | T                         |
| Bolsover                             | -   | 25         | 9                                     | 2                          | 7              | -                       | _                         |
| Clay Cross                           | _   | 8          | 21                                    | 10                         | 9              | -                       |                           |
| Dronfield<br>Heanor                  |   | 50<br>50   | 73<br>76                              | 14                         | 51<br>76       | _                       | - 50                      |
| Long Eaton                           |   | 52         | 130                                   | 33                         | 81             | _                       | 3                         |
| Matlock                              | _   | -          | 15                                    | 7                          | 8              | 188-1                   | _                         |
| Ripley                               | -   | 50         | 29                                    | 17                         | 12             | -                       | Nan-                      |
| Staveley<br>Swatlincote              | _   | 40<br>50   | 42<br>22                              | 8 14                       | 26             | -                       | -                         |
| Wirksworth                           | _   | - 50       | 9                                     | 5                          | 8 4            |                         | _                         |
| RURAL DISTRICTS                      |   |            |                                       |                            |                | 3                       | Spile.                    |
| Ashbourne                            | _   | -          | 23                                    | 12                         | 10             | _                       | _                         |
| Bakewell<br>Belper                   | _   | _          | 50<br>121                             | 21<br>35                   | 24<br>85       | _                       | 1                         |
| Blackwell                            | _   | 100        | 12                                    | 5                          | 7              | _                       |                           |
| Chesterfield                         | -   | 230        | 176                                   | -                          | 155            | _                       | 4                         |
| Clown                                |   | _          | 27                                    | 5                          | 21             |                         | 1982                      |
| Repton                               | -   | 6 145      | 51<br>268                             | 27                         | 13             | 8                       |                           |

| 1   |  | Housing A                     | Authorities a                     | and Housin     | ng Association                   | ons—Perma                         | nent Housing      | g                                 | K TRIVET             |                    |
|---|--|-------------------------------|-----------------------------------|----------------|----------------------------------|-----------------------------------|-------------------|-----------------------------------|----------------------|--------------------|
| Sit   | es   |                               |                                   |                | House                            | s and Flats                       |                   |                                   |                      | Est.<br>Pop.       |
| Possession obtained                                 | Developed or under                               | except                        | New Dwellin<br>Aluminium          | igs<br>Houses  | Alu                              | minium H                          | ouses             | Rebuild<br>Destroyed              | ing War<br>Dwellings | Mid-<br>1939<br>in |
| develop-<br>ment or<br>house<br>erection<br>not yet | develop-<br>ment<br>house<br>erection<br>not yet | No.<br>on tenders<br>approved | No.<br>under<br>con-<br>struction | Com-<br>pleted | No.<br>on<br>tenders<br>approved | No.<br>under<br>con-<br>struction | Completed         | No.<br>under<br>con-<br>struction | Com-<br>pleted       | <b>000</b> °s      |
| begun (1)   | begun<br>(2)                                     | (3)                           | (4)                               | (5)            | (6)                              | (7)                               | (8)               | (9)                               | (10)                 | (11)               |
| 16  |  |                               |                                   |                |                                  |                                   |                   |                                   | lander reporter      |                    |
| 882   | 1,358  | 1,526                         | 544                               | 885            | <u> </u>                         |                                   | -                 | Len (38,90)                       |                      | 263                |
| _   | 330  | 320                           | 154                               | 148            | _                                | _                                 | _                 | _                                 |                      | 31                 |
| 36  | 98   | 50                            | 42                                | 8              | 40                               | 20                                | _                 | -                                 | _                    | 6                  |
| 105   | 40   | 192                           | 141                               | 29             | =                                | _                                 | \( \frac{1}{2} \) |                                   |                      | 3<br>24<br>34      |
| 250<br>—  | 30   | 271<br>71                     | 69<br>30                          | 196<br>41      |                                  | _                                 | _                 |                                   | 2                    | 9                  |
|   | 162  | 154                           | 120                               | 12             |                                  | _                                 | _                 | -                                 |                      | 11<br>5            |
| 二   | 125<br>115                                       | 100                           | 80 28                             | 4<br>14<br>22  | - =                              | =                                 |                   | =                                 | =                    | 6 13               |
|   | 306  | 144                           | 122                               | 22             |                                  |                                   |                   | CHESCO, DOWNER                    | r manuscrip          |                    |
| 139   | 18   | 66                            | 40<br>288                         | 16<br>100      | 44                               | _                                 | _                 |                                   | _                    | 14<br>40           |
| 292<br>72   | 225  | 469<br>93                     | 37<br>132                         | 50<br>76       |                                  |                                   |                   |                                   |                      | 6 34               |
| 48  | 133<br>42  | 208<br>60                     | 26                                | 20             | 33 — A                           | _                                 | =                 | _                                 | _                    | 8                  |
| 78<br>73  | 150<br>99  | 122<br>157                    | 69<br>53                          | 43<br>104      | =                                | =                                 | _                 | _                                 | _                    | 10<br>24           |
| 4   | 28   | 148<br>128                    | 86<br>100                         | 60             |                                  |                                   | =                 | _                                 | _                    | 9 17               |
|   |  | . 120                         | 0                                 | 1.1            |                                  |                                   |                   |                                   |                      |                    |
|   |  |                               |                                   |                | -                                |                                   |                   |                                   |                      |                    |
| -   | 60   | 93                            | 83                                | 10             | -                                | _                                 | _                 | _                                 |                      | 23                 |
| 20  | 70   | 102                           | 68                                | 28             | _                                |                                   | _                 | -                                 | ESSALADA             | 13                 |
| 130   | 80   | 293                           | 186                               | 36             | _                                | _                                 | _                 | _                                 |                      | 19                 |
| 196<br>94   | 119<br>242                                       | 178<br>177                    | 156<br>145                        | 10<br>21       | _                                |                                   |                   | =                                 | _                    | 22<br>18           |
|   |  |                               |                                   |                |                                  |                                   |                   |                                   | 70004                |                    |
|   |  |                               |                                   |                |                                  |                                   |                   |                                   | 0                    | 20                 |
| 696<br>200  | 234  | 504<br>50                     | 326<br>24                         | 176<br>26      | =                                | _                                 | <u> </u>          |                                   | 2                    | 10                 |
|   |  |                               | 40                                |                |                                  |                                   |                   |                                   |                      | 5                  |
| =   | _2   | 47<br>68                      | 42 40                             | 2<br>12        | - =                              | _                                 | <u> </u>          | <u>-</u>                          |                      | 5 7                |
| 110   | 166  | 176                           | 76                                | 40             | _                                | _                                 | _                 | _                                 | _                    | 23                 |
| 164<br>91   | 98<br>24   | 205                           | 60                                | 55<br>21       | =                                | _                                 | =                 | _                                 |                      | 22<br>14<br>15     |
| 54  | = .  | 78                            | 56                                | 16             | Column (                         | 1) 48 Col                         | — (5) —           | <del>-</del>                      | 97 <del></del>       | 15                 |

(a) See Note 11. Column (3) 48, Column (4) 48, Column (5) —.

| Housing Authority   |     | Temporar  | ry Housing          | Ho                                    | using under                | Licence—Pe                  | ermanent Ho             | using                   |
|---|-----|---|---------------------|---------------------------------------|----------------------------|-----------------------------|-------------------------|-------------------------|
|   |     | Hot   | uses                |                                       | New I                      | Owellings                   |                         | ding War<br>d Dwellings |
| Name  |     | Under<br>con-<br>struction<br>including<br>slabbing | Completed           | Total<br>No. on<br>Licences<br>issued | Under<br>con-<br>struction | Com-<br>pleted              | Under con-<br>struction | Completed               |
| (12)  | -33 | (13)  | (14)                | (15)                                  | (16)                       | (17)                        | (18)                    | (19)                    |
| eicester  |     |   | 1                   |                                       |                            |                             |                         |                         |
| COUNTY BOROUGH<br>Leicester   |     | _   | 573                 | 868                                   | 212                        | 468                         | 9                       | 16                      |
| BOROUGH<br>Loughborough   |     | _   | _                   | 81                                    | 12                         | 69                          | -                       | -                       |
| URBAN DISTRICTS Ashby-de-la-Zouch Ashby Woulds Coalville (a)                        |     | - Bu  | 71<br>50            | 6<br>2<br>119                         | 6 _ 25                     | 1<br>46                     |                         | =                       |
| Hinckley<br>Market Harborough   |     |   | 200                 | 181<br>55                             | 56<br>24                   | 118<br>24                   | 3                       | 3                       |
| Melton Mowbray<br>Oadby<br>Shepshed<br>Wigston                                      |     |   | 50                  | 33<br>51<br>16<br>48                  | 11<br>8<br>6<br>5          | 20<br>35<br>7<br>42         |                         |                         |
| RURAL DISTRICTS Ashby-de-la-Zouch Barrow-upon-Soar Billesdon Blaby Castle Donington |     |   | 84<br><br>100<br>20 | 24<br>345<br>69<br>368<br>44          | 13<br>63<br>5<br>99<br>2   | 8<br>281<br>61<br>265<br>42 | 2<br>-<br>2<br>-        |                         |
| Lutterworth<br>Market Bosworth<br>Market Harborough<br>Melton and Belvoir           |     | 99  | 30<br>96<br>—<br>50 | 48<br>61<br>6<br>39                   | 13<br>4<br>2<br>17         | 29<br>35<br>3<br>20         |                         |                         |
| incoln—Parts of Holland BOROUGH Boston  |     |   | 100                 | 104                                   |                            | 28.35                       | ¥9.                     |                         |
| URBAN DISTRICT Spalding   |     |   | 102                 | 50                                    | 35                         | 18                          | 1 av 1                  | 3                       |
| RURAL DISTRICTS Boston  |     | _   |                     | 77                                    | 21                         | 55                          | 100 Land                |                         |
| East Elloe<br>Spalding  |     | =   | 69<br>50            | 83<br>51                              | 46<br>25                   | 27<br>20                    | =                       | _                       |
| incoln—Parts of Kesteven BOROUGHS Grantham  |     | _   | 100                 | 50                                    | 29                         | 21                          |                         |                         |
| Stamford URBAN DISTRICTS  |     | _   | 33                  | 33                                    | 13                         | 20                          | 500                     | _                       |
| Bourne<br>Sleaford  |     | =   | _                   | 11<br>31                              | 6 8                        | 5<br>19                     | - NO.                   | _                       |
| RURAL DISTRICTS East Kesteven North Kesteven South Kesteven West Kesteven           |     | 5<br>   | 60<br>45<br>—<br>42 | 53<br>91<br>28<br>28                  | 21<br>11<br>10<br>13       | 30<br>74<br>11<br>8         | =                       | <u>1</u> =              |

| *****  | ÷ in the  | Housing A                     | Authorities                       | and Housin                 | ng Association                   | ons—Perma                         | nnent Housin | g                                       | April Control        |                            |
|--|---|-------------------------------|-----------------------------------|----------------------------|----------------------------------|-----------------------------------|--------------|---|----------------------|----------------------------|
| Sit  | tes   | April 1910                    |                                   |                            | House                            | s and Flats                       |              |   |                      | Est.<br>Pop.               |
| Possession obtained  | Developed<br>or under                                     |                               | New Dwellin<br>Aluminium          |                            | Alu                              | ıminium H                         | ouses        |   | ing War<br>Dwellings | Mid-<br>1939<br>in         |
| develop-<br>ment or<br>house<br>erection<br>not yet<br>begun | develop-<br>ment<br>house<br>erection<br>not yet<br>begun | No.<br>on tenders<br>approved | No.<br>under<br>con-<br>struction | Com-<br>pleted             | No.<br>on<br>tenders<br>approved | No.<br>under<br>con-<br>struction | Completed    | No.<br>under<br>con-<br>struction       | Com-<br>pleted       | 000's                      |
| (1)  | (2)   | (3)                           | (4)                               | (5)                        | (6)                              | (7)                               | (8)          | ) (9)                                   | (10)                 | (11)                       |
| =  | 1,402<br>76   | 647<br>46 <b>3</b>            | 464 230                           | 175<br>103                 | <u>-</u>                         | =                                 | - ·          | <u></u> 038                             |                      | 92<br>63                   |
|  | 27<br>88<br>509   | 208<br>122<br>648             | 100<br>58<br>464                  | 108<br>30<br>112           | 150                              | <u>-</u><br>18                    | =            | =                                       | <u>-</u>             | 29<br>10<br>43             |
| 226<br>186<br>—  | 64<br>—<br>16   | 34<br>40<br>14<br>140<br>26   | 22<br>40<br>14<br>104<br>26       | 12<br>—<br>12<br>—         | -                                | = = =                             |              |   | = = =                | 2<br>6<br>4<br>17<br>3     |
| 56<br>24<br>—  | 76<br>110<br>8  | 75<br>24<br>98<br>10          | 41<br>18<br>38<br>2               | 14<br>4<br>56<br>8         | · =                              |                                   |              |   | =                    | 5<br>2<br>10<br>1          |
| 16<br>16<br>138<br>315<br>30                                 | 8<br>26<br>2<br>—<br>32                                   | 82<br>143<br>84<br>81<br>48   | 50<br>80<br>34<br>50<br>32        | 20<br>49<br>28<br>31<br>12 |                                  |                                   |              |   |                      | 12<br>10<br>31<br>12<br>11 |
| 90<br>   | 4<br>12<br>74<br>62                                       | 158<br>64<br>42<br>68         | 116<br>48<br>25<br>38             | 26<br>16<br>11<br>22       | =                                |                                   |              |   |                      | 13<br>18<br>23<br>13       |
| 1,621  | 99  | 1,735                         | 357                               | 320                        | 584                              | · —                               | _            | -                                       |                      | 96                         |
| 12<br>200<br>—   | -<br>46<br>260  | 36<br>78<br>90<br>178         | 32<br>45<br>52<br>132             | 25<br>36<br>46             | 1/36)<br>                        |                                   |              | = =                                     |                      | 2<br>4<br>3<br>34          |
| 24<br><br>   | 16<br>270<br>110<br>—<br>32                               | 131<br>360<br>52<br>168<br>20 | 116<br>218<br>24<br>166<br>10     | 11<br>140<br>18<br>—<br>6  | 12<br>-<br>-<br>-                |                                   |              | = |                      | 4<br>6<br>4<br>5<br>3      |
| 138<br>1,200   | 157<br>—<br>50<br>208                                     | 46<br>20<br>148<br>250        | 28<br>8<br>112<br>200             | 18<br>12<br>36<br>50       | =                                |                                   |              | =                                       | - AND                | 4<br>5<br>15<br>26         |
| 144<br>202<br>199  | 73<br>34<br>56  | 86<br>80<br>170               | 36<br>28<br>102                   | 24<br>52<br>48             |                                  | =                                 | =            | - 4                                     | - , .                | 8<br>15<br>15              |

(a) See Note 11. Column (3) 72, Column (4) 72 Column (5) —.

| Housing Authority                       | Tempora   | ry Housing | Hou                                   | using under l              | Licence—Pe     | rmanent Ho   | ousing                           |
|---|---|------------|---------------------------------------|----------------------------|----------------|--|----------------------------------|
|   | Но  | uses       |                                       | New D                      | wellings       |  | ding War<br>d Dwelli <b>ng</b> s |
| Name                                    | Under<br>con-<br>struction<br>including<br>slabbing | Completed  | Total<br>No. on<br>Licences<br>issued | Under<br>con-<br>struction | Com-<br>pleted | Under con-struction  | Completed                        |
| (12)                                    | (13)  | (14)       | (15)                                  | (16)                       | (17)           | (18)   | (19)                             |
| incoln—Parts of Lindsey COUNTY BOROUGHS | 1   |            |                                       |                            |                |  |                                  |
| Grimsby Lincoln                         | _   | 234<br>150 | 245<br>106                            | 30<br>14                   | 157<br>91      | 27   | 31                               |
| BOROUGHS                                |   |            |                                       |                            |                |  |                                  |
| Cleethorpes                             | -   | _          | 93                                    | 11                         | 49             | 5  | 27                               |
| Louth<br>Scunthorpe                     | _   | 50<br>100  | 85                                    | 11 _                       | 21<br>85       | =  | 3                                |
| URBAN DISTRICTS                         | 20  |            |                                       |                            |                |  |                                  |
| Alford                                  | -   | _          | 5                                     | 3                          | 2              | -  | _                                |
| Barton-upon-Humber<br>Brigg             | _   | 70         | 16                                    | 3                          | 16             | _  |                                  |
| Gainsborough<br>Horncastle              | -   | 60         | 7                                     | -3                         | 86-            | -  | -                                |
|   | -   |            | 1                                     |                            | 4              | The state of the s |                                  |
| Mablethorpe and Sutton<br>Market Rasen  | _   | 20         | 26                                    | 3 3                        | 19             | 3  | 1                                |
| Skegness                                | 10  | 100        | 77                                    | 9                          | 37             | 4  | 25                               |
| Woodhall Spa                            | -   | -          | 4                                     | 1                          | 1              | -  | -                                |
| RURAL DISTRICTS                         |   |            |                                       |                            |                | 26   |                                  |
| Caistor<br>Gainsborough                 |   | _          | 36 22                                 | 12 10                      | 22<br>12       | -  | -                                |
| Glanford Brigg                          | -   | _          | 104                                   | 52                         | 43             |  |                                  |
| Grimsby<br>Horncastle                   | -   | 30         | 38                                    | 3                          | 29             | 2  | _                                |
| nomeastie                               |   |            | 18                                    | 8                          | 11             | 1  |                                  |
| Isle of Axholme *Louth                  | -   | -          | 21                                    | 8 12                       | 11<br>30       | -  | <u></u>                          |
| Spilsby                                 | 60  | _          | 55                                    | 22                         | 34             |  | 1                                |
| Welton                                  | -   | 30         | 79                                    | 20                         | 58             | 001  |                                  |
| orthampton                              |   |            |                                       |                            |                |  |                                  |
| COUNTY BOROUGH<br>Northampton           |   | 250        | 164                                   | 42                         | 118            | 3  |                                  |
|   |   | 200        | 101                                   | 12                         | 110            | 3  |                                  |
| BOROUGHS<br>Brackley                    | _   | _          | 12                                    | 9                          | 3              |  |                                  |
| Daventry                                | -   |            | 18                                    | 9.                         | 7              | -  | -                                |
| · Higham Ferrers<br>Kettering           |   | 100        | 159                                   | 48                         | 5<br>78        | 1  | _                                |
|   |   | 1          |                                       |                            |                |  |                                  |
| URBAN DISTRICTS Burton Latimer          | _   | -          | 17                                    | 4                          | 13             | _  | 100                              |
| Corby                                   | -   | 50         | 19 43                                 | 3                          | 12             | -  | -                                |
| Desborough Irthlingborough (a)          | =   | 20         | 3                                     | 7 2                        | 29             |  |                                  |
| Oundle                                  | -   | -          | 15                                    | 4                          | î              | _  |                                  |
| Raunds                                  | -   | 10         | 3                                     | 2                          | 1              | _  | _                                |
| Rothwell                                | -   |            | 6<br>51                               | 3 5                        | 3              | _  | -                                |
| Rushden<br>Wellingborough               | =   | 50<br>95   | 85                                    | 21                         | 45<br>63       | 1  | _                                |
| RURAL DISTRICTS                         |   |            |                                       |                            |                |  |                                  |
| Brackley                                | -   | _          | 26                                    | 15                         | 11             | -  | _                                |
| Brixworth<br>Daventry                   | 1 -   | -          | 75<br>62                              | 14<br>20                   | 35             | -  | -                                |

| 452-15   | AVASSA VI   | Housing A                           | Authorities a                     | and Housi                        | ng Association                   | ons—Perma                         | anent Housin | g                                  |                      |                                  |
|--|---|-------------------------------------|-----------------------------------|----------------------------------|----------------------------------|-----------------------------------|--------------|------------------------------------|----------------------|----------------------------------|
| Sit  | es  |                                     |                                   |                                  | House                            | s and Flats                       |              |                                    |                      | Est.<br>Pop.                     |
| Possession obtained  | Developed<br>or under                                     |                                     | New Dwellin<br>Aluminium          |                                  | Alu                              | minium H                          | ouses        |                                    | ing War<br>Dwellings | Mid-<br>1939<br>in               |
| develop-<br>ment or<br>house<br>erection<br>not yet<br>begun | develop-<br>ment<br>house<br>erection<br>not yet<br>begun | No.<br>on tenders<br>approved       | No.<br>under<br>con-<br>struction | Com-<br>pleted                   | No.<br>on<br>tenders<br>approved | No.<br>under<br>con-<br>struction | Completed    | No.<br>tinder<br>con-<br>struction | Com-<br>pleted       | 000's                            |
| (1)  | (2)   | (3)                                 | (4)                               | (5)                              | (6)                              | (7)                               | (8)          | (9)                                | (10)                 | (11)                             |
| 98<br>88<br>84<br>208<br>146                                 | 4<br>440<br>34<br>152<br>98                               | 160<br>490<br>146<br>375<br>128     | 114<br>225<br>94<br>211<br>60     | 36<br>186<br>10<br>90<br>67      |                                  |                                   |              |                                    |                      | 12<br>16<br>16<br>13<br>13       |
| 6  | 1,557   | 2,166                               | 1,534                             | 612                              | 250                              | 128                               |              |                                    |                      | 279                              |
| <br>44<br>60<br>270  | 162<br>236<br>110   | 240<br>346<br>150<br>226            | 142<br>184<br>62<br>106           | 84<br>136<br>46<br>86            | _<br>_<br>_<br>                  |                                   |              |                                    | . =                  | 15<br>48<br>20<br>28             |
| 277<br>—<br>400<br>171                                       | 246<br>6<br>52  | 211<br>452<br>358<br>134<br>160     | 101<br>146<br>214<br>83<br>70     | 68<br>306<br>132<br>51<br>26     | 22<br>—<br>—<br>—                |                                   | =            |                                    | =                    | 18<br>41<br>30<br>9<br>21        |
| 399<br>100<br>20   | 108<br>25<br>24<br>10<br>258                              | 120<br>226<br>518<br>108<br>156     | 84<br>96<br>304<br>18<br>108      | 32<br>94<br>176<br>90<br>48      | 61<br>25<br>84<br>—              | 25<br>38<br>—                     |              |                                    | 10                   | 19<br>15<br>39<br>11<br>21       |
| 368<br>86<br>—<br>44<br>79                                   | 104<br>-4<br>55<br>-                                      | 446<br>60<br>84<br>78<br>190<br>124 | 228<br>28<br>45<br>46<br>63<br>64 | 26<br>26<br>39<br>32<br>93<br>58 | 177<br>—<br>—<br>—<br>172        | 55<br>—<br>—<br>—<br>—            |              |                                    | =                    | 44<br>17<br>20<br>10<br>37<br>15 |
| 14   | 34  | 42                                  | 20                                | 8                                | -                                | _                                 | _            |                                    | - 1219               | 3                                |
| $\frac{20}{20}$  | 4<br>16<br>26   | 20<br>32<br>53                      | 20<br>12<br>30                    | 4<br>23                          |                                  | 100 mm                            |              | =                                  | Ξ                    | 3<br>6<br>6                      |
| 190  | 214   | 454                                 | 296                               | 144                              |                                  | _                                 | -            |                                    | _                    | 48                               |
| 102  | =   | 36<br>123                           | 30<br>46                          | 6<br>48                          | 33 _ 33 - 3                      |                                   | =            | =                                  |                      | 2 6                              |
|  | 238<br>118<br>68  | 402<br>186<br>1,077                 | 200<br>123<br>685                 | 78<br>57<br>318                  |                                  |                                   |              | <u>-</u>                           |                      | 46<br>14<br>92                   |

| Housing Authority   | Temporar  | ry Housing                   | Но                                    | ousing under                   | Licence—P                   | ermanent H              | lousing                   |
|---|---|------------------------------|---------------------------------------|--------------------------------|-----------------------------|-------------------------|---------------------------|
|   | Hot   | uses                         |                                       | New D                          | Owellings                   | Rebui                   | lding War<br>ed Dwellings |
| Name  | Under<br>con-<br>struction<br>including<br>slabbing | Completed                    | Total<br>No. on<br>Licences<br>issued | Under con-<br>struction        | Com-<br>pleted              | Under con-<br>struction | Completed                 |
| (12)  | (13)  | (14)                         | (15)                                  | (16)                           | (17)                        | (18)                    | (19)                      |
| Northampton—cont.  RURAL DISTRICTS—cont.  Kettering Northampton Oundle and Thrapston Towcester Wellingborough  Nottingham |   | 40<br>40<br>30               | 31<br>114<br>30<br>18<br>44           | 12<br>42<br>10<br>7<br>8       | 19<br>63<br>17<br>11<br>23  |                         |                           |
| COUNTY BOROUGH<br>Nottingham  | -   | 1,000                        | 786                                   | 285                            | 457                         | 8                       | 12                        |
| BOROUGHS East Retford Mansfield Newark Worksop  | =   | 90<br>28<br><b>70</b>        | 41<br>162<br>17<br>78                 | 10<br>51<br>10<br>15           | 31<br>102<br>7<br>62        |                         | =                         |
| URBAN DISTRICTS Arnold Beeston and Stapleford Carlton Eastwood Hucknall   | =   | 50<br>100<br>100<br>20<br>41 | 135<br>319<br>195<br>7<br>15          | 16<br>41<br>28<br>4            | 116<br>271<br>156<br>1      | 5<br>2<br>—             |                           |
| Kirkby-in-Ashfield<br>Mansfield Woodhouse<br>Sutton-in-Ashfield<br>Warsop<br>West Bridgford                               |   | 50<br>40<br>—<br>81          | 49<br>61<br>130<br>4<br>152           | 4<br>18<br>34<br>—<br>29       | 39<br>43<br>93<br>4<br>95   | -<br>-<br>-<br>7        |                           |
| RURAL DISTRICTS Basford Bingham East Retford Newark Southwell Worksop   |   |                              | 114<br>121<br>46<br>23<br>73<br>34    | 23<br>7<br>20<br>10<br>17<br>4 | 91<br>106<br>19<br>11<br>55 |                         |                           |
| Rutland<br>URBAN DISTRICT<br>Oakham   |   | 10                           | 19                                    | 10                             | 6                           | _                       |                           |
| RURAL DISTRICTS<br>Ketton<br>Oakham<br>Uppingham  |   | —<br>—<br>10                 | 8<br>14<br>5                          | 5<br>6<br><b>3</b>             | 3<br>5<br>1                 | =                       | =                         |
| Peterborough, Soke of<br>BOROUGH<br>Peterborough  | _   | 184                          | 132                                   | 30                             | 93                          | 2                       | 5                         |
| RURAL DISTRICTS Barnack Peterborough  | _   | =                            | 15 34                                 | 5<br>16                        | 10<br>16                    | _                       | =                         |
| EASTERN  Bedford  Boroughs  Bedford  Dunstable  Luton   |   | 180<br>50<br>300             | 71<br>87<br>267                       | 9<br>6<br>38                   | 58<br>79<br>148             | 1 9                     | $\frac{3}{7}$             |

|  | The system  | Housing A                            | Authorities a                       | and Housin                          | g Associatio                     | ns—Perma                               | nent Housing                            |                                   |                      |                                |
|--|---|--------------------------------------|-------------------------------------|-------------------------------------|----------------------------------|--|---|-----------------------------------|----------------------|--------------------------------|
| Si   | tes   | Manifoli                             |                                     |                                     | Hous                             | ses and Flat                           | s                                       |                                   |                      | Est.                           |
| Possession obtained  | Developed or under  | except                               | New Dwellin<br>Aluminium            | igs<br>Houses                       | Alı                              | ıminium H                              | ouses                                   | Rebuild<br>Destroyed              | ing War<br>Dwellings | Pop.<br>Mid-<br>1939<br>in     |
| develop-<br>ment or<br>house<br>erection<br>not yet<br>begun | develop-<br>ment<br>house<br>erection<br>not yet<br>begun | No.<br>on tenders<br>approved        | No.<br>under<br>con-<br>struction   | Com-<br>pleted                      | No.<br>on<br>tenders<br>approved | No.<br>under<br>con-<br>struction      | Completed                               | No.<br>under<br>con-<br>struction | Com-<br>pleted       | 000's                          |
| (1)  | (2)   | (3)                                  | (4)                                 | (5)                                 | (6)                              | (7)                                    | (8)                                     | (9)                               | (10)                 | (11)                           |
| 60<br>—<br>350   | 135<br>80<br>—<br>16                                      | 25<br>100<br>90<br>90<br>55          | 56<br>57<br>64<br>48                | 25<br>44<br>27<br>26<br>7           | 100<br>-                         | 44                                     |   | =                                 | <br><br>             | 2<br>6<br>8<br>7<br>3          |
| 68<br>20<br>220<br>142                                       | 224<br>88<br>129<br>166                                   | 342<br>129<br>156<br>201             | 128<br>69<br>91<br>136              | 118<br>42<br>63<br>37               | 130<br>—<br>—<br>20              | 47                                     |   |                                   | = = =                | 19<br>28<br>24<br>16           |
| 800  | _   | 746                                  | 380                                 | 250                                 | 100                              |  | _                                       | - <del>-</del>                    |                      | 79                             |
| 129<br>56<br>578   | 167<br>32<br>4  | 221<br>208<br>210                    | 101<br>115<br>120                   | 84<br>51<br>58                      | 20                               | _                                      | =                                       |                                   |                      | 31<br>19<br>22                 |
| -  | 169   | 86                                   | 56                                  | 30                                  |                                  |  | _                                       |                                   | _                    | 16                             |
| $-\frac{14}{70}$   | 54<br>18<br>104<br>46                                     | 60<br>132<br>68<br>52                | 28<br>100<br>52<br>38               | 18<br>32<br>—<br>4                  |                                  |  | =                                       |                                   | =                    | 5<br>8<br>12<br>8              |
| 86<br>112<br>—   | 19<br>26<br>12<br>90                                      | 221<br>20<br>10<br>158               | 112<br>20<br>10<br>112              | 106<br>—<br>32                      |                                  | =                                      | ======================================= |                                   | 2<br>                | 13<br>5<br>2<br>12             |
| -  | 404   | 370                                  | 160                                 | 168                                 | 55                               | 4                                      | _                                       | 2                                 | _                    | 138                            |
| 36<br>—<br>150<br>14<br>178<br>2                             | 198<br>214<br>—<br>61<br>262<br>80                        | 677<br>318<br>52<br>50<br>418<br>182 | 254<br>182<br>12<br>12<br>230<br>95 | 384<br>136<br>34<br>28<br>106<br>17 | 100                              | 85                                     |   |                                   |                      | 32<br>53<br>13<br>9<br>57<br>6 |
|  | 4<br>450<br>62<br>450<br>76                               | 82<br>212<br>362<br>160<br>40        | 54<br>124<br>232<br>133<br>8        | 28<br>70<br>118<br>15<br>32         | 20<br>                           | —————————————————————————————————————— | — — — — — — — — — — — — — — — — — — —   |                                   |                      | 17<br>35<br>15<br>28<br>4      |

(a) See Note 11. Column (3) 8, Column (4) —, Column (5) —.

| Housing Authority   | Tempora   | ry Housing                | Ho                                    | using under                    | Licence—Pe                  | ermanent Ho                | ousing                    |
|---|---|---------------------------|---------------------------------------|--------------------------------|-----------------------------|----------------------------|---------------------------|
| ue la company   | Но  | uses                      |                                       | New I                          | Owellings                   |                            | ding War<br>d Dwelling    |
| Name  | Under<br>con-<br>struction<br>including<br>slabbing | Completed                 | Total<br>No. on<br>Licences<br>issued | struction                      | Com-<br>pleted              | Under<br>con-<br>struction | Completed                 |
| (12)  | (13)  | (14)                      | (15)                                  | (16)                           | (17)                        | (18)                       | (19)                      |
| Bedford—cont.  URBAN DISTRICTS  *Ampthill  Biggleswade  Kempston  Leighton Buzzard  Sandy | 38 —  | 6<br>82<br>20<br>31<br>10 | 10<br>16<br>30<br>17<br>8             | 4<br>5<br>5<br>3<br>4          | 6<br>4<br>25<br>14<br>4     |                            |                           |
| RURAL DISTRICTS Ampthill Bedford Biggleswade Luton  | 26<br>42<br>—                                       | 44<br>75                  | 45<br>58<br>52<br>65                  | 6<br>5<br>19<br>22             | 37<br>52<br>29<br>43        | =                          | 2<br>                     |
| Cambridge<br>BOROUGH<br>Cambridge   | 40  | 310                       | 193                                   | 56                             | 84                          | 1                          | 1                         |
| RURAL DISTRICTS Chesterton Newmarket South Cambridgeshire                                 | =   | 50<br>—                   | 67<br>67<br>54                        | 16<br>30<br>18                 | 44<br>34<br>26              | Ξ                          | =                         |
| Ely, Isle of<br>BOROUGH<br>Wisbech  | 50  | 75                        | 34                                    | 10                             | 13                          | 2                          | 8                         |
| URBAN DISTRICTS Chatteris Ely March Whittlesey  |   | 10                        | 57<br>18<br>26<br>24                  | 25<br>5<br>3<br>4              | 29<br>7<br>22<br>20         | <u>-</u>                   |                           |
| RURAL DISTRICTS Ely North Witchford Thorney Wisbech                                       |   |                           | 70<br>29<br>4<br>35                   | 23<br>13<br>2<br>9             | 40<br>14<br>2<br>25         |                            | -<br>-<br>1               |
| Essex (Part of) COUNTY BOROUGH Southend-on-Sea  | _   | 206                       | 395                                   | 41                             | 209                         | 44                         | 93                        |
| BOROUGHS Chelmsford Colchester Harwich Maldon Romford §Saffron Walden                     |   | 150<br>                   | 177<br>222<br>41<br>41<br>522<br>20   | 7<br>57<br>10<br>12<br>16<br>8 | 65<br>149<br>21<br>5<br>148 | 43<br>-4<br>7<br>110       | 53<br>-4<br>8<br>238<br>- |
| URBAN DISTRICTS Benfleet Billericay Braintree and Bocking (a) §Brentwood Brightlingsea    | 100   | 249<br>50<br>100          | 227<br>137<br>89<br>85<br>13          | 33<br>29<br>24<br>25<br>4      | 166<br>64<br>56<br>25<br>6  | 12<br>8<br>4<br>10<br>1    | 7<br>11<br>4<br>22<br>2   |

| - Sumer  | 17 mile 200   | Housing A                             | Authorities a                     | and Housing                     | g Associatio                     | ns—Perma                                | nent Housing |                                   |                      |                                  |
|--|---|---------------------------------------|-----------------------------------|---------------------------------|----------------------------------|---|--------------|-----------------------------------|----------------------|----------------------------------|
| Si   | tes   |                                       |                                   |                                 | Hous                             | es and Flat                             | s            |                                   |                      | Est.                             |
| Possession<br>obtained                                       | Developed or under  |                                       | New Dwellin<br>Aluminium          |                                 | Alu                              | minium H                                | ouses        |                                   | ing War<br>Dwellings | Pop.<br>Mid-<br>1939<br>in       |
| develop-<br>ment or<br>house<br>erection<br>not yet<br>begun | develop-<br>ment<br>house<br>erection<br>not yet<br>begun | No.<br>on tenders<br>approved         | No.<br>under<br>con-<br>struction | Com-<br>pleted                  | No.<br>on<br>tenders<br>approved | No.<br>under<br>con-<br>struction       | Completed    | No.<br>under<br>con-<br>struction | Com-<br>pleted       | 000's                            |
| (1)  | (2)   | (3)                                   | (4)                               | (5)                             | (6)                              | (7)                                     | (8)          | (9)                               | (10)                 | (11)                             |
| 5<br>_<br>_<br>_<br>8  | 91<br>44<br>36<br>52<br>12                                | 29<br>36<br>86<br>106<br>14           | 20<br>20<br>70<br>68<br>14        | 9<br>16<br>                     |                                  | B                                       | =            |                                   | =                    | 3<br>6<br>24<br>6<br>7           |
| 90<br>100<br>—<br>—  | 507<br>68<br>322  | 28<br>810<br>60<br>543<br>16          | 8<br>345<br>16<br>378<br>2        | 20<br>221<br>44<br>136<br>14    |                                  |   |              | 9                                 | 1<br>-<br>17<br>-    | 6<br>81<br>8<br>69<br>2          |
| _  | 88  | 64<br>12                              | 30                                | 16<br>6                         |                                  |   | =            | _                                 | 1=                   | 7 2                              |
| 150<br>444<br>204<br>—<br>48                                 | 96<br>213<br>126<br>255<br>158                            | 90<br>242<br>134<br>268<br>92         | 70<br>176<br>126<br>202<br>56     | 16<br>52<br>8<br>52<br>36       | =                                | ======================================= |              |                                   |                      | 16<br>31<br>16<br>16<br>16       |
| 62<br>305<br>414<br>366<br>106<br>50                         | 74<br>82<br>70<br>30<br>174<br>62                         | 140<br>122<br>134<br>116<br>74<br>140 | 84<br>84<br>88<br>82<br>66<br>58  | 50<br>20<br>46<br>32<br>6<br>76 | 30                               |   |              |                                   | 4                    | 20<br>14<br>13<br>17<br>16<br>23 |
| 82<br>68<br>26   | 134<br>95<br>87<br>250                                    | 321<br>100<br>438<br>507              | 187<br>36<br>274<br>353           | 49<br>24<br>90<br>137           |                                  | 8 <u>-</u>                              | =            | 2                                 |                      | 19<br>13<br>37<br>66             |
| 98 50  | 120<br>82<br>36<br>—<br>5                                 | 130<br>40<br>204<br>38<br>201         | 100<br>2<br>124<br>32<br>135      | 30<br>18<br>80<br>6<br>44       | 40                               | 40 —                                    |              |                                   | <u>-</u>             | 10<br>11<br>4<br>12              |
| 184<br>1,343<br>—  | 256<br>115<br>—<br>135<br>27                              | 144<br>90<br>296<br>379<br>78         | 78<br>38<br>166<br>167<br>40      | 58<br>52<br>94<br>198<br>22     | 100                              |   |              |                                   |                      | 17<br>12<br>17<br>20<br>4        |
| 155<br>96<br>—<br>—<br>—<br>232                              | 70<br>14<br>—<br>182                                      | 65<br>138<br>70<br>104<br>230         | 29<br>92<br>58<br>70<br>52        | 22<br>46<br>12<br>34<br>124     |                                  |   |              |                                   |                      | 3<br>6<br>4<br>7<br>13           |

(a) See Note 11. Column (3) 16, Column (4) 12, Column (5) —.
(b) See Note 11. , 30, , —, 30.
(c) See Note 11. , 24, , 24, , —.
(d) See Note 11. , 100 , 20 , 34\*

| Housing Authority  | Temporar  | ry Housing                | Hot                                   | ising under                    | Licence—Pe                        | rmanent Ho             | ousing                     |
|--|---|---------------------------|---------------------------------------|--------------------------------|-----------------------------------|------------------------|----------------------------|
|  | Ho  | uses                      |                                       | New I                          | Dwellings                         | Rebuil<br>Destroye     | ding War<br>d Dwellings    |
| Name   | Under<br>con-<br>struction<br>including<br>slabbing | Completed                 | Total<br>No. on<br>Licences<br>issued | Under con-<br>struction        | Com-<br>pleted                    | Under construction     | Completed                  |
| (12)   | (13)  | (14)                      | (15)                                  | (16)                           | (17)                              | (18)                   | (19)                       |
| Essex (Part of)—cont.  |   |                           |                                       |                                |                                   |                        |                            |
| URBAN DÍSTRICTS—cont. Burnham-on-Crouch Canvey Island Clacton §Epping Frinton and Walton | =<br>1<br>=   | 20<br>40                  | 37<br>101<br>58<br>15<br>22           | 2<br>31<br>9<br>3<br>3         | 8<br>33<br>32<br>12<br>5          | 6<br>16<br>3<br>—<br>5 | 5<br>10<br>11<br>-3        |
| Halstead<br>Hornchurch<br>Rayleigh<br>Thurrock<br>West Mersea                            | 100   | 20<br>300<br>-<br>500     | 8<br>1,120<br>80<br>370<br>25         | 1<br>109<br>4<br>49<br>1       | 589<br>67<br>272<br>21            | 1<br>113<br>2<br>6     | 1<br>202<br>6<br>20<br>2   |
| Witham<br>Wivenhoe   | =   | 84<br>10                  | 33<br>12                              | 10 2                           | 20<br>10                          | =                      |                            |
| RURAL DISTRICTS Braintree Chelmsford Dunmow Epping Halstead                              | _<br>_<br>_<br>_                                    | 90<br>-<br>43             | 33<br>203<br>65<br>130<br>60          | 14<br>36<br>8<br>24<br>14      | 18<br>147<br>52<br>88<br>31       | -<br>7<br>7<br>4       | 1<br>11<br>3<br>8          |
| Lexden & Winstree Maldon Ongar Rochford Saffron Walden §Tendring                         | -<br>-<br>-<br>-<br>10<br>71                        | 75<br>-40<br>6            | 74<br>37<br>60<br>155<br>33<br>78     | 14<br>15<br>21<br>8<br>9<br>20 | 55<br>22<br>34<br>133<br>23<br>43 | 1<br>2<br>4<br>-4      | 3<br>2<br>2<br>7<br>1<br>6 |
| Hertford (Part of)   | ,   |                           |                                       |                                |                                   |                        |                            |
| BOROUGHS Hemel Hempstead Hertford St. Albans Watford                                     | <br><br>9   | 50<br>50<br>100<br>100    | 104<br>39<br>99<br>205                | 9<br>6<br>22<br>32             | 91<br>18<br>69<br>156             | 5 -7                   | 9<br>4<br>7                |
| URBAN DISTRICTS Baldock Berkhamsted Bishops Stortford Chorley Wood Harpenden             |   | 30<br>45<br>—<br>25       | 10<br>54<br>74<br>69<br>104           | 4<br>19<br>19<br>9<br>10       | 6<br>33<br>47<br>60<br>91         |                        | =<br>=<br>-<br>1           |
| Hitchin §Hoddesdon Letchworth (a) Rickmansworth (b) Royston                              |   | 50<br>38<br>50<br>100     | 46<br>61<br>18<br>104<br>8            | 3<br>5<br>10<br>9<br>3         | 28<br>49<br>3<br>95<br>4          |                        | 4 -                        |
| Sawbridgeworth Stevenage Tring (c) Ware Welwyn Garden City (d)                           | 52  | 10<br>20<br>-<br>13<br>98 | 22<br>1<br>36<br>20<br>33             | 3<br>1<br>9<br>10<br>23        | 17<br>-23<br>8<br>3               | 1 - 2                  |                            |

| - gove   |   | Housing A                      | Authorities                       | and Housin                  | g Association                    | ons—Perma                         | anent Housin | g                                       |   |                                  |
|--|---|--------------------------------|-----------------------------------|-----------------------------|----------------------------------|-----------------------------------|--------------|---|---|----------------------------------|
| Sit  | es  |                                |                                   | -                           | House                            | s and Flats                       |              |   |   | Est.<br>Pop.                     |
| Possession obtained  | Developed<br>or under                                     | except                         | New Dwellin<br>Aluminium          | ngs<br>Houses               | Alu                              | minium H                          | ouses        |   | ing War<br>Dwellings                    | Mid-<br>1939<br>in               |
| develop-<br>ment or<br>house<br>erection<br>not yet<br>begun | develop-<br>ment<br>house<br>erection<br>not yet<br>begun | No.<br>on tenders<br>approved  | No.<br>under<br>con-<br>struction | Com-<br>pleted              | No.<br>on<br>tenders<br>approved | No.<br>under<br>con-<br>struction | Completed    | No.<br>under<br>con-<br>struction       | Com-<br>pleted                          | 000's                            |
| (1)  | (2)   | (3)                            | (4)                               | (5)                         | (6)                              | (7)                               | (8)          | (9)                                     | (10)                                    | (11)                             |
| 68<br>46<br>122<br>24  | 8<br>69<br>162<br>59<br>78                                | 26<br>210<br>89<br>82<br>124   | 131<br>22<br>62<br>72             | 20<br>79<br>44<br>20<br>40  | <br>105<br>                      | _<br>_<br>_<br>_                  |              | = | <u>-</u><br>-<br>-                      | 4<br>9<br>18<br>9<br>7           |
| 334<br>174<br>97   | 173<br>179<br>170<br>86<br>150                            | 162<br>190<br>168<br>122<br>24 | 58<br>119<br>92<br>82<br>24       | 88<br>34<br>14<br>34        |                                  |                                   |              |   | = | 19<br>22<br>10<br>20<br>4        |
|  | 22<br>74  | 30<br>54<br>50                 | 10<br>36<br>36                    | 10<br>18<br>14              |                                  |                                   | =            | =                                       | =                                       | 2<br>5<br>3                      |
| 38<br>122<br>—   | 280<br>80<br>274  | 42<br>44<br>40                 | 12<br>24<br>23                    | 30<br>20<br>17              |                                  | _                                 | =            |   | =                                       | 8<br>5<br>4                      |
| 2<br>50<br>8<br>104  | 76<br>44<br>188<br>34                                     | 140<br>50<br>114<br>70         | 48<br>50<br>58<br>50              | 84<br><br>54<br>            |                                  | =                                 |              | =                                       | =                                       | 7<br>7<br>10<br>6                |
| 772<br>16  | 641<br>544  | 232<br>1,397                   | 156<br>690                        | 67<br>599                   | _                                | _                                 | =            | 4                                       | 58                                      | 53<br>122                        |
| =  | 671<br>   | 231 42                         | 105<br>34                         | 92<br>8                     | - I                              | _                                 | =            | =                                       | =                                       | 24<br>4                          |
|  | 72<br>96<br>—   | 46<br>50<br>40<br>54<br>5      | 6<br>12<br>40<br>20               | 40<br>28<br>-<br>34<br>5    |                                  |                                   |              | =                                       | ======================================= | 4<br>3<br>3<br>6<br>3            |
| 84<br>50<br>-<br>18  |   | 34<br>29<br>44<br>60<br>50     | 14<br>9<br>24<br>28<br>16         | 10<br>20<br>14<br>32<br>30  | 000 —<br>000 —<br>000 —<br>000 — |                                   |              |   |   | 4<br>4<br>3<br>2<br>5            |
| 72<br>84<br>46<br>24<br>24                                   | 46<br>102<br>70<br>268<br>34                              | 118<br>194<br>80<br>174<br>118 | 80<br>89<br>77<br>116<br>54       | 34<br>105<br>3<br>3 8<br>48 | 20                               |                                   |              |   |   | 30<br>17<br>17<br>17<br>21<br>17 |

(a) See Note 11. Column (3) 20, Column (4) —, Column (5) 20.

| Housing Authority                           | Appleton of | Tempora   | ry Housing | Ho                                    | ousing under               | Licence—P      | Permanent H | lousing                   |
|---|-------------|---|------------|---------------------------------------|----------------------------|----------------|-------------|---------------------------|
|   |             | Но  | uses       |                                       | New I                      | Owellings      |             | lding War<br>ed Dwellings |
| Name  |             | Under<br>con-<br>struction<br>including<br>slabbing | Completed  | Total<br>No. on<br>Licences<br>issued | Under<br>con-<br>struction | Com-<br>pleted | Under con-  | Completed                 |
| (12)  | 100         | (13)  | (14)       | (15)                                  | (16)                       | (17)           | (18)        | (19)                      |
| Hertford (Part of)—cont.<br>RURAL DISTRICTS |             |   |            |                                       |                            |                |             |                           |
| Berkhamsted                                 |             |   |            | 40                                    | 15                         | 25             | _           |                           |
| Braughing Hatfield                          |             |   | 66         | 182                                   | 12                         | 32             | -           | -                         |
| Hemel Hempstead                             |             | _   | 35         | 57                                    | 10<br>15                   | 149<br>41      | 7           | 15                        |
| Hertford                                    |             | -   | -          | 57                                    | 28                         | 31             | 35-         | - 第0主                     |
| Hitchin<br>St. Albans                       |             | _   | 38         | 57                                    | 7                          | 33             | 4           | 2 3                       |
| Ware  |             |   | 6          | 217                                   | 14                         | 128<br>21      |             | 3                         |
| Watford<br>Welwyn                           |             | 50  | 46         | 104                                   | 24                         | 60             | -           | 8                         |
|   |             |   | 40         | 20                                    | 4                          | 19             |             |                           |
| Huntingdon<br>BOROUGHS                      |             |   |            |                                       |                            |                |             |                           |
| Godmanchester<br>Huntingdon                 |             | -   | 18         | 11 16                                 | -                          | 6              | -           | _                         |
| St. Ives                                    |             |   | 10         | 12                                    | 6 3                        | 8 9            | =           | =                         |
| URBAN DISTRICTS                             |             |   |            |                                       |                            |                |             |                           |
| Old Fletton                                 |             | _   | _          | 23                                    |                            | 23             | -           | -                         |
| Ramsey<br>St. Neots                         |             |   | 20         | 9                                     | 4                          | 3              | 1           | _                         |
| RURAL DISTRICTS                             |             |   |            |                                       |                            |                |             |                           |
| Huntingdon                                  |             | -   | 20         | 15                                    | .7                         | 3              | -           | 1                         |
| Norman Cross<br>*St. Ives                   |             | _   |            | 22<br>56                              | 6 23                       | 10<br>12       |             | _                         |
| St. Neots                                   |             | _   | 20         | 7                                     | 2                          | 5              | 100-        |                           |
| Norfolk                                     |             |   |            |                                       |                            |                |             |                           |
| COUNTY BOROUGHS Great Yarmouth              |             |   | 750        | 212                                   | 34                         | 60             | 71          | 01                        |
| Norwich (a)                                 |             | 165   | 335        | 321                                   | 87                         | 122            | 71 26       | 31<br>65                  |
| BOROUGHS                                    |             |   |            |                                       |                            |                | Dan .       |                           |
| King's Lynn<br>Thetford                     |             | _   | 50         | 37                                    | 14                         | 17             | 1           | _                         |
|   |             | _   |            | 14                                    | 1                          | 10             |             |                           |
| URBAN DISTRICTS Cromer                      | 1           |   |            | 6                                     | 3                          | 3              | 1           | 188                       |
| Diss  |             |   | _          | 13                                    | 9                          | 4              | 0 三         |                           |
| Downham Market<br>East Dereham              |             | -   | 20         | 6                                     | 4 2                        | 1 8            | =           |                           |
| *New Hunstanton                             |             | -   |            | 13                                    | 7                          | 6              | _           |                           |
| North Walsham                               |             | <u> </u>  |            | 23                                    | 4                          | 19             | 2002        | _                         |
| Sheringham<br>Swaffham                      |             | -   | -          | 20<br>14                              | 4 4                        | 7 9            | 1           | 8                         |
| Wells-next-the-Sea                          |             | _   | 10         | 1                                     | 1                          | _              |             |                           |
| Wymondham                                   |             | -   | 15         | 33                                    | 6                          | 27             | -           |                           |
| RURAL DISTRICTS                             |             | 100   |            | 140                                   | 00                         | 110            | 08          |                           |
| Blofield and Flegg<br>Depwade               |             | 100   | _          | 148<br>33                             | 23 7                       | 110<br>25      | 2           | 2                         |
| Docking<br>Downham                          |             | _   | -          | 41                                    | 14                         | 17             | -           | 91—                       |
| Erpingham                                   |             |   | _          | 39<br>44                              | 33<br>16                   | 26             |             |                           |

| Housing Authorities and Housing Associations—Permanent Housing                         |  |  |                                   |                            |                                  |                        |           |                                       | - C                                     |                            |
|--|--|--|-----------------------------------|----------------------------|----------------------------------|------------------------|-----------|---------------------------------------|---|----------------------------|
| Si   | tes  | Houses and Flats                         |                                   |                            |                                  |                        |           |                                       |   |                            |
| Possession<br>obtained<br>develop-<br>ment or<br>house<br>erection<br>not yet<br>begun | Developed<br>or under<br>develop-<br>ment<br>house<br>erection<br>not yet<br>begun | New Dwellings<br>except Aluminium Houses |                                   |                            | Aluminium Houses                 |                        |           | Rebuilding War<br>Destroyed Dwellings |   | Pop.<br>Mid-<br>1939<br>in |
|  |  | No.<br>on tenders<br>approved            | No.<br>under<br>con-<br>struction | Com-<br>pleted             | No.<br>on<br>tenders<br>approved | No. under construction | Completed | No.<br>under<br>con-<br>struction     | Completed (10)                          | 000's                      |
| (1)  | (2)  | (3)                                      | (4)                               | (5)                        | (6)                              | (7)                    | (8)       | (9)                                   | (10)                                    | (11)                       |
| 9<br>36<br>151   | 126<br>31<br>78  | 132<br>156<br>120<br>130<br>69           | 44<br>104<br>88<br>62<br>40       | 72<br>40<br>28<br>32<br>26 |                                  |                        |           | Also<br>E-                            |   | 20<br>10<br>12<br>15<br>17 |
| 78<br>66<br>12<br>44<br>16   | 160<br>8<br>26<br>24<br>6  | 246<br>118<br>156<br>120<br>170          | 174<br>66<br>80<br>50<br>106      | 70<br>34<br>60<br>70<br>64 |                                  |                        |           |                                       | 3 -                                     | 32<br>16<br>8<br>17<br>16  |
| -  | 596  | 1,020                                    | 602                               | 404                        |                                  |                        |           | - 3                                   | 39                                      | 96                         |
| 12   | 31<br>26<br>235  | 22<br>171<br>14<br>138<br>48             | 12<br>135<br>14<br>88<br>42       | 10<br>24<br>-<br>32<br>6   | 49                               |                        |           |                                       | <br>                                    | 2<br>6<br>2<br>44<br>3     |
|  | 48<br>41<br>19<br>100<br>49  | 52<br>82<br>24<br>40<br>10               | 50<br>62<br>6<br>26<br>10         | 2<br>20<br>18<br>10        | 01-                              |                        |           |                                       |   | 3<br>13<br>2<br>4<br>1     |
| 98   | 40   | 119<br>62                                | 106<br>28                         | 13<br>6                    | 7                                | 804                    |           | 23 <del></del> (8)<br>                | 1                                       | 7 5                        |
| 48<br>246<br>104<br>90   | 76<br>—<br>104<br>16<br>8  | 96<br>162<br>112<br>96<br>44             | 58<br>56<br>44<br>64<br>44        | 20<br>102<br>40<br>8       |                                  |                        |           | -<br>-<br>-<br>-                      | =                                       | 18<br>25<br>18<br>17<br>14 |
| 151<br>28  | .11  | 65<br>68                                 | 39<br>60                          | 2 8                        |                                  |                        | =         |                                       | - AM | 15 6                       |
|  | 482<br>95  | 124<br>39                                | 40<br>25                          | 84                         | _                                |                        | =         | · <u>-</u>                            | =                                       | 17 7                       |
| =  | 66<br>50   | 30<br>46<br>164                          | 22<br>34<br>132                   | 8<br>12<br>28              | 31-                              |                        |           |                                       | =                                       | 3 4 9                      |
| 16<br>16<br><b>3</b> 7   | 48<br>154<br>-188  | 58<br>88<br>108                          | 40<br>26<br>99                    | 32 5                       | =                                |                        |           | =                                     | =                                       | 8<br>9<br>11               |

(a) See Note 11. Column (3) 12, Column (4) 12, Column (5) -

| Housing Authority   | Tempora   | ry Housing                | Housing under Licence—Permanent Housing |                           |                                  |                                      |               |
|---|---|---------------------------|---|---------------------------|----------------------------------|--------------------------------------|---------------|
|   | Но  | uses                      |   | New Dwellings             |                                  | Rebuilding War<br>Destroyed Dwelling |               |
| Name  | Under<br>con-<br>struction<br>including<br>slabbing | Completed                 | Total<br>No. on<br>Licences<br>issued   | Under con-struction       | Com-<br>pleted                   | Under con-<br>struction              | Completed     |
| (12)  | (13)  | (14)                      | (15)                                    | (16)                      | (17)                             | (18)                                 | (19)          |
| Norfolk—cont.  RURAL DISTRICTS—cont.  Forehoe and Henstead  Freebridge Lynn  Loddon  Marshland  Mitford and Launditch | 30 —  | 150<br>—<br>40            | 116<br>38<br>27<br>62<br>28             | 17<br>16<br>9<br>12<br>10 | 94<br>20<br>12<br>50<br>18       |                                      | 3<br>1<br>—   |
| St. Faith's and Aylsham<br>Smallburgh<br>§Swaffham<br>Walsingham<br>Wayland   |   | 90<br>50<br>—<br>40<br>40 | 171<br>42<br>8<br>38<br>51              | 25<br>8<br>4<br>15<br>21  | 113<br>29<br>2<br>22<br>22<br>26 |                                      | 33<br>3<br>—  |
| Suffolk—East<br>COUNTY BOROUGH<br>Ipswich   | _   | 142                       | 332                                     | . 39                      | 227                              | 9                                    | 37            |
| BOROUGHS *Aldeburgh Beccles Eye Lowestoft Southwold   |   | 50<br><br>250<br>         | 17<br>28<br>2<br>81<br>7                | 1<br>11<br>2<br>14        | 8<br>12<br>—<br>12<br>1          |                                      | 4<br>3<br>    |
| URBAN DISTRICTS §Bungay Felixstowe Halesworth Leiston-cum-Sizewell Saxmundham   |   | 20<br>101<br>—<br>—       | 14<br>37<br>1<br>5                      |                           | 12<br>22<br>—<br>3               |                                      | 1<br>1<br>1   |
| Stowmarket<br>Woodbridge  |   | 20                        | 23<br>12                                | 12 7                      | 9 3                              | T.—                                  | 2             |
| RURAL DISTRICTS Blyth Deben Gipping *Hartismere Lothingland   | _<br>_<br>_<br>_<br>_<br>12                         | 50<br>—<br>50<br>38       | 43<br>68<br>43<br>28<br>26              | 9<br>23<br>7<br>12<br>10  | .26<br>41<br>30<br>15            |                                      | 3 1           |
| Samford<br>Wainford   | 40  | ·—                        | 33                                      | 11                        | 17                               |                                      | Hall          |
| Suffolk—West BOROUGHS Bury St. Edmunds Sudbury  |   | 65                        | 57<br>22                                | 16 10                     | 31<br>12                         | _                                    | 3             |
| URBAN DISTRICTS Hadleigh Haverhill (a) Newmarket  | Ξ   | 10<br>10<br>50            | 6 3 14                                  | -<br>1<br>3               |                                  |                                      | <u>-</u><br>- |
| RURAL DISTRICTS Clare Cosford §Melford  | =   | 30                        | 3<br>20<br>23                           | -<br>9<br>2               | 1<br>9<br>20                     | _                                    |               |

| Housing Authorities and Housing Associations—Permanent Housing |   |                                    |                                   |                               |                                  |   |           |                                   |                            |                                |
|--|---|------------------------------------|-----------------------------------|-------------------------------|----------------------------------|---|-----------|-----------------------------------|----------------------------|--------------------------------|
| Sit  | tes   | the County                         | 146                               | 197                           | Hous                             | ses and Flat  | s         |                                   |                            | Est.                           |
| Possession obtained  | Developed<br>or under                                     |                                    | New Dwellin<br>Aluminium          |                               | Alı                              | uminium H   | ouses     | Rebuildi<br>Destroyed             | Pop.<br>Mid-<br>1939<br>in |                                |
| develop-<br>ment or<br>house<br>erection<br>not yet<br>begun   | develop-<br>ment<br>house<br>erection<br>not yet<br>begun | No.<br>on tenders<br>approved      | No.<br>under<br>con-<br>struction | Com-<br>pleted                | No.<br>on<br>tenders<br>approved | No.<br>under<br>con-<br>struction                       | Completed | No.<br>under<br>con-<br>struction | Com-<br>pleted             | 000's                          |
| (1)  | (2)   | (3)                                | (4)                               | (5)                           | (6)                              | (7)   | (8)       | (9)                               | (10)                       | (11)                           |
| 29<br>10<br>16   | 40<br>94<br>116   | 82<br>102<br>184                   | 52<br>44<br>98                    | 26<br>52<br>80                | =                                |   | =         |                                   | <u>-</u>                   | 12<br>8<br>16                  |
| 6,780  | 30,224  | 17,280                             | 11,118                            | 1,947                         |                                  | _   | =         | 1,011                             | 1,695                      | 9                              |
|  | 224<br>451<br>210<br>921<br>325                           | 64<br>113<br>174<br>44<br>322      | 64<br>65<br>138<br>20<br>322      | 48<br>36<br>—                 | 8=                               |   |           | -<br>41<br>-<br>16<br>-           | 14<br>6<br>—               | 139<br>96<br>90<br>220<br>55   |
| 500<br>228   | 358<br>10<br>607<br>246                                   | 230<br>132<br>120<br>212<br>411    | 208<br>81<br>120<br>66<br>299     | 22<br>—<br>146<br>—           | 08                               |   |           | 8<br>51<br>12                     | 7<br>12<br>16<br>44        | 94<br>55<br>136<br>95<br>205   |
|  | 166<br>—<br>—<br>—<br>18                                  | 345<br>138<br>162<br>720<br>159    | 345<br>116<br>162<br>621          | 22<br>-<br>80<br>43           | 0.00                             |   |           | 7                                 | 23<br>—<br>20<br>—         | 123<br>90<br>33<br>288<br>172  |
| 355  | 40<br>67<br>36<br>—<br>151                                | 670<br>259<br>211<br>279<br>314    | 395<br>229<br>133<br>189<br>200   | 70<br>—<br>90<br>—            |                                  |   |           | 34<br>—<br>—<br>—<br>—<br>—<br>—  | 16<br>2<br>—<br>34<br>—    | 271<br>231<br>135<br>131<br>89 |
| 42<br>—<br>—   | 1,317<br>236<br>295<br>393                                | 660<br>85<br>213<br>962<br>227     | 588<br>213<br>906<br>176          | 5<br>85<br>—<br>56<br>51      |                                  |   |           | 36                                |                            | 178<br>77<br>141<br>197<br>49  |
| 779<br>489<br>—  | 823<br><br>1,262  | 457<br>174<br>561                  | 372<br>174<br>323                 | 48<br>222                     | =                                |   | =         | 42 7                              | 60 110                     | 339<br>123<br>151              |
| 105<br>—<br>202  | 192<br>147<br>657<br>362<br>196                           | 371<br>75<br>799<br>270<br>102     | 319<br>57<br>422<br>73<br>66      | 6<br>18<br>298<br>167<br>36   | 80+ <u>-</u>                     | 0   | ===       | 18<br>8<br>10<br>11               | 15<br>6<br>6<br>4<br>10    | 68<br>61<br>164<br>105<br>66   |
|  | 322<br>570<br>110<br>3<br>33                              | 575<br>222<br>417<br>206<br>252    | 361<br>97<br>304<br>178<br>115    | 176<br>125<br>83<br>28<br>135 |                                  |   |           | 7 - 8                             | 5<br>-4<br>-11             | 146<br>102<br>97<br>53<br>69   |
| (a) See Not<br>(b) See Not<br>(c) See Not<br>(d) See Not       | e 11. "   | n (3) 290, C<br>36,<br>19,<br>116, | "                                 | 31, Column<br>-, ,,<br>-, ,,  | 36. (f) 5<br>—. (g) 5            | See Note 11<br>See Note 11<br>See Note 11<br>See Note 1 | . ,,      | 11, ,,<br>100, ,,<br>18, ,,       | 100,<br>8,                 | umn (5)— 5 10.                 |

(continued)

| Housing Authority  | Tempora   | ry Housing                                  | Housing under Licence—Permanent Housing |                           |  |                                      |                             |  |
|--|---|---|---|---------------------------|--|--------------------------------------|-----------------------------|--|
| 15 CON   | Ho  | uses  |   | New Dwellings             |  | Rebuilding War<br>Destroyed Dwelling |                             |  |
| Name   | Under<br>con-<br>struction<br>including<br>slabbing | Completed                                   | Total<br>No. on<br>Licences<br>issued   | Under con-struction       | Com-<br>pleted                                   | Under con-<br>struction              | Complete                    |  |
| (12)   | (13)  | (14)  | (15)                                    | (16)                      | (17)   | (18)                                 | (19)                        |  |
| Suffolk—West—cont. RURAL DISTRICTS—cont. Mildenhall Thedwastre Thingoe           | 9   | 20  | 51<br>26<br>36                          | 5<br>5<br>14              | 45<br>21<br>17                                   |                                      | (19)                        |  |
| LONDON CONDON COUNTY COUNCIL (a) City of London                                  |   | 7,479                                       | 16                                      | 00 0                      | 001 - 3<br>4\\\\\\\\\\\\\\\\\\\\\\\\\\\\\\\\\\\\ | 121                                  | 表 1                         |  |
| METROPOLITAN BOROUGHS Batters: a Bermondsey Bethnal Green (b) Camberwell Chelsea |   | 454<br>240<br>—<br>519<br>77                | 8<br>7<br>30<br>69<br>40                | -6<br>-10                 | 405<br>445<br>46 <u>0</u><br>48 <u>0</u>         | 8<br>1<br>30<br>37<br>40             |                             |  |
| Deptford<br>Finsbury<br>Fulham<br>Greenwich<br>Hackney                           |   | 321<br>———————————————————————————————————— | 40<br>39<br>101<br>140<br>107           | 16<br>-<br>15<br>9        | 27 <u>7</u><br>27 <u>8</u><br>27 <u>8</u><br>200 | 31<br>100<br>99<br>92                | 8<br>23<br>-<br>5<br>4      |  |
| Hammersmith Hampstead Holborn Islington (c) Kensington (d)                       | 503   | 80<br>80<br><br>309<br>130                  | 24<br>25<br>—<br>48<br>16               | _<br><br>                 | <u>7</u> 33                                      | 13<br>18<br>-<br>9                   | 00T<br>30T                  |  |
| Lambeth Lewisham Padding ton Poplar St. Marylebone (e)                           |   | 616<br>824<br>120<br>540<br>74              | 173<br>680<br>4<br>4<br>183             | 43<br>1<br>-<br>3         | 23<br>7<br>—<br>—                                | 79<br>420<br>3<br>2<br>123           | 17<br>194<br>1<br>-<br>57   |  |
| St. Pancras (f) Shoreditch Southwark Stepney Stoke Newington                     | 3   | 214<br>190<br>126                           |   | _<br>_<br>_<br>_<br>_<br> | 808<br>01 <u> </u>                               | -<br>-<br>8                          | -<br>-<br>12<br>-           |  |
| Wandsworth Westminster (g) Woolwich (h)  |   | 603<br>31<br>903                            | 365<br>-<br>523                         | 2<br>-<br>132             | 3<br>-75   | 289                                  | 68<br>-<br>61               |  |
| iddlesex BOROUGHS Acton Brentford and Chiswick Ealing Edmonton Finchley          | 117<br>24<br>168<br>31                              | 133<br>126<br>477<br>168<br>23              | 179<br>138<br>545<br>147<br>237         | 1<br>12<br>2<br>95        | 1<br>-56<br>2<br>77                              | 130<br>96<br>231<br>39<br>44         | 37<br>20<br>191<br>96<br>21 |  |
| Hendon Heston and Isleworth Hornsey Southall Southgate                           |   | 94<br>196<br>82<br>299                      | 307<br>225<br>101<br>246<br>165         | 41<br>5<br>-<br>7<br>44   | 14<br>45<br>24<br>154<br>16                      | 119<br>35<br>54<br>48<br>95          | 64<br>119<br>12<br>28<br>11 |  |

В

(82537)

| rd entered   | Persignen C   | Housing A                             | Authorities a                         | and Housin                        | g Associatio                     | ns—Permai                               | nent Housing          | bodies                                  | Reposit                |                                  |
|--|---|---------------------------------------|---------------------------------------|-----------------------------------|----------------------------------|---|-----------------------|---|------------------------|----------------------------------|
| Si   | tes   | agnigand                              | weizi ]                               |                                   | Hous                             | ses and Flats                           | S                     |   |                        | Est.<br>Pop.                     |
| Possession obtained  | Developed<br>or under                                     |                                       | New Dwellir<br>Aluminium              |                                   | Alı                              | ıminium Ho                              | ouses                 | Rebuild<br>Destroyed                    | Mid-<br>1939<br>in     |                                  |
| develop-<br>ment or<br>house<br>erection<br>not yet<br>begun | develop-<br>ment<br>house<br>erection<br>not yet<br>begun | No. on tenders approved               | No.<br>under<br>con-<br>struction     | Com-<br>pleted                    | No.<br>on<br>tenders<br>approved | No.<br>under<br>con-<br>struction       | Completed             | No.<br>under<br>con-<br>struction       | Com-<br>pleted         | 000's                            |
| (1)  | (2)   | (3)                                   | (4)                                   | (5)                               | (6)                              | (7)                                     | (8)                   | (9)                                     | (10)                   | (11)                             |
|  | 173<br>127<br>411<br>20<br>12                             | 208<br>265<br>420<br>42<br>100        | 160<br>228<br>334<br>12<br>60         | 36<br>37<br>50<br>—<br>16         | 7 379                            | 0                                       |                       | 24<br>42<br>—                           | 6<br>3<br>10<br>2<br>3 | 142<br>99<br>122<br>188<br>53    |
| 478<br>300<br>—<br>—   | 730<br>88<br>102<br>433<br>333                            | 474<br>405<br>126<br>684<br>598       | 267<br>219<br>88<br>338<br>274        | 207<br>54<br>16<br>252<br>232     | 454<br>240                       |   | =<br>=<br>=<br>=<br>= | 2 / 2 / A = - (4) (4)                   | 32<br>13<br>4<br>7     | 97<br>33<br>27<br>190<br>50      |
| 106<br>36<br>—<br>146<br>211<br>—                            | 142<br>275<br>234<br>311<br>68<br>82                      | 38<br>597<br>296<br>226<br>378<br>272 | 32<br>353<br>212<br>140<br>193<br>178 | 6<br>244<br>84<br>79<br>146<br>94 | 221<br>221<br>231<br>180<br>180  |   |                       | = | -6<br>23<br>8<br>-     | 13<br>48<br>31<br>18<br>45<br>16 |
| 196<br>164   | 82<br>88  | 233<br>963                            | 175<br>657                            | 50<br>86                          | 80<br>209<br>130                 | 8 <u>00</u> -                           |                       | 69<br>59                                | 22<br>65               | 128<br>250                       |
| 368<br>  | 56<br>164<br>118<br>314                                   | 323<br>352<br>418<br>592<br>154       | 277<br>288<br>253<br>433<br>131       | 46<br>56<br>133<br>89<br>23       | 616<br>624<br>720<br>720<br>540. | = |                       | 41<br>10<br>—<br>—                      | 16<br>-14<br>-30       | 78<br>39<br>109<br>170<br>116    |
| =  | 423<br>225  | 508<br>440                            | 474<br>160                            | 34<br>268                         | 112                              | _                                       | =                     | =                                       | 32                     | 130<br>56                        |
| 聖  | 189   | 266<br>202                            | 160<br>42                             | 106                               | 126                              | _                                       | _                     |   | d trowers              | 25<br>7                          |
| 10   | 220<br>170  | 198<br>223<br>276<br>264              | 76<br>84<br>207<br>92                 | 10<br>69<br>65<br>88              | 903<br>                          | 711                                     |                       | E strict                                | _<br>2<br>4            | 22<br>13<br>18<br>34             |
| - 18   | 84  | 443                                   | 263                                   | 116                               | 168                              | 18                                      | -                     | -                                       | 2                      | 9                                |
| 240<br>—   | 340<br>534<br>316   | 118<br>506<br>270<br>254              | 56<br>247<br>262<br>134               | 62<br>245<br>8<br>116             | 198<br>198<br>28<br>28<br>29     |   |                       | =                                       | 3<br>24<br>2<br>4      | 71<br>80<br>60<br>42             |

(a) See Note 11. Column (3) 2, Column (4) —, Column (5) 2. (b) See Note 11. ,, 54, ,, 24, ,, — (c) See Note 11. ,, 2, ,, — ,, 2.

(continued)

(82537)

| Housing Authority  | Temporar  | ry Housing                      | Ho                                     | using under Licence—Permanent Housing |                                       |                               |                                 |  |
|--|---|---------------------------------|--|---------------------------------------|---------------------------------------|-------------------------------|---------------------------------|--|
| (A)<br>(N)   | Ho  | uses                            |  | New Dwellings                         |                                       | Rebuil Destroye               | ding War<br>d Dwellings         |  |
| Name  Name   | Under<br>con-<br>struction<br>including<br>slabbing | Completed                       | Total<br>No. on<br>Licences<br>issued  | Under<br>con-<br>struction            | Com-<br>pleted                        | Under con-<br>struction       | Completed                       |  |
| (12)   | (13)  | (14)                            | (15)                                   | (16)                                  | (17)                                  | (18)                          | (19)                            |  |
| Middlesex—cont. BOROUGHS—cont. Tottenham Twickenham Wembley Willesden Wood Green           |   | 315<br>377<br>257<br>499<br>166 | 78<br>253<br>417<br>374<br>108         | 3<br>44<br>12<br>8<br>11              | 6<br>59<br>20<br>45<br>35             | 41<br>33<br>261<br>188<br>35  | 22<br>105<br>117<br>71<br>6     |  |
| URBAN DISTRICTS Enfield Feltham Friern Barnet (a) Harrow Hayes and Harlington              | 11<br>-<br>-<br>-                                   | 336<br>150<br>86<br>200<br>224  | 352<br>158<br>128<br>671<br>290        | 44<br>26<br>29<br>100<br>12           | 122<br>100<br>39<br>229<br>195        | 64<br>6<br>39<br>134<br>29    | 45<br>16<br>12<br>156<br>21     |  |
| Potters Bar Ruislip-Northwood Staines Sunbury-on-Thames Uxbridge Yiewsley and West Drayton | 18<br>28<br>—<br>—<br>—                             | 76<br>101<br>227<br>—<br>110    | 264<br>748<br>358<br>158<br>366<br>128 | 27<br>76<br>62<br>25<br>25<br>31      | 201<br>495<br>262<br>102<br>308<br>92 | 88<br>11<br>5<br>21<br>1      | 20<br>70<br>22<br>11<br>13<br>2 |  |
| Essex (Part of) COUNTY BOROUGHS East Ham West Ham  | 118   | 816<br><b>550</b>               | 174<br>106                             | - 9                                   | 881 2<br>183 7                        | 129                           | 23<br>45                        |  |
| BOROUGHS Barking Chingford Dagenham Ilford Leyton  | —<br>—<br>—<br>—<br>67                              | 285<br>120<br>200<br>299<br>351 | 142<br>219<br>185<br>1,036<br>54       | 6<br>5<br>15<br>55<br>2               | 17<br>4<br>45<br>169                  | 118<br>163<br>45<br>530<br>36 | 37<br>39<br>236                 |  |
| Walthamstow<br>Wanstead and Woodford   | 52  | 483                             | 216<br>454                             | <b>3</b><br>91                        | 10<br>145                             | 94<br>154                     | 77<br>51                        |  |
| URBAN DISTRICTS Chigwell Waltham Holy Cross  | ——————————————————————————————————————              | 200<br>-50                      | 200<br>60                              | 28<br>12                              | 110<br>43                             | 31                            | 27<br>2                         |  |
| Herts (Part of) URBAN DISTRICTS Barnet Bushey (b) Cheshunt East Barnet                     |   | 100<br>50<br>135<br>50          | 146<br>106<br>167<br>223               | 16<br>11<br>25<br>24                  | 94<br>93<br>124<br>42                 | 17<br>-<br>2<br>92            | 19<br>2<br>6<br>46              |  |
| RURAL DISTRICT<br>Elstree  | _   | 100                             | 70                                     | 17                                    | 49                                    | 08                            | 3                               |  |
| Kent (Part of) BOROUGHS Beckenham Bexley Bromley (c) Erith                                 | 9   | 165<br>—<br>325<br>241          | 526<br>746<br>296<br>385               | 66<br>43<br>42<br>73                  | 128<br>101<br>76<br>71                | 178<br>281<br>111<br>120      | 109<br>227<br>43<br>72          |  |

B 2

| Housing Authorities and Housing Associations—Permanent Housing |   |                                       |                                    |                                  |                                  |                                   |   |   |  |                                      |
|--|---|---------------------------------------|------------------------------------|----------------------------------|----------------------------------|-----------------------------------|---|---|--|--------------------------------------|
| Sit  | tes   | cardilauG                             | Nen                                |                                  | Hous                             | es and Flat                       | s                                       |   |  | Est.                                 |
| Possession obtained  | Developed or under  |                                       | New Dwellin<br>Aluminium           |                                  | Alı                              | ıminium He                        | ouses                                   | Rebuildi<br>Destroyed                   | Pop.<br>Mid-<br>1939<br>in   |                                      |
| develop-<br>ment or<br>house<br>erection<br>not yet            | develop-<br>ment<br>house<br>erection<br>not yet<br>begun | No. on tenders approved               | No.<br>under<br>con-<br>struction  | Com-<br>pleted                   | No.<br>on<br>tenders<br>approved | No.<br>under<br>con-<br>struction | Completed                               | No.<br>under<br>con-<br>struction       | Com-<br>pleted   | 000's                                |
| begun (1)  | (2)   | (3)                                   | (4)                                | (5)                              | (6)                              | (7)                               | (8)                                     | (9)                                     | (10)   | (11)                                 |
| 230  | 364<br>40<br>574<br>138                                   | 222<br>370<br>486                     | 44<br>161<br>380<br>—              | 170<br>199<br>102<br>—           |                                  | 8-1                               | ======================================= | -<br>1<br>-<br>4                        | 18<br>3<br>12  | 63<br>25<br>50<br>26                 |
| 1,535  | 352   | 784                                   | 564                                | 170                              | 336                              | 1                                 | -                                       | 7                                       | 38   | 244                                  |
|  | 15<br>189<br>38<br>272                                    | 133<br>140<br>349<br>397<br>115       | 123<br>140<br>188<br>196<br>64     | 10<br><br>74<br>78<br>16         | \$50<br>                         |                                   |   | not milita                              | 5<br>-<br>4<br>2   | 41<br>31<br>63<br>40<br>40           |
| 128  | 98<br>37<br>39  | 571<br>258<br>294<br>45<br>62         | 261<br>132<br>182<br>30<br>62      | 302<br>40<br>28<br>15            | 102                              |                                   |   | 8<br>-<br>-<br>-<br>7                   | 9 -  | 66<br>38<br>49<br>77<br>58           |
| 152<br>21<br>—<br>157<br>130                                   | 80<br>131<br>—<br>226<br>27                               | 149<br>188<br>281<br>500<br>501       | 97<br>159<br>211<br>286<br>339     | 17<br>27<br>58<br>202<br>114     | 818-<br>085-<br>-                | 8                                 |   | 6<br>2<br>18                            |  | 28<br>60<br>56<br>44<br>72           |
| 2000<br>Ac<br>8000   | 266   | 558                                   | 430                                | 106                              | 120<br>200<br>200<br>209<br>209  |                                   | _                                       | _                                       | brotze<br>medico   | 101                                  |
| 264<br>374<br>248<br>272<br>—<br>50                            | 36<br>74<br>50<br>—<br>72<br>—                            | 100<br>178<br>152<br>322<br>30<br>118 | 47<br>104<br>70<br>128<br>20<br>58 | 8<br>58<br>82<br>194<br>6<br>6   | 488                              | 52                                |   | RICES<br>RICES                          | CHECK CO.  | 8<br>23<br>15<br>19<br>3<br>8        |
| _  |   | 76                                    | 76                                 | -1 K                             | 00.7                             | -                                 | -                                       | ET)15                                   | IS OF IS   | 4                                    |
| 22<br>4<br>176<br>68   | 34<br>40<br><br>90  | 142<br>96<br>40<br>118<br>110         | 64<br>38<br>24<br>52<br>74         | 50<br>36<br>14<br>28<br>36       | 30<br>30<br>50                   |                                   |   | = | State (5) Share Sh | 17<br>15<br>11<br>19<br>9            |
| 72<br>90<br>65<br>84<br>44<br>102                              | 104<br>   | 72<br>62<br>68<br>128<br>72<br>126    | 18<br>24<br>33<br>72<br>38<br>93   | 42<br>38<br>35<br>46<br>30<br>16 | - 65<br>                         |                                   |   |   | ta ota<br>Si Corias<br>Sy Corian<br>Ry Corian<br>Rice (c)  | 8<br>12<br>12<br>12<br>12<br>9<br>26 |

(a) See Note 11. Column (3) 27, Column (4) 24, Column (5) 3.

(continued)

(82537)

| H                | Iousing Authority    | Tempora      | ry Housing | Housing under Licence—Permanent Housing |               |           |                                       |              |  |
|------------------|----------------------|--------------|------------|---|---------------|-----------|---------------------------------------|--------------|--|
|                  |                      | Но           | uses       |   | New I         | Dwellings | Rebuilding War<br>Destroyed Dwellings |              |  |
|                  | Rebuilding War       | poli muinim  | IA.        | G can                                   | Sen Dwell     |           |                                       |              |  |
|                  | Name                 | Under con-   |            | No. on                                  | Toriniani A   | poleogra  | opinio de                             | Daniel       |  |
|                  | No                   | struction    | Completed  | Licences<br>issued                      | Under<br>con- | Com-      | Under con-                            | Completed    |  |
|                  |                      | including    | no         | 1000                                    | struction     | pleted    | struction                             | a section of |  |
|                  |                      | struction as | Epycraga   | 002016                                  | 200 (2 Spr 2a | olivoriga | tog tog                               | 1787.308     |  |
| in l             | (12)                 | (13)         | (14)       | (15)                                    | (16)          | (17)      | (18)                                  | (19)         |  |
| Kent (Part       | of)—cont.            |              | 1          | 1                                       | 1             | 1         | 1 (10)                                | (13)         |  |
|                  | DISTRICTS            |              |            |   |               |           |                                       |              |  |
| Chisle           | hurst and Sidcup     | 75           | 200        | 425                                     | 15            | 94        | 185                                   | 97           |  |
| Crayfo<br>Orpin  |                      | -            | 100        | 195                                     | 17            | 50        | 36                                    | 82           |  |
| Penge            |                      | 61           | 258        | 329<br>34                               | 50            | 69        | 108                                   | 87           |  |
|                  |                      | 31           |            | 34                                      | 2012          | 024 5     | 17                                    | 12           |  |
| Surrey (Par      |                      |              |            |   |               |           | 900                                   |              |  |
|                  | Y BOROUGH            |              |            |   |               |           |                                       |              |  |
| Croyd            | on                   | 107          | 1,216      | 852                                     | 76            | 91        | 378                                   | 250          |  |
| BOROU            | CHS                  |              |            |   | 18 2461       | 808       | 88                                    |              |  |
| Barnes           |                      |              |            | 168                                     | 39            | 2         | 75                                    | 110          |  |
|                  | ngton and Wallington |              | 94         | 172                                     | 30            | 27        | 75<br>70                              | 46<br>42     |  |
| Epson            | and Ewell            |              | 204        | 401                                     | 87            | 137       | 87                                    | 76           |  |
| Kingst           | ton-upon-Thames      | -            | 202        | 64                                      | 27            | 5         | 7                                     | 20           |  |
| Malder           | n and Coombe         | _            | 197        | 268                                     | 19            | 34        | 121                                   | 90           |  |
| Mitcha           | am                   |              | 045        | 000                                     | 00 21         |           | 000                                   |              |  |
| Richm            |                      |              | 345<br>179 | 382                                     | 46            | _         | 209                                   | 96           |  |
| Surbit           |                      |              | 90         | 428                                     | 71            | 237       | 7 42                                  | 11<br>75     |  |
| Sutton           | and Cheam            | 11 1         | 115        | 429                                     | 56            | 88        | 120                                   | 126          |  |
| Wimbl            | ledon                | _            | 71         | 161                                     | 8             | 6         | 119                                   | 16           |  |
| HERAN            | DISTRICTS            |              |            | 291981                                  | HERRI         |           | 122                                   | 481          |  |
| Banste           |                      | 24           | 070        | 000                                     | 10            | 100       | -                                     | 428          |  |
| Carsha           |                      | 24           | 276<br>103 | 206<br>122                              | 18            | 126       | 21                                    | 35           |  |
|                  | on and Purley        |              | 105        | 526                                     | 165           | 191       | 70 91                                 | 44<br>61     |  |
| Esher            |                      | _            | 166        | 241                                     | 62            | 130       | 34                                    | 13           |  |
| Merton           | and Morden (a)       |              | _          | 194                                     | 4             | 15        | 76                                    | 99           |  |
|                  | SOUTHERN             |              |            |   |               |           |                                       |              |  |
| Berks            | BUUTHERN             |              |            |   | an i          |           |                                       |              |  |
|                  | Y BOROUGH            |              |            | 13.0                                    |               |           | 912                                   |              |  |
| Readir           | ng                   | _            | 200        | 116                                     | 5             | 111       |                                       |              |  |
| 8                | Section 1            |              | 7/9        |   | 08 81         |           | 20                                    |              |  |
| BOROUG           |                      |              |            | THE                                     | 1000011       | 10226     | 182 064                               |              |  |
| Abingo<br>Maider |                      |              | 100        | 59                                      | 14            | 40        | -                                     | -            |  |
| Newbu            |                      |              | 48         | 58<br><b>52</b>                         | 16<br>10      | 41 42     | 191 -                                 |              |  |
| New W            |                      |              | 175        | 72                                      | 37            | 34        |                                       | 089          |  |
| Wallin           |                      |              |            | 18                                      | 1             | 13        |                                       | NV.          |  |
| Wokin            | gham                 |              | 46         | 19                                      | 5             | 12        | _                                     |              |  |
| IJDDAN           | Diampian             |              |            |   |               |           |                                       |              |  |
|                  | DISTRICT             |              | 10         |   | 15 54         | 88 4      | 97                                    |              |  |
| Wanta            | ge                   |              | 40         | 4                                       | -             | 4         | 1 - 1                                 | -            |  |
| RURAL            | DISTRICTS            |              |            | Dr.                                     | 20            |           | EVE .                                 |              |  |
| Abingd           |                      |              | 40         | 134                                     | 13            | 110       |                                       |              |  |
| Bradfie          | eld                  | _            | 40         | 62                                      | 18            | 39        | 1                                     | _            |  |
| Cookha           |                      | -            | 30         | 45                                      | 6             | 33        | 08-                                   | 08-          |  |
| Eastha           | mpstead              | -            | -          | 67                                      | 17            | 50        |                                       | -50          |  |
| Faringe          | HOIL                 | _            | -          | 14                                      | 2             | 10        | 181-                                  | 1-           |  |
| Hunger           | rford                |              |            | 12                                      | 3             | 9         | 50 20 14                              | 83.1         |  |
| Newbu            |                      |              |            | 27                                      | 10            | 17        | 1 Car 2                               | 744-         |  |
| Walling          | gford                |              | 30         | 15                                      | 9             | 5         | 8                                     | 20.7         |  |
| Wanta            | ge                   |              |            | 20                                      | 7             | 12        | 91 -                                  | 172          |  |
| Windso           | or                   | _            | _          | 22                                      | 5             | 14        | 108-                                  | 00 1         |  |
| Woking           | gham                 | _            |            | 161                                     | 41            | 118       | -                                     | 8            |  |

B 3

| 1 | P | P | E | N | D | I | X | B |
|---|---|---|---|---|---|---|---|---|
|   |   |   |   |   |   |   |   |   |

| gadan  | of Campany  | Housing A                               | uthorities a                         | nd Housin                       | g Associatio   | ns—Perman                         | nent Housing | **********                            | A witare (                        |   |
|--|---|---|--------------------------------------|---------------------------------|--|-----------------------------------|--------------|---------------------------------------|-----------------------------------|---|
| ) Si   | tes   | appillan (I                             | milit - 1                            |                                 | Hous   | es and Flat                       | s            |                                       |                                   | Est.<br>Pop.                                      |
| Possession<br>obtained                                       | Developed or under  | except.                                 | New Dwellin<br>Aluminium             | gs<br>Houses                    | Alu  | ıminium He                        | ouses        | Rebuilding War<br>Destroyed Dwellings |                                   | Mid-<br>1939<br>in                                |
| develop-<br>ment or<br>house<br>erection<br>not yet<br>begun | develop-<br>ment<br>house<br>erection<br>not yet<br>begun | No.<br>on tenders<br>approved           | No.<br>under<br>con-<br>struction    | Com-<br>pleted                  | No.<br>on<br>tenders<br>approved   | No.<br>under<br>con-<br>struction | Completed    | No.<br>under<br>con-<br>struction     | Com-<br>pleted                    | 000's   |
| (1)  | (2)   | (3)                                     | (4)                                  | (5)                             | (6)  | (7)                               | (8)          | (9)                                   | (10)                              | (11)<br>24 34 34 34 34 34 34 34 34 34 34 34 34 34 |
| 700<br>—<br>—<br>—   | 174<br>192<br>495<br>500                                  | 512<br>48<br>420<br>702                 | 361<br>28<br>202<br>306              | 103<br>16<br>206<br>80          | 000<br>000<br>000<br>000   | 95<br>                            |              | grabie b                              |                                   | 15<br>3<br>34<br>53                               |
| 64<br>————————————————————————————————————                   | 10<br>98<br>161<br>154<br>26                              | 100<br>308<br>96<br>36<br>50            | 18<br>246<br>50<br>24<br>34          | 32<br>56<br>12<br>12<br>16      | 810,1<br>10,1<br>10,1  | 1407                              | ecoty        | attisW br                             | Alogarian and F                   | 5<br>8<br>10<br>4<br>3                            |
| 37   | 95<br>38<br>—   | 80<br>40<br>89                          | 34<br>25<br>50                       | 32<br>15<br>4                   | 202  |                                   |              | estraciT-r                            | est po-apa                        | 5<br>4<br>13                                      |
| 328<br>88<br>32<br>184<br>62                                 | 7<br>280<br>81<br>124                                     | 228<br>238<br>121<br>251<br>138         | 166<br>152<br>74<br>151<br>76        | 53<br>64<br>13<br>62<br>42      | - 90<br>  15   - |                                   |              |                                       | 9                                 | 33<br>27<br>8<br>33<br>13                         |
| 34<br>86<br>264  | 16<br>12<br>243   | 138<br>89<br><b>3</b> 44                | 79<br>54<br>198                      | 43<br>25<br>112                 | 108  |                                   | =            | Parker<br>orden (a)                   | bed<br>sdow_oed<br>x<br>contant N | 7<br>7<br>30                                      |
| 346  | 118<br>20<br>264  | 40<br>108<br>60<br>62<br>726            | 30<br>41<br>16<br>30<br>393          | 10<br>39<br>42<br>—<br>287      | 000  |                                   |              | HOUGH                                 | HTUO2                             | 3<br>6<br>10<br>3<br>70                           |
| 115<br>280   | 16<br>  | 30<br>42<br>261                         | 16<br>16<br>118                      | 14<br>26<br>103                 | 30   | -                                 |              | <u>-</u>                              | 6                                 | 3<br>3<br>34                                      |
| 58<br>174<br>—   | 46<br>4<br>102  | 56<br>78<br>26<br>50                    | 54<br>54<br>26<br>38                 | 2<br>24<br>—<br>12              | 25<br>—<br>—   |                                   |              | HCIS                                  | 3<br>12<br>—                      | 13<br>6<br>6<br>4                                 |
| 56<br>50<br>2<br>118<br>40                                   | 30<br>  | 24<br>104<br>10<br>22<br>64             | 19<br>37<br>8<br>12<br>22            | 1<br>59<br>2<br>10<br>22        | -30  |                                   |              | 10                                    |                                   | 8<br>7<br>7<br>16<br>8                            |
| 19<br>161<br>60<br>6   | 2<br>16<br>50<br>—  | 74<br>239<br>188<br>116<br>n (3) 2 Colo | 60<br>122<br>108<br>33<br>1mn (4) —, | 8<br>90<br>52<br>64<br>Column ( | 5) 2. (4   | c) See Note                       |              | (3) 2, Colum                          | <br><br>an (4) —, Co              | 5<br>8<br>17<br>19<br>olumn (5) 2.                |

(a) See Note 11. Column (3) 2 Column (4) —, Column (5) 2. (c) See Note. 11. Column (3) 2, Column (4) —, (6) See Note. 11. , 28, , 17, , 11. (d) See Note 11 , 40, , 12,

| Housing Authority  |                  | Tempora   | ry Housing                | Но                                    | ousing under              | Licence—F                   | ermanent H                               | lousing               |
|--|------------------|---|---------------------------|---------------------------------------|---------------------------|-----------------------------|--|-----------------------|
| 30G  | 10               | Но Но   | uses                      |                                       | New I                     | Owellings                   | Rebuilding War<br>Destroyed Dwellings    |                       |
| Sent Sent Sent Sent Sent Sent Sent Sent                              |                  | Under<br>con-<br>struction<br>including<br>slabbing | Completed                 | Total<br>No. on<br>Licences<br>issued | Under con-struction       | Com-<br>pleted              | Under con-<br>struction                  | Completed             |
| (12)   | 2                | (13)  | (14)                      | (15)                                  | (16)                      | (17)                        | (18)                                     | (19)                  |
| Buckingham   |                  |   |                           |                                       |                           |                             |  |                       |
| BOROUGHS Aylesbury Buckingham High Wycombe Slough                    | _                |   | 147<br>15<br>50<br>400    | 82<br>11<br>100<br>124                | 32<br>7<br>21<br>17       | 43<br>1<br>79<br>102        |  | <u>-</u>              |
| URBAN DISTRICTS Beaconsfield Bletchley Chesham Eton (a) Linslade     |                  |   | -<br>35<br>12<br>-        | 66<br>18<br>48<br>11<br>19            | 12<br>8<br>17<br>3<br>7   | 54<br>2<br>31<br>7<br>9     |  |                       |
| Marlow<br>Newport Pagnell<br>Wolverton                               |                  |   | 90                        | 31<br>6<br>32                         | 5<br>5<br>2               | 25<br>1<br>29               | =  | 1                     |
| RURAL DISTRICTS Amersham Aylesbury Buckingham Eton Newport Pagnell   |                  |   | 90<br>                    | 207<br>53<br>20<br>136<br>112         | 58<br>10<br>9<br>38<br>44 | 133<br>40<br>10<br>57<br>27 | 3 - 2 -                                  | 3<br>_<br>_<br>6<br>_ |
| Wing (b) Winslow Wycombe (c)   | American Control | == 8  | _<br>                     | 27<br>32<br>108                       | 8<br>5<br>37              | 12<br>27<br>69              | =  | 6 —<br>6 —<br>6 7 2 — |
| Dorset BOROUGHS Blandford Forum Bridport Dorchester Lyme Regis Poole |                  |   | 24<br>—<br>—<br>10<br>200 | 5<br>23<br>25<br>11<br>317            | 2<br>8<br>10<br>4<br>31   | 3<br>13<br>9<br>6<br>218    | -<br>1<br>-<br>3                         | -<br>-<br>1<br>20     |
| Shaftesbury Wareham Weymouth and Melc Regis                          | ombe             | 46  | 10<br>154‡                | 17<br>12<br>188                       | 5<br>6<br>21              | 12<br>1<br>93               | <u>-</u>                                 | 3 26                  |
| URBAN DISTRICTS Portland Sherborne Swanage Wimborne Minster          |                  |   | 40<br>40<br>—             | 17<br>4<br>63<br>9                    | 4<br>1<br>8<br>4          | 4<br>1<br>36<br>5           | 5 - 3 -                                  | 4 1 1 -               |
| RURAL DISTRICTS Beaminster Blandford Bridport Dorchester Shaftesbury |                  |   | - 84<br>- 84<br>- 89      | 19<br>27<br>49<br>53<br>12            | 6<br>9<br>25<br>13<br>8   | 13<br>15<br>21<br>30<br>2   |  | -<br>-<br>1           |
| Sherborne<br>Sturminster<br>Wareham and Purber<br>Wimborne and Cranh | ck (d)           |   |                           | 11<br>21<br>76<br>143                 | 4<br>6<br>14<br>15        | 2<br>13<br>62<br>110        | $\begin{bmatrix} -1 \\ -3 \end{bmatrix}$ | -<br>-<br>3           |

| AP | PI | IN | DI | X | B |
|----|----|----|----|---|---|
|----|----|----|----|---|---|

| padantii k   | Housing Authorities and Housing Associations—Permanent Housing |                                       |                                     |                                    |                                  |                                   |                   |                                   |  |                                  |
|--|--|---------------------------------------|-------------------------------------|------------------------------------|----------------------------------|-----------------------------------|-------------------|-----------------------------------|--|----------------------------------|
| Sit  | es   | ier Dwellis                           |                                     |                                    | House                            | es and Flats                      |                   |                                   |  | Est.<br>Pop.                     |
| Possession<br>obtained                                       | Developed<br>or under  |                                       | New Dwellin<br>Aluminium            |                                    | Alt                              | ıminium H                         | ouses             | Rebuild<br>Destroyed              | ing War<br>Dwellings   | Mid-<br>1939<br>in               |
| develop-<br>ment or<br>house<br>erection<br>not yet<br>begun | develop-<br>ment<br>house<br>erection<br>not yet<br>begun      | No.<br>on tenders<br>approved         | No.<br>under<br>con-<br>struction   | Com-<br>pleted                     | No.<br>on<br>tenders<br>approved | No.<br>under<br>con-<br>struction | Completed         | No.<br>under<br>con-<br>struction | Com-<br>pleted   | 000's                            |
| (1)  | (2)  | (3)                                   | (4)                                 | (5)                                | (6)                              | (7)                               | (8)               | (9)                               | (10)   | (11)                             |
| 100  | 790  | 107                                   | 701                                 | 311                                | _                                |                                   | -                 | edm                               | madas<br>ROUGHS<br>Viedenty<br>Vietes and<br>Vietes Work   | 96                               |
|  | 188<br>50<br>156   | 296<br>50<br>10<br>12                 | 186<br>40<br>10<br>4                | 72 10 8                            |                                  |                                   |                   | SIOTALI<br>                       | odes DI caconsfie detabley   | 16<br>3<br>7<br>2                |
|  | 30<br>88<br>162  | 16<br>12<br>54                        | 7<br>4<br>16                        | 9 8 38                             | =                                |                                   | =                 | =                                 | topins   | 3 3 5                            |
| 178<br>56<br>6<br>20<br>460                                  | 92<br>   | 96<br>218<br>124<br>108<br>236<br>192 | 52<br>124<br>76<br>64<br>125<br>140 | 44<br>24<br>6<br>30<br>47<br>33    |                                  |                                   |                   | er agr                            | not — lot<br>incl — lot<br>maxi— lot<br>yuu — ly<br>lots — bu  | 13<br>25<br>14<br>15<br>14<br>17 |
| 66<br>432<br>2,747   | 74<br>   | 663<br>2,165<br>1,041                 | 306<br>1,356<br>424                 | 275<br>744<br>296                  | 25<br>30                         |                                   | =                 | 12<br>23                          | 21<br>16   | 124<br>260<br>181                |
| 32<br>144<br>-<br>312  | 106<br>140<br>34<br>103<br>40                                  | 226<br>178<br>171<br>344<br>204       | 152<br>91<br>90<br>195<br>90        | 50<br>79<br>81<br>131<br>114       |                                  |                                   |                   | For—a                             | ——————————————————————————————————————   | 37<br>12<br>15<br>15<br>26       |
| <u>-</u><br>100  | 224<br>48<br>22<br>288   | 1,014<br>246<br>54<br>258             | 397<br>88<br>41<br>142              | 389<br>156<br>11<br>116            |                                  |                                   |                   | dleb/—cs                          | 4  | 48<br>18<br>6<br>24              |
| 72<br>—<br>—<br>—<br>—<br>155                                | 22<br>16<br>105<br>—<br>235<br>142                             | 146<br>227<br>395<br>76<br>219<br>72  | 87<br>135<br>206<br>41<br>83<br>48  | 27<br>86<br>168<br>18<br>136<br>16 |                                  |                                   |                   | - 2<br>2<br>2<br>                 | 4  | 8<br>33<br>22<br>8<br>27<br>6    |
| 120<br>52<br>58<br>102<br>74                                 | 70<br>44<br>46<br>86<br>57                                     | 184<br>140<br>40<br>98<br>79          | 92<br>88<br>36<br>60<br>78          | 48<br>48<br>—<br>26<br>—           |                                  |                                   | -                 |                                   | backers and backer | 21<br>15<br>15<br>18<br>17       |
| 88<br>239<br>98<br>(a) See Note                              | 56<br>90<br>120  | 158<br>198<br>46                      | 72<br>109<br>26                     | 52<br>71<br>20                     |                                  |                                   | ( <u>A</u> ) (for |                                   | ——————————————————————————————————————   | 15<br>38<br>16                   |
| (a) See Note<br>(b) See Note<br>(c) See Note<br>(d See Note  | 11   | n (3) 50, Col<br>2,<br>24,<br>16,     | ", 24,<br>", 8                      | , ,,                               | 2, (f)                           | See Note<br>See Note<br>See Note  | 11                | 148,<br>8,                        | mn (4) 20, C   | olumn (5), 12,<br>,, 8.          |

| Housing Authority   | Tempora   | ry Housing                        | Ho                                    | Housing under Licence—Permanent Housing |                                    |                                      |                    |  |  |
|---|---|-----------------------------------|---------------------------------------|---|------------------------------------|--------------------------------------|--------------------|--|--|
| 一连里   | ави Но  | uses                              |                                       | New Dwellings                           |                                    | Rebuilding War<br>Destroyed Dwelling |                    |  |  |
| Destroyed Dwellings War in Name Name No. Com- completed ander Dested            | Under<br>con-<br>struction<br>including<br>slabbing | Completed                         | Total<br>No. on<br>Licences<br>issued | Under con-struction                     | Com-<br>pleted                     | Under con-<br>struction              | Completed          |  |  |
| (12)  | (13)  | (14)                              | (15)                                  | (16)                                    | (17)                               | (18)                                 | (19)               |  |  |
| Oxford COUNTY BOROUGH Oxford BOROUGHS   | -   | 250                               | 93                                    | 19                                      | 74                                 | 01-                                  | 8-                 |  |  |
| Banbury (a) Chipping Norton Henley-upon-Thames Woodstock                        | =   | 30<br>34                          | 101<br>12<br>14                       | 46<br>9<br>1                            | 51<br>3<br>13                      | 184                                  | =                  |  |  |
| URBAN DISTRICTS Bicester  |   |                                   | 1                                     | 1                                       | 58                                 | - 1                                  | 43                 |  |  |
| Thame Witney  RURAL DISTRICTS   | =   | =                                 | 6 13                                  | 3 5                                     | 3<br>8<br>8                        | 256<br>5<br>40                       | =                  |  |  |
| Banbury Bullingdon Chipping Norton Henley (b) Ploughley Witney                  |   |                                   | 36<br>88<br>34<br>110<br>44<br>37     | 10<br>17<br>9<br>58<br>7<br>7           | 23<br>63<br>23<br>52<br>23<br>17   |                                      |                    |  |  |
| Southampton COUNTY BOROUGHS Bournemouth (c) Portsmouth Southampton              | —<br>193<br>596                                     | 276<br>1,207<br>1,150‡            | 535<br>691<br>824                     | 30<br>88<br>120                         | 268<br>125<br>129                  | 42<br>275<br>204                     | 111<br>146<br>340  |  |  |
| BOROUGHS Aldershot Andover (d) Basingstoke Christchurch (e) Eastleigh           |   | 119<br>50<br>50<br>100<br>100     | 81<br>34<br>63<br>217<br>63           | 29<br><br>13<br>12<br>16                | 51<br>34<br>44<br>154<br>28        | -<br>1<br>-<br>7                     | -<br>4<br>10<br>5  |  |  |
| Gosport (f) Lymington (g) Romsey Winchester                                     | =   | 600<br>100<br>20<br>50            | 279<br>176<br>18<br>42                | 7<br>27<br>3<br>6                       | 90<br>121<br>14<br>30              | 22<br>1<br>—                         | 136<br>1<br>—      |  |  |
| URBAN DISTRICTS Alton Fareham Farnborough Fleet Havant and Waterloo Petersfield | -<br>-<br>-<br>-<br>7<br>-                          | 45<br>100<br>100<br>—<br>143<br>— | 13<br>271<br>67<br>33<br>207<br>20    | 2<br>37<br>20<br>—<br>12<br>2           | 10<br>203<br>44<br>33<br>147<br>16 | - 6<br>2<br>- 11                     | 17<br>—<br>34<br>1 |  |  |
| RURAL DISTRICTS Alton Andover Basingstoke Droxford Hartley Wintney              | - 6<br>   | 50<br>26<br>—<br>—<br>29          | 59<br>54<br>68<br>71<br>45            | 10<br>14<br>16<br>19<br>6               | 43<br>35<br>51<br>34<br>31         | 8 1 1                                | $\frac{-3}{2}$     |  |  |
| Kingsclere and Whitchurch<br>New Forest<br>Petersfield                          | 10  | 100                               | 43<br>111<br>81                       | 16<br>8<br>11                           | 26<br>91<br>59                     | 6                                    | 4                  |  |  |

‡Southampton=2.

| Housing Authorities and Housing Associations—Permanent Housing |   |   |                                       |                                      |   |                                   |           |                                   |   |                                   |
|--|---|---|---------------------------------------|--------------------------------------|---|-----------------------------------|-----------|-----------------------------------|---|-----------------------------------|
| Si   | tes   | mailte o                                | Total                                 |                                      | Hous                                    | ses and Flat                      | s         |                                   |   | Est.                              |
| Possession obtained  | Developed<br>or under                                     |   | New Dwellin<br>Aluminium              |                                      | Alı                                     | ıminium H                         | ouses     | Rebuild<br>Destroyed              | ing War<br>Dwellings                            | Pop.<br>Mid-<br>1939<br>in        |
| ment or house exection not yet begun                           | develop-<br>ment<br>house<br>erection<br>not yet<br>begun | No.<br>on tenders<br>approved           | No.<br>under<br>con-<br>struction     | Com-<br>pleted                       | No.<br>on<br>tenders<br>approved        | No.<br>under<br>con-<br>struction | Completed | No.<br>under<br>con-<br>struction | Com-<br>pleted                                  | 000's                             |
| (1)  | (2)   | (3)                                     | (4)                                   | (5)                                  | (6)                                     | (7)                               | (8)       | (9)                               | (10)  | (11)                              |
| 18<br>186<br>122   | 40<br>16<br>134   | 128<br>50<br>254                        | 78<br>40<br>106                       | 42<br>10<br>134                      | 115                                     |                                   |           | HOUGH                             | <u>-</u><br>4                                   | 19<br>20<br>34                    |
| 44   | =   | 106<br>58                               | 40<br>34                              | 26<br>24                             | 34                                      |                                   | =         | bames<br>—<br>ICTS                | Straign Signal                                  | 20<br>18                          |
| =  | 256<br>5<br>40  | 84<br>68<br>30                          | 52<br>26<br>10                        | 22<br>42<br>20                       |   |                                   | =         | Eron                              | 8 2 -   | 16<br>11<br>6                     |
| 100  | 1   | 84                                      | 46                                    | 32                                   | tomers                                  | galatina                          | -         |                                   | 5   | 16                                |
|  | 6<br>16<br>-<br>80<br>18                                  | 34<br>129<br>39<br>90<br>32             | 16<br>55<br>26<br>42<br>14            | 18<br>15<br>12<br>30<br>10           | 2007<br>2007<br>2007                    |                                   |           | 2000<br>- 2000<br>- 2000          | Zoola VIII                                      | 5<br>15<br>2<br>5<br>4            |
| -<br>670<br>78<br>34<br>118                                    | 114<br>—<br>26<br>—<br>19<br>18                           | 26<br>10<br>77<br>82<br>82<br>124<br>84 | 16<br>4<br>33<br>43<br>22<br>60<br>14 | 2<br>6<br>19<br>33<br>50<br>64<br>42 |   |                                   |           |                                   |   | 4<br>2<br>4<br>19<br>8<br>7<br>13 |
| 606<br>77<br>—   | 47<br>2<br><br>66<br>                                     | 34<br>106<br>38<br>26<br>8              | 32<br>36<br>22<br>—<br>6              | 2<br>64<br>2<br>26<br>2              | 40                                      |                                   |           |                                   | ort (f) ing | 5<br>35<br>3<br>8<br>2            |
| 22<br>14<br>48   | 268<br>—<br>—   | 124<br>10<br>70                         | 68<br>10<br>60                        | 56<br>10                             | 100 100 100 100 100 100 100 100 100 100 |                                   |           | ocheta                            | $\frac{4}{3}$                                   | 22<br>4<br>4                      |
| 32<br>20<br>—<br>18<br>132                                     | 6<br>30<br>-<br>8<br>99                                   | 42<br>78<br>6<br>54<br>146              | 26<br>56<br>36<br>54                  | 12<br>12<br>-<br>18<br>32            | 8 -                                     | 0                                 |           | <u> </u>                          | Tell 1  | 7<br>18<br>6<br>13<br>19          |
| 130<br>58<br>70<br>6<br>22                                     | 10 = 34   | 164<br>64<br>159<br>68<br>12            | 61<br>16<br>96<br>46                  | 63<br>38<br>63<br>12<br>12           | GE                                      | 0                                 |           |                                   |   | 15<br>5<br>24<br>13<br>17         |

(a) See Note 11. Column (3) 2, Column (4) 2, Column (5) —.

| Housing Authority  | Temporar  | ry Housing                    | Ho                                    | using under                      | Licence—Pe                                 | ermanent Ho           | ousing                     |
|--|---|-------------------------------|---------------------------------------|----------------------------------|--|-----------------------|----------------------------|
|  | Hot   | uses                          |                                       | New 1                            | Owellings                                  |                       | ding War<br>d Dwellings    |
| Name   | Under<br>con-<br>struction<br>including<br>slabbing | Completed                     | Total<br>No. on<br>Licences<br>issued | Under con-<br>struction          | Com-<br>pleted                             | Under con-struction   | Completed                  |
| (12)   | (13)  | (14)                          | (15)                                  | (16)                             | (17)                                       | (18)                  | (19)                       |
| Southampton—cont. RURAL DISTRICTS—cont. Ringwood and Fordingbridge Romsey and Stockbridge Winchester | en =  | 50<br>150                     | 92<br>115<br>94                       | 11<br>5<br>16                    | 80<br>87<br>71                             | 1 4 1                 | -<br>15<br>6               |
| Wight, Isle of BOROUGHS Newport Ryde   | =   | 50                            | 42<br>52                              | 10<br>7                          | 24<br>43                                   | 4 1                   | 4                          |
| URBAN DISTRICTS Cowes Sandown-Shanklin Ventnor   | _1  | 99                            | 55<br>58<br>27                        | 5<br>7<br>13                     | 18<br>24<br>8                              | 7 4 1                 | 8<br>23<br>1               |
| RURAL DISTRICT The Isle of Wight   | _   |                               | 48                                    | 13                               | 34   |                       | N1                         |
| SOUTH-WESTERN Cornwall BOROUGHS Bodmin Falmouth Fowey Helston Launceston Liskeard                    |   | -<br>-<br>10<br>-             | 16<br>22<br>5<br>3<br>2               | 4<br>11<br>2<br>3<br>1           | 7<br>4<br>2<br>-                           |                       | 7                          |
| Lostwithiel Penryn Penzance (a) St. Ives Saltash Truro   |   | 10<br>-<br>50<br>-<br>40<br>- | 11<br>29<br>35<br>56<br>48            | 5<br>12<br>7<br>1<br>1           | 2<br>-<br>6<br>19<br>31<br>46              | 6 1                   | -<br>-<br>2<br>-<br>1<br>1 |
| URBAN DISTRICTS Bude Stratton Camborne-Redruth Looe Newquay Padstow                                  |   | 100 20                        | 10<br>22<br>1<br>34<br>1              |                                  | 10<br>5<br>1<br>27                         |                       |                            |
| St. Austell<br>St. Just<br>Torpoint  |   | 50 50                         | 29<br>2<br>36                         | 7 1 2                            | $-\frac{18}{2}$                            | $\frac{4}{20}$        | <del>-</del> 8             |
| RURAL DISTRICTS Camelford Kerrier Launceston Liskeard St. Austell  *St. Germans Stratton Truro       |   |                               | 4<br>45<br>7<br>5<br>22<br>13<br>5    | 16<br>4<br>2<br>6<br>3<br>2<br>2 | —<br>19<br>3<br>1<br>4<br>4<br>4<br>3<br>3 | -<br>3<br>-<br>2<br>- | <u>1</u>                   |
| Wadebridge<br>West Penwith   | 14  | 26                            | 28<br>10<br>29                        | $\frac{2}{6}$                    | 26<br>10<br>23                             | =                     | Ξ                          |

| Housing Authorities and Housing Associations—Permanent Housing |   |                                 |                                   |                                |   |   |           |                                       |  |                              |
|--|---|---------------------------------|-----------------------------------|--------------------------------|---|---|-----------|---------------------------------------|--|------------------------------|
| Sit  | es  | anillawii w                     |                                   |                                | House                                   | s and Flats                             |           |                                       |  | Est.<br>Pop.                 |
| Possession obtained  | Developed<br>or under                                     |                                 | New Dwellin<br>Aluminium          |                                | Alu                                     | minium H                                | ouses     | Rebuild<br>Destroyed                  | ing War<br>Dwellings   | Mid-<br>1939<br>in           |
| develop-<br>inent or<br>house<br>erection<br>not yet<br>begun  | develop-<br>ment<br>house<br>erection<br>not yet<br>begun | No.<br>on tenders<br>approved   | No.<br>under<br>con-<br>struction | Com-<br>pleted                 | No.<br>on<br>tenders<br>approved        | No.<br>under<br>con-<br>struction       | Completed | No.<br>under<br>con-<br>struction     | Com-<br>pleted   | 000's                        |
| (1)  | (2)   | (3)                             | (4)                               | (5)                            | (6)                                     | (7)                                     | (8)       | (9)                                   | (10)   | (11)                         |
| 128  | 1,324<br>1,300  | 545<br>2,592                    | 221<br>975                        | 316<br>1,064                   | 48 38                                   | 22<br>2                                 | dage dage | <u>-</u>                              | 21<br>101  | 70<br>221                    |
|  | 247<br>40<br>14<br>—                                      | 182<br>60<br>41<br>26<br>46     | 68<br>30<br>16<br>14<br>46        | 98<br>12<br>9<br>2             |   |   |           | = 18<br>= 18<br>= 181                 |  | 15<br>9<br>6<br>3<br>3       |
| 42<br>50<br>170  | 28<br>24<br>153<br>—<br>12                                | 8<br>40<br>46<br>248<br>100     | 8<br>23<br>42<br>190<br>46        | 17<br>                         |   |   |           |                                       | 4<br>4   | 4<br>3<br>10<br>45<br>5      |
| 84<br>24<br>—  | 62<br><br>52  | 16<br>26<br>28<br>70<br>42      | 16<br>3<br>24<br>24<br>24<br>24   | 23<br>4<br>6<br>18             |   | =                                       |           | SEST <u>O</u> RE W                    | THE STATE OF THE S | 2<br>2<br>8<br>2<br>3        |
| 40<br>5<br>  | 56<br>40<br>100<br>—<br>6                                 | 16<br>42<br>18<br>22<br>38      | 42<br>18<br>3<br>27               | 16<br>-<br>7<br>3              |   |   |           |                                       |  | 4<br>6<br>15<br>1<br>8       |
| 84<br>12<br>—<br>—   | 170<br>57   | 30<br>12<br>130<br>45<br>34     | 18<br>8<br>36<br>20<br>34         | 10<br>                         |   |   |           |                                       |  | 3<br>2<br>15<br>5<br>4       |
| 73<br>2<br>56<br>—<br>98<br>71                                 | -<br>-<br>108<br>-<br>8                                   | 78<br>43<br>6<br>82<br>52<br>70 | 31<br>35<br>6<br>41<br>10<br>24   | 35<br>8<br>-<br>41<br>36<br>28 |   |   |           | = = = 1                               | States   | 23<br>2<br>3<br>9<br>6<br>10 |
| 6<br>36<br>—<br>45   | 44 4 - 2  | 74<br>98<br>38<br>8<br>34       | 34<br>42<br>23<br>-<br>18         | 26<br>50<br>5<br>-             |   | ======================================= | =         | = = = = = = = = = = = = = = = = = = = |  | 10<br>19<br>5<br>2<br>9      |
| -<br>14<br>197<br>62   | 49<br>10<br>33<br>—<br>30                                 | 22<br>36<br>70<br>55<br>26      | 22<br>-<br>50<br>22<br>10         | 30<br>18<br>31<br>12           | = |   |           |                                       |  | 6<br>7<br>10<br>22<br>12     |
| 226  | -   | 170<br>70                       | 40 20                             | 86 32                          | -                                       | -                                       | =         |                                       | 6  | 30 30                        |

| Housing Authority  | Tempora   | ry Housing                           | H                                     | ousing unde                | er Licence—I                 | Permanent I             | Housing                  |
|--|---|--------------------------------------|---------------------------------------|----------------------------|------------------------------|-------------------------|--------------------------|
| - 122 - 1<br>- 94 - 1  | Но  | uses                                 |                                       | New                        | Dwellings                    | Rebox                   | ding War<br>ed Dwellings |
| Name  -1300  Datalq  -1300  Company  Co | Under<br>con-<br>struction<br>including<br>slabbing | Completed                            | Total<br>No. on<br>Licences<br>issued | Under con-struction        | Com-<br>pleted               | Under con-<br>struction | Completed                |
| (12)   | (13)  | (14)                                 | (15)                                  | (16)                       | (17)                         | (18)                    | (19)                     |
| Devon COUNTY BOROUGHS Exeter Plymouth  | 38  | 372<br>2,250                         | 184<br>570                            | 88                         | 60                           | 62 346                  | 62<br>130                |
| BOROUGHS Barnstaple Bideford Dartmouth Great Torrington Honiton  |   | 50<br>50<br>50<br>—                  | 24<br>53<br>4<br>1<br>8               | 13<br>6<br>1<br>1          | 11<br>20<br>2<br>-<br>8      | -<br>-<br>1<br>-        | -                        |
| Okehampton South Molton Tiverton Torquay Totnes  |   | 25<br>-50<br>240<br>-                | 2<br>14<br>10<br>204<br>25            | 2<br>2<br>12<br>9          | 10<br>10<br>151<br>10        |                         |                          |
| URBAN DISTRICTS Ashburton Axminster Brixham Buckfastleigh Budleigh Salterton   |   | 11<br>29<br>—                        | 13<br>31<br>44<br>7<br>9              | 5<br>17<br>3<br>2          | 7<br>7<br>36<br>5            |                         | <u>-</u><br>1            |
| Crediton Dawlish Exmouth Holsworthy Ilfracombe   |   | _<br>_<br>_<br>_<br>_<br>_<br>_<br>_ | 12<br>15<br>22<br>3<br>19             | $-\frac{3}{1}$             | 4<br>8<br>15<br>2<br>14      | 4                       | -<br>-<br>3<br>-         |
| Kingsbridge<br>Lynton<br>Newton Abbot<br>Northam<br>Ottery St. Mary  |   |                                      | 6<br>29<br>32<br>16                   | 2<br>-<br>8<br>4<br>1      | 1<br>-21<br>21<br>21<br>15   | 1 -                     | <u>2</u><br>             |
| Paignton Salcombe Seaton Sidmouth Tavistock Teignmouth   |   | 18<br>-<br>-<br>100                  | 75<br>2<br>17<br>32<br>7<br>25        | 1<br>3<br>3<br>3<br>3<br>3 | 60<br>1<br>9<br>29<br>2<br>8 |                         | 5 1                      |
| RURAL DISTRICTS Axminster Barnstaple Bideford Broadwoodwidger Crediton   |   |                                      | 27<br>63<br>14<br>5<br>14             | 10<br>6<br>4<br>1<br>-8    | 17<br>56<br>9<br>4<br>6      |                         |                          |
| Holsworthy Honiton Kingsbridge Newton Abbot Okehampton   |   | 30                                   | 3<br>11<br>10<br>73<br>11             | 2<br>1<br>1<br>6<br>4      | 1<br>6<br>8<br>67<br>6       |                         |                          |
| Plympton St. Mary<br>St. Thomas  | =   | =                                    | 141<br>112                            | 3 28                       | 97<br>81                     | 8 2                     | 32                       |

| Housing Authorities and Housing Associations—Permanent Housing |   |  |                                   |                                   |   |  |           |                                       |  |                               |
|--|---|--|-----------------------------------|-----------------------------------|---|--|-----------|---------------------------------------|--|-------------------------------|
| Si   | tes   |  | mar I                             |                                   | Hous  | ses and Flat                           | s         |                                       |  | Est.<br>Pop.                  |
| Possession obtained  | Developed or under  | New Dwellings<br>except Aluminium Houses |                                   |                                   | Alı   | ıminium He                             | ouses     | Rebuilding War<br>Destroyed Dwellings |  | Mid-<br>1939<br>in            |
| develop-<br>ment or<br>house<br>erection<br>not yet<br>begun   | develop-<br>ment<br>house<br>erection<br>not yet<br>begun | No.<br>on tenders<br>approved            | No.<br>under<br>con-<br>struction | Çom-<br>pleted                    | No.<br>on<br>tenders<br>approved                                    | No.<br>under<br>con-<br>struction      | Completed | No.<br>under<br>con-<br>struction     | Com-<br>pleted   | 000's                         |
| (1)  | (2)   | (3)                                      | (4)                               | (5)                               | (6)   | (7)                                    | (8)       | (9)                                   | (10)   | (11)                          |
| 42<br>28<br>245<br>22<br>30                                    |   | 68<br>36<br>76<br>20<br>58               | 8<br>20<br>28<br>12<br>12         | 48<br>2<br>42<br>2<br>36          | 次(元)<br>(元)<br>(元)<br>(元)<br>(元)<br>(元)<br>(元)<br>(元)<br>(元)<br>(元) | 1111                                   |           | 211000x                               | VIV. HO)   | 9<br>14<br>19<br>7<br>12      |
| 176<br>188   | 2,462<br>52   | 3,162<br>454                             | 1,111<br>219                      | 1,216<br>129                      | 148<br>300  |  | _         | 13                                    | 224<br>—   | 419<br>57                     |
|  | 134<br>244  | 360<br>62                                | 224<br>42                         | 108<br>14                         | 100   | Ξ                                      | =         | _1                                    | <u>11</u>  | 53<br>4                       |
| 215<br>304<br>8<br>96  | 56<br>19<br>25<br>—<br>333                                | 56<br>200<br>348<br>168<br>18<br>72      | 42<br>102<br>93<br>70<br>4<br>51  | 14<br>88<br>253<br>98<br>14<br>19 | 37  |  |           | E TOLS                                | =<br>-<br>1  | 5<br>9<br>16<br>15<br>3<br>14 |
| 78<br>49<br>99<br>—<br>38                                      | 74<br>4<br>70<br>62                                       | 166<br>61<br>198<br>63<br>139            | 76<br>61<br>152<br>14<br>48       | 56<br><br>14<br>9<br>91           | 71<br>60  |  |           |                                       | Carlos Carlos Carlos Valencias Carlos | 5<br>12<br>15<br>19<br>24     |
| 202<br>60<br>12<br>60<br>431                                   | 2<br><br>56<br>4<br>10                                    | 100<br>32<br>94<br>16<br>321             | 78<br>16<br>34<br>6<br>116        | 4<br>54<br>6<br>151               | 30  |  |           |                                       | Finds Total of Total  | 11<br>7<br>15<br>7<br>30      |
| 536<br>85<br>94<br>—<br>172                                    | 4<br>-<br>28<br>4<br>-                                    | 92<br>32<br>170<br>88<br>84              | 54<br>9<br>76<br>43<br>28         | 38<br>23<br>76<br>45<br>12        |   |  |           |                                       | ed conso   | 22<br>6<br>20<br>9<br>17      |
|  | 453   | 703                                      | 471                               | 94                                |   |  |           | 10                                    | 94   | 69                            |
| 150<br>33<br>180<br>—<br>32                                    | 383<br>22<br>40<br>266                                    | 444<br>42<br>52<br>446<br>72             | 213<br>26<br>50<br>124<br>46      | 207<br>16<br>2<br>260<br>26       | * 47<br>59<br>-<br>84<br>-  | 15<br>                                 |           |                                       | villions<br>Bosto<br>set The<br>dda Lova   | 19<br>4<br>4<br>28<br>5       |
| 577<br>160   | 46<br>144   | 254<br>109                               | 214<br>14                         | 36<br>55                          |   | —————————————————————————————————————— |           |                                       | 52<br>17   | 33 20                         |

(a) See Note 11. Column (3) 6, Column (4) 4, Column (5) —.
(b) See Note 11. ", 63, ", —, ", 16, ", 11.
(c) See Note 11. ", 27, ", 16, ", 11.

| Housing Authority  | Tempora                                    | ry Housing              | Housing under Licence—Permanent Housing |                         |                                |  |                  |  |
|--|--|-------------------------|---|-------------------------|--------------------------------|--|------------------|--|
|  | Но   | uses                    |   | New I                   | Owellings                      | Rebuil   | ding War         |  |
| Name  POSS PRODUCTIONS  POSS PRODUCTION  POSS | Under con-<br>struction including slabbing | Completed               | Total<br>No. on<br>Licences<br>issued   | Under con-struction     | Com-<br>pleted                 | Under con-<br>struction  | Completed        |  |
| (12)   | (13)                                       | (14)                    | (15)                                    | (16)                    | (17)                           | (18)   | (19)             |  |
| Devon—cont.  RURAL DISTRICTS—cont.  South Molton Tavistock Tiverton Torrington Totnes  |  | 30                      | 13<br>18<br>18<br>6<br>46               | 4<br>9<br>4<br>4<br>7   | 9<br>9<br>14<br>2<br>30        | ===  |                  |  |
| Gloucester COUNTY BOROUGHS Bristol Gloucester  | 624  | 2,376                   | 833 29                                  | 41<br>13                | 77<br>5                        | 333  | 349              |  |
| BOROUGHS Cheltenham Tewkesbury (a)   |  | 291<br>15               | 127<br>4                                | 24                      | 92                             | 227  | -1<br>-1         |  |
| URBAN DISTRICTS Charlton Kings Cirencester Kingswood Mangotsfield Nailsworth Stroud  |  | 23<br>50<br>—<br>40     | 9<br>44<br>46<br>98<br>10<br>19         | 14<br>                  | 9<br>30<br>43<br>83<br>6<br>17 | 87_<br>80_<br>80_<br>80_<br>80_<br>80_   | -<br>3<br>3<br>- |  |
| RURAL DISTRICTS Cheltenham Cirencester Dursley East Dean Gloucester (b)  |  | 43 40 -                 | 36<br>22<br>23<br>8<br>51               | -<br>8<br>18<br>5<br>10 | 36<br>10<br>5<br>1<br>37       | 15<br>14<br>12<br>12<br>10<br>10<br>10<br>10<br>10<br>10<br>10<br>10<br>10<br>10<br>10<br>10<br>10 | -<br>-<br>-<br>2 |  |
| Lydney Newent North Cotswold Northleach Sodbury (c)  | 17<br>-<br>80                              |                         | 16<br>20<br>46<br>19<br>159             | 5<br>4<br>11<br>7<br>13 | 10<br>14<br>29<br>5<br>78      | 9  | 50               |  |
| Stroud<br>Tetbury<br>Thornbury<br>Warmley<br>West Dean   | 34   | 50<br>-<br>13           | 63<br>9<br>18<br>65<br>13               | 13<br>-7<br>9<br>5      | 47<br>6<br>10<br>56<br>7       | 67—<br>194-11  | $\frac{2}{1}$    |  |
| Somerset COUNTY BOROUGH Bath   | 52   | 548                     | 320                                     | 20                      | 70                             | 130  | 86               |  |
| BOROUGHS Bridgwater Chard Glastonbury Taunton Wells  |  | <br>30<br><br>225<br>25 | 43<br>22<br>17<br>10<br>4               | 4<br>2<br>4<br>2<br>2   | 39<br>15<br>13<br>7            | 81   | THINING THE      |  |
| Weston-super-Mare<br>Yeovil  | 16   | 184<br>150              | 157<br>66                               | 8 4                     | 48<br><b>53</b>                | 67   | 32<br>6          |  |

| A  | P | P | F | N | n | T | X   | B   |
|----|---|---|---|---|---|---|-----|-----|
| FR |   |   |   |   |   |   | ~ 3 | 2.5 |

| Housing Authorities and Housing Associations—Permanent Housing |   |                                     |                                   |                                 |                                  |   |           |                                       |   |                                |
|--|---|-------------------------------------|-----------------------------------|---------------------------------|----------------------------------|---|-----------|---------------------------------------|---|--------------------------------|
| Si   | tes   | gaillege                            | C wast                            |                                 | Hous                             | ses and Flat                            | s         |                                       |   | Est.                           |
| Possession obtained  | Developed or under  |                                     | New Dwellin                       |                                 | Alı                              | uminium H                               | ouses     |                                       | ing War<br>Dwellings                            | Pop.<br>Mid-<br>1939<br>in     |
| develop-<br>ment or<br>house<br>erection<br>not yet<br>begun   | develop-<br>ment<br>house<br>erection<br>not yet<br>begun | No.<br>on tenders<br>approved       | No.<br>under<br>con-<br>struction | Com-<br>pleted                  | No.<br>on<br>tenders<br>approved | No.<br>under<br>con-<br>struction       | Completed | No.<br>under<br>con-<br>struction     | Com-<br>pleted                                  | 000's                          |
| (1)  | (2)   | (3)                                 | (4)                               | (5)                             | (6)                              | (7)                                     | (8)       | (9)                                   | (10)  | (11)                           |
|  | 38<br><br>56<br>24  | 120<br>102<br>70<br>37<br>46        | 5<br>43<br>31<br>12<br>38         | 115<br>9<br>21<br>25            |                                  |   |           | .CTS—on                               | 2 18  | 8<br>8<br>3<br>10<br>2         |
|  | 122<br>70<br>—<br>122                                     | 132<br>82<br>84<br>56<br>50         | 92<br>20<br>10<br>1<br>10         | 36<br>62<br>48<br>39<br>40      | 8228                             | 100                                     |           | <u>=</u>                              | OROB Y  | 6<br>6<br>11<br>4<br>4         |
| $\frac{26}{10}$  | 22<br>94  | 38<br>26<br>98                      | 23<br>20<br>42                    | 15<br>-<br>44                   | 癌                                |   |           | _                                     | amot<br>ozatas<br>a — oso                       | 5<br>2<br>7                    |
| 10<br>41<br>180<br>71<br>46                                    | 76<br>228<br>16<br>28<br>78                               | 220<br>215<br>112<br>68<br>56       | 106<br>117<br>58<br>22<br>30      | 84<br>98<br>38<br>42<br>16      | 89                               |   |           | crs_                                  | RTREIGH<br>agni Mings<br>blow<br>Lines<br>Minov | 24<br>18<br>16<br>11<br>17     |
| 24<br>38<br>112<br>119   | 8<br>106<br>144<br>18                                     | 38<br>46<br>60<br>180<br>53         | 16<br>46<br>38<br>79<br>32        | 4<br>22<br>97<br>15             | 16                               |   |           | = = = = = = = = = = = = = = = = = = = | DISTR<br>Distriction<br>Distriction             | 4<br>8<br>12<br>20<br>10       |
| 16<br>10<br>85<br>41<br>125<br>162                             | 30<br>38<br>34<br>—<br>—<br>—<br>—<br>154                 | 62<br>76<br>102<br>30<br>138<br>138 | 35<br>36<br>29<br>22<br>40<br>28  | 13<br>40<br>37<br>8<br>74<br>88 | 238                              | ======================================= |           |                                       | esti (a)  | 17<br>7<br>9<br>12<br>16<br>17 |
| 1 第  |   | 300                                 | 81<br>3                           | 63                              | 03                               |   |           |                                       | 77100   | Istor                          |
| 51<br>110<br>192   | 59<br>149<br>114<br>2<br>4                                | 64<br>70<br>86<br>20<br>24          | 42<br>36<br>74<br>8<br>16         | 22<br>30<br>12<br>12<br>4       | 46                               | 34                                      |           | ————————————————————————————————————— | De E  | 5<br>11<br>7<br>2<br>5         |
| T  | 329<br>13<br>86   | 244<br>568<br>14                    | 22<br>178<br>8                    | 74<br>226<br>6                  | 08                               | =                                       |           | -                                     | - <u>-</u>                                      | 29<br>60<br>2                  |
| 146<br>-56<br>800  | 28<br>42<br>48<br>—<br>78                                 | 20<br>106<br>96<br>44<br>72         | 20<br>58<br>66<br>14<br>35        | 48<br>30<br>30<br>21            | 44                               |   |           |                                       | - 00<br>- 00<br>00                              | 5<br>5<br>13<br>6<br>4         |

| Housing Authority  | Tempora                                    | ry Housing                           | Ho  | ousing under Licence—Permanent Housing   |   |                          |   |  |
|--|--|--------------------------------------|---|--|---|--------------------------|---|--|
| Dat.<br>Pop  | Но   | uses                                 |   | New I  | Owellings   | Rebuil Destroye          | ding War                                |  |
| Name  Dotals  Bottom  Bottom | Under con-<br>struction including slabbing | Completed                            | Total<br>No. on<br>Licences<br>issued   | Under con-<br>struction  | Com-<br>pleted  | Under construction       | Completed                               |  |
| (12)   | (13)                                       | (14)                                 | (15)  | (16)   | (17)  | (18)                     | (19)                                    |  |
| Somerset—cont. URBAN DISTRICTS Burnham-on-Sea Clevedon Crewkerne Frome Ilminster   |  |                                      | 60<br>32<br>4<br>32<br>9  | 9<br>4<br>3<br>14  | 47<br>24<br>1<br>15<br>8  |                          | 1                                       |  |
| Keynsham<br>Minehead<br>Norton Radstock<br>Portishead<br>Shepton Mallet  |  | 20 - 20 - 20 -                       | 35<br>9<br>25<br>2<br>5   | 10<br>2<br>14<br>-<br>4  | 24<br>6<br>11<br>2<br>1   | 01_<br>                  | EE                                      |  |
| Street<br>Watchet<br>Wellington  | =  | 10                                   | 10<br>4<br>4  | 6  | 4 4 4   | =                        |   |  |
| RURAL DISTRICTS Axbridge Bathavon Bridgwater Chard Clutton  Dulverton Frome Langport Long Ashton Shepton Mallet  Taunton Wellington Wells Williton Wincanton Yeovil  | 40   | 30<br><br><br><br><br><br><br><br>40 | 59<br>79<br>38<br>20<br>20<br>4<br>32<br>1<br>166<br>17<br>14<br>13<br>31<br>31<br>17<br>46 | 7<br>5<br>4<br>4<br>3<br>2<br>8<br>-<br>33<br>5<br>-<br>4<br>5<br>7<br>2<br>10 | 47<br>69<br>31<br>12<br>16<br>1<br>20<br>-<br>130<br>11<br>13<br>11<br>25<br>20<br>13<br>36 |                          | 5                                       |  |
| Wilts.   | 1 2  |                                      | 1 2   | 96<br>36<br>24**   | 11k<br>94<br>42-  |                          |   |  |
| BOROUGHS Calne Chippenham Devizes Malmesbury Marlborough   |  |                                      | 16<br>26<br>49<br>2<br>6  | 6<br>4<br>19<br>1<br>3   | 10<br>19<br>28<br>1<br>2  | 0t_<br>87_               | 00°                                     |  |
| Salisbury (New Sarum)<br>Swindon<br>Wilton   | = =  | 100<br>200<br>10                     | 51<br>93<br>4   | 11<br>2<br>1   | 31<br>42<br>2   | 1<br>19<br>—             | 1<br>23<br>—                            |  |
| URBAN DISTRICTS Bradford-on-Avon Melksham Trowbridge Warminster Westbury   | 16<br>—<br>—                               | 14<br>10<br>57<br>—                  | 14<br>18<br>27<br>9<br>13   | 1<br>2<br>11<br>4<br>5   | 7<br>9<br>14<br>2<br>7  | 102<br>102<br>148<br>148 | = |  |

| Housing Authorities and Housing Associations—Permanent Housing |   |                                    |                                   |                           |                                  |                                   |               |                                   |   |                             |  |
|--|---|------------------------------------|-----------------------------------|---------------------------|----------------------------------|-----------------------------------|---------------|-----------------------------------|---|-----------------------------|--|
| Sit  | es  | apallant.                          |                                   |                           | House                            | s and Flats                       |               |                                   |   | Est.<br>Pop.                |  |
| Possession obtained  | Developed<br>or under                                     | except                             | New Dwellin<br>Aluminium          | ngs<br>Houses             | Alu                              | minium H                          | ouses         | Rebuildi<br>Destroyed             | ing War<br>Dwellings  | Mid-<br>1939<br>in          |  |
| develop-<br>ment or<br>house<br>erection<br>not yet<br>begun   | develop-<br>ment<br>house<br>erection<br>not yet<br>begun | No. on tenders approved            | No.<br>under<br>con-<br>struction | Com-<br>pleted            | No.<br>on<br>tenders<br>approved | No.<br>under<br>con-<br>struction | Completed (8) | No.<br>under<br>con-<br>struction | Completed (10)  | 000's                       |  |
| (1)  | (2)   | (3)                                | (4)                               | (5)                       | (6)                              | (7)                               | (8)           | (9)                               | (10)  |                             |  |
| 92<br>90<br>172<br>321<br>80                                   | 20<br>8<br>26<br>2  | 72<br>30<br>28<br>112<br>44        | 35<br>26<br>24<br>46              | 25<br>4<br>4<br>66<br>38  | 09                               |                                   |               | ETS                               | errane s<br>e-a-mant<br>e-a-mant<br>e-a-mant<br>e-a-mant<br>e-a-mant<br>e-a-mant<br>e-a-mant<br>e-a-mant<br>e-a-mant<br>e-a-mant<br>e-a-mant<br>e-a-mant<br>e-a-mant<br>e-a-mant<br>e-a-mant<br>e-a-mant<br>e-a-mant<br>e-a-mant<br>e-a-mant<br>e-a-mant<br>e-a-mant<br>e-a-mant<br>e-a-mant<br>e-a-mant<br>e-a-mant<br>e-a-mant<br>e-a-mant<br>e-a-mant<br>e-a-mant<br>e-a-mant<br>e-a-mant<br>e-a-mant<br>e-a-mant<br>e-a-mant<br>e-a-a-mant<br>e-a-mant<br>e-a-mant<br>e-a-mant<br>e-a-mant<br>e-a-mant<br>e-a-mant<br>e-a-mant<br>e-a-mant<br>e-a-mant<br>e-a-mant<br>e-a-mant<br>e-a-mant<br>e-a-mant<br>e-a-a-mant<br>e-a-mant<br>e-a-mant<br>e-a-mant<br>e-a-mant<br>e-a-mant<br>e-a-mant<br>e-a-mant<br>e-a-mant<br>e-a-mant<br>e-a-mant<br>e-a-mant<br>e-a-mant<br>e-a-mant<br>e-a-a-mant<br>e-a-mant<br>e-a-mant<br>e-a-mant<br>e-a-mant<br>e-a-mant<br>e-a-mant<br>e-a-mant<br>e-a-mant<br>e-a-mant<br>e-a-mant<br>e-a-mant<br>e-a-mant<br>e-a-mant<br>e-a-mant<br>e-a-mant<br>e-a-mant<br>e-a-mant<br>e-a-mant<br>e-a-mant<br>e-a-mant<br>e-a-mant<br>e-a-mant<br>e-a-mant<br>e-a-mant<br>e-a-mant<br>e-a-mant<br>e-a-mant<br>e-a-a-mant<br>e-a-mant<br>e-a-mant<br>e-a-mant<br>e-a-mant<br>e-a-mant<br>e-a-mant<br>e-a-a-mant<br>e-a-mant<br>e-a-mant<br>e-a-mant<br>e-a-mant<br>e-a-mant<br>e-a-mant<br>e-a-mant<br>e-a-mant<br>e-a-mant<br>e-a-mant<br>e-a-mant<br>e-a-mant<br>e-a-mant<br>e-a-a-mant<br>e-a-mant<br>e-a-mant<br>e-a-mant<br>e-a-mant<br>e-a-mant<br>e-a-mant<br>e-a-mant<br>e-a-mant<br>e-a-mant<br>e-a-mant<br>e-a-mant<br>e-a-mant<br>e-a-mant<br>e-a-mant<br>e-a-mant<br>e-a-mant<br>e-a-mant<br>e-a-mant<br>e-a-mant<br>e-a-mant<br>e-a-a-mant<br>e-a-mant<br>e-a-mant<br>e-a-mant<br>e-a-mant<br>e-a-mant<br>e-a-mant<br>e-a-mant<br>e-a-mant<br>e-a-mant<br>e-a-mant<br>e-a-mant<br>e-a-mant<br>e-a-mant<br>e-a-mant<br>e-a-mant<br>e-a-mant<br>e-a-mant<br>e-a-mant<br>e-a-mant<br>e-a-mant<br>e-a-mant<br>e-a-mant<br>e-a-mant<br>e-a-mant<br>e-a-mant<br>e-a-mant<br>e-a-mant<br>e-a-mant<br>e-a-mant<br>e-a-mant<br>e-a-mant<br>e-a-mant<br>e-a-mant<br>e-a-mant<br>e-a-mant<br>e-a-mant<br>e-a-mant<br>e-a-mant<br>e-a-mant<br>e-a-mant<br>e-a-mant<br>e-a-mant<br>e-a-mant<br>e-a-mant<br>e-a-mant<br>e-a-mant<br>e-a-mant<br>e-a-mant<br>e-a-mant<br>e-a-mant<br>e-a-mant<br>e-a-mant<br>e-a-mant<br>e-a-mant<br>e-a-mant<br>e-a-mant<br>e-a-mant<br>e-a-mant<br>e-a-mant<br>e-a-mant<br>e-a-mant<br>e-a-mant<br>e-a-mant<br>e-a-mant<br>e-a-mant<br>e-a-mant<br>e-a-mant<br>e-a-mant<br>e-a-mant<br>e-a-mant<br>e-a-mant<br>e-a-mant<br>e-a-mant<br>e-a-mant<br>e-a-mant<br>e-a-mant<br>e-a-mant<br>e-a-a-mant<br>e-a-mant<br>e-a-mant<br>e-a-mant<br>e-a-mant<br>e-a-mant<br>e-a-mant<br>e-a-mant<br>e-a-mant<br>e-a-mant<br>e-a-mant<br>e-a-mant<br>e-a-mant<br>e-a-mant<br>e-a-m | 17<br>8<br>21<br>11<br>12   |  |
| 156<br>64<br>60<br>58<br>232                                   | 10<br>4<br>—<br>90  | 152<br>30<br>49<br>58<br>56        | 104<br>18<br>39<br>36<br>28       | 38<br>12<br>10<br>8<br>28 | 0=                               |                                   |               |                                   | anam<br>di Amalate<br>sheam<br>sheam<br>da Tralle   | 17<br>8<br>9<br>10<br>14    |  |
| 6<br>52  |   | 56<br>100                          | 30 33                             | 20<br>45                  | 02                               |                                   |               | =                                 | tod<br>fortgo   | 16<br>12                    |  |
| =  |   | 70                                 | 67                                | 95                        | and the second                   | Ξ                                 |               | ICTS                              | INSTR<br>dge<br>evo <del>n</del><br>vater   | 2                           |  |
| 8<br>-<br>29<br>50   | 108<br>28<br>—  | 38<br>60<br>60<br>44               | 36<br>34<br>26<br>44              | 2<br>                     |                                  | <del></del>                       |               | _                                 | — no  | 2<br>10<br>2<br>2           |  |
| 27<br>29   | 4 14  | 17<br>40<br>26                     | 8 22                              | 5<br>40<br>4              |                                  |                                   |               | =                                 | Ashton On Malle ton estone  | 10<br>8<br>10               |  |
|  | =   | 64                                 | 64                                | 4                         | 0.2                              | 08                                | -             | _                                 | - matas   | 5                           |  |
| 78<br>   |   | 41<br>40<br>24<br>—                | 36<br>38<br>24<br>—               |                           |                                  |                                   |               | =                                 | Emoti   | 7<br>2<br>1<br>1<br>1       |  |
| 8<br>-<br>12<br>150  | 10<br>78<br>-<br>20<br>134                                | 50<br>10<br>104<br>24<br>88<br>116 | 22<br>10<br>63<br>20<br>73<br>95  | -<br>37<br>-<br>15<br>4   | 05<br>05<br>007<br>007<br>010    |                                   |               | Sarym)                            | es — es — corongh or one one or one o  | 7<br>4<br>6<br>3<br>5<br>11 |  |
| × = = =  | 102<br>102<br>64  | 158<br>100<br>116<br>24            | 101<br>100<br>66<br>16            | 5<br>-<br>22<br>-         | 141-<br>101-<br>105-<br>1-       | O T                               |               | -107                              | Market 1  | 13<br>9<br>9<br>4           |  |

| Housing Authority   | Temporar  | ry Housing | Housing under Licence—Permanent Housing |                            |                            |                         |             |
|---|---|------------|---|----------------------------|----------------------------|-------------------------|-------------|
| 127   | Ho  | uses       |   | New                        | Dwellings                  |                         | ding War    |
| Name  | Under<br>con-<br>struction<br>including<br>slabbing | Completed  | Total<br>No. on<br>Licences<br>issued   | Under<br>con-<br>struction | Com-<br>pleted             | Under con-<br>struction | Completed   |
| (12)  | (13)  | (14)       | (15)                                    | (16)                       | (17)                       | (18)                    | (19)        |
| Wilts.—cont. RURAL DISTRICTS Amesbury Bradford and Melksham Calne and Chippenham Cricklade and Wootton Basset | =   |            | 44<br>23<br>45<br>23                    | 15<br>6<br>9               | 28<br>13<br>29             |                         | - 3         |
| Devizes   | _   |            | 21                                      | 1 4                        | 22<br>15                   |                         |             |
| Highworth Malmesbury Marlborough and Ramsbury Mere and Tisbury Pewsey   |   |            | 32<br>18<br>23<br>23<br>24              | 5<br>2<br>11<br>5<br>7     | 27<br>14<br>10<br>15<br>15 |                         | =           |
| Salisbury and Wilton Warminster and Westbury  | = 1   | _          | 43 25                                   | 2 9                        | 41 14                      | _                       | 1001 —      |
| WALES Anglesey BOROUGH Beaumaris URBAN DISTRICTS  | 30  |            | 1                                       | 16<br>16 1                 | 40<br>88—                  |                         |             |
| Amlwch<br>Holyhead<br>Llangefni<br>Maeni Bridge   | =   | 62<br>50   | 7<br>2<br>5<br>—                        | 4 1 4                      | -3<br>-1<br>-              |                         | <u></u>     |
| RURAL DISTRICTS Aethwy Twrcelyn Valley  | =   |            | 6<br>5<br>12                            | 1<br>2<br>2                | 5<br>1<br>10               | 11 —                    |             |
| Brecknock BOROUGH Brecknock   | _   |            | 19                                      | 6                          | 9                          |                         |             |
| URGAN DISTRICTS Brynmawr Builth Wells Hay \$Llanwrtyd Wells   | 50  |            | 1<br>=<br>=                             | 1 =                        | 002                        | e:                      | =<br>=<br>= |
| RURAL DISTRICTS Brecknock §Builth Crickhowell Hay   |   |            | 7 12 2                                  | $-\frac{2}{4}$             | 2<br>-7<br>1               |                         |             |
| Vaynor and Penderyn<br>Ystradgynlais  | _   | 34<br>75   | 30                                      | 1 15                       | 15                         |                         |             |
| Caernaryon BOROUGHS Bangor  | _   | 60         | 6                                       |                            | 6                          |                         | - 1         |
| Caernarvon<br>Conway<br>Pwllheli  | =   | 24<br>40   | 23                                      | 15                         | 5 1                        | 三                       |             |

| Housing Authorities and Housing Associations—Permanent Housing |   |                               |                                   |                          |                                  |   |           |   |  |                        |
|--|---|-------------------------------|-----------------------------------|--------------------------|----------------------------------|---|-----------|---|--|------------------------|
| Sit  | es  | emaliawO v                    | rays .                            |                          | House                            | es and Flats                            |           |   |  | Est.<br>Pop.           |
| Possession obtained  | Developed<br>or under                                     | except                        | New Dwellin<br>Aluminium          | ngs<br>Houses            | Alu                              | minium He                               | ouses     | Rebuildi<br>Destroyed   |  | Mid-<br>1939<br>in     |
| develop-<br>ment or<br>house<br>erection<br>not yet<br>begun   | develop-<br>ment<br>house<br>erection<br>not yet<br>begun | No.<br>on tenders<br>approved | No.<br>under<br>con-<br>struction | Com-<br>pleted           | No.<br>on<br>tenders<br>approved | No.<br>under<br>con-<br>struction       | Completed | No.<br>under<br>con-<br>struction   | Com-<br>pleted   | 000's                  |
| (1)  | (2)   | (3)                           | (4)                               | (5)                      | (6)                              | (7)                                     | (8)       | (9)   | (10)   | (11)                   |
| 25<br>—<br>—<br>—  |   | 84<br>                        | 72<br>-<br>8<br>84<br>12          |                          | 08                               |   | English   | RICTS<br>PROMESTO<br>PROMESTO<br>Newton   |  | 4<br>1<br>1<br>15<br>3 |
| 20   | 86  | 50<br>32                      | 50<br>12                          | 95_<br>93_<br>132        |                                  | =                                       |           | mali bas  | hvortk<br>presbury<br>Horroga  | 4<br>34 4              |
| 44<br>106<br>52  | 118<br>—<br>—<br>32                                       | 48<br>38<br>12<br>32          | 20<br>26<br>12<br>11              | 20<br>12<br>—<br>8       | =                                |   |           | 1 Walton<br>200 Wicst   | vsevsbiug and solid property | 23<br>17<br>6<br>5     |
|  | =======================================                   | 34<br>38<br>22                | 34<br>34<br>10                    | 4=                       | =                                | .08                                     | =         | RICIS   | in the second  | 9<br>3<br>2            |
|  |   | 7 8                           | 7 8                               | 2 - 2                    | 28 _                             | _                                       | _         | =   | vice   | 1                      |
| -30<br>-8  | 16<br>—   | 20<br>40<br>12<br>14          | 20<br>20<br>6<br>8                | 12<br>—                  |                                  | ======================================= |           | 8=0184<br>= = = = = = = = = = = = = = = = = = =   | — 40<br>— 40<br>— 41<br>— 41   | 9<br>11<br>10<br>5     |
| =  |   | 126<br>32<br>32<br>236        | 88<br><br>32<br>118               | 38<br>32<br>—<br>106     |                                  | 08                                      | =         | -<br>-<br>-<br>-<br>-<br>-<br>-<br>-<br>-<br>-<br>-<br>-<br>-<br>-<br>-<br>-<br>-<br>-<br>- | 10 4 5 6 6 6 6 6 6 6 6 6 6 6 6 6 6 6 6 6 6   | 11<br>3<br>2<br>37     |
| 52   | 58<br><br><br>  | 100<br>75<br>54<br>30         | 78<br>16<br>54<br>14              | 22<br>38<br>—<br>16<br>— | . =                              |   |           | 2 = 10°   | 1817 II  | 7<br>6<br>5<br>2<br>1  |
| 124<br>138<br>30   | 40<br>-60<br>8  | 64<br>114<br>354<br>58        | 64<br>50<br>194<br>42             | 50<br>138<br>14          | 8 -                              | =                                       |           |   | Iso-sa   | 28<br>27<br>36<br>8    |
| 122<br>38<br>-<br>400  |   | 79<br>80<br>84<br>548         | 63<br>60<br>46<br>369             | 16                       | 08 —<br>28 —<br>14 —             |   |           |   | DUCHS ST.— ST.— ST.— ST.— ST.— ST.— ST.— ST.   | 21<br>8<br>3<br>26     |

| Housing Authority   | e galandik on s | Tempora  | ry Housing | Hou                                   | Housing under Licence—Permanent Housing |  |                         |           |  |  |
|---|-----------------|--|------------|---------------------------------------|---|--|-------------------------|-----------|--|--|
| 783<br>1771   |                 | Ho   | uses       |                                       | New 1                                   | Dwellings  |                         | ding War  |  |  |
| Name  | uses            | Under<br>.con-<br>struction<br>including<br>slabbing | Completed  | Total<br>No. on<br>Licences<br>issued | Under con-                              | Com-<br>pleted                                       | Under con-<br>struction | Completed |  |  |
| (12)  | (8)             | (13)   | (14)       | (15)                                  | (16)                                    | (17)   | (18)                    | (19)      |  |  |
| Caernarvon—cont. URBAN DISTRICTS Bethesda Bettws-y-Coed Criccieth Llandidno | 3               |  | 50         | 5<br>-<br>8<br>30                     | 1<br>6                                  | $\begin{array}{c} 2 \\ -1 \\ 27 \end{array}$         |                         |           |  |  |
| Llanfairfechan  |                 | _  | 3          | 3                                     | 3                                       | 101  | _                       | =         |  |  |
| Penmaenmawr<br>Portmadoc  |                 |  | 18 - 18    | 33 2                                  | 4                                       | 29<br>2  | =                       | _         |  |  |
| RURAL DISTRICTS<br>Gwyrfai  |                 |  | F          | 14                                    | 88                                      | 98   |                         |           |  |  |
| Lleyn<br>Nant Conway<br>Ogwen   |                 | =  |            | 32<br>16                              | 3<br>11                                 | 10<br>27<br>3  |                         |           |  |  |
| Cardigan  |                 |  | -          | -                                     |   | 49 1   | 18 -                    | M4_       |  |  |
| BOROUGHS Aberystwyth Cardigan Lampeter                                      |                 |  |            | 1<br>5<br>2                           | 2                                       | 1 1  |                         |           |  |  |
| URBAN DISTRICTS<br>Aberayron<br>New Quay                                    |                 |  |            | <u>-</u>                              | 18                                      | $\frac{1}{1}$  | -                       | <u> </u>  |  |  |
| RURAL DISTRICTS Aberayron Aberystwyth Teifiside Tregaron                    |                 |  |            | 2 4 8                                 | 1 4 6                                   | 1 1  |                         |           |  |  |
| Carmarthen BOROUGHS Carmarthen Kidwelly Llandovery Llanelly                 |                 | 150  |            | 6 2 3                                 | 3 2 3                                   | 3 -  | 15,1                    |           |  |  |
| URBAN DISTRICTS Ammanford Burry Port Cwmamman Llandilo Newcastle Emlyn      |                 | 99   |            | 4<br>3<br>1<br>-                      | 4<br>2<br>1<br>-2                       | 6 19<br>6 29<br>6 29<br>7 29<br>7 29<br>7 29<br>7 29 |                         |           |  |  |
| RURAL DISTRICTS Carmarthen Llandilo Llanelly Newcastle Emlyn                |                 | <br><br>61   | 39         | 15<br>1<br>23<br>4                    | 9 - 5 3                                 | 5<br>1<br>17<br>1                                    |                         | 28        |  |  |
| Denbigh BOROUGHS Colwyn Bay Denbigh Ruthin Wrexham                          |                 | 100  | 50         | 34<br>32<br>3<br>78                   | 4<br>12<br>3<br>30                      | 30<br>20<br>48                                       |                         | 81        |  |  |

| Housing Authorities and Housing Associations—Permanent Housing |   |                                     |                                   |                                  |                                  |   |            |  |  |                             |
|--|---|-------------------------------------|-----------------------------------|----------------------------------|----------------------------------|---|------------|--|--|-----------------------------|
| Si   | tes   | egoridose(t-s                       |                                   |                                  | Hous                             | ses and Flat                            | S          |  |  | Est.<br>Pop.                |
| Possession obtained  | Developed or under  | except                              | New Dwellin<br>Aluminium          | gs<br>Houses                     | Alı                              | ıminium H                               | ouses      | Rebuilding War<br>Destroyed Dwellings        |  | Mid-<br>1939<br>in          |
| develop-<br>ment or<br>house<br>erection<br>not yet<br>begun   | develop-<br>ment<br>house<br>erection<br>not yet<br>begun | No.<br>on tenders<br>approved       | No.<br>under<br>con-<br>struction | Com-<br>pleted                   | No.<br>on<br>tenders<br>approved | No.<br>under<br>con-<br>struction       | Completed  | No.<br>under<br>con-<br>struction            | Com-<br>pleted   | 000's                       |
| (1)  | (2)   | (3)                                 | (4)                               | (5)                              | (6)                              | (7)                                     | (8)        | (9)  | (10)   | (11)                        |
| 45<br>—  | 90  | 108<br>22<br>52                     | 92<br>22<br>50                    | 10 =                             | =                                | =                                       | * <u>-</u> | E PAR  | EVOR TO SERVICE TO SER | 7<br>3<br>3                 |
| 60<br>40<br>8<br>14<br>158                                     | 16<br>-<br>-<br>-<br>90                                   | 102<br>188<br>12<br>58<br>594       | 82<br>118<br>12<br>44<br>333      | 18<br>48<br>—<br>14<br>193       | 50                               | ======================================= |            | 23—91<br>——————————————————————————————————— | enti-orio con-cris   | 6<br>7<br>5<br>9<br>60      |
| 174  | 354   | 94                                  | 70                                | 24                               | _                                | _                                       |            | _ **   | leyin<br>ant-Consu<br>gwon   | 13                          |
| 101<br>186<br>170<br>—<br>223                                  | <br><br>42<br>137   | 69<br>154<br>54<br>54<br>132<br>166 | 53<br>72<br>26<br>—<br>56<br>82   | 16<br>60<br>28<br>54<br>76<br>46 |                                  |   |            | b = IR                                       | 21 G — AS  | 7<br>6<br>7<br>6<br>7<br>16 |
| 457<br>22<br>28  | 240<br>—<br>—<br>—<br>14                                  | 324<br>70<br>8<br>96                | 161<br>60<br><br>24               | 137<br>10<br>8<br>52             |                                  | ======================================= | =          | d  | RADIS RADIS RATION RATI | 28<br>20<br>4<br>7          |
| 914<br>50<br>1,431   | 1,767<br>99<br>112  | 1,968<br>636<br>1,166               | 1,146<br>412<br>776               | 722<br>182<br>346                | 40<br>130                        | 36                                      | <u>-</u>   | 38   | 32<br>130  | 226<br>61<br>161            |
| 368<br>—<br>134<br>1,582                                       | 26<br>86  | 212<br>10<br>196<br>294             | 58<br>4<br>94<br>222              | 134<br>                          |                                  | -                                       |            | 81.7541                                      | <u>-</u>   | 36<br>1<br>31<br>40         |
| 236<br>150<br>209<br>—<br>524                                  | 20<br>34<br>—   | 218<br>250<br>446<br>258<br>14      | 146<br>78<br>225<br>233<br>4      | 54<br>132<br>85<br>25            | 44<br>—<br>241<br>62<br>150      | 29<br>—<br>42<br>—                      |            | SIZE   | Interest of the second of the  | 43<br>11<br>32<br>36<br>9   |
| 300<br><br>180   | 128<br>24<br>—<br>166                                     | 182<br>134<br>104<br>50<br>90       | 172<br>56<br>60<br>44<br>50       | 10<br>78<br>44<br>               | 57<br>150                        | 57 —                                    |            |  | audity au | 25<br>22<br>33<br>24<br>16  |
| <u>-</u><br>38   | 8<br>36<br>20   | 190<br>126<br>252                   | 104<br>80<br>164                  | 80<br>42<br>88                   | 97                               | 49                                      |            |  | en investo   | 38<br>7<br>120              |

| Housing Authority  | Wisselfi ; | Tempora   | ry Housing                  | Housing under Licence—Permanent Housing |                            |                      |                                       |   |
|--|------------|---|-----------------------------|---|----------------------------|----------------------|---------------------------------------|---|
| 100  |            | Но  | uses                        |   | New Dwellings              |                      | Rebuilding War<br>Destroyed Dwellings |   |
| Name  Name  Out the property of the property o | beteign    | Under<br>con-<br>struction<br>including<br>slabbing | Completed                   | Total<br>No. on<br>Licences<br>issued   | Under<br>con-<br>struction | Com-<br>pleted       | Under con-<br>struction               | Completed                                       |
| (05) (12)  | (8)        | (13)  | (14)                        | (15)                                    | (16)                       | (17)                 | (18)                                  | (19)  |
| Denbigh—cont.* URBAN DISTRICTS   |            |   |                             |   |                            |                      |                                       |   |
| § Abergele<br>Llangollen<br>Llanrwst   |            | =   | -                           | 52<br>4                                 | 3                          | 49                   | 470<br>-341<br>-36                    | 8 <u>0</u><br>8 <u>0</u><br>8 <u>0</u>          |
| RURAL DISTRICTS Aled Ceiriog   |            | 61 <sub>2</sub>                                     | 201                         | 13                                      | 5                          | 8                    | 272                                   | 104<br>1267                                     |
| Hiraethog<br>Ruthin<br>Wrexham   |            | 93  | 164                         | 5<br>2<br>4<br>44                       | 3<br>3<br>14               | 2<br>2<br>1<br>14    | 88                                    | OLT -   |
| Flint  | -          | -   |                             | .20                                     | 44                         |                      |                                       | 66  |
| BOROUGH<br>Flint   |            | -   | 70                          | 28                                      | 3                          | 118                  |                                       | 18 2  |
| URBAN DISTRICTS Buckley  |            |   | -                           | 23                                      | 2                          | 20                   | 58                                    | 16  |
| Connahs Quay<br>Holywell<br>Mold   |            | =   | 50                          | 35<br>17<br>17                          | 6<br>10<br>1               | 29<br>4<br>16        | 8 _                                   |   |
| Prestatyn<br>Rhyl  |            | _   | 50                          | 74<br>98                                | _ N                        | 73<br>94             | -                                     | 4   |
| RURAL DISTRICTS Hawarden Holywell Overton St. Asaph  |            | =             |                             | 79<br>38<br>2<br>53                     | 35<br>7<br>1               | 42<br>31<br>1        | 6130                                  | 001   |
| Glamorgan<br>COUNTY BOROUGHS   |            |   | - 11                        | 53<br>68                                | 14                         | 38                   | 8 08                                  | 261   |
| Cardiff<br>Merthyr Tydfil<br>Swansea   | -          | 200<br>147  | 460<br>100<br>844           | 665<br>8<br>421                         | 238<br>2<br>60             | 165<br>6<br>56       | 157                                   | 105<br>—<br>191                                 |
| BOROUGHS<br>Barry  |            |   | 100                         | 65                                      | 18                         | 47                   | 98 24                                 | 98  |
| Cowbridge<br>Neath<br>Port Talbot  |            | 25  | 100 90                      | 27<br>13                                | 1<br>10                    | 3                    | 78                                    | 26  |
| URBAN DISTRICTS Aberdare Bridgend Caerphilly Gellegaer *Glyncorrwg   |            |   | 94<br>50<br>89<br>100<br>25 | 11<br>71<br>6<br>1                      | 4<br>36<br>5               | 1<br>35<br>1<br>1    | 86                                    | 350<br>78<br><del>6</del> 19<br><u>-</u><br>412 |
| Llwchwr<br>Maesteg   |            | =   | 50                          | 3 1                                     | 3                          | -1                   | 86                                    | 100 E   |
| Mountain Ash<br>Ogmore and Garw<br>Penarth   |            | 100   | 100 50                      | 2 - 23                                  | _<br>_<br>9                | $-\frac{\hat{2}}{7}$ |                                       | - 3   |
| Pontypridd<br>Porthcawl<br>Rhondda   | -          | _<br>   | 79 - 207                    | 28<br>33<br>20                          | 24 13                      | 2 20                 | <u>-</u>                              | <u>-</u>  |

| 2 100  | Housing Authorities and Housing Associations—Permanent Housing |                                |                                   |   |                                  |                                   |           |   |                                  | - 1                        |
|--|--|--------------------------------|-----------------------------------|---|----------------------------------|-----------------------------------|-----------|---|----------------------------------|----------------------------|
| Sit  | tes  | egaillant                      | TueW                              |   | Hous                             | es and Flat                       | S         |   |                                  | Est.<br>Pop.               |
| Possession obtained  | Developed or under   | except .                       | New Dwellin<br>Aluminium          | gs<br>Houses  | Aluminium Houses                 |                                   |           | Rebuilding War<br>Destroyed Dwellings   |                                  | Mid-<br>1939<br>in         |
| develop-<br>ment or<br>house<br>erection<br>not yet<br>begun | develop-<br>ment<br>house<br>erection<br>not yet<br>begun      | No.<br>on tenders<br>approved  | No.<br>under<br>con-<br>struction | Com-<br>pleted  | No.<br>on<br>tenders<br>approved | No.<br>under<br>con-<br>struction | Completed | No.<br>under<br>con-<br>struction       | Com-<br>pleted                   | 000°s                      |
| (1)  | (2)  | (3)                            | (4)                               | (5)   | (6)                              | (7)                               | (8)       | (9)                                     | (10)                             | (11)                       |
| 88<br>208<br>96<br>10<br>132                                 | 170<br>34<br>36<br>16<br>272                                   | 176<br>224<br>56<br>294<br>228 | 122<br>88<br>44<br>129<br>194     | 26<br>22<br>—<br>153<br>20  |                                  | 152                               |           | icrs<br>                                | ATE-1                            | 32<br>14<br>11<br>24<br>40 |
| 110  | 68   | 190<br>129                     | 81<br>74                          | 97<br>29  | 167                              | =                                 | _         | =                                       | - 3                              | 28<br>34                   |
|  | 1  |                                | \$ P                              |   | 764                              | 98                                |           |   | ans.m                            | DIW<br>DIW                 |
| 30<br>6<br>81<br>—<br>24                                     |  | 34<br>26<br>19<br>10<br>24     | 14<br>24<br>10<br>7<br>18         | $   \begin{array}{c}     20 \\     \hline     3 \\     \hline     \end{array} $ | 04=                              | =                                 |           | = 01                                    | HOU<br>HOU                       | 1<br>2<br>2<br>8<br>3      |
| $\frac{114}{50}$   | 6 =  | 94<br>62<br>18                 | 16<br>8<br>18                     | 14<br>24<br>—   | 80                               |                                   | =         | ======================================= | aty                              | 7<br>7<br>4<br>3           |
| 450  | 240  | 1,077                          | 529                               | 92  |                                  | =                                 | -         | = 5101                                  | L DISTR<br>arden<br>welf-<br>ton | 96                         |
| 136  | 6<br>60  | 74<br>68                       | 41<br>68                          | 33  | =                                | =                                 | =         | SHOUGHS                                 | adbu —                           | 8 5                        |
| 104<br>98<br>74  | 219<br>98<br>24  | 80<br>110<br>28<br>138<br>94   | 74<br>78<br>28<br>100<br>18       | 6<br>32<br>-<br>38<br>32  | 100<br>                          | 65                                |           |   | SeaJGEJGE                        | 18<br>28<br>8<br>28<br>10  |
| 82<br>356<br>78<br>518                                       | 78<br>—<br>86<br>—   | 10<br>48<br>216<br>196<br>50   | 40<br>156<br>132<br>10            | 2<br>42<br>64<br>40   | 100                              | 2 H                               |           | = | todisT                           | 3<br>4<br>11<br>30<br>13   |
| 212<br>—<br>596  | 109<br>80<br><br>56<br>22                                      | 80<br>348<br>52<br>114<br>79   | 76<br>234<br>36<br>88<br>58       | 78<br>16<br>26<br>21  | 50<br>100<br>—<br>—<br>—         |                                   |           |   | Social September 1988            | 12<br>40<br>9<br>15<br>21  |
|  |  | 34<br>70<br>242<br>12<br>56    | 6<br>42<br>178<br>12<br>36        | 28<br>-6<br>-7<br>8   | 202                              | 001                               |           | =<br>4<br>=                             |                                  | 8<br>9<br>12<br>6<br>5     |

(a) See Note 11. Column (3) 6, Column (4) —, Column (5) —.

|                             | Housing Authority   | stepott succ       | Tempora   | ry Housing                  | Ho                                    | Housing under Licence—Permanent Housing |   |                     |                |  |  |
|-----------------------------|---|--------------------|---|-----------------------------|---------------------------------------|---|---|---------------------|----------------|--|--|
| Bist.<br>Prop               |   |                    | Ho  | uses                        |                                       | New                                     | Dwellings                               |                     | ding War       |  |  |
|                             | Destroyed Dwelling Wat  men  men  Coro- con con structed structed | Completed          | Under<br>con-<br>struction<br>including<br>slabbing | Completed                   | Total<br>No. on<br>Licences<br>issued | Under con-<br>struction                 | Com-<br>pleted                          | Under con-struction | Completed      |  |  |
| (11)                        | (12)  | (8)                | (13)  | (14)                        | (15)                                  | (16)                                    | (17)                                    | (18)                | (19)           |  |  |
| RUR<br>Car<br>Cov<br>Gov    | ntrisant and Llantv   | vi <b>tFa</b> rdre | =   | 100 50                      | 112<br>12<br>40<br>27<br>14           | 5 3 - 4                                 | 88<br>6<br>40<br>26<br>4                | 1 1 - 2             | 17             |  |  |
|                             | nybont<br>ntardawe  | 100 440            | 53<br>20  | 51<br>50                    | 42<br>13                              | 16                                      | 23                                      |                     | <u> </u>       |  |  |
| Bal<br>Bar<br>Dol           | AN DISTRICTS<br>a<br>nmouth<br>gelly<br>stiniog                   |                    | =======================================             |                             | -<br>1<br>-                           | 01 T                                    | 1 2 1 1 2 2 1 2 2 2 2 2 2 2 2 2 2 2 2 2 | 01                  | 08-2-<br>1301- |  |  |
| Det<br>Dol<br>Ede           | AL DISTRICTS Idraeth gelly eyrnion llyn                           |                    |   |                             | 5<br>4<br>—<br>1                      | 5<br>2<br>—<br>1                        |   | 87 —<br>14 —        |                |  |  |
|                             | oth<br>NTY BOROUGH<br>vport                                       |                    | 34  | 716                         | 56                                    | 0117<br>14 3<br>14 24                   | 22                                      | . 21                | <u></u>        |  |  |
| Abe<br>Mor                  | OUGHS<br>ergavenny<br>nmouth                                      |                    | =   | 50<br>50                    | 10 4                                  | 5 2                                     | 5 2                                     | 4 -                 |                |  |  |
| Abe<br>Abe<br>Bed<br>Bed    | AN DISTRICTS ercarn ertillery was and Machen wellty enavon        |                    | 33<br>40<br>3                                       | 50<br>67<br>10<br>97<br>50  | 3<br>1<br>6<br>3<br>4                 | $-\frac{1}{5}$ $\frac{1}{2}$            | 2<br>1<br>1<br>1<br>8<br>1<br>08<br>2   | - 42                | 8              |  |  |
| Chej<br>Cwn<br>Ebb          | rleon<br>pstow (a)<br>nbran<br>w Vale<br>nyddislwyn               |                    |   | 30<br>50<br>100             | 4<br>6<br>49<br>4<br>6                | 2<br>1<br>25<br>4<br>6                  | 2<br>5<br>24<br>—                       |                     |                |  |  |
| Pont<br>Rhy<br>Risc         | legar   |                    | 26<br>-<br>-<br>8<br>-                              | 50<br>174<br>50<br>46<br>80 | 1<br>12<br>1<br>2<br>-                | 1<br>4<br>1<br>1<br>-<br>6              | 5<br>-<br>1<br>-<br>9                   |                     |                |  |  |
| Aber<br>Chep<br>Mage<br>Mon | L DISTRICTS rgavenny ostow or and St. Mellons mouth typool        | -                  |   | 50                          | 5<br>6<br>29<br>6<br>9                | 2<br>2<br>5<br>3                        | 3<br>4<br>8 22<br>3<br>9                | 121                 |                |  |  |

| P | EN | ID              | IX | R     |     | 1            |
|---|----|-----------------|----|-------|-----|--------------|
| _ |    | A Common of the |    | 22.00 | 100 | ACCUSED 1881 |

| Housing Authorities and Housing Associations—Permanent Housing |   |  |                                   |                    |                                  |   |           |                                       |  |                       |  |
|--|---|--|-----------------------------------|--------------------|----------------------------------|---|-----------|---------------------------------------|--|-----------------------|--|
| Sie  | tes   | and act w                                | Ne.                               |                    | House                            | s and Flats   |           |                                       |  | Est.<br>Pop.          |  |
| Possession<br>obtained   | Developed<br>or under                                     | New Dwellings<br>except Aluminium Houses |                                   |                    | Aluminium Houses                 |   |           | Rebuilding War<br>Destroyed Dwellings |  | Mid-<br>1939<br>in    |  |
| develop-<br>ment or<br>house<br>erection<br>not yet            | develop-<br>ment<br>house<br>erection<br>not yet<br>begun | No.<br>on tenders<br>approved            | No.<br>under<br>con-<br>struction | Com-<br>pleted     | No.<br>on<br>tenders<br>approved | No.<br>under<br>con-<br>struction   | Completed | No.<br>under<br>con-<br>struction     | Com-<br>pleted   | 000's                 |  |
| begun (1)  | (2)   | (3)                                      | (4)                               | (5)                | (6)                              | (7)   | (8)       | (9)                                   | (10)   | (11)                  |  |
| 34<br>46<br>28   |   | 32<br>40<br>18<br>92                     | 22<br>10<br>33                    |                    | 07 -                             | 080   |           | RICTS                                 | ner-cond<br>VL 10181<br>Value-<br>volvete<br>mer-<br>cond<br>nor-cond<br>ret   | 1<br>2<br>1<br>5      |  |
| 62   | -6  | 84                                       | 56                                | 6                  |                                  | - 53<br>- 20  | _         | =                                     | S <del>and</del> ya<br>990 <del>00</del> 000   | 2 5                   |  |
| 20<br>106<br>—<br>70   | 10  | 14<br>44<br>12<br>26                     | 10<br>14<br>4<br>18               | 20<br>8<br>8       | -                                |   | = /       | RICES                                 | IN THE STATE OF TH | 5<br>11<br>3<br>10    |  |
| 6<br>84<br>—   | 56<br>76<br>44  | 62<br>124<br>46                          | 34<br>95<br>46                    | 29                 |                                  |   | =         | 3                                     | ——————————————————————————————————————   | 7<br>12<br>4          |  |
| 24<br>   | 58  | 80<br>218<br>14<br>50                    | 28<br>116<br>14<br>34             | 22<br>102<br>—     |                                  | -34   |           | H_00                                  | ovis<br>— dis<br>— programmes  | 5<br>10<br>1<br>2     |  |
| 246<br>-6  | $\frac{4}{42}$  | 18<br>138<br>60<br>30                    | 4<br>82<br>48<br>22               | 6 50<br>8 2        | - 50<br>- 50<br>- 50<br>- 50     |   |           | = 138                                 | NUCHS  | 9<br>20<br>10<br>5    |  |
| $\frac{48}{50}$  |   | 8<br>30<br>10                            | 14<br>10                          | 8 -                |                                  | 38<br>40<br>40<br>40<br>40<br>40<br>40<br>40  |           | Rachen                                | womblery womey womey control   | 2 3 1                 |  |
|  |   | 2<br>8<br>-<br>8<br>18                   | 2<br>-<br>8<br>18                 | 649                | 8 - 100                          | 26  |           |                                       | placos ca<br>objects<br>average<br>tyensis are<br>typos  | 2<br>3<br>2<br>2<br>4 |  |
| 300  | 78<br>4   | 232 64                                   | 122<br>56                         | 106                | 42                               | Silve |           | ETOIS                                 | a legar  | 27 6                  |  |
| 54<br>   | 21<br>54<br>50  | 26<br>16<br>27<br>30                     | 14<br>12<br>9<br>20               | 12<br>-<br>18<br>- |                                  |   |           | amol <u>—</u> i                       | 1000 V 190   | 2. 2. 3. 5.           |  |

| Housing Authority   | Tempora   | ry Housing     | Но                                    | ousing unde         | r Licence—P                           | 'ermanent H                                  | lousing                                |
|---|---|----------------|---------------------------------------|---------------------|---------------------------------------|--|--|
|   | Но  | uses           |                                       | New Dwellings       |                                       | Rebui.<br>Destroye                           | lding War<br>ed Dwellings              |
| Name  Smoth State | Under<br>con-<br>struction<br>including<br>slabbing | Completed      | Total<br>No. on<br>Licences<br>issued | Under con-struction | Com-<br>pleted                        | Under con-<br>struction                      | Completed                              |
| (12)  | (13)  | (14)           | (15)                                  | (16)                | (17)                                  | (18)   | (19)                                   |
| Montgomery BOROUGHS §Llanfyllin Llanidloes Montgomery Welshpool URBAN DISTIRCTS   |   | 20<br>-<br>50  | 1 1 - 9                               | -<br>1<br>-<br>4    | 3                                     | 2 =  |  |
| Machynlleth<br>Newtown and Llanllwchaiarn   |   | _              | 1 2                                   | 1 1                 | 1                                     | =  |  |
| RURAL DISTRICTS Forden Llanfyllin Machynlleth Newtown and Llanidloes  |   |                | 7<br>6<br>2<br>4                      | 5<br>. 3<br>1<br>2  | 2<br>3<br>1<br>2                      |  | ************************************** |
| Pembroke BOROUGHS Haverfordwest Pembroke Tenby  |   | 50<br>73<br>50 | 21<br>5<br>7                          | 13<br>-<br>3        | 4 1 3                                 | 1  | 0 it 1                                 |
| URBAN DISTRICTS Fishguard and Goodwick Milford Haven Narberth Neyland   |   | 102            | 2<br>11<br>6<br>7                     | 1<br>7<br>2<br>4    | 1<br>4<br>4<br>3                      |  |  |
| RURAL DISTRICTS Cemaes Haverfordwest Narberth Pembroke  |   |                | 15<br>57<br>12<br>9                   | 13<br>18<br>10<br>5 | 2<br>36<br>1<br>3                     | 202  |  |
| Radnor URBAN DISTRICTS Knighton Llandrindod Wells Presteign   |   |                | 3<br>1<br>—                           | 2 1                 | 154<br>28<br>48<br>48<br>1 72<br>1 72 | 21 11 -                                      | 90<br>48<br>5<br>20<br>10              |
| RURAL DISTRICTS  §Colwyn  Knighton  New Radnor  Painscastle  Rhayader   |   | 21.0           | 1<br>2<br>7                           | 1<br>               |                                       | 24<br>4<br>50<br>                            | 42                                     |
| MIDLANDS Hereford BOROUGHS Hereford Leominster  |   | 100<br>20      | <b>76</b> 12                          | 24 4                | 48 8                                  | 900 1<br>900 1<br>910<br>910<br>910<br>173 1 | 101<br>101<br>100<br>100<br>100<br>100 |
| URBAN DISTRICTS *Bromyard Kington Ledbury Ross-on-Wye   | =   | Ξ              | 3<br>7<br>9<br>13                     | 2<br>3<br>2<br>5    | 1<br>6<br>7                           | 180  |  |

| A | P | P | F | P | ID | IX  | B   |  |
|---|---|---|---|---|----|-----|-----|--|
| - |   |   |   | - | L  | 144 | 100 |  |

| Housing Authorities and Housing Associations—Permanent Housing |   |  |  |                                       |                                  |                                   |           |                                       |  |                                     |
|--|---|--|--|---------------------------------------|----------------------------------|-----------------------------------|-----------|---------------------------------------|--|-------------------------------------|
| Sit  | es  | zgrilliows                                   | E wipito                               |                                       | House                            | es and Flat                       | s         |                                       |  | Est.<br>Pop.                        |
| Possession obtained  | Developed<br>or under                                     | except.                                      | New Dwellin<br>Aluminium               | gs<br>Houses                          | Aluminium Houses                 |                                   |           | Rebuilding War<br>Destroyed Dwellings |  | Mid-<br>1939<br>in                  |
| develop-<br>ment or<br>house<br>erection<br>not yet<br>begun   | develop-<br>ment<br>house<br>erection<br>not yet<br>begun | No. on tenders approved                      | No.<br>under<br>con-<br>struction      | Com-<br>pleted                        | No.<br>on<br>tenders<br>approved | No.<br>under<br>con-<br>struction | Completed | No.<br>under<br>con-<br>struction     | Com-<br>pleted   | 000's                               |
| (1)  | (2)   | (3)  | (4)                                    | (5)                                   | (6)                              | (7)                               | (8)       | (9)                                   | (10)   | (11)                                |
| 24<br>4<br>8<br>—  | 2   | 10<br>24<br>10<br>18<br>12                   | 2<br>16<br>—<br>12                     | 4<br>8<br>2<br>—                      | 00                               |                                   |           | E ROTS                                | STEIG X  | 7<br>7<br>13<br>4<br>8              |
| -<br>8<br>42   |   | 46<br>70<br>14                               | 2<br>24<br>—                           | 32<br>46<br>—                         |                                  |                                   | mate.     | low <u>lin</u> ial<br>rers            | Bas Arros  | 10<br>11<br>6                       |
| 182<br>50<br>-<br>310  | 106<br>6<br>193   | 20<br>95<br>112<br>102<br>294<br>128         | 20<br>18<br>56<br>102<br>184<br>46     | 40<br>—<br>23<br>58                   | 0=                               |                                   |           | iooli <u>m</u> eta                    | allow allowers and allowers and allowers and allowers and allowers allowers and allowers allo | 1<br>5<br>6<br>10<br>39<br>14       |
| 18<br>-91<br>-   | 50<br>27<br>34<br>32                                      | 10<br>40<br>48<br>88<br>44                   | 18<br>43<br>52<br>24                   | 10<br>22<br>5<br>36<br>20             | 2015                             |                                   |           | 2TOIL                                 | rraid vo   | 2:<br>8:<br>2:<br>5:<br>3:          |
|  | 202<br>-<br>32  | 60<br>126<br>50<br>52                        | 45<br>71<br>50<br>40                   | 15<br>13<br>—<br>12                   | =                                |                                   |           | <u> 2</u> 701                         | tree of the colors   | 11<br>10<br>2<br>6                  |
| 96<br>84<br>4<br>52<br>30                                      | 198<br>—<br>12<br>11<br>—                                 | 154<br>28<br>48<br>72<br>4                   | 93<br>28<br>32<br>26<br>4              | -49<br>-4<br>42<br>-                  |                                  |                                   |           |                                       | train v  | 18<br>12<br>10<br>8<br>7            |
| 42<br>-<br>2<br>316<br>4                                       | 24<br>4<br>98<br>88<br>22                                 | 34<br>82<br>74<br>154<br>76                  | 24<br>38<br>50<br>97<br>68             | 8<br>24<br>18<br>33<br>—              | 42                               |                                   |           | Eroi                                  | DISTOR   | 13-<br>15-<br>10-<br>16-<br>10-     |
| 121<br>400<br>300<br>430                                       | 77<br>153<br>919<br>360<br>2,364<br>1,020                 | 512<br>262<br>1,827<br>1,279<br>865<br>1,550 | 220<br>173<br>943<br>762<br>383<br>675 | 112<br>55<br>454<br>265<br>372<br>761 | 171<br>50<br>—                   |                                   |           |                                       | 5<br>-<br>17<br>5  | 47<br>78<br>270<br>107<br>83<br>147 |
| 674<br>—<br>1,593  | 656<br>122<br>1,653                                       | 389<br>170<br>774                            | 299<br>73<br>376                       | 74<br>89<br>298                       |                                  |                                   |           | _                                     | basy<br>—was<br>—was<br>on_Wyo   | 32<br>9<br>64                       |

| Housing Authority  | Tempora   | ry Housing                             | Н                                     | Housing under Licence—Permanent Housing |                                     |                                       |                    |  |  |
|--|---|--|---------------------------------------|---|-------------------------------------|---------------------------------------|--------------------|--|--|
| 100 C  | Но  | uses                                   |                                       | New Dwellings                           |                                     | Rebuilding War<br>Destroyed Dwellings |                    |  |  |
|  | empH maigran  | IIA.                                   |                                       | Bow Dway                                | Liverine                            | Develops                              | (soleanses)        |  |  |
| Name   | Under<br>con-<br>struction<br>including<br>slabbing | Completed                              | Total<br>No. on<br>Licences<br>issued | Under<br>con-<br>struction              | Com-<br>pleted                      | Under con-<br>struction               | Completed          |  |  |
| (12)   | (13)  | (14)                                   | (15)                                  | (16)                                    | (17)                                | (19)                                  | (10)               |  |  |
| Hereford—cont. RURAL DISTRICTS §Bromyard Dore and Bredwardine Hereford Kington Ledbury                 |   |  | 12<br>8<br>44<br>3<br>20              | 3<br>2<br>27<br>1<br>4                  | 8<br>3<br>17<br>2                   | (18)                                  |                    |  |  |
| Leominster and Wigmore<br>Ross and Whitchurch<br>Weobley   | =   | 08_8                                   | 12<br>39<br>8                         | 7<br>15<br>6                            | 5<br>13<br>2                        | 200                                   |                    |  |  |
| Salop BOROUGHS Bishop's Castle Bridgnorth Ludlow Oswestry §Shrewsbury Wenlock                          |   | 10<br><br>50<br>117<br>40              | 18<br>6<br>5<br>121<br>9              | 18<br><br>5<br>39<br>4                  |                                     |                                       |                    |  |  |
| URBAN DISTRICTS Church Stretton Dawley Ellesmere Market Drayton §Newport                               |   | 14<br>—<br>10                          | 38<br>22<br>7<br>1<br>10              | 19<br>16<br>7<br>1<br>8                 | 17<br>5<br>—                        | 310<br>01                             |                    |  |  |
| Oakengates<br>Wellington<br>Wem<br>Whitchurch  | 50<br>—   | 48 — 20                                | 18<br>9<br>10<br>13                   | 9<br>8<br>-<br>5                        | 3<br>1<br>1<br>8                    | 816                                   | 100A               |  |  |
| RURAL DISTRICTS Atcham Bridgnorth Clun Drayton Ellesmere   |   |  | 31<br>15<br>4<br>12<br>5              | 20<br>2<br>3<br>6<br>3                  | 7<br>13<br>1<br>6                   | 081-<br>88_<br>88_<br>81_             | THE                |  |  |
| §Ludlow<br>Oswestry<br>*Shifnal<br>Wellington<br>Wem   |   |  | 31<br>58<br>71<br>24<br>15            | 18<br>27<br>12<br>9<br>2                | 7<br>16<br>26<br>5<br>13            | -                                     |                    |  |  |
| tafford COUNTY BOROUGHS Burton-upon-Trent Smethwick Stoke-on-Trent Walsall West Bromwich Wolverhampton | 9<br>161<br>146<br>42<br>25                         | 100<br>242<br>501<br>300<br>250<br>400 | 24<br>22<br>588<br>167<br>292<br>580  | 8.<br><br>81<br>44<br>18<br>216         | 13<br>2<br>507<br>123<br>129<br>327 | 1 2 - 3 -                             | 12<br>—<br>12<br>— |  |  |
| BOROUGHS Bilston Lichfield Newcastle-under-Lyme  |   | 100<br>50<br>166                       | 23<br>47<br>201                       | 2<br>13<br>6                            | 18<br>30<br>180                     | 284<br>                               | $\frac{3}{12}$     |  |  |

|  |   | SPATE | 160x 25x |
|--|---|-------|----------|
|  | _ |       |          |

| The state of the s | Paranta and the   | Housing A                                    | uthorities a                            | nd Housing                             | Association                      | ns—Permai  | nent Housing                            | ministra)                         |  |                                    |
|--|---|--|---|--|----------------------------------|--|---|-----------------------------------|--|------------------------------------|
| Sit  | tes   | angatificanti                                | 1994                                    |  | House                            | es and Flat  | S                                       |                                   |  | Est.<br>Pop.                       |
| Possession   | Developed or under  |  | New Dwellin<br>Aluminium                |  | Alu                              | minium He  | ouses                                   | Rebuildi<br>Destroyed             |  | Mid-<br>1939<br>in                 |
| obtained<br>develop-<br>ment or<br>house<br>erection<br>not yet<br>begun   | develop-<br>ment<br>house<br>erection<br>not yet<br>begun | No.<br>on tenders<br>approved                | No.<br>under<br>con-<br>struction       | Com-<br>pleted                         | No.<br>on<br>tenders<br>approved | No.<br>under<br>con-<br>struction                            | Completed (8)                           | No.<br>under<br>con-<br>struction | Com-<br>pleted   | 000's                              |
| (1)  | (2)   | (3)  | (4)                                     | (5)                                    | (6)                              | (7)  | (6)                                     |                                   | (10)   | (22)                               |
|  | 928<br>348<br>232<br>490<br>184                           | 431<br>660<br>118<br>416<br>462              | 294<br>155<br>80<br>182<br>162          | 115<br>259<br>38<br>228<br>300         | -                                | -  | = | eioin<br>Awaren<br>E              | 8<br>-<br>-<br>5<br>-  | 45<br>33<br>12<br>37<br>34         |
|  | 332<br>—<br>218<br>246<br>—                               | 140<br>80<br>96<br>388<br>113                | 52<br>46<br>50<br>210<br>77             | 84<br>34<br>44<br>163<br>36            | 60<br>                           | 30   |   | Managare Distriction              | 9  | 20<br>3<br>10<br>47<br>20          |
| 28<br>—<br>83<br>—   | 598<br>324<br>180<br>124<br>164                           | 168<br>348<br>367<br>472<br>100              | 122<br>118<br>166<br>294<br>50          | 46<br>120<br>201<br>150<br>50          | 271                              |  |   |                                   | 9  | 37<br>30<br>20<br>15<br>19         |
| 198<br>6<br>18<br>—<br>—<br>600  | 4<br>311<br>—<br>12<br>—<br>22<br>514                     | 162<br>324<br>130<br>122<br>92<br>184<br>194 | 68<br>248<br>64<br>66<br>36<br>86<br>92 | 60<br>70<br>10<br>52<br>56<br>98<br>59 | 41-                              |  |   | + 083<br>- 90<br>100<br>- 100     | 19:00 M<br>19:00 M<br>19: | 8<br>21<br>6<br>7<br>7<br>15<br>28 |
| 244<br>—<br>360  | 132<br>104<br>—<br>150<br>88                              | 84<br>244<br>26<br>276<br>106                | 64<br>148<br>26<br>137<br>36            | 6<br>58<br>—<br>91<br>30               |                                  | 100  |   | = 011                             | inglos in the control of the control   | 24<br>31<br>16<br>33<br>16         |
| 82<br>28<br>—  | 84<br>16<br>40  | 88<br>54<br>204<br>114<br>100                | 15<br>12<br>36<br>86<br>24              | 73<br>8<br>74<br>14<br>74              | 20                               |  |   |                                   | - 107<br>- 108<br>- 108<br>- 108   | 18<br>13<br>12<br>13<br>9          |
| 4,211<br>510   | 3,427<br>1,064  | 2,972<br>1,638                               | 1,419<br>867                            | 1,198<br>289                           |                                  | Towards .  |   | 79<br>15                          | 257<br>91  | 1,053                              |
| 72<br>6<br>350<br>52<br>1,600<br>410   | 16<br>140<br>—<br>102<br>26<br>—                          | 254<br>508<br>976<br>194<br>346<br>58        | 164<br>217<br>551<br>100<br>139<br>23   | 40<br>271<br>149<br>36<br>203<br>26    | 56                               | 10-1<br>10-1<br>10-1<br>10-1<br>10-1<br>10-1<br>10-1<br>10-1 |   | WORKS                             | 12 -   | 31<br>50<br>39<br>12<br>38<br>14   |
| 146<br>378   | 284<br>14<br>490  | 236<br>96<br>667                             | 182<br>52<br>400                        | 50<br>24<br>202                        | 54                               |  |   | 9107-13                           | -<br>8   | 22<br>9<br>52                      |

7 | 400 | 202 | 33 | — | — | (a) See Note 11. Column (3) 130, Column (4) 51, Column (5) 61. (b) See Note 11. 200, ,, 100, —.

| Housing Authority  | Tempora   | ary Housing                         | Но                                     | using unde                   | r Licence—F                            | ermanent H                     | ousing   |
|--|---|-------------------------------------|--|------------------------------|--|--------------------------------|--|
| 1905   | Ho  | ouses                               |  | New                          | Dwellings                              | Rebuil Destroye                | lding War  |
| Name   | Under<br>con-<br>struction<br>including<br>slabbing | Completed                           | Total<br>No. on<br>Licences<br>issued  | Under con-struction          | Com-<br>pleted                         | Under con-<br>struction        | Completed  |
| (12)   | (13)  | (14)                                | (15)                                   | (16)                         | (17)                                   | (18)                           | (19)   |
| Stafford—cont. BOROUGHS—cont. Rowley Regis Stafford Tamworth Tipton Wednesbury       | 47<br>125<br>—<br>—                                 | 100<br>100<br>- 26                  | 126<br>54<br>12<br>62<br>144           | 9<br>28<br>10<br>19<br>45    | 82<br>12<br>1<br>40<br>88              | 1                              | 81   |
| URBAN DISTRICTS Aldridge Amblecote Biddulph Brierley Hill Brownhills                 | 18<br>—<br>24<br>—                                  | 50<br>-<br>100<br>50                | 158<br>8<br>26<br>93<br>28             | 41<br>5<br>2<br>9<br>13      | 114<br>3<br>23<br>79<br>15             | 101<br>- 101<br>- 101<br>- 101 | \$1-<br>\$1-<br>\$1-<br>\$1-<br>\$1-<br>\$1-<br>\$1-<br>\$1-<br>\$1-<br>\$1- |
| Cannock Coseley Darlaston Kidsgrove Leek   | 53<br>-6<br>-                                       | 100<br>100<br>49                    | 42<br>150<br>47<br>82<br>28            | 6<br>4<br>4<br>16<br>7       | 35<br>125<br>41<br>43<br>18            |                                | - 8<br>  |
| Rugeley Sedgley Stone Tettenhall Uttoxeter Wednesfield Willenhall                    |   | 50<br>                              | 21<br>82<br>13<br>38<br>8<br>139<br>49 | 9<br>27<br>2<br>13<br>4<br>2 | 12<br>55<br>10<br>18<br>1<br>134<br>49 |                                | 1-   |
| RURAL DISTRICTS §Cannock Cheadle Leek Lichfield Newcastle-under-Lyme                 | 30<br>—<br>46<br>—                                  | 100 .                               | 76<br>55<br>74<br>104<br>34            | 25<br>5<br>9<br>52<br>8      | 51<br>48<br>65<br>50<br>20             | 272<br>272<br>30<br>30<br>4    | BEA  |
| Seisdon<br>Stafford<br>Stone<br>Tutbury<br>§Uttoxeter                                |   |                                     | 167<br>38<br>38<br>44<br>5             | 8<br>1<br>14<br>15<br>2      | 154<br>37<br>17<br>26<br>2             |                                | 0K<br>02 —<br>01 —<br>— \  |
| Warwick COUNTY BOROUGHS Birmingham (a) Coventry BOROUGHS                             | 1,587<br>98   | 3,038<br>1,001                      | <b>2</b> ,660<br><b>2</b> ,068         | 458<br>127                   | 1,096<br>866                           | 385<br>480                     | 504<br>582   |
| Leamington Spa (Royal) Nuneaton Rugby (b) Stratford-on-Avon Sutton Coldfield Warwick |   | 113<br>250<br>114<br>—<br>100<br>50 | 57<br>165<br>26<br>27<br>319<br>18     | 4<br>47<br>2<br>9<br>68<br>2 | 40<br>35<br>16<br>17<br>204<br>14      | 3<br>37<br>6<br>—              | 10<br>34<br>1<br>—   |
| URBAN DISTRICTS Bedworth Kenilworth Solihull   |   | 150<br>50<br>250                    | 112<br>38<br>651                       | 13<br>6<br>68                | 95<br>20<br>412                        | <u> </u>                       |  |

| Est.<br>Pop          |  |                                   |   | s and Flats                       | House                            |                             |                                   | w Daeling                       | es  | Sit  |
|----------------------|--|-----------------------------------|---|-----------------------------------|----------------------------------|-----------------------------|-----------------------------------|---------------------------------|---|--|
| Mid<br>1939<br>in    | ing War<br>Dwellings   | Rebuildi<br>Destroyed             | ouses                                   | minium Ho                         | Alu                              | gs<br>Houses                | New Dwellin<br>Aluminium          | except                          | Developed<br>or under                                     | ossession<br>obtained  |
| 000'                 | Com-<br>pleted   | No.<br>under<br>con-<br>struction | Completed                               | No.<br>under<br>con-<br>struction | No.<br>on<br>tenders<br>approved | Com-<br>pleted              | No.<br>under<br>con-<br>struction | No.<br>on tenders<br>approved   | develop-<br>ment<br>house<br>erection<br>not yet<br>begun | develop-<br>ment or<br>house<br>erection<br>not yet<br>begun |
| (11)                 | (10)   | (9)                               | (8)                                     | (7)                               | (6)                              | (5)                         | (4)                               | (3)                             | (2)   | (1)  |
| 15<br>25<br>29<br>16 | OUGHS-<br>nwiew Rose<br>afford<br>mwords-<br>prong<br>education  | Jano3-                            |   | 125                               | 39<br>48<br>—                    | 22<br>68<br>138<br>22<br>14 | 32<br>88<br>200<br>44<br>12       | 58<br>163<br>372<br>76<br>45    | 54<br>123<br>100<br>10<br>2                               | 66<br><br>82<br>244<br>                                      |
| 1                    | AN_DIS<br>dridge<br>ablecate<br>ddulai<br>ierlev Hil<br>ownhills | ernur<br>-                        |   |                                   | 5<br>5<br>01.10                  | 26<br>62<br>59<br>29        | 38<br>67<br>90<br>39              | 76<br>129<br>183<br>68          | 130<br>88<br>198<br>166                                   | 50<br>32<br>91<br>192  |
| 6 5                  | mook<br>selev_<br>wlaston  | _                                 | =                                       | 88_                               | 04 <u>-</u>                      | 117<br>126                  | 369<br>292                        | 714<br>458                      | 272<br>726  | 900  |
| 1 3 3                | dagrove<br>ole<br>gele<br>lglov_<br>bae<br>ttenball              | -<br>-<br>-<br>-<br>-             | ——————————————————————————————————————  | 89_                               |                                  | 4<br>26<br>24<br>114<br>114 | 22<br>52<br>64<br>225<br>132      | 26<br>116<br>98<br>387<br>246   | 46<br>89<br>—<br>419<br>477                               |  |
| 4 3                  | 4  | _                                 | _                                       | _                                 | - BI                             | 76<br>232                   | 80<br>196                         | 198<br>428                      | 170<br>578  | 48<br>240  |
| 2 1 2                | AL_DIST sadle skde htteld  | RICES                             | ======================================= | 08                                | 01)                              | 46<br>71<br>210<br>67       | 152<br>195<br>228<br>62           | 236<br>296<br>438<br>172        | 114<br>272<br>569   | 688<br>10<br>—   |
| 1 1                  | weastle-us siles flord ge the thur                               | mv.l-mbi                          | = |                                   |                                  | 18<br>48<br>30<br>48<br>36  | 28<br>30<br>92<br>50<br>54        | 60<br>78<br>146<br>114<br>108   | 20<br>24<br>108<br>146<br>126                             | 70<br>52<br>76<br>—  |
|                      | TOB. VIV   | SHOUOL<br>SHOUOL                  |   | 785,1                             | 3,03                             | 52<br>2<br>37               | 44<br>—<br>53                     | 100<br>2<br>90                  | 30 -42  | 28<br>24<br>34   |
| 14 4 13 9            | 116<br>  | ope /Roya                         | = "                                     |                                   | 25<br>25<br>11<br>201            | 113<br>60<br>335<br>188     | 202<br>164<br>359<br>391          | 746<br>238<br>700<br>739        | 2,387<br>278<br>20<br>176                                 | 322<br>56<br>1,468   |
| 3 4                  |  | 8 <u>I</u> D18                    |   |                                   | 161                              | 78<br>63<br>56<br>64<br>62  | 76<br>233<br>52<br>266<br>162     | 154<br>296<br>146<br>342<br>224 | 184<br>464<br>68<br>740<br>29                             | 650<br>—<br>400  |

(82537)

| Housing Authority   | Tempora                                    | ry Housing              | Но                                    | using under                | Licence—P                   | ermanent F              | lousing                                       |
|---|--|-------------------------|---------------------------------------|----------------------------|-----------------------------|-------------------------|---|
| 200   | Но   | uses                    |                                       | New I                      | Owellings                   |                         | lding War<br>ed Dwellings                     |
| Name  | Under con-<br>struction including slabbing | Completed               | Total<br>No. on<br>Licences<br>issued | Under<br>con-<br>struction | Com-<br>pleted              | Under con-<br>struction | Completed                                     |
| (12)  | (13)                                       | (14)                    | (15)                                  | (16)                       | (17)                        | (18)                    | (19)  |
| Warwick—cont. RURAL DISTRICTS Alcester Atherstone Meriden Rugby Shipston-on-Stour | 20   | 79<br>—<br>80<br>50     | 33<br>53<br>159<br>44<br>13           | 11<br>21<br>24<br>19<br>2  | 19<br>24<br>132<br>20<br>11 | -<br>-<br>1             | 7 1 2   |
| §Southam<br>Stratford-on-Avon<br>Tamworth<br>Warwick                              |  | 25<br>40<br>40          | 12<br>57<br>39<br>69                  | 6<br>20<br>7<br>14         | 6<br>36<br>23<br>44         |                         | <u>-</u><br>9                                 |
| Worcester COUNTY BOROUGHS Dudley Worcester  | 22   | 172<br>56               | 131<br>99                             | 12<br>14                   | 115<br>69                   |                         |   |
| BOROUGHS Bewdely Droitwich Evesham Halesowen (a) Kidderminster                    | =  | 29<br>86<br>100         | 18<br>16<br>33<br>176<br>11           | 2<br>2<br>13<br>34<br>2    | 16<br>14<br>18<br>133<br>8  |                         |   |
| Oldbury<br>Stourbridge  | =  | 50                      | 100<br>91                             | 20<br>34                   | 77<br>53                    | 1                       | 2   |
| URBAN DISTRICTS Bromsgrove (b) Malvern Redditch Stourport-on-Severn               | 51<br>50                                   | 50<br>33<br>50<br>20    | 61<br>67<br>185<br>18                 | 17<br>5<br>20<br>9         | 37<br>62<br>139<br>5        | 1<br>-<br>-             |   |
| RURAL DISTRICTS Bromsgrove Droitwich Evesham Kidderminster Martley                |  |                         | 208<br>60<br>69<br>38<br>44           | 26<br>6<br>15<br>12<br>28  | 169<br>54<br>54<br>22<br>12 |                         | 5   |
| Pershore<br>Tenbury<br>Upton-on-Severn  | 30   | <br>                    | 52<br>7<br>40                         | 17<br>4<br>21              | 35<br>1<br>16               |                         |   |
| NORTH WESTERN Chester COUNTY BOROUGHS Birkenhead Chester Stockport Wallasey       |  | 506<br>160<br>99<br>202 | 477<br>123<br>270<br>521              | 183<br>68<br>24<br>34      | 56<br>31<br>227<br>73       | 77<br>—<br>2<br>215     | 91<br>2<br>15<br>179                          |
| BOROUGHS Altrincham Bebington Congleton Crewe Dukinfield                          |  | 55<br>109<br>50<br>100  | 77<br>213<br>27<br>72<br>41           | 4<br>13<br>-<br>10<br>18   | 71<br>104<br>19<br>40<br>14 | $\frac{36}{20}$         | $\begin{array}{c} 2\\ 37\\ -\\ 2 \end{array}$ |

(82537)

## APPENDIX B

|   | •  | Housing A                      | uthorities a                      | nd Housin                  | g Associatio                            | ns—Perma                                | nent Housing                            |  | •  |                           |
|---|--|--------------------------------|-----------------------------------|----------------------------|---|---|---|--|--|---------------------------|
| Sid   | tes  |                                |                                   |                            | Hous                                    | es and Flat                             | s                                       |  |  | Est.<br>Pop.              |
| Possession obtained   | Developed<br>or under  |                                | New Dwellin<br>Aluminium          |                            | Alu                                     | minium H                                | ouses                                   | Rebuildi<br>Destroyed  | ing War<br>Dwellings                         | Mid-<br>1939<br>in        |
| develop-<br>ment or<br>house<br>erection<br>not yet<br>begun<br>(1) | develop-<br>ment<br>house<br>erection<br>not yet<br>begun<br>(2) | No.<br>on tenders<br>approved  | No.<br>under<br>con-<br>struction | Completed (5)              | No. on tenders approved                 | No. under construction (7)              | Completed (8)                           | No.<br>under<br>con-<br>struction                                      | Completed (10)                               | 000's                     |
| (1)   | (2)  |                                |                                   | (0)                        |   |   |   |  | Jaco 1                                       | aiwing Wi                 |
| 386   | 105<br>286<br>36   | 104<br>192<br>271<br>208       | 50<br>162<br>176<br>143           | 46<br>30<br>84<br>15       |   | ======================================= | -                                       | Brous<br>=<br>=<br>=<br>=<br>=<br>=<br>=<br>=<br>=<br>=<br>=<br>=<br>= | os Los os o | 32<br>36<br>38<br>23      |
|   | 16<br>20<br>54<br>51<br>266                                      | 181<br>124<br>94<br>22<br>140  | 53<br>61<br>77<br>16<br>106       | 128<br>63<br>5<br>6<br>32  |   |   | = |  |  | 3<br>3<br>5<br>3<br>16    |
| 338<br>-<br>-   | 50<br>182<br>58<br>58<br>74                                      | 442<br>354<br>28<br>128<br>68  | 280<br>112<br>26<br>88<br>40      | 42<br>220<br>2<br>40<br>16 | 60 —                                    | -22                                     |   |  | 7  | 28<br>27<br>12<br>18<br>8 |
| 40<br>-<br>306  | 188<br>—<br>—<br>8<br>50   | 235<br>98<br>62<br>94<br>142   | 94<br>57<br>—<br>67<br>86         | 80<br>41<br>-<br>23<br>52  |   |   |   |  |  | 23<br>6<br>5<br>6<br>12   |
| 742<br>60<br>300<br>18  | 14<br>170<br>80<br>64<br>40                                      | 58<br>146<br>64<br>210<br>138  | 34<br>106<br>30<br>136<br>54      | 24<br>30<br>-<br>74<br>42  | = ,                                     | = |   |  |  | 6<br>8<br>9<br>19<br>23   |
| 95  | 62<br>24<br>—<br>117   | 86<br>272<br>216<br>191        | 30<br>133<br>65<br>117            | 54<br>139<br>151<br>68     |   |   |   | 0-06<br>   | restal 12<br>secondo<br>dones                | 9<br>15<br>11<br>13       |
| 5<br>163<br>-<br>68   | 80<br>193<br>60<br>—<br>236                                      | 68<br>132<br>149<br>38<br>296  | 46<br>84<br>101<br>31<br>172      | 10<br>46<br>26<br>5<br>12  | = |   |   |  |  | 9<br>18<br>12<br>3<br>18  |
| -<br>8<br>60  | 66<br>376<br>118<br>55<br>100                                    | 170<br>462<br>258<br>118<br>44 | 74<br>192<br>144<br>66<br>30      | 68<br>220<br>64<br>44<br>4 |   | =                                       |   |  | W = 30                                       | 25<br>29<br>32<br>14<br>1 |
|   |  |                                | 142                               |                            | 1                                       |   |   | •  | -1441A                                       |                           |
| =   | 360<br>118   | 194<br>58                      | 178<br>56                         | 14<br>2                    | 100                                     | _                                       | =                                       |  | EHACO<br>me — um<br>m. open                  | 17<br>18                  |
| 三   | 210<br>36  | 60 74                          | 40<br>50                          | 20<br>20                   | 00 <u>-</u>                             | =                                       |   |  | -61-266                                      | 8 5                       |

| Housing Authority                | Tempora   | ry Housing | Н                                     | ousing under        | Licence P      | ermanent H       | lousing                   |
|----------------------------------|---|------------|---------------------------------------|---------------------|----------------|------------------|---------------------------|
|                                  | Но  | uses       |                                       | New I               | Owellings      |                  | lding War<br>ed Dwellings |
| Name                             | Under<br>con-<br>struction<br>including<br>slabbing | Completed  | Total<br>No. on<br>Licences<br>issued | Under con-struction | Com-<br>pleted | Under con-       | Completed                 |
| (12)                             | (13)  | (14)       | (15)                                  | (16)                | (17)           | (18)             | (19)                      |
| Chester—cont.                    |   |            |                                       |                     |                |                  |                           |
| BOROUGHS—cont.<br>Hyde           | 36  | 64         | 37                                    | 8                   | 17             | 1                |                           |
| Macclesfield                     | -   | 100        | 55                                    | 17                  | 38             | 1                |                           |
| Sale<br>Stalybridge              | 54  | 100        | 129                                   | 14                  | 108            | 1                | 6                         |
| URBAN DISTRICTS                  | 04  | 16         | 0.                                    |                     | 5              |                  | -                         |
| Alderley Edge                    |   | -          | 15                                    | 6                   | 7              | 066.57           |                           |
| Alsager                          | _   | 10         | 20                                    | 8                   | 12             |                  |                           |
| Bollington<br>Bowdon             | -   | -          | 11                                    | 3                   | 6              | -                | -                         |
| Bredbury and Romiley             |   |            | 20<br>39                              | 5 16                | 9 23           |                  | _                         |
| Cheadle and Gatley               |   | 44         | 184                                   | 8                   | 145            | 8                | 15                        |
| §Ellesmere Port                  | -   | 150        | 96                                    | 22                  | 45             | -                | 15                        |
| Hale<br>Hazel Grove and Bramhall | -   | -          | 42<br>140                             | 11 3                | 31             | -                | -                         |
| Hoole                            | -   | =          | 24                                    | -                   | 116<br>24      | 2                | 3                         |
| Hoylake                          | _   |            | 152                                   | 7                   | 133            | 1                | 11                        |
| §Knutsford                       | -   | 90-        | 26                                    | 10                  | 16             | 1012 1           | -                         |
| *Longdendale<br>Lymm             |   | 20         | 22                                    | 2 2                 | 20             | 282-             | -                         |
| Marple                           | _   |            | 76                                    | 13                  | 61             |                  |                           |
| Middlewich                       | 20  | - 70 L     | 17                                    | 3                   | 9              | 178 <u>- 1</u> 8 |                           |
| Nantwich                         | _   | 50         | 24                                    | 7                   | 15             |                  |                           |
| Neston<br>Northwich              | 25  | 50         | 21                                    | 2                   | 18             | -                | -                         |
| §Runcorn                         | _   | 80         | 31                                    | 6                   | 25             | 二                |                           |
| Sandbach                         |   | 20         | 27                                    | 7                   | 19             |                  | 36                        |
| Wilmslow                         | _   | 40         | 90                                    | _                   | 88             |                  | 2                         |
| Winsford<br>Wirral               | -   | 50<br>40   | 14<br>140                             | 9 3                 | 5              | -                | $\frac{2}{3}$             |
|                                  |   | 40         | 140                                   | 3                   | 126            |                  | 3                         |
| RURAL DISTRICTS Bucklow          |   | 00         | 01                                    | 0                   | 10             | /                |                           |
| Chester                          |   | 30         | 31<br>144                             | 9                   | 16<br>131      | 081-             |                           |
| Congleton                        | -   | _          | 32                                    | 8                   | 10             |                  | 1                         |
| Disley<br>Macclesfield           | -   | _          | 15<br>75                              | 6 14                | 9<br>61        | _                | 三                         |
|                                  |   |            |                                       |                     |                |                  |                           |
| Nantwich<br>Northwich            |   | 100        | 39<br>73                              | 31 30               | 3 31           |                  | 1                         |
| Runcorn                          | 12  | 68         | 76                                    | 6                   | 65             | 3                | 2                         |
| Tarvin<br>Tintwistle             | _   |            | 21                                    | 10                  | 11             | -                | 20-                       |
| THITWISHE                        |   |            | 80 B                                  | 100                 | No.            | 100 - 1<br>Rese  |                           |
| DERBY (High Peak District)       |   |            |                                       | 34 17 18            | 34             |                  | 77                        |
| BOROUGHS                         |   |            |                                       |                     | 012            |                  |                           |
| Buxton                           |   | 50<br>50   | 37                                    | 6                   | 30             | -                | 68                        |
| Glossop                          |   | 50         | 4                                     |                     | 4              |                  | 7                         |
| URBAN DISTRICTS New Mills        | 50  |            | 30                                    | 20                  | 0              | 886              |                           |
| Whaley Bridge                    |   | 10         | 19                                    |                     | 8 19           |                  |                           |

C 2

| 4 TO | DE | BIE | TT                     | - |
|------|----|-----|------------------------|---|
| AP   | PE | ND  | $\mathbf{I}\mathbf{X}$ | К |

|  | 4 4 4 4   | Housing A                             | Authorities                         | and Housin                       | g Association                    | ons—Perma                         | nent Housin                             | g                                 |                      |                                  |
|--|---|---------------------------------------|-------------------------------------|----------------------------------|----------------------------------|-----------------------------------|---|-----------------------------------|----------------------|----------------------------------|
| Sit  | es  | spannish                              |                                     |                                  | House                            | s and Flats                       |   |                                   |                      | Est.<br>Pop.                     |
| Possession obtained  | Developed<br>or under                                     | except                                | New Dwelli<br>Aluminium             | ngs<br>Houses                    | Alu                              | minium H                          | ouses                                   | Rebuild<br>Destroyed              | ing War<br>Dwellings | Mid-<br>1939<br>in               |
| develop-<br>ment or<br>house<br>erection<br>not yet<br>begun | develop-<br>ment<br>house<br>erection<br>not yet<br>begun | No.<br>on tenders<br>approved         | No.<br>under<br>con-<br>struction   | Com-<br>pletéd                   | No.<br>on<br>tenders<br>approved | No.<br>under<br>con-<br>struction | Completed                               | No.<br>under<br>con-<br>struction | Com-<br>pleted       | 000's                            |
| (1)  | (2)   | (3)                                   | (4)                                 | (5)                              | (6)                              | (7)                               | (8)                                     | (9)                               | (10)                 | (11)                             |
| 12   | 194   | 62                                    | 46                                  | 8                                | \$85<br>\$607<br>\$21<br>31      | 28<br>22<br>24<br>14              |   | 1000                              | bloomic<br>opianal   | 18                               |
| 200  | 800<br>202<br>277<br>518<br>2                             | 521<br>756<br>757<br>1,455<br>98      | 328<br>362<br>510<br>873<br>58      | 193<br>42<br>199<br>115<br>22    | =                                |                                   |   |                                   | 22<br>—<br>—<br>83   | 68<br>112<br>128<br>168<br>74    |
| 1,000<br>  | 18<br>383<br>3,892<br>6,904<br>529                        | 392<br>430<br>3,380<br>3,232<br>446   | 216<br>270<br>1,973<br>1,967<br>225 | 112<br>24<br>1,123<br>942<br>48  |                                  |                                   |   | <u>-</u><br>18<br><u>-</u>        | 145<br>46            | 87<br>59<br>822<br>728<br>124    |
| 38<br>76<br>—  | 444<br>774<br>494<br>262<br>220                           | 846<br>796<br>434<br>618<br>268       | 578<br>456<br>198<br>346<br>108     | 162<br>280<br>218<br>207<br>142  | 100                              | 1.1.1                             |   |                                   |                      | 113<br>90<br>107<br>197<br>79    |
| 950  | 574<br>256  | 697<br>453                            | 295<br>102                          | 338<br>276                       | 40                               |                                   | =                                       | =                                 |                      | .78<br>83                        |
| 10<br>46<br>—  | 12<br>478<br>30<br>376                                    | 501<br>446<br>154<br>187<br>178       | 170<br>270<br>116<br>131<br>107     | 251<br>78<br>28<br>32<br>43      |                                  |                                   |   |                                   | = 100                | 39<br>48<br>20<br>30<br>11       |
| 148<br>20<br>402<br>258                                      |   | 80<br>142<br>100<br>174<br>310        | 25<br>60<br>92<br>128<br>150        | 27<br>50<br>46<br>156            |                                  |                                   |   | _<br>                             |                      | 22<br>56<br>31<br>43<br>28       |
| 342<br>900   | 68<br>46<br>28<br>322                                     | 166<br>44<br>120<br>318<br>504        | 100<br>28<br>54<br>166<br>226       | 58<br>16<br>38<br>88<br>266      |                                  |                                   |   |                                   | -<br>8<br>-<br>12    | 24<br>15<br>25<br>48<br>46       |
| 302<br>112<br>92   | 12<br>964<br>208<br>—                                     | 100<br>304<br>174<br>54<br>210        | 27<br>210<br>102<br>46<br>18        | 73<br>88<br>38<br>—<br>24        |                                  |                                   | = | lotsivi (I )                      |                      | 25<br>30<br>32<br>11<br>34       |
| 558<br>  | 8<br>109<br>104<br>284<br>16<br>114                       | 208<br>98<br>152<br>438<br>138<br>481 | 46<br>54<br>118<br>372<br>64<br>356 | 52<br>38<br>34<br>64<br>38<br>97 | 29                               |                                   |   | \                                 | 44                   | 33<br>27<br>27<br>59<br>41<br>44 |

| Housing Authority   | Tempora   | ry Housing                      | Ho                                    | ousing under                   | Licence—I                      | Permanent H             | lousing                   |
|---|---|---------------------------------|---------------------------------------|--------------------------------|--------------------------------|-------------------------|---------------------------|
|   | Но  | ouses                           |                                       | New I                          | Owellings                      | Rebui                   | lding War<br>ed Dwellings |
| Name  | Under<br>con-<br>struction<br>including<br>slabbing | Completed                       | Total<br>No. on<br>Licences<br>issued | Under<br>con-<br>struction     | Com-<br>pleted                 | Under con-<br>struction | Completed                 |
| (12)  | (13)  | (14)                            | (15)                                  | (16)                           | (17)                           | (18)                    | (19)                      |
| Derby (High Peak District)—cont. RURAL DISTRICTS Chapel-en-le-Frith           | 50  |                                 | 24.                                   | 11                             | 12                             |                         | (10)                      |
| Lancaster COUNTY BOROUGHS Barrow-in-Furness Blackburn Blackpool Bolton Bootle | 55<br>—<br>—<br>—<br>270                            | 133<br>145<br>344<br>391<br>580 | 185<br>82<br>455<br>188<br>81         | 33<br>27<br>44<br>55           | 49<br>45<br>382<br>112         | 25<br>—<br>—<br>—<br>4  | 73<br>—<br>—<br>—<br>74   |
| Burnley Bury Liverpool Manchester Oldham                                      | 54<br>49<br>29<br>195                               | 128<br>3,471<br>2,809<br>350    | 72<br>112<br>898<br>748<br>47         | 27<br>19<br>209<br>326<br>1    | 24<br>93<br>322<br>214<br>32   | 100<br>57<br>14         | 242<br>49                 |
| Preston Rochdale St. Helens Salford Southport                                 | 10  | 300<br>67<br>275<br>121<br>200  | 99<br>86<br>151<br>166<br>171         | 25<br>37<br>42<br>48<br>24     | 74<br>47<br>101<br>68<br>125   | -<br>1<br>16<br>1       |                           |
| Warrington<br>Wigan   | =   | 76<br>106                       | 91<br>54                              | 44<br>16                       | 43<br>27                       |                         |                           |
| BOROUGHS Accrington Ashton-under-Lyne Bacup §Chorley Clitheroe                | 34<br>-<br>4  | 121<br>50<br>96<br>50           | 43<br>7<br>3<br>68<br>10              | 15<br>5<br>1<br>44             | 23<br>1<br>2<br>14<br>10       |                         | _<br>_<br>_<br>1          |
| Colne<br>Crosby<br>Darwen<br>Eccles<br>Farnworth                              |   | 91<br>50<br>78<br>100           | 11<br>211<br>10<br>39                 | 3<br>37<br>10<br>12            | 8<br>45<br>—<br>17<br>—        | 15<br>-<br>3<br>-       | 103 - 6 -                 |
| Fleetwood<br>Haslingden<br>Heywood<br>Lancaster<br>Leigh                      |   | 68<br>50<br>50<br>100           | 82<br>6<br>39<br>57<br>117            | 6<br>6<br>10<br>26<br>51       | 76<br><br>22<br>22<br>22<br>66 |                         | 09 <u></u>                |
| Lytham St. Anne's<br>Middleton<br>Morecambe and Heysham<br>Mossley<br>Nelson  | 10<br>—<br>—<br>—                                   | 50<br>150<br>—<br>10<br>100     | 76<br>55<br>153<br>27<br>17           | 14<br>6<br>18<br>9<br>12       | 62<br>49<br>122<br>18<br>4     | 480_                    | 4                         |
| Prestwich Radcliffe Rawtenstall Stretford Swinton and Pendlebury Widnes       | 12<br>—<br>—<br>—                                   | 50<br>50<br>67<br>98<br>150     | 42<br>54<br>9<br>238<br>98<br>124     | 30<br>22<br>2<br>7<br>17<br>17 | 6<br>32<br>1<br>37<br>46<br>86 |                         | 5<br>—<br>162<br>34<br>21 |

| - Vario  | ST Newscario  | Housing A                      | uthorities a                      | nd Housing                | g Association  | ns—Perman                         | ent Housing | Tiland                            | bak jakol                                    | • / / /                      |
|--|---|--------------------------------|-----------------------------------|---------------------------|--|-----------------------------------|-------------|-----------------------------------|--|------------------------------|
| Sit  | es  | 730000                         | 9-00                              |                           | House  | es and Flats                      |             |                                   | - 1  | Est.                         |
| Possession<br>obtained                                       | Developed<br>or under                                     | except A                       | New Dwellin<br>Aluminium          | gs<br>Houses              | Alu  | minium Ho                         | ouses       | Rebuildi<br>Destroyed             | ng War<br>Dwellings                          | Pop.<br>Mid-<br>1939<br>in   |
| develop-<br>ment or<br>house<br>erection<br>not yet<br>begun | develop-<br>ment<br>house<br>erection<br>not yet<br>begun | No.<br>on tenders<br>approved  | No.<br>under<br>con-<br>struction | Com-<br>pleted            | No.<br>on<br>tenders<br>approved   | No.<br>under<br>con-<br>struction | Completed   | No.<br>under<br>con-<br>struction | Com-<br>pleted                               | 000's                        |
| (1)  | (2)   | (3)                            | (4)                               | (5)                       | (6)  | (7)                               | (8)         | (9)                               | (10)   | (11)                         |
|  | 5<br>64<br>208<br>398<br>181                              | 72<br>50<br>230<br>58<br>222   | 48<br>41<br>92<br>58<br>162       | 24<br>9<br>138<br>—<br>36 |  |                                   |             |                                   |  | 6<br>4<br>19<br>7<br>21      |
| 133<br>60<br>—<br>—  | 85<br>38<br>-<br>40<br>26                                 | 121<br>30<br>38<br>56<br>56    | 67<br>24<br>24<br>39<br>32        | 54<br>6<br>14<br>17<br>24 | -  | =                                 |             |                                   | = 48   | 12<br>5<br>6<br>3<br>7       |
| 88<br>8<br>218   |   | 78<br>111<br>30<br>18<br>66    | 50<br>73<br>12<br>8<br>58         | 28<br>26<br>8<br>8<br>4   |  |                                   |             |                                   | = 010<br>= 010<br>= 100<br>= 100             | 3<br>31<br>5<br>7<br>13      |
| -6   | 340<br>26<br>142  | 40<br>150<br>120<br>233<br>50  | 36<br>50<br>102<br>146<br>36      | 96<br>-<br>9<br>14        | 0000<br>  0000<br> |                                   |             |                                   |  | 10<br>23<br>25<br>18<br>9    |
| =  | 8<br>42<br>4<br>—<br>68                                   | 42<br>226<br>36<br>36<br>100   | 22<br>112<br>26<br>26<br>42       | 20<br>54<br>4<br>2<br>58  |  |                                   |             |                                   | - 10<br>- 10<br>- 10<br>- 10<br>- 10<br>- 10 | 11<br>14<br>2<br>11<br>11    |
| 341  | 316<br>184<br>40<br>238                                   | 136<br>126<br>491<br>70<br>106 | 104<br>106<br>292<br>54<br>70     | 20<br>185<br>4<br>36      | 0 - 10 -   |                                   |             |                                   | =  | 20<br>- 15<br>34<br>21<br>14 |
|  | 72<br>23<br>32<br>—                                       | 150<br>'60<br>—<br>284<br>532  | 74<br>42<br>—<br>236<br>96        | 44<br>18<br>—<br>352      | 8-   |                                   |             | . =                               |  | 11<br>4<br>4<br>13<br>19     |
| 22 ·   | 216<br>40<br>192<br>281                                   | 140<br>90<br>30<br>116<br>254  | 114<br>44<br>26<br>116<br>99      | 26<br>12<br>4<br>-<br>100 |  | 1111                              |             |                                   |  | 11<br>5<br>4<br>8<br>21      |
| 44   | 10<br>-<br>74<br>41                                       | 176<br>74<br>37<br>28<br>59    | 28<br>50<br>23<br>24<br>31        | 148<br>                   | -10<br>-10<br>-10<br>-10<br>-10  |                                   |             |                                   |  | 19<br>9<br>13<br>10<br>6     |
| 404  | 30<br>70<br>21  | 30<br>220<br>46                | 8<br>50<br>22                     | 22<br>90<br>24            | 100 - 100  |                                   |             | - mg - mg                         | =  | 2 12 4                       |

(a) See Note 11. Column (3) 30, Column (4) 30, Column (5) —

| Housing Authority                      | Tempora                               | ry Housing | Hot                                   | ising under                | Licence—Pe     | rmanent Ho   | using    |
|--|---------------------------------------|------------|---------------------------------------|----------------------------|----------------|--------------|----------|
|  | Но                                    | ouses      |                                       | New I                      | Owellings      |              | ding War |
| Name                                   | Under construction including slabbing | Completed  | Total<br>No. on<br>Licences<br>issued | Under<br>con-<br>struction | Com-<br>pleted | Under con-   | Complete |
| (12)                                   | (13)                                  | (14)       | (15)                                  | (16)                       | (17)           | (18)         | (19)     |
| ncaster—cont.                          |                                       |            |                                       |                            |                |              | (13)     |
| URBAN DISTRICTS                        |                                       |            |                                       |                            |                |              |          |
| Abram<br>Adlington                     | -                                     | 17         | 1                                     | 1                          | _              | -            | _        |
| Ashton-in-Makerfield                   |                                       |            | 23<br>83                              | 10                         | 10<br>43       | 1            |          |
| Aspull                                 | _                                     | ances.     | 2                                     | 2                          | 40             |              |          |
| Atherton                               | _                                     | 50         | 10                                    | 3                          | 5              | 06-          | ·        |
| Audenshaw                              | 11                                    | 37         | 75                                    | 4                          | 68             |              |          |
| Barrowford                             |                                       | _          | 10                                    | 6                          | 4              |              |          |
| Billinge and Winstanley Blackrod       |                                       | -          | 17                                    | 3                          | 12             | 100-         | _        |
| Brierfield                             |                                       | 6 19       |                                       |                            | (1)(0)         | 30           | 112      |
| Complement                             |                                       |            |                                       |                            |                |              | 1        |
| Carnforth<br>Chadderton                |                                       | -          | 21                                    | 9                          | 12             | -            | _        |
| Church                                 | _                                     |            | 119                                   | 9                          | 109            | 100          | 1        |
| Clayton-le-Moors                       | _                                     |            | _                                     |                            | 97_            |              |          |
| Crompton                               | -                                     | -          | 15                                    | 9                          | 4              |              | _        |
| Dalton-in Furness                      | _                                     | _          | 21                                    | 7                          | 13             | 5111         |          |
| §Denton                                | _                                     | 52         | 128                                   | 8                          | 101            | 80           | 17       |
| Droylesden<br>Failsworth               | _                                     | -          | 22                                    | 20                         | _              | 549 <u> </u> | 2        |
| Formby                                 |                                       |            | 58<br>79                              | 三                          | 58<br>72       |              | 4        |
| Fulwood                                |                                       |            |                                       |                            |                |              | -        |
| Golborne                               |                                       |            | 81                                    | 5 6                        | 76<br>7        |              |          |
| Grange                                 |                                       |            | 21                                    | 6                          | 15             |              | ne en    |
| Great Harwood                          | _                                     | 25         | 10                                    | 7                          | 3              | 88 3         | _        |
| Haydock                                |                                       | _          | 25                                    | 3                          | 19             | 33 -         | 186_     |
| Hindley                                | _                                     | _          | 2                                     | _                          | 2              |              |          |
| Horwich                                |                                       |            | 25                                    | 7                          | 18             | 30-          | 04       |
| Huyton-with-Roby<br>Ince-in-Makerfield |                                       | -          | 304                                   | 30                         | 229            | 13           | 22       |
| Irlam                                  |                                       | 40         | 32                                    | 15                         | 12             |              | 1        |
|  | 00                                    |            | BM !                                  |                            |                |              | 10       |
| Kearsley<br>Kirkham                    | 30                                    | _          | 19 37                                 |                            | 11<br>33       | _            | _        |
| Lees                                   |                                       |            | 4                                     | 00                         | 4              |              |          |
| Leyland                                | _                                     | 98         | 20                                    | 11                         | 9              | S12_         | 69_      |
| Litherland                             | -                                     | 251        | 178                                   | 50                         | 105            | 5            | 14       |
| Littleborough (a)                      | _                                     | Pomer.     | 23                                    | 17                         | 2              |              |          |
| Little Lever                           | _                                     | -          | 19                                    | 4                          | 15             |              |          |
| Longridge<br>Milnrow                   |                                       | 10<br>20   | 16                                    | 10                         | 6              |              | -        |
| Newton-le-Willows                      |                                       | 50         | 12 9                                  | 4 4                        | 8 5            |              | _        |
|  |                                       |            | Í                                     |                            |                |              |          |
| Ormskirk<br>Orrell                     |                                       | 44         | 55                                    | 16                         | 32             | _            | -        |
| Orrell<br>Oswaldtwistle                |                                       | 30         | 16<br>17                              |                            | 13<br>16       | _            | 0000     |
| Padiham                                |                                       | _          |                                       |                            | _              |              |          |
| Poulton-le-Fylde                       | - 66                                  | _          | 125                                   | 18                         | 105            | 727          | _        |
| Preesall                               | -                                     |            | 30                                    | 5                          | 23             |              |          |
| Prescot                                | -                                     | 50         | 25                                    | 6                          | 19             |              |          |
| Rainford                               | 1 - 1                                 | 1-19       | 25                                    | 11                         | 13             | _            | 1000     |

|                              | ng pain off         | pilotory                   | nent Housing  | ns—Perma                          | g Associatio            | nd Housing                    | uthorities a                      | Housing A                      | er azakanan   | ) Julius   |
|------------------------------|---------------------|----------------------------|---------------|-----------------------------------|-------------------------|-------------------------------|-----------------------------------|--------------------------------|---|--|
| Est.<br>Pop.                 |                     |                            | S             | es and Flat                       | Hous                    |                               |                                   | egastlandi                     | tes   | Si   |
| Mid-<br>1939<br>in           | ng War<br>Dwellings | Rebuildi<br>Destroyed      | ouses         | minium He                         | Alu                     | gs<br>Houses                  | New Dwellin<br>Aluminium          | except                         | Developed<br>or under                                     | Possession<br>obtained                                       |
| 000's                        | Completed (10)      | No. under construction (9) | Completed (8) | No.<br>under<br>con-<br>struction | No. on tenders approved | Completed                     | No.<br>under<br>con-<br>struction | No. on tenders approved        | develop-<br>ment<br>house<br>erection<br>not yet<br>begun | develop-<br>ment or<br>house<br>erection<br>not yet<br>begun |
| 1                            | (10)                | (0)                        | (6)           | (7)                               | (6)                     | (5)                           | (4)                               | (3)                            | (2)   | (1)  |
| 15<br>6<br>15<br>6<br>9      |                     | 2700                       |               |                                   | 20                      |                               | 70<br>26<br>64<br>32<br>48        | 124<br>28<br>78<br>64<br>54    | 40<br>-62<br>36   | 256<br>166   |
| 13<br>6<br>2<br>11<br>19     |                     | goto—anti                  |               |                                   |                         | 46<br>—<br>—<br>36            | 78<br>20<br>-<br>52<br>188        | 148<br>20<br>10<br>52<br>240   |   | 4<br>—<br>197<br>70  |
| 9<br>6<br>34<br>14<br>4      |                     |                            |               |                                   |                         | 38<br><br>267<br>106<br>22    | 50<br>44<br>178<br>38<br>83       | 88<br>44<br>449<br>152<br>196  | 68<br>196<br>44<br>60                                     |  |
| 15<br>12<br>8<br>3<br>25     |                     | - (88)                     |               |                                   | 100                     | 14<br>—<br>—<br>6<br>111      | 60<br>46<br>20<br>14<br>41        | 106<br>74<br>52<br>24<br>222   | 110<br>26<br>408<br>14<br>258                             | -<br>-<br>-<br>630   |
| 12<br>17<br>25<br>9<br>9     |                     |                            |               |                                   | 35-                     | 2<br>75<br>—<br>29            | 39<br>81<br>99<br>22<br>51        | 70<br>101<br>218<br>42<br>80   | 131<br><br>58<br>52<br>39                                 |  |
| 12<br>10<br>8<br>6<br>35     |                     | = 100                      |               |                                   |                         | 28<br>148<br>12<br>38<br>146  | 48<br>122<br>54<br>96<br>187      | 104<br>270<br>82<br>140<br>439 | 104<br>28<br>76<br>102                                    | 90<br>—<br>—<br>4<br>24                                      |
| 16<br>24<br>37<br>29<br>7    |                     |                            |               |                                   | 110.                    | 14<br>2<br>104<br>80<br>8     | 10<br>128<br>416<br>126<br>58     | 24<br>132<br>578<br>256<br>76  | 40<br>97<br>212<br>303<br>28                              | 56<br>44<br>82<br>—  |
| 26                           | 28                  | .14                        |               |                                   | 74                      | 144                           | 192                               | 350                            | 491   | 37   |
| 45<br>37<br>23<br>5 40<br>12 | 16<br>35            | 18<br>23                   |               |                                   | 81-                     | 194<br>236<br>26<br>132<br>10 | 100<br>220<br>104<br>79<br>47     | 314<br>456<br>134<br>239<br>79 | 836<br>—<br>127<br>71                                     | 1,700<br>—<br>—<br>—   |
| 2 45                         | 2 7                 | 12                         | 64, Column (  |                                   | - (2) 104 (             | 35<br>124                     | 15<br>226                         | 50 402                         | 145<br>152  | 350  |

| Columbia     | Lancaster—cont. URBAN DISTRICTS—cont. Ramsbottom Rishton Royton Skelmersdale Standish-with-Langtree Thornton Cleveleys Tottington Trawden Turton | Tempora                        | ry Housing | Н                  | ousing under | r Licence—P | ermanent H   | Iousing                 |
|---|--|--------------------------------|------------|--------------------|--------------|-------------|--|-------------------------|
| Complete     | # 1  | Ho                             | ouses      |                    | New I        | Owellings   |  |                         |
| Lancaster   | Name   | con-<br>struction<br>including | Completed  | No. on<br>Licences | con-         |             | con-   | Completed               |
| URBAN DISTRICTS—cont.   —   41   26   13   8   —   1  | (12)   | (13)                           | (14)       | (15)               | (16)         | (17)        | (18)   | (19)                    |
| Ramsbottom  | Lancaster—cont.  |                                |            |                    |              |             |  | 1                       |
| Rishton   |  |                                | 41         | 96                 | 10           |             |  |                         |
| Skelmersdale  | Rishton  | _                              | - 1        |                    | 10           | 8           |  | 1                       |
| Standish-with-Langtree  | Royton   |                                | -          |                    |              | 15          | 88.2   | _                       |
| Thornton Cleveleys Tottington Trawden Trawden Turton Tawden Turton Tottington Tottington Tottington Tottington Tottington Tottington Turton Tottington Turton Tottington Tottington Turton Tottington Tottington Turton Tottington Tottington Turton Tottington Tottingt  |  |                                | 24         |                    |              |             |  | -                       |
| Tottington Trawden Trawden Turton Taydesley Turton Tyldesley Turton Turton Tyldesley Turton Turton Tyldesley Turton Turton Tyldesley Turton Tyldesley Turton Turton Turton Tyldesley Turton Turton Turton Turton Turton Turton Tyldesley Turton Turt  |  |                                |            | 100                | \$30         |             | ATEL S   | (Sink                   |
| Trawden Turton Tyldesley  | Tottington Cleveleys   |                                |            |                    | 4            |             | 202  | -                       |
| Tyldesley   | Trawden  | -                              | <u> </u>   | _                  |              |             | 1004   |                         |
| Ulverston Upholland Upholland Umston Upholland Umston Ulymston Uly  |  |                                |            |                    | MS 185 VA    |             | 19   | 0                       |
| Upholland Urmston Urmston Walton-le-Dale Wardle  West Houghton  §Whitefield Withworth  Worsley  Worsley  Worsley  Worsley  Worsley  Worley  Worley  Worley  Worley  Worley  Worley  Worsley  Worley  W  |  |                                | 30         | 19                 | 6            | 1           |  | 310 7                   |
| Urmston   |  |                                | 20         |                    |              |             | 06.2   |                         |
| Walton-le-Dale Wardle  Wardle   |  |                                | 99         |                    | 6            |             |  |                         |
| West Houghton   |  | 1 -                            |            |                    | <u> </u>     |             |  | 39.                     |
| \$Whitefield Whitworth Withnell Worsley Worsley Worsley Worsley Worsley  RURAL DISTRICTS Blackburn Burnley Chorley Clitheroe Fylde  Garstang Lancaster Limehurst Daracaster Limehurst Preston (a)  Ulverston Warrington West Lancashire Whiston SWigan  BOROUGHS Chatham Canterbury  BOROUGHS Chatham Canterbury  BOROUGHS Chatham Dartford David Deal David Fylde  Dover Folkestone  South  Colorley David David Dover Folkestone  South David Folkestone  South David Mithworth  David Da | Wardle -   |                                | 10         | 2                  | 2            | - 1         | _  | _                       |
| \$\text{Whitefield} \times \begin{array}{c ccccccccccccccccccccccccccccccccccc  | West Houghton  |                                | _          | 42                 | 3            | 39          |  |                         |
| Withnell Worsley  - 50 39 9 26  RURAL DISTRICTS Blackburn Burnley - 13 3 9  Chorley - 50 43 8 35  Clitheroe - 142 11 31  Garstang - 20 30 11 19  Lancaster - 82 38 44  Limehurst - 22 4 18  Lunesdale - 14 9 5 5  Preston (a)  Ulverston Warrington Warrington West Lancashire West Lancashire Whiston §Wigan - 40 189 34 31 12 10  BOROUGHS Chatham Dartford Dartford Deal Dartford Deal Dover Faversham - 50 24 14 6  Folkestone - 124 88 5 5 3 444 25  | §Whitefield<br>Whitworth   |                                | 50         | 62                 |              |             | -  | $[-, \underline{\bot}]$ |
| Worsley   |  |                                | _          |                    |              |             |  | _                       |
| RURAL DISTRICTS   Blackburn   -   |  |                                | 50         |                    |              |             | The Art Control of the Control of th |                         |
| Blackburn Burnley   | RURAL DISTRICTS  |                                |            | OST II             |              | THE A       | 30.5   | 199                     |
| Burnley Chorley Chorley Clitheroe Fylde   | Blackburn  |                                |            | 26                 | 2            | 12          |  |                         |
| Clitheroe Fylde  — — — — — — — — — — — — — — — — — — —  |  | _                              |            | 13                 | 3            | 9           | 1000   |                         |
| Fylde       —       42       11       31       —       —         Garstang       —       20       30       11       19       —       —         Lancaster       —       —       82       38       44       —       —         Limehurst       —       —       82       38       44       —       —         Limehurst       —       —       22       4       18       —       —         Lunesdale       —       —       14       9       5       —       —         Preston (a)       —       —       14       9       5       —       —         Warrington       —       —       42       15       27       —       —         Whiston       34       50       122       52       57       —       4         Wigan       —       20       18       10       7       —       —         SOUTH EASTERN       Kent (Part of)       —       401       89       34       31       12       10         BOROUGHS       —       —       100       205       29       130       25       18  | Clitheroe  |                                | 50         |                    |              |             |  |                         |
| Garstang Lancaster Limehurst Lunesdale Preston (a)  Ulverston Warrington West Lancashire Whiston §Wigan  SOUTH EASTERN  Kent (Part of) COUNTY BOROUGH Canterbury  BOROUGHS Chatham Dartford Dart  | Fylde  | _                              |            | 42                 | 11           |             | 4  |                         |
| Lancaster   | Garstano   |                                | 00         |                    |              |             |  | - 保護                    |
| Limehurst   | Lancaster  |                                | 20         | 82                 |              |             |  | _                       |
| Deal       |  | -                              | _          | 22                 |              |             | THE RESERVE AND ADDRESS OF THE PARTY OF THE  |                         |
| Ulverston Warrington West Lancashire Whiston South Eastern Kent (Part of) COUNTY BOROUGH Canterbury  BOROUGHS Chatham Dartford Dartford Deal Dover Faversham Folkestone  Ulverston  -   | Preston (a)  |                                | -          |                    |              |             | _  |                         |
| Warrington       —       —       193       45       148       —       —         West Lancashire       —       46       254       11       205       —       —         Whiston       34       50       122       52       57       —       4         \$Wigan       —       20       18       10       7       —       —       4         SOUTH EASTERN       Kent (Part of)       COUNTY BOROUGH       —       401       89       34       31       12       10         BOROUGHS       Chatham       —       203       77       40       32       2       2       2         Dartford       —       100       205       29       130       25       18         Dover       60       400       49       19       16       —       8         Faversham       —       50       24       14       6       —       —         Folkestone       —       124       88       5       3       44       35  |  |                                |            | 70                 | 9            | 60          | + -  | 1 m                     |
| West Lancashire       —       46       254       11       205       —       —         Whiston       34       50       122       52       57       —       4         SWigan       —       20       18       10       7       —       4         SOUTH EASTERN         Kent (Part of)       —       401       89       34       31       12       10         BOROUGHS       —       203       77       40       32       2       2       2         Chatham       —       100       205       29       130       25       18         Deal       —       100       78       8       3       2       3       —         Dover       60       400       49       19       16       —       8         Faversham       —       50       24       14       6       —       —         Folkestone       —       124       88       5       3       44       25   |  | -                              | 72         |                    |              |             | 91 -   | 114                     |
| Whiston §Wigan       34       50       122       52       57       —       4         SOUTH EASTERN         Kent (Part of)       —       401       89       34       31       12       10         BOROUGHS<br>Chatham<br>Dartford<br>Deal<br>Dover<br>Faversham       —       203       77       40       32       2       2       2         BOROUGHS<br>Chatham<br>Dartford<br>Deal<br>Folkestone       —       100       205       29       130       25       18         BOROUGHS<br>Chatham<br>Dartford<br>Deal<br>  | West Lancashire  |                                | 46         |                    |              |             | _  | _                       |
| SOUTH EASTERN   | Whiston  | 34                             | 50         | 122                | 52           |             |  | 4                       |
| Kent (Part of)         COUNTY BOROUGH         —         401         89         34         31         12         10           BOROUGHS         —         203         77         40         32         2         2         2           Chatham         —         100         205         29         130         25         18           Deal         100         78         8         3         2         3         —           Folversham         —         60         400         49         19         16         —         8           Folkestone         —         124         88         5         3         44         25  | § Wigan  | _                              | 20         | 18                 | 10           |             | - ·  |                         |
| COUNTY BOROUGH         —         401         89         34         31         12         10           BOROUGHS         —         203         77         40         32         2         2         2           Chatham         —         100         205         29         130         25         18           Deal         100         78         8         3         2         3         —           Foversham         —         60         400         49         19         16         —         8           Folkestone         —         124         88         5         3         44         25  | SOUTH EASTERN  | -                              |            | 90                 | 98           |             |  |                         |
| Canterbury       —       401       89       34       31       12       10         BOROUGHS<br>Chatham<br>Dartford<br>Deal<br>Deal<br>Dover<br>Faversham       —       203       77       40       32       2       2       2         100       205       29       130       25       18         Dover<br>Faversham       60       400       49       19       16       —       8         Folkestone       —       124       88       5       3       44       25  | county populati  |                                | 790        | 98                 |              |             |  |                         |
| BOROUGHS       —       203       77       40       32       2       2         Chatham       —       100       205       29       130       25       18         Deal       100       78       8       3       2       3       —         Folversham       —       60       400       49       19       16       —       8         Folkestone       —       124       88       5       3       44       25   | Canterbury   | 1 2                            | 401        | 89                 | 34           | 21          | 10   | 10                      |
| Chatham Dartford Deal Deal Faversham       —       203   77   40   32   2   2   2   2   2   2   2   2   |  |                                | 101        | 09                 | 34           | 31          | 12   | 10                      |
| Dartford       —       100       205       29       130       25       18         Deal       100       78       8       3       2       3       -       18         Dover       60       400       49       19       16       -       -       8         Faversham       -       50       24       14       6       -       -       -         Folkestone       -       124       88       5       3       44       35   |  |                                | 200        | 77                 | 40           | 1518/1      |  |                         |
| Deal Dover Faversham       100   78   8   3   2   3   -8   19   16   -8   19   16   -8   -8   14   14   14   16   -8   -8   18   18   18   18   18   18   | Dartford   |                                |            |                    |              |             |  |                         |
| Folkestone  |  |                                | 78         | 8                  | 3            |             |  |                         |
| Folkestone — 124 88 5 3 44 25   |  | 60                             |            |                    | 19           | 16          | -  |                         |
|   |  |                                | 30         | 24                 | - 14         | 6           | ·  | No.                     |
| Gillingham 80 212 141 48 63 8 17  | Folkestone<br>Gillingham   | 80                             |            |                    | 5            | 3           | 44   | 35                      |

| 1994   | Maryadar pa   | Housing A                      | uthorities a                      | nd Housing                  | Association                      | ns—Permar                         | nent Housing         | stised                            | ed pressi                      |                            |
|--|---|--------------------------------|-----------------------------------|-----------------------------|----------------------------------|-----------------------------------|----------------------|-----------------------------------|--------------------------------|----------------------------|
| Sit  | es  | enally a wil                   | i west                            |                             | House                            | es and Flats                      | S                    |                                   |                                | Est.                       |
| Possession obtained  |   |                                | gs<br>Houses                      | Alu                         | minium Ho                        | ouses                             | Rebuild<br>Destroyed | ing War<br>Dwellings              | Pop.<br>Mid-<br>1939<br>in     |                            |
| develop-<br>ment or<br>house<br>erection<br>not yet<br>begun | develop-<br>ment<br>house<br>erection<br>not yet<br>begun | No.<br>on tenders<br>approved  | No.<br>under<br>con-<br>struction | Com-<br>pleted              | No.<br>on<br>tenders<br>approved | No.<br>under<br>con-<br>struction | Completed            | No.<br>under<br>con-<br>struction | Com-<br>pleted                 | 000's                      |
| (1)  | (2)   | (3)                            | (4)                               | (5)                         | (6)                              | (7)                               | (8)                  | (9)                               | (10)                           | (11)                       |
|  |   | 2 724                          | Em.                               |                             |                                  |                                   |                      | ,—2KM                             | r—court<br>N Disc<br>sheeten   |                            |
| 50<br>420  | 144<br>   | 594<br>43<br>50<br>504<br>275  | 460<br>22<br>50<br>212<br>141     | 134<br>—<br>102<br>71       | ×-                               |                                   |                      |                                   | 7                              | 40<br>9<br>3<br>48<br>39   |
| 130<br>6<br>1,600  | 20<br>6<br>6<br>48<br>180                                 | 50<br>32<br>292<br>429<br>20   | 42<br>14<br>185<br>337<br>10      | 18<br>93<br>78<br>10        | 25                               | -                                 |                      |                                   | 22<br>1                        | 2<br>3<br>34<br>39<br>4    |
| <b>2</b> 50  | 8 130   | 48<br>120                      | 101                               | 8 19                        | 01-                              |                                   | _                    |                                   | ede To Del                     | 3 33                       |
| _<br>_<br>_<br>4   | 118<br>74<br>124<br>192                                   | 327<br>36<br>82<br>196<br>179  | 145<br>14<br>54<br>128<br>33      | 41<br>22<br>26<br>68<br>122 | 03                               |                                   |                      |                                   | 3 = = =                        | 22<br>13<br>16<br>18<br>14 |
| 200 -<br>-<br>-<br>300                                       | 202<br>450<br>52<br>14<br>88                              | 136<br>118<br>48<br>138<br>174 | 73<br>44<br>37<br>42<br>138       | 55<br>74<br>11<br>40<br>32  |                                  |                                   |                      | 2<br>-<br>-                       |                                | 16<br>21<br>8<br>8<br>18   |
|  | 36  | 66                             | 26                                | 40                          | _                                | -                                 | -                    | -                                 | -                              | 16                         |
| 22<br>100<br>664<br>—<br>34                                  | 4<br>16<br>100<br>4                                       | 106<br>126<br>192<br>60<br>122 | 98<br>74<br>89<br>36<br>78        | 8<br>34<br>89<br>10<br>36   |                                  |                                   |                      |                                   | 11 11                          | 16<br>13<br>33<br>9<br>9   |
|  | 32<br>22<br>-<br>58<br>64                                 | 110<br>44<br>197<br>156<br>216 | 36<br>20<br>147<br>78<br>176      | 14<br>10<br>23<br>40<br>20  | 80                               | -                                 |                      | NET P                             | = 0<br>  = 0<br>  = 0<br>  = 0 | 23<br>9<br>14<br>16<br>31  |
| <br>46<br><br>24<br>28                                       | 37<br>24<br>244<br>166<br>2                               | 72<br>180<br>90<br>194<br>250  | 28<br>114<br>44<br>180<br>81      | 30<br>66<br>30<br>14<br>61  | 80E                              |                                   |                      |                                   |                                | 3<br>28<br>9<br>17<br>18   |
| 40<br>22<br>22   | 73<br>150<br>22   | 164<br>298<br>216              | 81<br>189<br>49                   | 27<br>109<br>17             | 00                               | =                                 |                      | =                                 | =                              | 6 19 9                     |

| Housing Authority          | Tempora   | ary Housing  | Н                                     | ousing under Licence—Permanent Housing |                |                         |                           |  |
|----------------------------|---|--------------|---------------------------------------|--|----------------|-------------------------|---------------------------|--|
| 22                         | Но  | ouses        |                                       | New I                                  | Owellings      | Rebui                   | lding War<br>ed Dwellings |  |
| Name                       | Under<br>con-<br>struction<br>including<br>slabbing | Completed    | Total<br>No. on<br>Licences<br>issued | Under<br>con-<br>struction             | Com-<br>pleted | Under con-<br>struction | Completed                 |  |
| (12)                       | (13)  | (14)         | (15)                                  | (16)                                   | (17)           | (18)                    | (19)                      |  |
| Kent (Part of)—cont.       |   |              |                                       |  |                |                         |                           |  |
| BOROUGHS—cont.             |   | 1 100        | 1 55                                  |  | 00.1           | iei -                   |                           |  |
| Gravesend                  | _   | 118          | 163                                   | 43                                     | 70             | 15                      | -                         |  |
| Hythe                      | -   |              | 34                                    | 15                                     | 72             | 15                      | 26                        |  |
| Lydd                       | -   | 30           | 2                                     | _                                      | 1              | 15                      | 1                         |  |
| Maidstone<br>Margate       | _   | 132          | 198                                   | 88                                     | 91             | 8                       | 10                        |  |
| margate                    | -   | 70           | 162                                   | 29                                     | 65             | 24                      | 39                        |  |
| New Romney                 |   | 20           | 0                                     | 73.736                                 |                | The same                | 1                         |  |
| Queenborough               | All Labor   | 20           | 2                                     | -                                      | -              | 1                       | -                         |  |
| Ramsgate                   | 23  | * 151        | 302                                   | 103                                    | 156            | 10                      | _                         |  |
| Rochester                  |   | 450          | 121                                   | 23                                     | 26             | 16<br>36                | 27                        |  |
| Sandwich                   | -   |              | 32                                    | 14                                     | 17             | 30                      | 25                        |  |
| Tenterden                  |   |              |                                       |  |                |                         |                           |  |
| Tunbridge Wells            |   | 10           | 38                                    | 8                                      | 27             | 3                       | 3 7 N                     |  |
| (Royal Tunbridge Wells)    |   | 100          | 21                                    | 8                                      | 7              | -                       | 1                         |  |
| (===) at Landing (Vens)    |   |              |                                       |  |                |                         |                           |  |
|                            |   |              | 34 F                                  | 70 28                                  |                | 770                     |                           |  |
| URBAN DISTRICTS            |   |              |                                       |  |                | 1001 16                 | - 58 - 1                  |  |
| Ashford                    | 9   | 135          | 45                                    | 19                                     | 8              | 4                       | 3                         |  |
| Broadstairs and St. Peters | -   | -            | 74                                    | 33                                     | 23             | 4                       |                           |  |
| Herne Bay<br>Northfleet    | -   | 50           | 113                                   | 31                                     | 78             | 2                       | 2                         |  |
| Sevenoaks                  |   | 50           | 34                                    | 9                                      | 9 -            | 6                       | 10                        |  |
| o venours                  |   | -            | 94                                    | 15                                     | 63             | 1                       | 15                        |  |
| Sheerness                  |   | 46           | 6                                     | 2                                      |                | ing in                  |                           |  |
| Sittingbourne and Milton   | _   | 50           | 22                                    | 5                                      | 4              | _                       | \                         |  |
| Southborough               |   | 30           | 10                                    | 7                                      | 3              | 9                       | 8.81                      |  |
| Swanscombe                 |   | 100          | 5                                     | 1                                      | 1              |                         |                           |  |
| Tonbridge                  | -   | -            | 61                                    | 22                                     | 37             |                         |                           |  |
| Whitstable                 |   |              | A                                     | 34                                     |                |                         |                           |  |
| Whitstable                 |   | - 4          | 162                                   | 33                                     | 109            | 12                      | 6                         |  |
|                            |   | The state of | ar si                                 |  |                | 30                      |                           |  |
| RURAL DISTRICTS            |   |              |                                       |  |                |                         |                           |  |
| Bridge Blean               | _   | 12           | 86                                    | 24                                     | 50             | 6                       | 1                         |  |
| Cranbrook                  | -   | -            | 41                                    | 18                                     | 9              | 3                       | 7                         |  |
| Dartford<br>Dover          | -   | 150          | 176                                   | 34                                     | 125            | 9                       | 8                         |  |
| East Ashford               | -   | -            | 36                                    | 12                                     | 22             |                         | 8                         |  |
| Last Ashioid               | -   | - 1          | 49                                    | 22                                     | 17             | _                       | 1                         |  |
| Eastry                     | 20  |              | 43                                    | 00                                     | 1.             |                         |                           |  |
| Elham                      |   |              | 23                                    | 20                                     | 11             | _                       | 1                         |  |
| Hollingbourn               | -   | 40           | 64                                    | 23                                     | 23             | 3 3                     | 3                         |  |
| Maidstone                  | -   | -            | 79                                    | 36                                     | 41             | 3                       | 1 2                       |  |
| Malling                    | 20  | 80           | 95                                    | 27                                     | 54             | 4                       | 3                         |  |
| Romnov Mores               |   |              |                                       |  |                |                         | U                         |  |
| Romney Marsh<br>Sevenoaks  | 82  | 45           | 47                                    | 17                                     | 22             | 8                       | -                         |  |
| Sheppey                    | 82  | 45<br>30     | 130                                   | 34                                     | 80             | 9                       | 7                         |  |
| Strood                     |   | 22           | 34<br>92                              | 7                                      | 25             | 1                       | _                         |  |
| Swale                      |   | 43           | 78                                    | 35<br>30                               | 44             | -                       | 1                         |  |
|                            |   | 10           | 10                                    | 30                                     | 36             | -                       | 3                         |  |
| Tenterden                  | -   | 27           | 19                                    | 11                                     | 6              |                         | 1                         |  |
| Tonbridge                  | -   | 100          | 199                                   | 69                                     | 118            | 2                       | 1                         |  |
| West Ashford               | -   | -            | 28                                    | 22                                     | 6              | 88 _ 88                 | 91000                     |  |

| The state of the s | ti (name 1)   | Housing A                       | Authorities                       | and Housin                    | g Association                    | ons—Perma                         | anent Housing | g                                       | Section Support         |                            |
|--|---|---------------------------------|-----------------------------------|-------------------------------|----------------------------------|-----------------------------------|---------------|---|-------------------------|----------------------------|
| Sit  | es  | applicated                      |                                   |                               | House                            | s and Flats                       |               |   |                         | Est.<br>Pop.               |
| Possession obtained  | Developed<br>or under                                     |                                 | New Dwellin<br>Aluminium          |                               | Alu                              | minium H                          | ouses         |   | ling War<br>I Dwellings | Mid-<br>1939<br>in         |
| develop-<br>ment or<br>house<br>erection<br>not yet<br>begun   | develop-<br>ment<br>house<br>erection<br>not yet<br>begun | No.<br>on tenders<br>approved   | No.<br>under<br>con-<br>struction | Com-<br>pleted                | No.<br>on<br>tenders<br>approved | No.<br>under<br>con-<br>struction | Completed     | No.<br>under<br>con-<br>struction       | . Completed             | 000's                      |
| (1)  | (2)   | (3)                             | (4)                               | (5)                           | (6)                              | (7)                               | (8)           | (9)                                     | (10)                    | (11)                       |
| 640<br>•   | 136<br>78<br>398  | 100<br>466<br>292               | 82<br>217<br>215                  | 14<br>205<br>55               | 317                              | _                                 | _             |   | - tak                   | 13<br>41<br>37             |
| 16<br>-<br>8<br>4<br>-   | 36<br>99<br>53<br>126<br>32                               | 324<br>257<br>171<br>280<br>182 | 152<br>141<br>152<br>147<br>118   | 142<br>112<br>19<br>131<br>48 | 90                               |                                   |               | -                                       | 6                       | 28<br>23<br>17<br>19<br>21 |
| 36<br>100<br>178<br>100  | 203<br>18<br>14<br>202<br>—                               | 131<br>78<br>232<br>206<br>284  | 118<br>54<br>96<br>143<br>82      | 13<br>24<br>136<br>35<br>40   | 03-<br>03-<br>03-<br>03-         |                                   |               |   | 3                       | 19<br>10<br>22<br>31<br>42 |
| 36<br>38<br>410<br>72  | 277<br>176<br>198<br>314<br>36                            | 94<br>166<br>320<br>460<br>192  | 47<br>79<br>172<br>271<br>127     | 43<br>75<br>136<br>119<br>63  | 36-                              |                                   |               | = 1                                     | -<br>  -<br>  4<br>  -  | 12<br>21<br>27<br>35<br>27 |
| 1,322<br>—<br>328  | 818<br>12<br>74   | 1,092<br>216<br>180             | 705<br>121<br>137                 | 248<br>79<br>8                | 84 —<br>46 —<br>88 —             |                                   |               |   | 17<br>26<br>20          | 147<br>56<br>64            |
| 24<br>   | 8<br>362<br>80<br>36                                      | 146<br>196<br>120<br>58         | 144<br>75<br>54<br>42             | 63<br>66<br>10                |                                  | =                                 |               | -<br>-<br>-<br>-<br>273                 | - ngti                  | 24<br>60<br>12<br>4        |
| 136<br>  | 76<br>  | 92<br>182<br>83<br>50<br>112    | 52<br>130<br>61<br>38<br>58       | 8<br>52<br>22<br>12<br>54     | 0.5                              | =                                 |               |   | 1992                    | 7<br>14<br>10<br>7<br>12   |
| -  | 2   | 54                              | 32                                | 22                            | -                                | -                                 | -             | -                                       | 1                       | 9                          |
| 13<br>14<br>42<br>96<br>16   | 35<br>16<br>7<br>42<br>222                                | 221<br>124<br>375<br>224<br>160 | 170<br>65<br>173<br>88<br>104     | 12<br>57<br>188<br>52<br>48   | 100                              |                                   |               | ======================================= | = -                     | 28<br>18<br>25<br>34<br>39 |
| <b>25</b> 6  | 24<br>84  | 44<br>347<br>309                | 36<br>193<br>225                  | 4<br>72<br>56                 | - (3) 28 C                       |                                   | 24, Column (  | 5) —                                    |                         | 2<br>17<br>61              |

(a) See Note 11, Column (3) 28, Column (4) 24, Column (5) —.

| Housing Authority   | Tempora   | ry Housing                    | Но                                    | ousing under                | r Licence—I                   | Permanent H   | lousing   |
|---|---|-------------------------------|---------------------------------------|-----------------------------|-------------------------------|---|---|
| ***   | Но  | uses                          |                                       | New I                       | Owellings                     |   | lding War<br>ed Dwellings                                 |
| Name  | Under<br>con-<br>struction<br>including<br>slabbing | Completed                     | Total<br>No. on<br>Licences<br>issued | Under<br>con-<br>struction  | Com-<br>pleted                | Under cor-struction   | Completed   |
| (12)  | (13)  | (14)                          | (15)                                  | (16)                        | (17)                          | (18)  | (19)  |
| Surrey (Part of) BOROUGHS Godalming Guildford Reigate                           | =   | 100<br>100                    | 58<br>112<br>150                      | · 16<br>45<br>45            | 40<br>53<br>71                | <u>-</u>  |   |
| URBAN DISTRICTS Caterham and Warlingham Chertsey Dorking Egham Farnham          | - 1   | 100<br>-<br>100               | 247<br>214<br>124<br>110<br>121       | 51<br>52<br>47<br>30<br>33  | 121<br>154<br>49<br>69<br>77  | 24<br>1<br>2<br>-   | 13<br>7<br>-<br>3   |
| Frimley and Camberley Haslemere Leatherhead Walton and Weybridge Woking         |   | 48<br>100<br>50<br>100<br>101 | 50<br>51<br>440<br>217<br>225         | 12<br>21<br>92<br>46<br>61  | 34<br>24<br>308<br>152<br>148 | $     \begin{array}{c c}         & 1 \\         & 20 \\         & 13 \\         & 5     \end{array} $ | $ \begin{array}{c} 2 \\ \hline 19 \\ 3 \\ 4 \end{array} $ |
| RURAL DISTRICTS Bagshot Dorking and Horley Godstone Guildford Hambledon         | =   | 85<br>150<br>43               | 93<br>276<br>109<br>185<br>90         | 26<br>104<br>39<br>60<br>31 | 57<br>123<br>60<br>108<br>46  | 3<br>5<br>4   |   |
| Sussex, East COUNTY BOROUGHS Brighton Eastbourne Hastings                       | =   | 500<br>210                    | 361<br>114<br>100                     | 96<br>5<br>16               | 246<br>4<br>10                | 10<br>71<br>53  | 8<br>21<br>10   |
| BOROUGHS Bexhill Hove Lewes Rye   | 5<br>—<br>—   | 75<br>—<br>42<br>—            | 77<br>206<br>31<br>2                  | 11<br>32<br>21              | 40<br>99<br>6<br>2            | 18<br>20<br>—   | 8<br>31<br>—  |
| URBAN DISTRICTS Burgess Hill Cuckfield East Grinstead Newhaven Portslade-by-Sea |   | 67<br>30<br>-<br>18           | 97<br>91<br>84<br>27<br>39            | 27<br>19<br>69<br>14<br>19  | 69<br>54<br>14<br>4<br>16     |   |   |
| Seaford   | _   | 10                            | 38                                    | 14                          | 18                            | 1   | 5   |
| RURAL DISTRICTS Battle (a) Chailey Cuckfield Hailsham Uckfield                  | 65<br>40<br>—<br>—                                  | 35‡<br>—<br>30<br>50          | 178<br>79<br>187<br>157<br>131        | 89<br>23<br>52<br>52<br>40  | 47<br>51<br>120<br>82<br>75   | 5<br>1<br>-<br>6<br>2   | $\frac{20}{1}$ 10 3                                       |
| Sussex, West BOROUGHS Arundel Chichester Worthing                               |   | 50<br>143<br>R.D., — 30.      | 12<br>92<br>296                       | 6<br>36<br>67               | 6<br>29<br>186                | -<br>12<br>21   | -<br>6<br>20  |

| Sit  | tes   |                                       | Houses and Flats                   |                                   |                                  |                                   |           |                                   | Est  |                                 |
|--|---|---------------------------------------|------------------------------------|-----------------------------------|----------------------------------|-----------------------------------|-----------|-----------------------------------|--|---------------------------------|
| Possession obtained  | Developed<br>or under                                     | except                                | New Dwelli<br>Aluminium            | ngs<br>Houses                     | Alu                              | ıminium H                         | ouses     |                                   | ing War<br>Dwellings   | Pop<br>Mid<br>1938<br>in        |
| develop-<br>ment or<br>house<br>erection<br>not yet<br>begun | develop-<br>ment<br>house<br>erection<br>not yet<br>begun | No.<br>on tenders<br>approved         | No.<br>under<br>con-<br>struction  | Com-<br>pleted                    | No.<br>on<br>tenders<br>approved | No.<br>under<br>con-<br>struction | Completed | No.<br>under<br>con-<br>struction | Com-<br>pleted   | 000,                            |
| (1)  | (2)   | (3)                                   | (4)                                | (5)                               | (6)                              | (7)                               | (8)       | (9)                               | (10)   | (11)                            |
| 12<br>   | 156<br>76<br>134<br>13                                    | 154<br>181<br>72<br>46<br>72          | 53<br>162<br>52<br>10<br>28        | 51<br>12<br>20<br>36<br>38        | 901                              |                                   | TO SEE    | ETOIR<br>Wadin                    | Part of other of other of other othe | 21<br>15<br>12<br>12<br>10      |
| 56<br>62<br>62<br>—  | 32<br>266<br>30<br>62<br>38<br>68                         | 416<br>212<br>315<br>110<br>34<br>190 | 224<br>130<br>174<br>82<br>6<br>84 | 176<br>80<br>88<br>12<br>28<br>60 | 901                              |                                   |           |                                   | -mar<br>-mar<br>-mar<br>-min<br>-min<br>has wolm   | 18<br>35<br>22<br>14<br>8<br>25 |

|      |         |       |     | 31 |
|------|---------|-------|-----|----|
| ec   | 129 4   | 149 1 | ITA | ~  |
| 1 54 | F-E-164 | 100   |     | 88 |
|      |         |       | -   | -  |

| Housing Authority  | Tempora   | Но                             | using under   | Licence—Pe   | rmanent Ho  | ousing   |   |
|--|---|--------------------------------|---|--|---|--|---|
| Sonai and an analysis of the sonai analy | Но  | Houses                         |   | New 1  | Dwellings   | Rebuilding War<br>Destroyed Dwelling                                     |   |
| Name   | Under<br>con-<br>struction<br>including<br>slabbing | Completed                      | Total<br>No. on<br>Licences<br>issued                             | Under con-<br>struction                                      | Com-<br>pleted  | Under con-<br>struction  | Completed                                   |
| (12)   | (13)  | (14)                           | (15)  | (16)   | (17)  | (18)   | (19)  |
| Sussex, West—cont.  URBAN DISTRICTS  Bognor Regis  Horsham  Littlehampton  Shoreham-by-Sea  Southwick  RURAL DISTRICTS  Chanctonbury  Chichester  Horsham  Midhurst  Petworth  Worthing  |   | 30<br>50<br>50<br>25<br>25<br> | 178<br>72<br>21<br>85<br>33<br>144<br>94<br>85<br>35<br>35<br>206 | -30<br>9<br>2<br>19<br>6<br>43<br>19<br>40<br>17<br>13<br>33 | 129<br>46<br>17<br>66<br>19<br>92<br>64<br>38<br>18<br>18 | 12<br>1<br>-<br>-<br>-<br>-<br>-<br>-<br>-<br>-<br>-<br>-<br>-<br>-<br>- | 4<br>13<br>1<br>-<br>2<br>2<br>2<br>-<br>11 |

#### INDEX

| REGIONS                              |            |   | PAGE             |
|--------------------------------------|------------|---|------------------|
|                                      | AGE        | Huntingdonshire                             |                  |
| East and West Ridings                | 8 20       | Kent—part in London Region                  |                  |
| Eastern                              | 30         | Kent—part in South Eastern Region           | 00               |
| London                               | 56         | Lancashire                                  | 10               |
| Midlands                             | 2          | Leicestershire                              | 10               |
| Northern                             | 14         | Lincolnshire (Parts of Holland)             |                  |
| North Midlands                       | 62         | Lincolnshire (Parts of Kesteven)            | 10               |
| North Western                        | 70         | Lincolnshire (Parts of Lindsey)             | 00               |
| South Eastern                        | 34         | London                                      |                  |
| Southern                             | 40         | Merionethshire                              | 00               |
| South Western                        | 48         | Middlesex                                   |                  |
| Wales                                | 40         | Monmouthshire                               | =0               |
|                                      |            | Montgomeryshire                             | 00               |
| ADMINISTRATIVE COUNTIES              |            | Norfolk                                     |                  |
| Anglesev                             | 48         | Northamptonshire                            |                  |
|                                      | 20         | Northumberland                              |                  |
|                                      | 34         | Nottinghamshire                             |                  |
|                                      | 48         | Oxfordshire                                 |                  |
|                                      | 36         | Pembrokeshire                               |                  |
| Buckinghamshire                      | 48         | Peterborough, Soke of                       |                  |
| Caernaryonshire                      | 22         | Radnorshire                                 |                  |
| Cambridgeshire                       | 50         | Rutlandshire                                |                  |
| Cardiganshire                        | 50         | Shropshire                                  |                  |
| Carmarthenshire                      | 62         | Somersetshire                               |                  |
| Cheshire                             |            | Southampton                                 |                  |
| Cornwall                             | 40         | Staffordshire                               |                  |
| Cumberland                           | 2          | Suffolk (East)                              |                  |
| Denbighshire                         | 50         | Suffolk (West)                              | 0.1              |
| Derbyshire (less High Peak District) | 14         | Surrey—part in London Region                |                  |
| Derbyshire (High Peak District)      | 64         | Surrey—part in South Eastern Region         | - 1              |
| Devonshire                           | 42         | Sussex (East)                               |                  |
| Dorsetshire                          | 36         | Sussex (West)                               | 00               |
| Durham                               | 2.         | Warwickshire                                | •                |
| Ely, Isle of                         | 22         | Westmorland                                 | 10               |
| Essex—part in Eastern Region         | 22         | Wight, Isle of                              |                  |
| Essex—part in London Region          | 32         | Wiltshire                                   |                  |
| Flintshire                           | 52         | Wordestershire                              |                  |
| Gloucestershire                      | 44         | Yorkshire (North Riding)—in Northern Region |                  |
| Glamorganshire                       | 52         | Yorkshire (East Riding)—in East             | The state of the |
| Herefordshire                        | <b>5</b> 6 | and West Ridings Region                     |                  |
| Hertfordshire—part in Eastern Region | 24         | Yorkshire (West Riding)-in East             |                  |
| Hertfordshire—part in London Region  | 32         | and West Ridings Region                     |                  |

#### Crown Copyright Reserved

LONDON
PRINTED AND PUBLISHED BY HIS MAJESTY'S STATIONERY OFFICE
To be purchased directly from H.M. Stationery Office at the following addresses:
York House, Kingsway, London W.C.2; 13a Castle Street, Edinburgh, 2;
39-41 King Street, Manchester, 2; 1 St. Andrew's Crescent, Cardiff;
Tower Lane, Bristol, 1; 80 Chichester Street, Belfast
OR THROUGH ANY BOOKSELLER

1948
Price 1s. 3d. net