
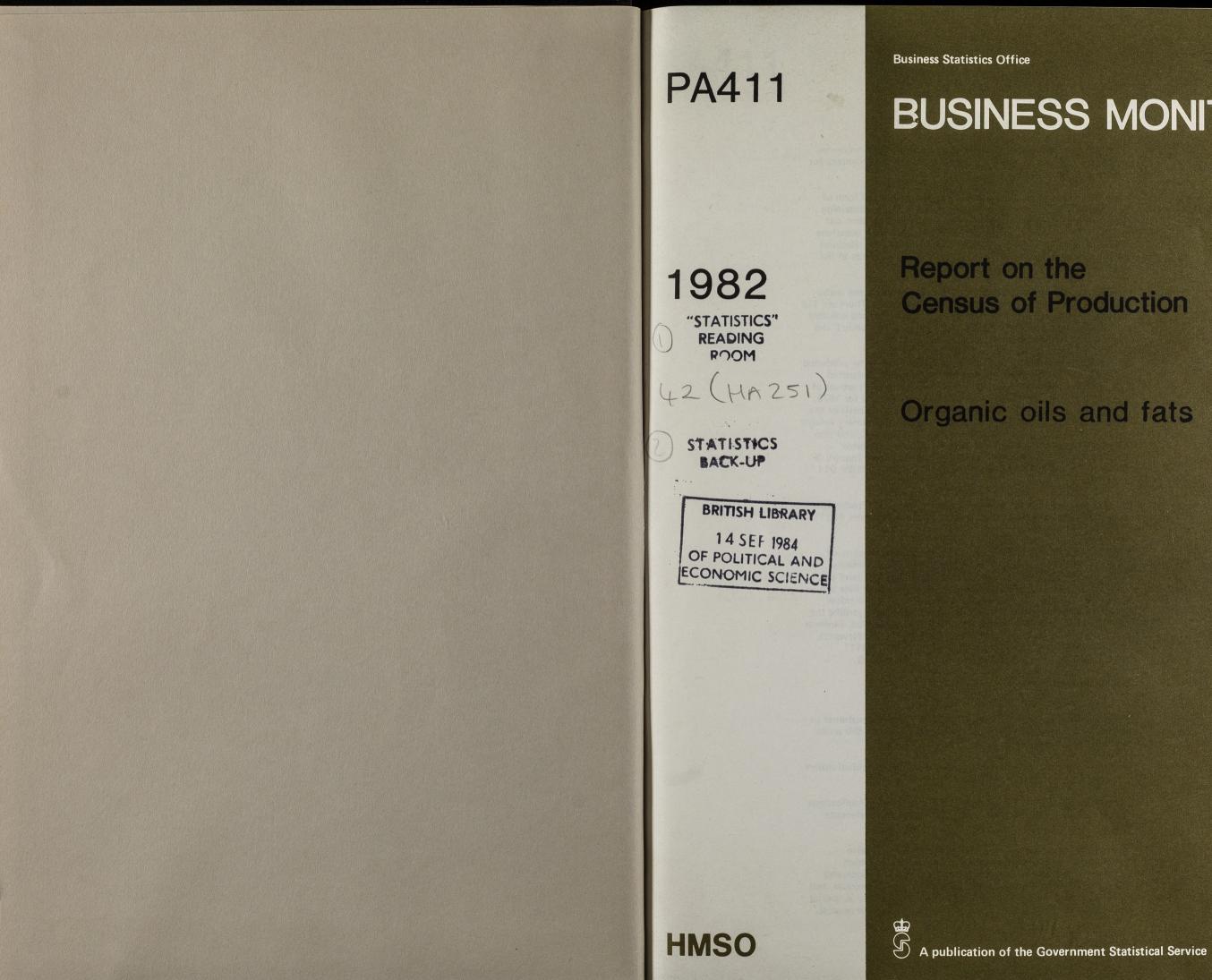




LONDON SCHOOL OF ECONOMICS AND POLITICAL SCIENCE 10, PORTUGAL STREET, LONDON WC2A 2HD Tel. 01-405 7686





BUSINESS MONITOR

BUSINESS MONITORS

SPECIAL NOTE FOR PURCHASERS

The Business Statistics Office, aided by industry and commerce, provides much of the statistical data required by Government for monitoring the economy.

You may, if you wish, purchase much of the data in the form of Business Monitors which are a series of publications containing statistical information compiled from inquiry forms sent out regularly by the BSO to selected firms asking detailed questions about production, sales, employment and investment. Business Monitors are the primary or in many cases the only source of the information they contain.

The Annual Census of Production Monitors deal with the manufacturing, energy, mining and construction industries. There are 118 Monitors in this series some of which cover more than one industry and they are all listed overleaf. They are prefixed by a code P (for Production) followed by A (annual series).

The 1980 Annual Census of Production was the first to be produced on the basis of the 1980 revision of the Standard Industrial Classification with individual reports covering three digit groups of the classification. 1980 reports contain comparable data for 1979, reworked from information originally published on the basis of the 1968 revision of the SIC. Also available is a special summary volume for the 1979 Census of Production based on 1980 SIC, and also containing the 1979 Purchases Inquiry Business Monitor -PA1002.1. 1979 Census of Production and Purchases Inquiry is available from HMSO Books price £21.00 reference ISBN 011 5141146.

If you would like details concerning Annual Census of Production data published for earlier years please telephone Newport 56111 (STD 0633) Ext 2455.

If you would like to know more about the complete series of Business Monitors please contact HMSO Books (Publicity Department), FREEPOST, Norwich NR3 1BR who will send you a copy of the detailed Business Monitor Brochure which lists the Monitors available and tells you how to order. For individual Monitor copies, back numbers or further information regarding the contents of Business Monitors please contact the Librarian, Business Statistics Office, Government Buildings, Cardiff Road, Newport, Gwent, NPT 1XG. Telephone Newport (0633) 56111, Extension 2973. Telex 497121; answer back BSONPT G.

Standing order service

Placing a standing order with HMSO BOOKS enables a customer to receive future editions of this title and/or other titles in this series automatically as published.

This saves the time, trouble and expense of placing individual orders and avoids the problem of knowing when to do so.

For details please write to HMSO BOOKS (PC 13A/1), Publications Centre, PO Box 276, London SW8 5DT and quoting reference X30.04.11.

The standing order service also enables customers to receive automatically as published all material of their choice which additionally saves extensive catalogue research. The scope and selectivity of the service has been extended by new techniques, and there are more than 3,500 classifications to choose from. A special leaflet describing the service in detail may be obtained on request.

PA411

BUSINESS MONITOR A publication of the Government Statistical Service

1982

Organic oils and fats

(10 & 11 Geo.6 Cha.39 sec 7)

Business Statistics Office

London: Her Majesty's Stationery Office

Report on the **Census of Production**

Presented by the Secretary of State for Trade and Industry to Parliament in pursuance of the Statistics of Trade Act 1947

Department of Trade and Industry

LIST OF INDUSTRY REPORTS

.

PA1001	Introductory notes
PA111	Coal extraction and manufacture of solid fuels
PA120	Coke ovens
PA130	Extraction of mineral oil and natural gas
PA140 PA161	Mineral oil processing Production and distribution of electricity
PA162	Public gas supply
PA102	Water supply industry
PA210	Extraction and preparation of metalliferous ores
PA221	Iron and steel industry
PA222	Steel tubes
PA223	Drawing, cold rolling and cold forming of steel
PA224	Non-ferrous metals industry
PA231	Extraction of stone, clay, sand and gravel
PA239	Extraction of miscellaneous minerals (including salt)
PA241	Structural clay products
PA242	Cement, lime and plaster Building products of concrete, cement or plaster
PA243 PA244	Asbestos goods
PA244 PA245	Working of stone and other non-metallic minerals
PA246	Abrasive products
PA247	Glass and glassware
PA248	Refractory and ceramic goods
PA251	Basic industrial chemicals
PA255	Paints, varnishes and printing ink
PA256	Specialised chemical products mainly for industrial
	and agricultural purposes
PA257	Pharmaceutical products
PA258	Soap and toilet preparations
PA259	Specialised chemical products mainly for household
PA260	and office use Production of man-made fibres
PA200	Foundries
PA312	Forging, pressing and stamping
PA313	Bolts, nuts, etc.; springs; non-precision
	chains; metals treatment
PA314	Metal doors, windows, etc.
PA316	Hand tools and finished metal goods
PA320	Industrial plant and steelwork
PA321	Agricultural machinery and tractors
PA322	Metal-working machine tools and engineers' tools
PA323	Textile machinery
PA324	Machinery for the food, chemical and related industries; process engineering contractors
PA325	Mining machinery, construction and mechanical
TAJZJ	handling equipment
PA326	Mechanical power transmission equipment
PA327	Machinery for printing, paper, wood, leather, rubber,
	glass and related industries: laundry and dry cleaning
	machinery
PA328	Miscellaneous machinery and mechanical equipment
PA329	Ordnance, small arms and ammunition
PA330	Manufacture of office machinery and data processing
PA341	equipment Insulated wires and cables
PA341 PA342	Basic electrical equipment
PA343	Electrical equipment for industrial use, and batteries
. , 10 10	and accumulators
PA344	Telecommunication equipment, electrical measuring
	equipment, electronic capital goods and passive
	electronic components
PA345	Miscellaneous electronic equipment
PA346	Domestic-type electric appliances
PA347	Electric lamps and other electric lighting equipment
PA351	Motor vehicles and their engines
PA352 PA353	Motor vehicle bodies, trailers and caravans
PA353 PA361	Motor vehicle parts Shipbuilding and repairing
PA362	Railway and tramway vehicles
PA363	Cycles and motor cycles
PA364	Aerospace equipment manufacturing and repairing
PA365	Miscellaneous vehicles
PA371	Measuring, checking and precision instruments and
	apparatus

PA372	Medical and surgical equipment and orthopaedic
	appliances
PA373	Optical precision instruments and photographic
	equipment
PA374	Clocks, watches and other timing devices
PA411	Organic oils and fats
PA412	Processing of bacon, meat and poultry
PA413	Preparation of milk and milk products
PA414	Processing of fruit and vegetables
PA415	Fish processing
PA416	Grain milling
PA419	Bread, biscuits and flour confectionery
PA420	Sugar and sugar by-products
PA421	Ice-cream, cocoa, chocolate and sugar confectionery
PA422	Animal feeding stuffs
PA423	Starch and miscellaneous foods
PA424	Spirit distilling and compounding
PA426	Wines, cider and perry
PA427	Brewing and malting
PA428	Soft drinks
PA429	Tobacco industry
PA431	Woollen and worsted industry
PA432	Cotton and silk industries
PA433	Throwing, texturing, etc. of continuous filament yarn
PA434	Spinning and weaving of flax, hemp and ramie
PA435	Jute and polypropylene yarns and fabrics
PA436	Hosiery and other knitted goods
PA437	Textile finishing
PA438	Carpets and other textile floorcoverings
PA439	Miscellaneous textiles
PA441	Leather (tanning and dressing) and fellmongery
PA442	Leather goods
PA451	Footwear
PA453	Clothing, hats and gloves
PA455 PA456	Household textiles and other made-up textiles Fur goods
PA450 PA461	Sawmilling, planing, etc. of wood
PA461 PA462	Manufacture of semi-finished wood products and
FA40Z	further processing and treatment of wood
PA463	Builders' carpentry and joinery
PA463	Wooden containers
PA465	Miscellaneous wooden articles
PA466	Articles of cork and plaiting materials, brushes and
1 7400	brooms
PA467	Wooden and upholstered furniture and shop and
1,740,	office fittings
PA471	Pulp, paper and board
PA472	Conversion of paper and board
PA475	Printing and publishing
PA481	Rubber products
PA483	Processing of plastics
PA491	Jewellery and coins
PA492	Musical instruments
PA494	Toys and sports goods
PA495	Miscellaneous manufacturing industries
PA500	Construction
PA1002	

1

PA411 ORGANIC OILS AND FATS

.

The info Classific	ormation in this ation Revised 1	report relates 980. The indu	to establishments cl ustry Group covers t	assified to the Organ the following Activit	nic o y He
4115	Margarine and	d compound c	ooking fats		
4116	 Crude of Crude of Crude of Treated Refining, hyd animal oils an 	ils from fish ar ils, cakes and r vegetable, mar lrogenating or id fats.	nd other marine anin neals from oil seeds rine and animal oils similarly treating ve	and nuts and fats getable, marine and	
	price £3.40.		sification see Standa	ard Industrial Classif	icati
			L		
			in mind the note	the data in the tabl s and definitions wh	es it ich c
LIST OF	CONTENTS				
Table	Title				
No					
1	Output	and costs, 197	/9—1982		
2	Capital	expenditure, 1	979–1982		
3			ogress, 1979–1982		
4			ents by size, 1982		
5	Percenta		twelve-month perio	ods covered by retur	ns re
6		ng ratios, 1979			

oils and fats industry, Group 411 in the Standard Industrial leadings: -

tion Revised 1980 obtainable from Her Majesty's Stationery

t is essential to bear commence on page 9.

received from United

Page

5 6-7

8 8

• 4 5

TABLE 1

Output and costs, 1979–1982

All United Kingdom establishments classified to the industry (a)

	Unit	1979	1980	1981	1982	
Enterprises	Number	64	64	65	58	
Establishments	"	73	73	73	68	
Sales of goods produced	£ million	860.3	869.0	877.3	942.9	
Receipts for work done and industrial services rendered		1.9	8.9	6.1	5.4	
Capital goods produced for establish- ments' own use	"	0.7	0.7	0.9	0.7	
Non-industrial services rendered	"	0.9	0.6	1.0	0.8	
Goods merchanted or factored		96.0	109.1	111.9	123.1	
Total sales and work done		959.9	988.3	997.1	1,072.9	
Increase during the year, work in progress and goods on hand for sale	"	5.3	-4.0	-3.5	-3.2	
Gross output	"	965.2	984.4	993.6	1,069.7	
Purchases of materials for use in pro- duction, and packaging and fuel		720.0	729.0	700.2	718.4(b)	
Purchases of goods for merchanting or factoring	"	92.1	90.4	100.1	123.4	
Increase during the year, stocks of materials, stores and fuel	"	-2.0	9.9	0.3	-5.1	
Cost of industrial services received	"	9.7	11.8	10.0	9.9	
Net output	"	141.3	163.1	183.6	212.9	
Total employment (c)	Thousand	9.2	8.8	8.2	· 8.0	
Net output per head	£	15,325	18,462	22,320	26,566	
Payments for non-industrial services						
Hire of vehicles, plant and machinery	£ million	0.9	1.0 、	1.1	1.1	
Rents of industrial and commercial buildings	,,	0.4	0.4	0.4	0.4	
Commercial insurance premiums	,,	1.5	1.7	1.7	1.7	
Bank charges		0.1	0.1	0.1	0.1	
Other non-industrial services	"	25.4	33.1	33.7	33.3	
Licensing of motor vehicles	"	0.1	0.1	0.2	0.2	
Rates, excluding water rates	"	1.6	2.0	2.4	2.8	
Gross value added at factor cost	"	111.3	124.7	144.1	173.3	
Gross value added at factor cost per head	£	12,069	14,110	17,512	21,617	

(a) Including estimates for establishments not making satisfactory returns, non-response and establishments not selected for the Census. Satisfactory returns accounted for 89 per cent of employment within the industry.

4

(b) Purchases are shown net of special levies, subisidies and allowances.

Average number employed, during the year, including full and part-time employees and working proprietors. (c)

PA411

TABLE 2									PA411
Capital expenditure, 1979–1982 All United Kingdom establishments	classified to 1	he indust	ry (a)(b)						£ million
	1979	Wagés a	1980	addina ana fi	1981	EMIDIN	1982	and a state of the	and and and a
Land and buildings									
New building work Land and existing buildings	2.3		2.1		1.2		0.9		
Acquisitions Disposals	0.6		1.1 0.1		0.2 0.1		1.0		
Plant and machinery									
Acquisitions	14.0		17.8		14.4		16.5		
Disposals	0.1		0.3		0.1		0.5		
Vehicles									
Acquisitions	1.3		0.6		0.7		0.9		
Disposals	0.3		0.2		0.2		0.3		
Total net capital expenditure	17.8		21.0		16.2		18.5		9 loos-oos

(a) Including estimates for establishments not making satisfactory returns, non-response and establishments not selected for the Census. (b) Capital expenditure in respect of manufacturing establishments where production had not commenced before the end of the year, is

included.

TABLE 3

Stocks and work in progress, 1979–1982 All United Kingdom establishments classified to the industry (a)

	1979	1980	1981
		Increa	ise during year
Materials, stores and fuel	-2.0	9.9	0.3
Work in progress	1.0	-1.8	-0.3
Goods on hand for sale	4.2	-2.2	-3.2
Total	3.3	5.9	-3.2

(a) Including estimates for establishments not making satisfactory returns, non-response and establishments not selected for the Census.

	£ million
1982	Value at end of 1982
	65.5
	8.6
-3.1	17.1
-8.2	91.2

TABLE 4

Analysis of establishments by size, 1982 All United Kingdom establishments classified to the industry (a)

group (b)			Employmen			Wages and sa				
57	lish- ments (c)	prises (d)								
			Total (e)	Opera- tives	Admin- istrative, technical	Operatives	.9	Administrat technical and		
					and clerical					
						Total	per head	Total	per head	
	Number	Number	Thousand	Thousand	Thousand	£ million	£	£ million	£	
1–10	28	27	0.2)							
11–19	11	11) 0.2)							
20-49	5	5) 0.2)	0.6	0.4	3.8	6,359	3.0	8,401	
50-99	7	7) 0.5)							
100–199	5	5	0.8	0.4	0.3	3.3	7,430	2.6	8,373	
200–299	5	5	1.2	0.8	0.4	4.7	5,763	2.8	7,098	
300 and over	7	6	5.1	3.8	1.3	27.9	7,411	12.9	9,813	
Total	68	58	8.0	5.6	2.4	39.7	7,061	21.4	8,959	

(a) Including estimates for establishments not making satisfactory returns, non-response and establishments not selected for the Census.

(b) Average number employed during the year, including full and part-time employees and working proprietors.

- (c) Establishments employing fewer than 20 persons are generally exempt from Business Statistics Office inquiries and data for these establishments are therefore of doubtful reliability. Figures for establishments employing 1–10 persons are particularly at risk. They should be regarded merely as the best estimates available and used with caution.
- (d) The count of enterprises shown in each row represents the number of enterprises, irrespective of size, owning the establishments shown in the previous column, i.e. the number of enterprises owning the establishments within the size group indicated by the row heading. It should be noted that because an enterprise may own establishments in more than one size group, the sum of the individual enterprise counts may exceed the total for the industry.

6

(e) Including working proprietors.

sales vork	Gross output	Net output		Gross value added at
(g)				factor cost
		Total	per head	Total
lion	£ million	£ million	£	£ million
i.3	125.2	15.2	15,718	(j)
8.6	253.5	27.5	36,316	28.9(j)
).4	110.3	17.5	14,444	10.9
8.5	580.8	152.7	30,077	133.4

Total s

and we

done

£ milli

125.

253.

110.

583.

1,072.9	1,069.7	212.9	26,566	173.3	

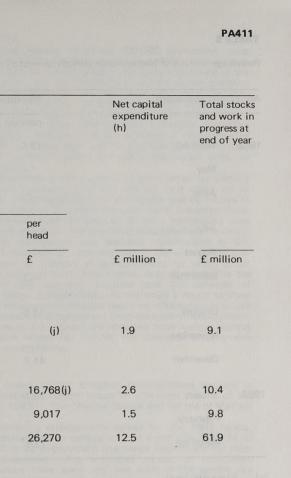
(f) The cost of employers' contributions to national insurance, pensions and welfare s estimated for the industry at £10.2 million.

(g) Sales of goods produced, capital goods manufactured and buildings constructed by industrial and non-industrial services rendered and merchanted goods.

(h) New building work plus acquisitions less disposals of land and existing buildings, v

(j) Gross value added data relate to establishments employing 1-199.

7



21,617	18.5	91.2	
schemes and the run	ning costs of ca		
y establishments for	their own use,		
ehicles and plant an			

PA411

Percentage analysis of twelve-month periods covered by returns received from United Kingdom establishments, 1982

Accounting year ended		Percentag	Percentage of total returns received			centage of to	otal number empl	loyed	
19	N BRIE MANN	CTISCIL ^T	per cent	The section of the se		per	cent		dene (q)
982	April (a)		12.5			11.	.7		
	Мау		-				_		
	June		<u> </u>				-		
	July						- 1997		
	August		-						
	September		4.2			0.	7		
	October		12.5			9.	.1		
	November		_				-		
	December		41.7		•	56.	5		
983	January		16.7			20.	0		
	February		0.40				17.5		
	March (b)		12.5			1.	9		

(a)From 6th April

(b)Including returns made for twelve-month period ended 1st to 5th April 1983.

TABLE 6

Operating ratios, 1979-1982

All United Kingdom establishments classified to the industry (a)

	Unit	1979	1980	1981	1982
Gross output per head	£	104,681	111,415	120,788	133,466
Net output per head	£ ,#	15,325	18,462	22,320	26,566
Gross value added per head	£	12,069	14,110	17,512	21,617
Gross value added as a percentage of gross output	%	12	13	14	16
Ratio of gross output to stocks		11.0	10.2	10.5	11.7
Wages and salaries as a percentage of gross value added	%	41	43	39	35
Ratio of operatives to administrative, technical and clerical employees		2.6	2.5	2.5	2.4
Wages and salaries per administrative, technical and clerical employee	£	5,833	6,902	8,084	8,959
Wages and salaries per operative	£	4,706	5,739	6,279	7,061
Net capital expenditure per head	£	1,930	2,374	1,973	2,303
Net capital expenditure as a percentage of gross value added	%	16	17	11	11

Including estimates for establishments not making satisfactory returns, non-response and establishments not selected for the Census.

8

These notes give the main information needed for interpreting the figures in the industry Business Monitors: more detailed information about the census is given in a separate Business Monitor - PA1001 (Introductory Notes) of the Report on the Census of Production,

GENERAL INFORMATION

NOTES

CHANGES MADE FOR 1982

There were no major changes between the 1982 census and the 1981 census.

INDUSTRIAL CLASSIFICATION

The 1982 census is being conducted on the SIC (Revised 1980). The United Kingdom SIC was first issued in 1948 and revised in 1958, 1968 and 1980. It exists to promote uniformity and comparability in the official statistics of the United Kingdom. Prior to the 1980 revision the general principles followed were those of the International Standard Industrial Classification of all Economic Activities of the United Nations Statistical Office but for the 1980 revision an attempt was made to align the United Kingdom classifi cation as closely as practicable with NACE, the classification in use by the Statistical Office of the European Community. The SIC is a classification by activity and not a commodity classification

STATISTICAL UNIT

The statistical unit for the purpose of the census is the establishment, which is defined in the SIC as the smallest unit which can provide the information normally required for an economic census, for example, employment, expenses, turnover, and capital formation. Usually the principal activities carried on in an establishment fall within a single heading of the classification (e.g. steel making or sugar refining). Typically the establishment embraces all the activities carried on at a single address e.g. a mine or factory, including those which are ancillary to the principal activities Frequently distinct activities characteristic of different industries are carried on at one address, but normally these are not classified separately and the whole establishment is classified according to the main activity. If, however, the required range of data can be provided for each activity, each is taken to constitute a separate establishment. Sometimes activities which are conducted as a single business are carried on at a number of addresses. Where this is so, businesses are asked to provide the full range of information in respect of each address, whether or not the activities are different. Their activities may, however, be integrated to such an extent that they constitute a single establishment. In the latter case the establishment is defined to cover the combined activities at these addresses (termed local units). Separate figures of employment and net capital expenditure are obtained for each local unit in order to compile regional tables. Efforts are made by the BSO to ensure, by negotiating with respondents, that the return from an establishment does not cover local units in more than one of the countries of the United Kingdom.

Establishments are asked to exclude from their returns particulars relating to any department not engaged in production e.g. merchanting, transport or warehousing, for which they keep a separate set of accounts. Transfers of goods produced to such departments are treated as sales and respondents are asked to value them as far as possible as if sold to an independent purchaser. Where separate accounts are not kept, responders are asked to include details of all these activities in their return. Particulars relating to head offices mainly engaged in the administration of the production units within the scope of the census are included. Where more than one return is made the information in respect of the head office is apportioned among them. For certain purposes in the censuses of production (e.g. for disclosure testing and the preparation of the enterprise analyses shown in Business Monitor PA1002) related establishments are combined to enterprise level. An enterprise group is defined as a business consisting of either a single establishment or two or more establishments under common ownership or control. Information about relationships between establishments, the changing structure of groups of companies and about common ownership links is obtained from many sources including the Stock Exchange Year Book, company reports, press reports, and information supplied by individual establishments

THE REGISTER

employment size)

COVERAGE excluded.

disclosed'

SYMBOLS USED **Business Monitors:**

- R revised

9

A computerised register of about 124,000 production units throughout the United Kingdom is held in the BSO. This register provides the basis for a wide range of BSO inquiries mailed to the production sector. For each production unit the register contains identification particulars and information about a units eligibility for inclusion in an inquiry; its relationship with other units in common ownership; industrial classification; nationality of parent company if foreign owned and location indicators permitting regional analyses. Regional and size analyses of manufacturing local units are published each year in Business Monitor PA1003 (Analyses of United Kingdom Manufacturing (local) units by

The inquiries provide a major source of information for keeping the register continuously up-to-date and act as a check on its structure. For the establishments on the register making returns to the quarterly inquiries into manufacturers' sales, industrial classi fication is derived from an analysis of their commodity sales and is reviewed annually. For any other establishments for which no up-to-date information was available classification to SIC Revised 1980 was made on a pro-rata basis in line with the reclassification pattern by industry of establishments for which actual product sales data was held. Employment data are entered on the register from the quarterly inquiries and the censuses of production. Where establishments do not make a return to these inquiries the employment data are based on information provided by the Department of Employment from censuses of employment. New additions to the register are obtained from various sources including Value Added Tax records, the Census of Employment and register proving forms.

The census covers United Kingdom establishments engaged in production and construction industries (Divisions 1 to 5 of the SIC (Revised 1980)). The Channel Islands and the Isle of Man are

Under the sampling arrangements agreed for the 1982 census, forms were despatched to samples of 1 in 4 and 1 in 2 for the 20 to 49 and 50 to 99 employment size bands respectively for most production industries. For a limited number of production industries, where there were very few units in the sample size bands, all establishments with employment of 20 or more were included. Units employing fewer than 20 continued to be exempt from selection. All units employing 100 or more were subject to a full coverage. The total number of forms mailed was 18,260.

In the construction industry forms were despatched to a 1 in 2 sample of undertakings employing 20 to 49 and all undertakings employing 50 or more. The total number of forms mailed was

SUPPRESSION OF INFORMATION RELATING TO INDIVIDUAL UNDERTAKINGS

Subsection 9(5)(b) of the Statistics of Trade Act, 1947 states that: The following provisions shall have effect with respect to any report, summary or other communication to the public of inform-ation obtained under the foregoing provisions of this act -

in compiling any such report, summary or communication the competent authority shall so arrange it as to prevent any particulars published therein from being identified as being particulars relating to any individual person or undertaking except with the previous consent in writing of that person or the person carrying on that undertaking, as the case may be; but this provision shall not prevent the disclosure of the total quantity or value of any articles produced, sold or delivered, so, however, that before disclosing any such total the competent authority shall have regard to any representations made to them by any person who alleges that the disclosure thereof would enable particulars relating to him or to an undertaking carried on by him to be deduced from the total

Where the publication of any figure is likely to disclose particulars relating to an individual undertaking, either the contributor is approached to seek consent for publication or the figure is suppressed. Where convenient, suppression takes the form of combining the disclosive figure with adjacent cells. Steps are also taken to avoid the release of figures which may lead to disclosure by deduction when compared with other census results.

The following symbols are used throughout the PA series of

not available

nil or less than half the final digit shown figures cannot be shown owing to the risk of disclosing

information about individual enterprises.

ROUNDING OF FIGURES

Figures in the tables have, where necessary, been rounded to the pearest final digit Where figures have been so rounded, the sum of the constituent items may not always agree exactly with the total

EXPLANATION OF TERMS USED IN THE CENSUS REPORT The notes and definitions given in this section are mainly based on the general instructions given to respondents as to the way in which returns were to be completed.

CAPITAL EXPENDITURE

Capital expenditure during the year in respect of production units where production had not started before the end of the year is included. Establishments were asked not to deduct from the value of capital expenditure amounts received or expected to be received in grants or allowances from the Government or any statutory body or local authority. Establishments with 100 or more employees were asked to include a total net capital expenditure figure for the calendar vear

New building work

This represents the cost incurred during the year of new building and other constructional work to be used in connection with the business covered by the return. The value is that charged to capital account during the year of return; it includes expenditure on new buildings and on the extension or reconstruction of old buildings, the value of works of a capital nature carried out by the establish ments own staff and the cost of any newly constructed buildings purchased. Figures shown include legal charges, stamp duties, agents commissions, etc.

Land and existing buildings

The items shown are the capital cost of freeholds purchased and the capital cost or premium payable for leaseholds acquired (excluding the value of assets acquired in taking over an existing business), and the amounts receivable for freeholds or leaseholds disposed of. The value is that charged to capital account during the year of return

c. Plant, machinery and vehicles The items shown are the value of plant and machinery and of vehicles acquired both new and second-hand, and the amount received for items disposed of during the year. The value of plant and machinery acquired includes plant, etc. which firms produced for their own use in connection with the business covered by the return. The value of plant, etc. acquired is the expenditure charged to capital account during the year of return less any discounts received, but including the cost of transport and installation. Deductable value added tax is excluded but non-deductible value added tax on motor cars acquired and Customs and Excise car tax are included. No deduction is made for depreciation, amortization or obsolescence. The proceeds of items disposed of during the year exclude amounts written-off for items

CAPITAL GOODS PRODUCED FOR AN ESTABLISHMENT'S OWN USE

This includes all work of a capital nature carried out during the year by the establishment's own staff for their own use.

COST OF INDUSTRIAL SERVICES

This includes amounts payable to other firms for work done on materials supplied by the establishment, payments for repairs and maintenance (including those in respect of rented buildings) and amounts paid to other firms for contracts which have been sublet. Payments to outworkers are excluded.

COST OF NON-INDUSTRIAL SERVICES

This includes rents of industrial and commercial buildings, hire of plant, machinery and vehicles (excluding vehicles hired with drivers), commercial insurance premiums, bank charges and amounts paid for professional services, post office services, transport (within the United Kingdom), advertising, etc. Amounts payable on royalties for the right to use patents, trademarks, copyrights, etc., manufacturing and quarrying rights and technical "know-how" are also included

EMPLOYMENT:

AVERAGE NUMBER EMPLOYED

Establishments were required to state the average number of persons on the pay roll during the year of return. Separate figures were required for

administrative, technical and clerical employees

all other employees (operatives)

Averages could be calculated from the figures relating to the last week of each calendar month Establishments were also required to state the number of working proprietors where appropriate and these are included in total employment figures. Full-time and parttime employees are included but outworkers (i.e. persons employed by establishments who worked in their own homes, etc. on materials supplied by the establishment) are excluded. The figures include persons engaged on merchanting or factoring and canteen workers where particulars in respect of these activities could not be excluded

WORKING PROPRIETORS

These include all persons regarded as "self-employed" for national insurance purposes and members of their families who work in the business without receiving a wage or salary; but such persons who work less than half the normal number of working hours are excluded. Directors working in the business but not in receipt of a definite wage, salary, or commission are included under this heading: directors paid by fee only are not included.

EMPLOYEES.

Administrative, technical and clerical employees include directors in receipt of a definite wage, salary, or commission, managers and works foremen; research and design employees (other than operatives); draughtsmen, editorial staff, advertising staff, travellers and all office employees

Operatives include all other classes of employees, that is, broadly speaking all manual wage earners. They include operatives employed in power stations, inspectors, maintenance workers and cleaners. Staff engaged in transport (including roundsmen), or employed in warehouses, stores, shops and canteens, should be included only where separate accounts are not kept. Operatives engaged in outside work of erecting, fitting, etc. are also included, but outworkers are excluded.

EMPLOYERS' INSURANCE AND WELFARE CONTRIBUTIONS This item includes employers' contributions to national insurance under the Social Security Pensions Act, 1975, as well as commercial insurance premiums to provide pensions, superannuation or other retirement benefits, sickness benefits, personal accident benefits, disability or death benefits for employees or former employees or their dependants

Contributions to the running costs of canteens, social centres, children's and holiday homes, etc. for employees, former employees and their dependants are also included.

GROSS OUTPUT

In the calculation of gross output the value of total sales and work done is increased by the rise (or reduced by the fall) during the year in the value of work in progress and goods on hand for sale.

GROSS VALUE ADDED AT FACTOR COST

Gross value added at factor cost is calculated by deducting from net output the cost of non-industrial services e.g. rent of buildings, hire of plant, machinery and vehicles (excluding vehicles hired with drivers), commercial insurance premiums, bank charges and amounts paid for professional services post office services transport (within the United Kingdom) and advertising, rates (excluding water rates) and the cost of licensing motor vehicles. This estimate of gross value added approaches more closely than census net output to the definition of net output or value added in national accounts statistics

GROSS VALUE ADDED AT FACTOR COST PER HEAD

The figures of gross value added at factor cost per head are derived by dividing the gross value added by the average number of persons employed (full and part-time) on all activities covered by the returns, including operatives, administrative, technical and clerical employees and working proprietors, but excluding outworkers.

NET OUTPUT

Net output, a customary census measure, is calculated by deducting from gross output the cost of purchases (reduced by the rise, or increased by the fall, during the year of stocks of materials, etc.), the cost of industrial services received and where applicable, duties, etc

NET OUTPUT PER HEAD

The figures of net output per head are derived by dividing the net output by the average number of persons employed (full and parttime) on all activities covered by the returns, including operatives, administrative, technical and clerical employees and working proprietors, but excluding outworkers.

NON-INDUSTRIAL SERVICES RENDERED

This includes rents received for commercial and industrial buildings, amounts charged for hiring out plant, machinery and vehicles and other goods and amounts charged to other organisations for the provision of transport. It also includes amounts received for the right to use patents, trademarks, copyrights etc., manufacturing and quarrying rights and technical "know-how" and revenue from such staff facilities as canteens.

OPERATING RATIOS

The operating ratios shown are obtained by dividing the estimate of the industry total for the quantity shown in the numerator by the corresponding estimate for the quantity shown in the denominator. These estimates cover all establishments classified to each industry, including establishments not selected and non-respondents. Within an industry, it is possible to compare ratios for an individual firm with the ratios shown for the relevant industry. However, it is important to bear in mind that various factors may affect the results e.g. differences in definitions, treatment of depreciation (which is not identified in the census data) and varying practice with regard to stock valuation, may affect comparability in some respects.

PURCHASES

Purchases include the cost of raw materials, components, semimanufactured goods and workshop materials; of replacement parts and consumable tools not charged to capital account; of packaging materials of all types; of stationery and printed matter; of fuel electricity and water; of materials to be used by the establishment or given out to other establishments for the production of machinery or other capital items for the establishment's own use; of materials for use by the establishment when working on goods supplied by customers; and of food, etc. for any canteen covered by the establishment's return. Transfers of goods to the establish lishment from another department of the same firm not covered by the establishment's return are included at a cost corresponding to the estimated selling value recorded by the other department. Amounts payable to transport firms or credited to the firm's own transport department for delivery of materials are excluded, as are all purchases of machinery and plant charged to capital account. Purchases of goods for mechanting or factoring have been collected separately since 1973. The values shown exclude VAT. They include, in addition to the actual purchase price, the value of pack aging material charged to the establishment. The value of returned goods or packaging material returned to the suppliers and any trade discounts are excluded. Materials purchased duty-paid are included at their duty-paid value, less any drawback, rebate, etc. The cost of transport is included only if it is included with the purchase price in the firm's accounts. Imported goods are included at their full delivered cost. If in the firm's accounts the transport from docks or airport is not included in the cost of goods purchased, the cost is entered at cif plus duty (if applicable).

RECEIPTS FOR WORK DONE AND INDUSTRIAL SERVICES RENDERED

Figures for work done represent, the amount charged for work carried out on materials supplied by a customer and include repair work. Within certain industries this heading covers a wide variety of activities, for example, within the food sector - butter packed on commission; within the textile industries - making up of garments, fur dressing and textile finishing; within printing and publishing preparatory work on type-setting, block making and binding. Work done is also significant in the electrical machinery and heavy engineering industries, covering erection, installation and repair and jobbing work. Other activities within this heading include exploration work, research and development, glass-cutting and dressing and planing of timber.

Industrial services rendered include repairs and maintenance, installation work, and technical research and studies for other organisations.

REMUNERATION PAID TO OUTWORKERS

The remuneration paid to outworkers (i.e. persons employed by the establishment who do their work in their own homes) is generally on a piece-work basis. Only amounts paid to outworkers whose names appear on the establishment's payroll are included. Amounts paid to outworkers by sub-contractors are excluded

SALES OF GOODS PRODUCED

Sales for the purposes of the annual censuses means deliveries on sale of goods made by establishments in the United Kingdom covered by the inquiry. Sales of goods made for these establish-ments by outworkers or by other establishments from materials given out to them and sales of waste products are included. Forward sales and canteen takings are excluded. All sales in the period of the inquiry are included irrespective of when the goods were manufactured.

exported

deducted

Goods produced in one establishment and transferred either to ancillary departments not engaged in production for which there are separate accounts, or to another establishment of the same firm not covered by the return are treated as sales by the producing establishment and valued as far as possible as if they had been sold to an independant purchaser. Goods transferred to wholesale or retail selling organisations, for which separate accounts are kept, are valued on the same basis.

The value shown for sales is the "net selling value" defined as the amount (excluding VAT) charged to customers, whether on an exworks or delivered basis, after any trade discounts and agents' com-missions have been deducted. The cost of packing materials less allowance for returnable cases is included. In industries where products attract Excise Duty the value stated is usually inclusive of duty if sold duty-paid and exclusive of duty if sold in bond or

STOCKS AND WORK IN PROGRESS

Values are given of stocks of goods on hand for sale and of materials, stores and fuel at the end of the year of return and of the change during the year, including any stocks of goods held for Work in progress is defined as materials which have been partially

processed by the establishment but which are not usually sold or transferred to another establishment without further processing. The values include the cost of materials consumed and labour used. Progress payments made to sub-contractors are excluded and progress payments received from other organisations are not

WAGES AND SALARIES

These are amounts paid during the year to operatives and to administrative, technical and clerical employees. Payments to working proprietors, whether called salaries or not, are excluded. The values shown include all overtime payments, bonuses and commissions, whether paid regularly or not, and no deduction is made for income tax, insurances, contributory pensions, etc. The value of redun-dancy payments less any amounts reimbursed from Government sources is included. The values of any payments in kind, travelling expenses, etc. is excluded.

ENATING RATIOS

PERCHASES

son is net industriances of 2 6° good embrash he easis and at of physican (if applicable) Seletts 608 WORK DONG AND INTON 72 0 2000 A

PERMUNE RATION PALO TO GUTWORKERS Internetionerupa cald to outerait also a cessors employed by the employed processor, while a sould be the second particle of the second percent while the second result is compared as an antiticated to cutwork on the second result is cutworked. Assesses and to cutwork on by sub-resultables are embeded.

Cooks proceed to the analysisteers the thermore source to the second state of the seco


An office of the strain of the set of the se

An even of a second and a model as one of the second of a second and the second and a model as one of an an attempt of a second and a second and a second as an attempt of an attempt of a second attempt of a second as a second as a second of a second attempt of a second attempt of a second attempt of a second of a second attempt of a second attempt of a second of a second attempt of a second attempt of a second of a second attempt of a second attempt of a second of a second attempt of a second attempt of a second of a second attempt of a second of a second attempt of a second attempt of a second of a second attempt of a

Carteria de la companya de la company

CREATEN NEW ADDRESS STATES AND AND AND

Produced in The UK by Her Majesty's Stationery Office Reprographic Unit, Cardiff Dd. 736720 C4 Cdf 603 6/84



© Crown Copyright 1984

Her Majesty's Stationery Office

Government Bookshops

ISBN 0 11 514354 8

49 High Holborn, London WC1V 6HB 13a Castle Street, Edinburgh EH2 3AR Brazennose Street, Manchester M60 8AS Southey House, Wine Street, Bristol BS1 2BQ 258 Broad Street, Birmingham B1 2HE 80 Chichester Street, Belfast BT1 4JY

Government publications are also available with through booksellers

'Brief extracts from this publication may be reproduced provided the source is fully acknowledged. Proposals for reproduction of larger extracts should be addressed to the Librarian, Business Statistics Office, Government Buildings, Cardiff Road, Newport, Gwent NPT 1XG.' PA411

Organic oils and fats