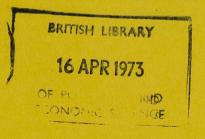


Publication of the Government Statistical Service DS/42(HA25)Business Monitor

DEPARTMENT OF TRADE AND INDUSTRY **BUSINESS STATISTICS OFFICE**

Report on the **Census of Production** 1970

C112 Miscellaneous textiles



LONDON: HER MAJESTY'S STATIONERY OFFICE

Publication of the Government Statistical Service

BUSINESS STATISTICS OFFICE

1970

C112 Miscellaneous textiles

Presented by the Department of Trade and Industry to Parliament in pursuance of the Statistics of Trade Act 1947 (10 & 11 Geo. 6 Cha. 39 sec 7)

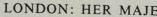
Special Note for Purchasers

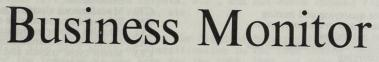
Commencing with the 1970 Census, the Census of Production reports will in future be published annually as part of the Business Monitor series. They will continue to be available on standing order from HMSO, but they are not included in the global subscription arrangements for the Business Monitor series.

Government Statistical Service

A service of statistical information and advice is provided to the Government by specialist staffs employed in the statistics divisions of individual Departments. Statistics are made generally available through their publications and further information and advice on them can be obtained from the Departments concerned.

Enquiries: **Business Statistics Office** Cardiff Road Newport, Mon NPT 1XG Newport 56111 (STD code 0633) ext 2455





DEPARTMENT OF TRADE AND INDUSTRY

Report on the Census of Production

LONDON: HER MAJESTY'S STATIONERY OFFICE 1973

List of Industry Reports, etc.

C1	Introductory Notes
C2	Coal mining
C3	Stone and slate quarrying and mining
C4 C5	Chalk, clay, sand and gravel extraction Petroleum and natural gas
CS	Salt and miscellaneous non-metalliferous
	mining and quarrying
C6	Metalliferous mining and quarrying
C7	Grain milling
C8 C9	Bread and flour confectionery Biscuits
C10	Bacon curing, meat and fish products
CII	Milk and milk products
C12	Sugar
C13	Cocoa, chocolate and sugar confectionery Fruit and vegetable products
C14 C15	Animal and poultry foods
C16	Vegetable and animal oils and fats
C17	Margarine
C18	Starch and miscellaneous foods
C19 C20	Brewing and malting Soft drinks
C21	Spirit distilling and compounding
C22	British wines, cider and perry
C23	Tobacco
C24	Coke ovens and manufactured fuel
C25 C26	Mineral oil refining Lubricating oils and greases
C20 C27	General chemicals (inorganic)
C28	General chemicals (organic)
C29	General chemicals (other than inorganic
	and organic)
C30	Pharmaceutical chemicals and preparations
C31	Toilet preparations
C32 C33	Paint Soap and detergents
C34	Synthetic resins and plastics materials
C34	and synthetic rubber
C35	Dyestuffs and pigments
C36	Fertilizers
C37	Polishes
C38	Formulated adhesives, gelatine, etc.
C39	Explosives, fireworks and matches
C40	Formulated pesticides and disinfectants
C41	Printing ink Surgical bandages, etc.
C42 C43	Photographic chemical materials
C44	Iron and steel (general)
C45	Steel tubes
C46	Iron castings, etc.
C47	Aluminium and aluminium alloys Copper, brass and other copper alloys
C48 C49	Miscellaneous base metals
C50	Agricultural machinery (except tractors)
C51	Metal-working machine tools
C52	Pumps, valves and compressors
C53 C54	Industrial engines Textile machinery and accessories
C55	Construction and earth moving equipment
C56	Mechanical handling equipment
C57	Office machinery
C58	Mining machinery Printing, bookbinding and paper goods
C59	making machinery
C60	Refrigerating machinery (except domestic
000	type refrigerators)
C61	Space heating, ventilating and air-
	conditioning equipment
C62	Food and drink processing machinery
C63	Miscellaneous (non-electrical) machinery Industrial (including process) plant and
C64	steelwork
C65	Ordnance and small arms
C66	General mechanical engineering
C67	Photographic and document copying equipment
C68	Watches and clocks
C69	Surgical instruments and appliances Scientific and industrial instruments
C70	and systems
C71	Electrical machinery
072	Inculated wires and cables

- Insulated wires and cables Telegraph and telephone apparatus and C73 equipment
- Radio and electronic components Broadcast receiving and sound C74
- C75 reproducing equipment
- Electronic computers
- C76 C77 Radio, radar and electronic capital goods
- C78 Electric appliances primarily for domestic use Miscellaneous electrical goods C79 Shipbuilding and marine engineering C80 Wheeled tractor manufacturing C81 Motor vehicle manufacturing C82 Motor cycle, tricycle and pedal cycle C83 manufacturing C84 Aerospace equipment manufacturing and repairing Locomotives and railway track equipment C85 Railway carriages, wagons and trams Engineers' small tools and gauges C86 C87 Hand tools and implements Cutlery, spoons, forks and plated tableware, etc. Bolts, nuts, screws, rivets, etc. C88 C89 C90 Wire and wire manufactures Cans and metal boxes C91 C92 C93 Jewellery and precious metals C93 C94 C95 C96 C97 Metal furniture Drop forgings, etc. Metal hollow-ware Miscellaneous metal goods Production of man-made fibres C98 C99 Spinning and doubling on the cotton and flax systems Weaving of cotton, linen and man-made fibres C100 C101 Woollen and worsted C102 Jute C103 C104 Rope, twine and net Hosiery and other knitted goods C105 C106 C107 Lace Carpets Narrow fabrics Made-up household textiles and handkerchiefs Canvas goods and sacks, etc. Textile finishing C108 C109 C110 Asbestos Miscellaneous textiles C111 C112 C113 Leather (tanning and dressing) and fellmongery Leather goods C114 C115 Fur Waterproof outerwear Men's, and boys' tailored outerwear Women's and girls' tailored outerwear Overalls and men's shirts, underwear, etc. Dresses, lingerie, infants wear, etc. C116 C117 C118 C119 C120 C121 Hats, caps and millinery Corsets and miscellaneous dress industries C122 C123 C124 Gloves Footwear Bricks, fireclay and refractory goods C125 C126 C127 Pottery Glass C128 Cement C129 C130 Abrasives Miscellaneous building materials and mineral products C131 C132 Timber Furniture and upholstery Bedding and soft furnishing Shop and office fittings Wooden containers and baskets C133 C134 C135 Miscellaneous wood and cork manufacturers C136 C137 Paper and board Cardboard boxes, cartons and fibre-board C138 packing cases Packaging products of paper and associated materials (other than board) C139 Manufactured stationery C140 C141 Wallcovering Miscellaneous manufactures of paper and board C142 Printing, publishing of newspapers and periodicals General printing, publishing, etc. C143 Rubber Linoleum, plastics floor covering, C145 leathercloth, etc. Brushes and brooms Toys, games and children's carriages

C112 Miscellaneous textiles

This report on the Miscellaneous Textiles Industry relates to establishments engaged wholly or mainly in manufacturing coir mats, needleloom felt, needleloom carpets, etc., and non-woven (bonded fibre) fabrics; and spinning and weaving coconut fibre, horsehair, ramie, etc.

The industry corresponds to minimum list heading 429(2) in the Standard Industrial Classification (revised 1968) which was used for the first time as a basis of classification in the 1968 census, when it was reported as part 112. The definition of the industry is the same for the 1963, 1968 and 1970 censuses.

In this industry establishments employing less than 25 persons account for a relatively large proportion of employment and output and therefore for 1970 the full range of information was requested from all establishments employing 11 or more persons.

There were no establishments in this industry in Northern Ireland in 1963 and 1968, and for 1970 there were no larger establishments.

In interpreting the data in the tables it is essential to bear

- C144
- C146 C147
- Sports equipment Miscellaneous stationers' goods
- C148
- Plastics products C149 Musical instruments
- C150 Miscellaneous manufacturing industries
- C151 Gas
- C152 Electricity
- C153 C154 Water supply
- Summary tables

C112.1

in mind the notes and definitions which commence on page (iii).

LIST OF TABLES

C112.2

Table No	Title	estation and and and and and and and and and an	ng coir ante, needlaloom foit, maedialoo a and venving couches filtro horseburt	Page
Chan	Section I - Estimates for all United Kingd	lom esta	blishments in the industry	
1	Net output, 1963, 1968 and 1970 - Establis	shments	classified to the industry	C112.3
2	Capital expenditure and stocks, 1963, 1968 to the industry	3 and 19	70 - Establishments classified	C112.4
3	Analysis of establishments by size, 1970 – industry	- Establ	ishments classified to the	C112.5
4	Percentage analysis of employees by age ar to the industry	nd sex,	1970 - Establishments classified	C112.6
5	Regional distribution of employment, net of Establishments classified to the industry	capital	expenditure and net output, 1970 -	C112.7
	Section II - Analysis of returns received			
6	Analysis of net output of returns received persons, 1963, 1968 and 1970	d from e	stablishments employing 11 or more	C112.8
7	Percentage analysis of twelve-month period employing 11 or more persons, 1970	ls cover	ed by returns from establishments	C112.9
		1115		
			Charles and the set and thus bound part our class.	

TABLE 1 Net output, 1963, 1968 and 1970 All United Kingdom establishments classified to the industry (a) Enterprises Establishments (b) Sales of goods produced and work done Services rendered to other organisations (c) Goods merchanted or factored Canteen takings Total sales and work done Change during the year, goods on hand for sale Change during the year, work in progress Gross output Cost of purchases Change during the year, stocks of materials, stores and fuel Payments to other organisations for work done on materials given out for transport by road for transport by rail, water, air and Post Office parcel services (d) Total costs Net output Total employment (including working proprietors) (e) Tho Net output per head (a) Including estimates for establishments not making satisfactory returns and for establishments employing less than 11 persons. (b) See definition of establishments in notes on page (iii). (c) Amounts charged for hiring out plant, machinery or other goods, for providing transport, or for any technical or other services rendered. (d) For 1963 and 1968, payments for postal services are excluded. (e) Average number of persons employed during the year.

C112.3

Unit	1963	1968	1970
Number	81	7:	3 73
Π	96	8	8 80
£'000	h	a partiting a	26,193
П	13,642	23,712	
П	896	0.400	2,388
П	050	2,430	15
II	14,538	26,142	2 28,711
П	- 6	+ 9	+ 58
П	- 12	- 63	3 + 2
Н	14,519	26,088	3 28,770
П	8,828	14,067	16,483
П	+ 8	+ 59	+ 58
н	275	292	291
п	275	f 407	
н		111	86
П	9,370	14,818	17,373
II ,	5,148	11,270	11,398
ousands	3.6	4.6	4.7
£	1,417	2,454	2,402

Capital expenditure and stocks, 1963, 1968 and 1970

Acquisitions less disposals.

(c)

All United Kingdom establishments classified to the industry (a)

Over the too loogistiantes for addresses tonedands.	1963	1968	1970 (b)
Bending and a state the set of the second set	£'000	£°000	£,000
Capital expenditure	181	543	383
New building work			
Land and existing buildings		hen haaabard	
Acquisitions	+ 220(c)	tend to other of	+ 76(c)
Disposals		harding, to had	Gooda sa colam
Plant and machinery		81 81	alast cresses
Acquisitions	387	1,013	1,201
	35	79	34
Disposals	ARATIOTO DI	the year, week	Change during
Vehicles	96	168	169
Acquisitions	90		C312.A
Disposals	27	58	65
Total net capital expenditure (c)	824	1,587	1,730
	875	inations to red.	Pagneenth to c
Stocks and work in progress at end of year	ing mevig	alsizates as at	1.054
Materials, stores and fuel	1,233	1,661	1,954
Work in progress	159	372	333
	794	1,403	1,523
Goods on hand for sale	0 107	3,436	3,810
Total stocks	2,187	0,400	0,010

(a) Including estimates for establishments not making satisfactory returns and for establishments employing less than 11 persons.

(b) Capital expenditure in respect of manufacturing establishments where production had not commenced before the end of the year, is included for 1970.

Analysis of establishment by size, 1970 All United Kingdom establishments classified to the industry (a)

Size	interny s goo the p and parts	Estab-	Total	Employ	ees	Wages and	salaries	Wages and per h		Total			Net	Capital	Total stocks and work in
group (b)	Enterprises (c)			Operatives 01	Others (e)	Operatives	Others (e)	Operatives	Others (e)	sales and work done (f)	the second se	Net output	output per head	expenditure (net) (g)	progress at end of year
	Number	Number	Number	Number	Number	£'000	£'000	£	£	£'000	£'000	£'000	£	£'000	£'000
1-10	25	25	147	303	85	226	107		1.054	0.050	0.000				
11-24	15	15	256	503	60	220	107	746	1,254	2,852	2,863	871	2,161	162	327
25-49	12	13	425	335	84	266	115	793	1,374	2,439	2,426	843	1,983	28	292
50-99	14	15	1,039	819	208	726	293	887	1,409	5,691	5,697	2,142	2,061	280	825
100-299	9	9	1,481	1,079	400	1,024	694	949	1,735	10,663	10,695	3,705	2,502	454	1,352
300 and over	3	3	1,398	952	446	1,115	671	1,172	1,504	7,066	7,089	3,838	2,745	806	1,014
Total	73	80	4,746	3,488	1,223	3,357	1,880	962	1,537	28,711	28,770	11,398	2,402	1,730	3,810

- (a) Including estimates for establishments not making satisfactory returns and for establishments employing less than 11 persons.
- (b) Average number employed during the year (including working proprietors) by the establishment.
- (c) The sum of the figures for the size groups exceeds the total for the industry to the extent that enterprises made returns for establishments in more than one size group.
- (d) See definition of establishments in notes on page (iii).

- (e) Administrative, technical and clerical employees.
- (f) Including sales of goods merchanted or factored and canteen takings. Also includes services rendered to other organisations (amounts charged for hiring out plant, machinery or other goods, for providing transport, or for technical or other services rendered).
- (g) Acquisitions less disposals.

C112.5

Percentage analysis of employees, by age and sex, 1970 (a)

All United Kingdom establishments classified to the industry

Ages	Males	Females	All employees
Land and existing weathing	per cent	per cent	per cent
Under 18	2	2	4
18 and over	71	25	96
All ages	73	27	100.0

Source: Department of Employment

(a) The percentages relate to the numbers employed (excluding working proprietors) in the 'Other Textile' Industries - minimum list headings (429) at mid-June, 1970. In the 1970 Census the employment in the Miscellaneous Textiles industry represented 18 per cent of the employment of MLH 429 as a whole.

			· · · ·						
						·			
			in marine						

TABLE 5

C112.6

Regional distribution of employment, net capital expenditure and net output, 1970 All United Kingdom establishments classified to the industry

Area		number ed (a)		capital iture (b)	establishme	and employment in nts with more than yment in the regio	1 80 per cent of	
	45		01 { P			Average number employed as a percentage of total average number employed in the industry in the region	Net output as percentage of total of the industry in the United Kingdom	
July	2,163	722				100000-001 10	Goode in chanted	
	Thousands	per cent of United	£'000	per cent of United	£'000	9.6 sandt sort dans	Contoon tablings	
	8 4	Kingdom	-	Kingdom	Line no bns		Change during 10	
Standard Regions of England	- 56	10		40.0	649530		ds priveb egned)	
North	0.1	1.3	*	0.8 *	96	100.0	0.8	
Yorkshire and Humberside	1.1	22.2	*	*	1,984	67.1	17.4	
East Midlands	*	*	*	*	*	to slow a bill a	da se sai _* essent	
East Anglia	*	*	*	*	*	*	*	
South East	0.4	8.1	64	3.7	685	78.0	6.0	
South West	*	* 222	* '	*	*	en esteris a cive	*	
West Midlands	*	*	*	*	*	* boos vd	*	
North West	2.0	42.4	523	30.2	4,142	87.2	36.3	
England	4.5	94.4	1,563	90.3	9,298	83.2	Post Office pu	
Wales	*	*	*	*	*	*	81.6	
Scotland	*	*	*	*	*	*	Total con	
Great Britain	4.7	100.0	1,730	100.0	9,844	83.6	*	
Northern Ireland	-	-	-	_	-		86.4	
Unallocated (d)	1.4	3.9	-	These	1 554		propriatora) (0)	
United Kingdom	4.7	100.0	1,730	100.0	1,554 11,398	-	<u>13.6</u> 100.0	

(a) Including working proprietors.

- (c) Where a census return covered addresses in two or more regions an estimate was made of the net output attributable to the region only where more than 80 per cent of the establishment's employees were located in the region. The estimate was made by assuming that net output at each address covered by a return was proportionate to employment at the address. The establishment's residual net output was included in unallocated net output.
- (d) Includes estimates of net output for establishments not making satisfactory returns and establishments employing less than 11 employees, and unallocated net output of establishments covering addresses in two or more regions.

(b) New building work plus acquisitions <u>less</u> disposals of land and existing buildings, plant and machinery and vehicles: including capital expenditure at establishments not yet in production.

C112.7

C112.8

Analysis of net output of returns received from United Kingdom establishments employing 11 or more persons, 1963, 1968 and 1970

	Unit	1963 (a)	1968 (a)	1970
Enterprises	Number	31	33	40
Establishments (b)	П	44	45	45
Sales of goods produced and work done	£'000		01.105	22,391
Services rendered to other organisations (c)	п	} 10,994	21,105	78
Goods merchanted or factored	П	722	2,163	2,031
Canteen takings	II			13
Total sales and work done	per cent II of United	11,716	23,268	24,514
Change during the year, goods on hand for sale	H H H H H H H H H H H H H H H H H H H	- 5	+ 8	+ 54
Change during the year, work in progress	net X0 per pen H	- 10	- 56	- 3 basi and
Gross output	н	11,702	23,220	24,564
Cost of purchases	П	7,115	12,521	13,950
Change during the year, stocks of materials, stores and fuel	п	+ 4	+ 52	+ 62
Payments to other organisations	7.6	18 1.8		South East
for work done on materials given out	· 🖉 II	222	260	252
for transport by road	÷ II	h	362	481
for transport by rail, water, air and	8.08	222		North West
Post Office parcel services (d)	8.04 ^H		98	71 brotan
Total costs	П.,	7,555	13,189	14,692
Net output	Ш	4,149	10,031	9,872
Total employment (including working proprietors) (e)	Thousands	2.9	4.1	basieri medine 4.1
Net output per head	£	1,417	2,454	2,424

(a) For 1963 and 1968, the analysis relates to returns received from establishments employing 25 or more persons.

(b) See definition of establishments in notes on page (iii).

(c) Amounts charged for hiring out plant, machinery or other goods, for providing transport, or for technical or other services rendered.

(d) For 1963 and 1968, payments for postal services are excluded.

(e) Average number of persons employed during the year.

TABLE 7

Percentage analysis of twelve-month periods covered by returns received from United Kingdom establishments employing 11 or more persons, 1970.

	Accounting year ended	Percentage of total returns received	Percentage of total numbers employed
	sensus relations and not and for defining pro- (1) processes or soles by contrations	per cent	per cent
1970	April (a)	0.0	0.0
	May	2.2	1.0
	June	6.7	7.6
	July	0.0	0.0
	August	4.4	2.6
	September	6.7	22.8
	October	0.0	0.0
	November	0.0	0.0
	December	40.0	23.3
971	January	6.7	10.3
	February	4.4	2.1
	March (b)	28.9	30.3
	Establishments added to the register sub-	100.0	100.0

(a) From 6th April.

(b) Including returns made for twelve-month period ending 1st to 5th April 1971.

作"说。"的

responses anaiyale of periods because periods obsered by reserve eachived free initial's indent to an off and initial analysis and the second by an off and and a second by the line best and a second by the second and a second by the second

Percentage of totaMesticretage numbers asployed		
per cent		
		anni S. USA
	•	

(a). For 1983 and 1985, the analysis relates to returns received from establishments exploring 25 or more purgess.

the testimition of metall moments to use of the paper fulli-

iet Asomots charged for breast out class, suchingry of class gouds, for providing transmitt, or for technical or other mervices reminent.

di Var 1963 and 1055, parsants for postal arreitan are encicled.

(a) Average number of persons applayed dating the years

Notes

These notes give the main information needed for interpreting the figures in the industry reports, (more detailed information about the census is given in a separate booklet—"Introductory Notes", Part C1 of the Report on the Census of Production for 1970).

GENERAL INFORMATION Changes compared with 1968

The questions asked in the 1970 census were similar to those in the 1968 census with certain exceptions. In particular the 1970 census returns did not ask for details of:—

- (i) purchases or sales by commodities
- (ii) payments of rates
- (iii) payments for repairs and maintenance

(iv) costs of operating road goods vehicles.

The amounts payable to other organisations for transport of goods however, did include the cost of the Post Office parcel services.

Other changes concern the treatment of firms employing less than 25 persons and the rules used for classifying establishments to industry. Any such changes are explained in the following paragraphs, or in the introductions to the industry reports, or by footnotes to the tables.

Industrial classification

Establishments were classified to industries on the basis of major activity in conformity with the third edition of the Standard Industrial Classification (Revised 1968). Normally an establishment was classified to an industry if its sales of the principal products of that industry accounted for a greater proportion of its total sales than in its sales of the principal products of any other industry. Classification of an establishment in this census was based on the establishment's return to the Census of Production, 1968.

Establishments added to the register subsequent to the 1968 census were classified on the basis of the description of the business given by the respondent.

Coverage

Detailed census returns were generally sought only from establishments employing on average 25 or more persons, but in industries where firms employing less than 25 persons account for a relatively high proportion of total employment and output the exemption limit was lowered to 11. Census returns were also sent to establishments whose employment was not known to the Business Statistics Office at the time of despatch; if their employment was below the exemption limit for their industry establishments were asked to supply figures only of total employment and total sales.

TERMS USED IN THE CENSUS REPORT

Average number employed

Establishments were required to state the number of persons on the payroll (i.e. whose national insurance cards were held by them) on the average during the year of return, whether full time or part time employees. Separate figures were required for (a) administrative, technical and clerical employees and (b) all other employees (operatives). Averages could be calculated from figures relating to the last week of each calendar month. Establishments were also required to state the number of working proprietors where appropriate and these are included in total employment figures. Outworkers (i.e. persons employed by establishments who worked in their own homes etc. on materials supplied by the establishments) are excluded.

The figures include persons engaged on merchanting or factoring and canteen workers where particulars in respect of these activities could not be excluded from the return.

Working Proprietors

These include all persons regarded as "self employed" for national insurance purposes and members of their families who worked in the business without receiving a fixed wage or salary; but such persons who worked less than half the normal number of working hours are excluded. Directors working in the business but not in receipt of a definite wage, salary or commission are included under this heading: directors paid by fee only are not included.

Employees

Administrative, technical and clerical employees include managing and other directors in receipt of a definite wage, salary or commission, managers, superintendents and works foremen; research, experimental development, technical and design employees (other than operatives); draughtsmen and tracers; editorial staff, staff reporters, canvassers, competition and advertising staff; travellers; and office (including works office) employees.

Operatives include all other classes of employees, that is, broadly speaking, all manual wage earners. They include those employed in and about the factory or works; operatives employed in power houses, transport work (including roundsmen), stores, warehouses, shops and canteens; inspectors, viewers and similar workers; maintenance workers, and cleaners. Operators engaged in outside work of erecting, fitting etc. are also included, but outworkers are excluded.

Capital expenditure

(a) New building work

This represents the cost incurred during the year of new building and other constructional work (including office buildings, canteens and the like used in connection with the business covered by the return, but not dwelling houses for employees). The value is that charged to capital account during the year of return; it includes expenditure on new buildings or on the extension or reconstruction of old buildings, the value of works of a capital nature carried out by the establishment's own staff and the cost of any newly constructed buildings purchased. Figures shown include any legal charges, stamp duties, agents' commissions, etc.

(b) Land and existing buildings

The items shown are the capital cost of freeholds purchased and the capital cost of premium payable for leaseholds acquired (excluding the value of any assets acquired in taking over an existing business), and the amounts receivable for any freeholds or leaseholds disposed of. The value is that charged to capital account during the year of return.

(c) Plant, machinery and vehicles

The items shown are the value of plant and machinery and of vehicles acquired, both new and second-hand, and the amount received for items disposed of during year. The value of plant and machinery acquired includes plant, etc., which firms produced for their own use in connection with the business covered by the return. The value of plant, etc., acquired is the expenditure charged to capital account during the year of return less any discounts received, but including the cost of transport and installation. No deduction is made for depreciation, amortization or obsolescence. The proceeds of items disposed of during the year exclude amounts written off for items scrapped.

Capital expenditure during the year in respect of manufacturing establishments where production had not started before the end of the year is excluded from the figures for both 1963 and 1968 but is included in the figures for 1970.

Enterprise

The term enterprise is used in this report to mean one or more establishments under common ownership or control. An enterprise normally consists of a single establishment, more than one establishment owned by the same firm, or a number of establishments owned by a parent company and its subsidiary companies. Information about the relationship between constituent companies of enterprises was obtained mainly from published sources such as the Stock Exchange Year Book supplemented by information from company reports and information supplied by establishments. The information available is not complete but covers the largest and most important groups of industrial establishments and is believed sufficient to provide a worthwhile basis for analysis.

Establishment

The definition of the establishment differed between the Censuses for 1963, 1968 and 1970. The definitions used were as follows:— 1963: the establishment was normally the premises under the

- same ownership or management at a particular address. 1968: the establishment was defined, in accordance with
- Standard Industrial Classification (Revised 1968), as being the smallest unit which could provide the information normally required for an economic census, for example, employment, expenses, turnover and capital formation. Sometimes activities which are conducted as a single business are carried on at a number of addresses. In 1968 where the activities of such a business were closely integrated and the addresses, termed local units, were in close proximity the establishment was defined to cover the combined activities and a single return was accepted. When the activities were closely integrated but the addresses were not in close proximity a combined return was accepted but the individual addresses were treated—in the count of establishments in an industry, for instance—as separate establishments.

1970: the practice of treating as multi-unit establishments those

businesses with closely integrated activities at a number of addresses in close proximity was extended to all those businesses where the local units were at more than one geographical location and detailed census information was not available for each unit. Separate figures were obtained, however, of employment and capital expenditure at each unit. The effect of this change is to reduce somewhat the number of establishments as compared with 1968.

Gross output

Gross output measures the total value of production (including work done) by establishments during the year. It is calculated as follows:—

Value of sales and work done

Plus/Less: Increase/decrease in value of stocks of goods on hand for sale

Plus/Less: Increase/decrease in value of work in progress Gross output.

Net output

Net output represents the value added to materials by the process of production (including the margin on selling any merchanted or factored goods). It is calculated as follows:—

Gross output

Less: Purchases adjusted for change in value of stocks of fuel and raw materials

Less: Payments for work given to other establishments

Less: Payments for transport

Less: Net amount of any duties, subsidies, allowances and levies payable

= Net output.

Net output per person employed

The figures of net output per person employed are derived by dividing the net output by the average number of persons employed (full time and part time) on all activities covered by the returns, including operatives, administrative, technical and clerical employees and working proprietors, but excluding outworkers.

Purchases

Purchases include the cost of materials and components bought for use in production; of fuel and electricity for all purposes; of packaging materials including the cost of returnable cases and containers when first purchased; of workshop materials, office materials and materials for repairs to establishment's own buildings, plants and vehicles when carried out by their own work people included in the returns; of consumable tools; and of parts for machinery purchased during the year as replacements. Water charges are also included. In general, purchases of goods for merchanting or factoring and canteen supplies are included. Materials supplied by customers for processing are excluded, as are all purchases charged to capital account.

The values shown include any duty paid (less rebate, etc.) but exclude trade discounts allowed. The cost of transport is included only if included in the cost of materials as invoiced; amounts paid to transport organisations, including an establishment's own separate transport organisations for delivery of materials and fuel are, therefore, excluded. Materials purchased overseas are included at the c.i.f. cost plus any duty payable if the cost of transport from the docks was not included in the invoiced price, but at their full delivery cost if invoiced "carriage paid home". Materials and fuel transferred from another department of the establishment not covered by the same return are included at the estimated selling value recorded by the other department.

Sales

Sales are in respect of goods made by the business covered by the return, goods made for it by outworkers or by other establishments from materials given out to them (sometimes described as goods made on commission) and waste products. Any machinery or other capital items produced for use in the business covered by the return are included, the value being that adopted in the establishment's asset accounts. Goods sold without being subjected to any manufacturing process (i.e. merchanted or factored) and canteen takings are included.

The value shown for sales is the net selling value, defined as the amount charged to customers whether on an ex-works or delivered basis excluding any trade discounts, agents' commissions, allowances for returnable cases, purchase tax, etc.; the net amount charged for packaging materials is included. Goods charged on a delivered basis to customers overseas are included at the f.o.b. value. Goods produced in one establishment and transferred to another establishment of the same firm not covered by the return were treated as sales by the producing establishment and valued as far as possible as if they had been sold to an independent purchaser. Goods transferred to wholesale or retail selling organisations for which separate accounts were kept were valued on the same basis.

To the extent that sales of finished products of one establishment constitute the materials purchased by another, total figures of the value of sales (and of materials and fuel purchased) include an element of duplication. In some industries, e.g. motor vehicle manufacturing, and woollen and worsted, this duplication is substantial; and aggregates of the figures for a number of industries contain significantly greater amounts of duplication. For work done on commission, sub-contract work, etc., the value shown is the total amount charged for the work, including the value of any materials bought and used in such work.

Services rendered

This represents the amounts charged for hiring out plant, machinery and other goods, providing transport, or for any technical or other services rendered to other organisations. It includes amounts credited for similar services rendered to other establishments of the same enterprise not covered by the return.

Standard Industrial Classification

Industry classification is based on the Standard Industrial Classification (Revised 1968). It is published by H M Stationery Office together with a separate index in the form of an alphabetical list of industries.

Stocks and work in progress

Values are given of stocks of goods on hand for sale, and of materials and fuel, at the end of the year of return, including any stocks of goods held for merchanting or factoring. Values of the change during the year are also shown. The values include duty in the case of dutiable goods held out of bond.

The value of work in progress at the end of, and the change during, the year are also usually shown. This excludes any progress payments made to sub-contractors, and no deduction is made on account of progress payments received.

Transport payments

These represent the total amount paid or credited during the year for both outwards transport of finished goods sold and inwards transport of materials and fuel purchased. They include payment to other establishments, and to any separate transport organisation of the same establishment not covered by the return, but exclude the value of transport services provided by the business covered by the return. The items included are payments for hired cartage and for inwards and outwards carriage by all forms of inland transport, i.e. railways, road haulage, canals, coastwise shipping, air, etc. Payments made for sea and air freight on goods sold to customers overseas and on materials and fuel purchased from overseas suppliers are excluded.

Wages and salaries

These are amounts paid during the year to operatives and to administrative, technical and clerical employees. Payments to working proprietors, whether called salaries or not, are excluded. The values shown include all overtime payments, bonuses and commissions, whether paid regularly or not, and no deduction is made for income tax, insurances, contributory pensions, etc. The value of any payments in kind, travelling expenses, lodging allowances, etc. and employers' contributions to national insurances and pension schemes is excluded.

Work given out

The figures shown represent the total amount paid for work done by other establishments (whether part of the same enterprise or not) on materials supplied to them. They do not include payments to individual outworkers or payments for business and other services.

SYMBOLS USED

- The following symbols are used throughout the report:
- not available,
 nil or negligible (less than half the last significant figure)
- figures cannot be shown owing to risk of disclosing information about individual enterprises.

ROUNDING OF FIGURES

Figures in the tables have, where necessary, been rounded to the nearest final digit; there may, therefore, be apparent slight discrepancies between the sums of the constituent items and the totals shown.

in manufacture (ather main main minate in a minate



© Crown copyright 1973

HER MAJESTY'S STATIONERY OFFICE Government Bookshops

To be purchased from 49 High Holborn, London WC1V 6HB 13a Castle Street, Edinburgh EH2 3AR 109 St Mary Street, Cardiff CF1 1JW Brazennose Street, Manchester M60 8AS 50 Fairfax Street, Bristol BS1 3DE 258 Broad Street, Birmingham B1 2HE 80 Chichester Street, Belfast BT1 4JY

Government publications are also available through booksellers