

STATISTICS BACK - UP

> BRITISH LIBRARY OF POLITICAL AND ECONOMIC SCIENCE

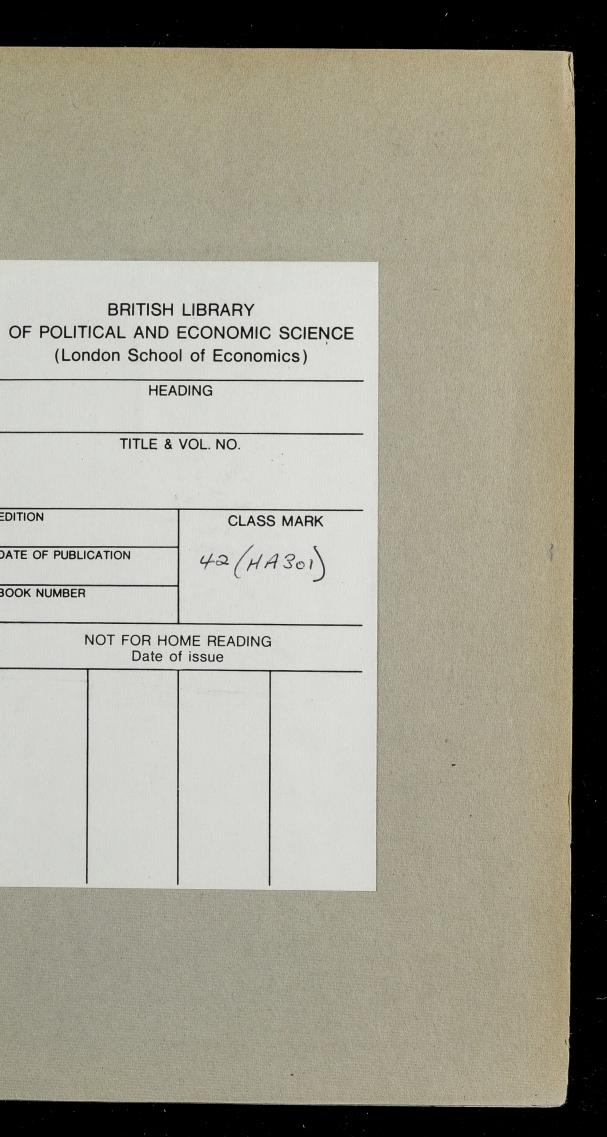


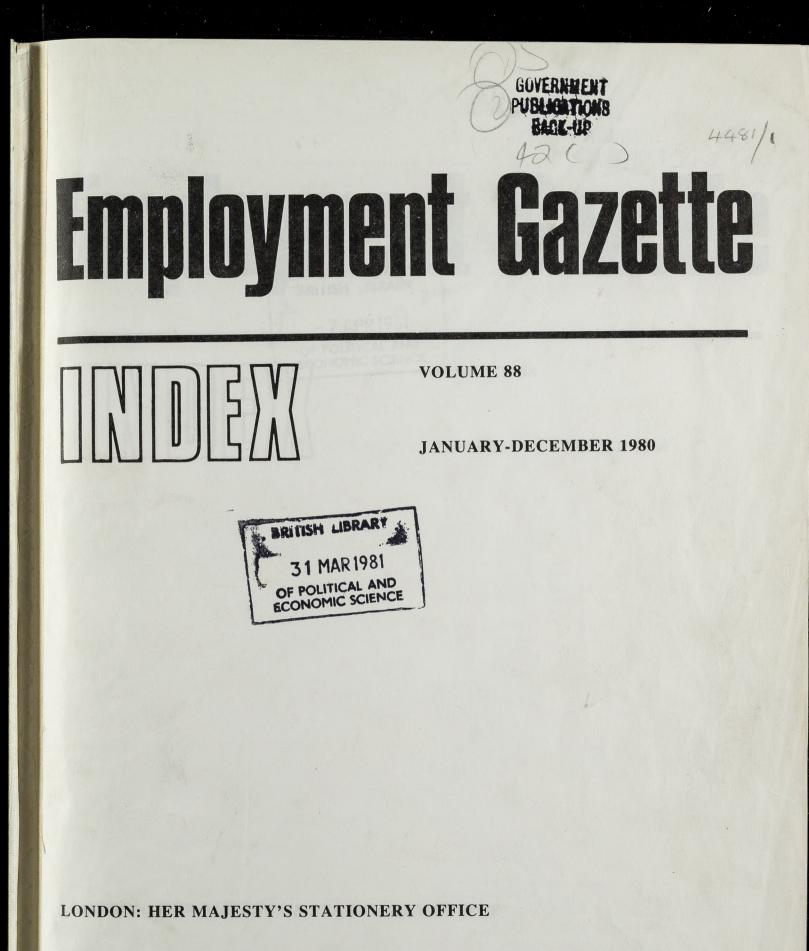
LONDON SCHOOL OF ECONOMICS AND POLITICAL SCIENCE 10, PORTUGAL STREET, LONDON WC2A 2HD Tel. 01-405 7686

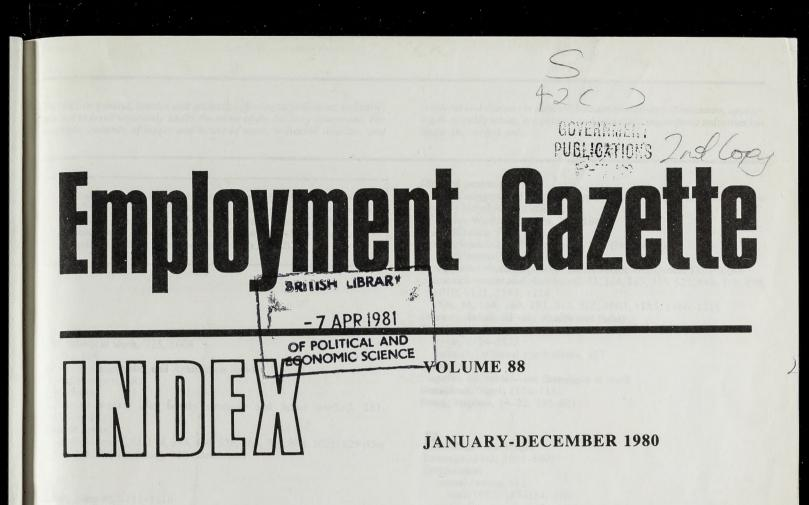
EDITION

DATE OF PUBLICATION

BOOK NUMBER







# LONDON: HER MAJESTY'S STATIONERY OFFICE

NOTE: In general, articles and statistics referring to individual industries, are not indexed separately under the name of the industry concerned. For example, statistics of wages and hours of work, industrial disputes, and

January (pages 1-104); February (pages 105-224); March (pages 225-344); April (pages 345-456); May (pages 457-584); June (pages 585-712); July (pages 713-816); August (pages 817-936); September (pages 937-1072); October (pages 1073-1136); November (pages 1137-1192); December (pages 1193-1232).

#### Accidents at work, 715, 1008 POs. 164

Advisory, Conciliation and Arbitration Service annual report, 587 Agriculture

average weekly and hourly earnings and hours worked, 281, 1165-1167

Assisted areas

unemployment, 52, 174, 293, 406, 536, 664, 766, 886, 1021, S29 (Oct issue), S25 (Nov issue), S28 (Dec issue)

**B**all, John M, 1111–1118 Barber, Ann, 841–848 Bartholomew, Richard, 9-12 Belbin, Dr R. M, 362–365 Boatwright, Brian, 115-120 Brookes, C. C. P, 353-361 Burns, Tim, 1182-1184

Careers ACARD report, 1076 advice, 352 CLUE, 1079 DE Careers Service, 114, 1079 graduates: early careers, 472-477, 622-627, 1182-1184 undergraduates, 13-15, 22 PQs, 163, 522 **Certification Officer** 942 annual report, 650 Claydon, Sylvia, 1150–1154 Closed shop 16-22, 591-601 code, 849-858, 1196 PQs, 391 Colledge, Maureen, 9-12 Companies Act, 1980, 590 Computer assisted placing in the areas of London, 461 Cooper, Caryl, 859-864 Cost of living—see Retail Prices

Creigh, Stephen, 237-239, 1174-1181

Daniel, W. W, 468-471 Davies, Bob, 830-832 Department of Employment leaflets for the public, 103-104, 389-390, 523-524, 1004, 1138, 1194 Work Research Unit, 1075, 1077 Conferences, 351, 1198, 1213 PQs, 1186 **Development Commission** annual report, 233

accidents and diseases in different industries or groups of industries, appearing in monthly tables, are not indexed separately under those industries but under the subject only.

**Disabled** people The Companies (Directors' Report) (Employment of Disabled Persons) Regulations 1980, 941 'Fit for Work' campaign, 232, 1080 invalid cars, 232 non-claimants, S37 (Oct issue), S38 (Nov issue) RNIB annual report, 942 registered disabled people: public sector employees, 1161-1164 unemployment and placements, 43, 166, 283, 395, 525, 648, 758, 878, 1010, 1131, 1187, 1214 PQs, 38, 164, 280, 293, 393, 521, 1007, 1185, 1186, 1211 Diseases, industrial-see Health and Safety Discrimination racial, 1124-1125 industrial tribunal applications, 357 POs. 521 Disputes, industrial-see Stoppages of work Donaldson, Nigel, 1174-1181 Dunn, Stephen, 16–22, 591–601 Earnings-see Wages Eastaugh, Paul, 1001-1003 Employment

annual census, 481 June 1977. 147-154, 246 cost indices per unit of output, 815, 935, 1071 employees in employment: by industry, 64, 186, 306, 418, 546, 674, 778, 898, 1034, S8 (Oct issue) S7 (Nov issue), S8 (Dec issue) employees in employment: by industry: quarterly estimates, 31-33, 737-739, S11 (Oct issue) employees in employment: by industry: (SIC) 49, 403, 531, 655, 763, 883, 1015, S10 (Oct issue), S9 (Nov issue), S10 (Dec issue) employees in employment: by region 63, 185, 305, 417, 545, 673, 777, 897, 1033, S14 (Oct issue) employees in employment: by region and industry, 34-35, 737-739 employment policy, 1187 Employment Transfer Scheme, 350, 939 indices of output, employment and output per person employed and of cost per unit of output: annual, 100, 222, 342, 454, 585, 710, 814, 934 quarterly (seasonally adjusted), 101, 223, 343, 455, 583, 711 indices of output, employment and output per person employed, S16 (Oct issue), S12 (Nov issue), S14 (Dec issue) international comparisons, S17 (Oct issue), S13 (Nov issue) working population, 62, 184, 304, 416, 544, 672, 776, 896, 1032, S7 (Oct issue), S6 (Nov issue), S7 (Dec issue) PQs, 1211, 1212 **Employment Act** 819, 876-877 **Employment Agencies** PQs, 1186 **Employment Bill** 717 working paper proposals, 121-123 **Employment and Training Act** review, 821 **Employment Protection (Consolidation) Act 1378** guidance leaflet, 1196 PQs, 751 **Employment Services** 

MSC Survey, 124 Engineering occupations of employees, 636-643 women, 352 **Enterprise Zones** 

347 Equal pay industrial tribunal cases, 383-386 PQs, 280

European Economic Community, 727 European Regional Development Fund, 112, 590, 1080 European Social Fund, 1139, 1168–1173 exchange visits for young people, 1190–1192 import quotas, 231 POs, 37

Executive Post, 718 Exemption orders 40, 167, 396, 526, 649, 755, 878, 1010, 1131, 1213

Factory Inspectorate, 459
Family Expenditure Survey

annual revision of weights, 240–244
Household spending in 1979, 749–750, 1155–1160
quarterly results, 155, 268, 634

Finniston Committee Report, 3–4, 26–27, 30, 233
Food prices—see Retail prices
Fudge, Cecil, 1120–1123

**G**ennard, John, 16–22, 591–601 Graduates early careers, 472–477, 622–627, 1182–1184 labour market, 269–277 supply and demand in 1980, 133–135 Granatt, Mike, 1168–1173 Gregory, Mark, 591–601

Lakim, Catherine, 1105–1110 Hawes, W. R, 353-361 Hawthorn, Eric, 1174-1181 Health and Safety accidents at work, 351, 715 Accident Prevention Advisory Unit, 589 air pollution, 168 annual report, 397 Anthrax Prevention Order, 229 chemicals: handling, 823 coal mines, 350 construction industry, 757 Control of Lead at Work Regulations, 940 Cotton National Industry Group report, 281 dangerous substances: conveyance, 823, 940 packaging and labelling, 940 dioxin, 588 dye stuffs, 1197 electrical apparatus, 716 Employment Medical Advisory Service, 7, 1200 fishing industry, 942 Health and Safety Films Catalogue, 590 HSE Health and Safety Centre, 461 HSE publications, 44, 430, 791, 911, 1047, 1130 homeworkers, 7 lead code, 1196 National Health and Safety Conference, 459 noise, 166 policy, 648, 1078 rubber industry, 398 standardisation of safety signs, 1200 PQs, 164, 279, 392, 393, 522, 1006, 1185, 1212 Holidays bank holidays: 1981-84, 822, 1213 PQs, 163 Homeworkers, 7, 1105–1110. Hours of work

average weekly and hourly earnings and hours: manual and nonmanual: GB, 86, 208, 328, 440, 568, 696, 800, 920, 1056, S50 (Oct issue), S50 (Nov issue) S50 (Dec issue)

issue), S50 (Nov issue) S50 (Dec issue)
manual workers, UK, 85, 207, 327, 439, 567, 695, 799, 919, 1055
by industry, 84, 206, 326, 438, 566, 694, 798, 918, 1054
basic rates of wages and normal hours of work: manual workers, 56, 178, 298, 410, 538, 666, 770, 890, 1026

hours: agriculture, 281, 1165–1167

manual workers, 526

hours and holidays entitlements: manual workers, recent changes, 519 hours worked by operatives: manufacturing industries, 83, 205, 325,

EMPLOYMENT GAZETTE: INDEX 4

437, 565, 693, 797, 917, 1053, S17 (Oct issue), S13 (Nov issue) by region S19 (Oct issue)

indices of basic weekly and hourly rates of wages and normal weekly hours: manual workers: by industry, 92, 214, 334, 446, 574, 702, 806, 926, 1062, S52 (Oct issue), S52 (Nov issue), S52 (Dec issue) overtime: manufacturing industries 82, 204, 324, 436, 564, 692, 796, 916, 1052, S18 (Oct issue), S14 (Nov issue), S16 (Dec issue) by industry, 51, 173, 287, 405, 533, 657, 765, 885, 1017

by industry, 51, 173, 287, 405, 555, 657, 765, 865, 1017 by region, S19 (Oct issue) S17 (Nov issue), S17 (Dec issue) short time: manufacturing industries, 84, 204, 324, 436, 564, 692, 796, 916, 1052, S18 (Oct issue), S14 (Nov issue), S16 (Dec issue)

by industry, 41, (September 1979 revised), 51, 173, 289, 405, 533, 657, 765, 885, 1017

by region, S19 (Oct issue), S15 (Nov issue) S17 (Dec issue) shift work, 1120-1123

time rates of wages and hours of work, 1131 POs, 753

Household Expenditure-see Family Expenditure

Industrial Disputes—see Stoppages of work Industrial participation, 111 Industrial relations, 1080 Industrial Relations Training Resource Centre, 718 Industrial Tribunals, 715, 1098-1102 cases: equal pay and sex discrimination, 1124-1125 POs. 753, 1006 Industry steel closures, 112 steel productivity, 165-166 Inmos, 824 Industry Act, 717 **Institute of Personnel Management** national conference, 1140-1141 **Institute of Public Relations** annual conference, 1199 International Labour Organisation conference, 1980, 717, 825 US returns to, 110 Irwin, Peter, 115-120

# Job Creation

Chippenham, 228 PQs, 391, 1007 Job Release Scheme, 350, 720 PQs, 522 Jobcentres, 124, 351, 939 PQs, 278, 1211 Joint Consultation, 353–361

## Kuhn, Mary, 1190–1192

## Labour costs

1978, 956-972 by industry: S51 (Oct issue), S51 (Nov issue), S51 (Dec issue) cost indices per unit of output, 815, 935, 1071 indices of output, employment and output per person employed, 814 934, 1070, S16 (Oct issue), S12 (Nov issue), S14 (Dec issue) indices of output per head and labour costs: by industry: annual, 100, 222, 342, 454, 502, 710 quarterly (seasonally adjusted) 101, 223, 343, 455, 583, 711 Labour force ethnic groups, 841–848 EEC Study, 727, 1189 Man-made fibres producing industry, 1133 Labour market, 1133 Labour Market Data, 1010 Labour turnover manufacturing industries: quarterly statistics, 130, 516, 991, S10 (Nov issue) Lewis, Leigh, 464-467 Local authority manpower

quarterly statistics: England and Wales, 158–159, 510–511 Scotland, 160, 512 London weighting indices of changes in costs, 644

CGoldrick, Ann, 859-864 cIntosh, A, 1142-1149 Maddison, Angus, 727–733 Makeham, Peter, 234–236, 237, 239 anpower Planning graduate labour market, 269-277 skill shortages, 23-25, 370-372, 734-736, 1103 anpower Services Commis Annual report, 1109 Computer assisted placing in the areas of London, 461 Employment Service Survey, 124 expenditure cuts, 108 "Fit for Work" campaign, 232 Manpower Review, 1980, 569, 649 New Enterprise Programme, 362-365 Occupational Guidance Service, cessation, 719 publications, 462, 1214 POs, 279, 280 ternity rights leave in the EEC, 42-43 legislation, 467-471 PQs, 38, 278, 522, 571 rgers, 348, 462, 716, 824 icro-electronics, 39, 115-120, 395 PQs, 163, 521 inority group workers, 245, 602-606, 841-848, 1010 lovlan, Sue, 830-832

#### New Earnings Survey, 167, 1089–1097, 1189 amendment, 1215 1979, 645 New Enterprise Programme, 362–365

## Open University PQs, 393

Output cost indices per unit of output, 815, 935, 1071 earnings, prices output per head, 441, 569, 697, 801, 921, 1057, S55, (Oct issue), S55 (Nov issue), S55 (Dec issue) earnings, wage rates, retail prices, etc, 87, 209, 329 index of wages and salaries per unit of output, 55, 177, 297, 409, 537, 665, 770, 890, 1026 indices of output, employment and output per person employed, 814, 934, 1070, S16 (Oct issue), S12 (Nov issue), S14 (Dec issue) indices of output per head and labour costs: by industry: annual, 100, 222, 342, 454, 582, 710

quarterly (seasonally adjusted), 101, 223, 343, 455, 583, 711 Overtime-see Hours of work

# **P**arker, S. R, 1216–1219

Pay-see Wages Pension scheme, 1311 Survey of members in 1979, 1209–1210 Picketing code, 849–858, 1196 Prices-see Retail prices Prior, James, 819, 1080, 1197 Productivity, 824, 1111–1118

Kace relations—see also Discrimination Race Relations Employment Advisory Group PQs, 278 Redundancy notification, 756 steelworkers, 717 PQs, 752, 1212 Redundancy fund, 167, 755 POs, 37 Rehabilitation, 1126–1129 **Employment Rehabilitation Centres**, 228 POs. 1185, 1212 Retail prices, 756 annual revision of weights, pensioner households, 381 average retail prices of items of food, 59, 181, 301, 411, 541, 669, 773, 893, 1029, S57 (Oct issue), S57 (Nov issue), S57 (Dec issue) earnings, prices, output per head, 441, 569, 697, 801, 921, 1057 earnings, wage rates, retail prices, etc, 87, 209, 329 general index: by item, 94, 216, 336, 448, 576, 704, 808, 928, 1064, S58 (Oct issue), S58 (Nov issue), S58 (Dec issue) impact of rising prices on different types of household, 513–515 index of retail prices, 97, 219, 339, 451, 579, 707, 811, 931, 1067, S61 (Oct issue), S61 (Nov issue), S61 (Dec issue) indices for pension households, 96, 218, 338, 450, 578, 706, 810, 930, 1066, S60 (Oct issue), S60 (Nov issue), S60 (Dec issue) international comparisons, S62 (Oct issue), S62 (Nov issue), S62 (Dec issue) monthly statistics, 57, 179, 299, 413, 539, 667, 771, 891, 1027, S56 (Oct issue), S56 (Nov issue), S56 (Dec issue) retail prices in 1979, 373-381 seasonal foods index, 756 PQs, 391, 751 Retirement early, 366-369, 859-864, 1216-1219 PQs, 391, 1007 Safety-see Health and Safety Salaries—see Wages Scott, Neil, 133–135 Self-employed, 460 Sex discrimination-see Discrimination, Sex Sheltered employment-see Disabled people Short-time working—see Hours of work Skeach, N. K, 1111–1118 Skill shortages, 23-25, 370-372, 734-736, 1103 PQs, 1007 Skillcentres, 108, 463, 525, 718 PQs, 163, 279 Sleigh, Jonathan, 115-120 Small firms, 8, 347, 460, 587, 824 group training, 1197 investment loans, 230, 589 MSC aid, 716 PQs, 391 Smith, David J, 602-606 Special Development Areas, 463 Special Temporary Employment Programme, 719 PQs, 521, 1211 Stanyon, Roger, 115-120 Statistics redesigned tables, 1010 regularly published in the "Gazette" 2, 106, 226, 346, 458, 586, 714, 818, 938, S64 (Oct issue), S64 (Nov issue), S64 (Dec issue) terms used in the tables, 102, 224, 344, 456, 584, 712, 816, 936, 1072, S63 (Oct issue), S63 (Nov issue), S63 (Dec issue) trends in labour statistics, 45-48, 169-172, 285-288, 399-402, 527-530, 651-654, 759-762, 879-882, 1011-1014, S3-S6 (Oct issue), S2-S5 (Nov issue), S2-S6 (Dec issue) Stoppages of work analysis of stoppages in OECD countries, 1174-1181 international comparisons (1969-1978), 161-162 large industrial stoppages, 1960-1979, 994-999 numbers of stoppages, workers involved, and days lost, 98, 220, 340, 452, 580, 708, 812, 932, 1068, S43 (Oct issue), S44 (Nov issue), S44 (Dec issue), quarterly statistics, S43 (Oct issue) summary, UK, S44 (Oct issue), S44 (Nov issue), S44 (Dec issue) number of stoppages, workers involved, and days lost, by cause and duration, 60, 182, 302, 414, 542, 670, 774, 894, 1030, S43 (Oct issue), S44 (Nov issue), S44 (Dec issue) stoppages in 1979, 28-30 caused by industrial disputes, 865-875 PQs, 753 Strikers occupations, 237-239 Strikes-see Stoppages of work Study Commission on the Family, 1189 EMPLOYMENT GAZETTE: INDEX 5

Temporary Short-time Working Compensation Scheme, 478–481, 1195 PQs, 1185 **Trade Unions** immunity, 228 membership, 591-601 POs, 36, 393, 522, 751 Training business training, 111, 939 computer staff: training courses, 719 engineers: cost, 525 group training, 1197 industrial training, 1197 industrial training boards, 821 air transport and travel, 349, 1187 ceramics, glass and mineral products, 878 construction, 1199 distributive, 349 engineering, 352, 463, 1009, 1076, 1196, 1214 food, drink and tobacco, 349, 460, 1215 iron and steel, 349 knitting lace and net. 349 man-made fibres producing, 463 paper and paper products, 755 petroleum, 232 training levy orders, 349 wool, jute, and flax, 232 manufacturing industries, 943, 953 National Training Survey, 1150, 1154 standards, 717 training for skills, 350 women engineers, 352 PQs, 163, 752, 753, 1185 **Training Opportunities Scheme**, 1076

PQs, 1185, 1212 Tynan, Oliver, 1198

Unemployment, 349, 727–733, 830–832, 1204 adult students by region, S36 (Oct issue), S38 (Nov issue), S37 (Dec issue)

area statistics, 52, 174, 293, 406, 534, 661, 766, 886, 1021, S29 (Oct issue), S25 (Nov issue), S28 (Dec issue)

benefit: expenditure, 166, 526, 1009, 1215

- fortnightly signing, 1080
- payment, 233, 282-283

benefit service, 464-467

by age, 398, 757

detailed analysis, 74, 196, 316, 428, 556, 684, 788, 908, 1044, S32 (Oct issue), S30 (Nov issue), S30 (Dec issue) by duration

detailed analysis, 75, 197, 317, 429, 557, 685, 789, 909, 1045, S33

(Oct issue), S31 (Nov issue), S31 (Dec issue) by duration and age, 318, 509, 954, S28 (Nov issue) detailed analysis, 71, 193, 313, 426, 553, 681, 785, 905, 1041, S31

(Oct issue), S27 (Nov issue), S29 (Dec issue) by region, S29 (Nov issue) MSC survey, 124

by industry, 72, 194, 314, 426, 554, 682, 786, 906, 1042, S34 (Oct issue), S32 (Nov issue), S32 (Dec issue) (SIC) 290, 658, 1018, S33 (Dec issue)

by occupation, 73, 195, 315, 427, 555, 683, 787, 907, 1043, S53 (Oct issue), \$33 (Nov issue)

by region, 68, 190, 310, 422, 550, 678, 782, 902, 1038, S25 (Oct issue), S21 (Nov issue), S25 (Dec issue)

flows and vacancies, 79, 201, 321, 433, 560, 688, 792, 912, 1048, S39 (Oct issue), S40 (Nov issue), S40 (Dec issue)

government measures, 1195 international comparisons, annual and quarterly averages, 77, 199, 319, 431, 558, 686, 790, 910, 1046, S38 (Oct issue), S39 (Nov issue), S39 (Dec issue)

international statistics, 833-840

long-term, 9, 820

minority group workers, 245, 601, 1010 monthly totals, 54, 176, 295, 408, 536, 663, 768, 888, 1023 rates by age, S37 (Oct issue)

seasonal adjustment of statistics, 281

summary analysis: GB, 67, 190, 309, 421, 549, 677, 781, 901, 1037 S22 (Oct issue), S18 (Nov issue), S20 (Dec issue) UK, 66, 188, 308, 420, 548, 676, 780, 900, 1036, S20 (Oct issue).

S16 (Nov issue), S18 (Dec issue)

temporarily stopped: by region, 54, 176, 295, 408, 536, 663, 768, 888, 1023, S36 (Oct issue), S38 (Nov issue), S37 (Dec issue) TUC action, 819

unemployed: by entitlement to benefit, 76, 198

unemployed and vacancies

by occupation, 253-263, 607-617, 973-999, 1219-1229 by occupation and region, UK, 264, 618, 984, S34 (Dec issue) unemployed and vacancies:

statistics review, 497-508

unemployment and vacancy flow, 627 PQs, 279, 392, 521, 751, 1006, 1186, 1212

United States Department of Labor, 229

# Vacancies

flows and vacancies, 79, 201, 321, 433, 560, 688, 792, 912, 1048, S39 (Oct issue), S40 (Nov issue), S40 (Dec issue) hard-to-fill skilled vacancies, 370-372, 734-736, 1103 notified vacancies remaining unfilled: by industry, 296, 664, 1024, S43 (Dec issue)

by occupation, S42 (Oct issue), S43 (Nov issue), S43 (Dec issue) by region, 54, 176, 296, 408, 536, 664, 768, 888, 1024, S43 (Nov issue)

(1977-1979) 80, 202, 322, 434, 562, 690, 794, 914, 1050, S41 (Oct issue), S42 (Nov issue), S42 (Dec issue)

seasonally adjusted, 81, 203, 323, 435, 563, 691, 795, 915, 1051 S40 (Oct issue), S41 (Nov issue), S41 (Dec issue) skill shortages, 23–25

unemployed and vacancies quarterly statistics, 973-999, 1219-1229

unemployed and vacancies.

by occupation, 253-263, 607-617, 973-999, 1219-1229 by occupation and region, UK, 264, 618, 984, S34 (Dec issue) unemployment and vacancies:

statistics review, 497-508 unemployment and vacancy flows, 627

PQs, 391, 1007

Van Noorden, Sally, 1098-1102

Vocational preparation, 1195

# Wages

aerospace industry, 877 average weekly and hourly earnings and hours: manual and non-manual, GB, 86, 208, 328, 440, 568, 696, 800, 920, 1056, S50 (Oct

issue), S50 (Nov issue), S50 (Dec issue) manual workers, UK, 85, 207, 327, 439, 567, 695, 799, 919, 1055 by level of skill S48 (Oct issue), S48 (Nov issue), S48 (Dec issue) manual workers, 84, 206, 326, 438, 566, 694, 798, 918, 1054, S48 (Oct issue), S48 (Nov issue), S48 (Dec issue)

basic rates of wages and normal hours of work: manual workers, 56, 178, 298, 410, 538, 666, 770, 890, 1026

earnings:

agriculture, 281, 1165-1167

coalmining, 282

shipbuilding, engineering and chemicals, 877, 1081-1088 non-manual: production industries, 387-388

earnings and hours: manual workers, 136-146

earnings, prices output per head, 441, 569, 697, 801, 921, 1057, S55 (Oct issue), S55 (Nov issue), S55 (Dec issue)

earnings, wage rates, retail prices etc, 87, 209, 329

hourly wage earnings and rates: annual percentage change, 85, 207, 327, 439, 567, 695, 769, 919

index of average earnings, 91, 213, 333, 445, 573, 701, 805, 925, 1061 by industry (older series), 88, 210, 330, 442, 570, 698, 770, 802, 922, 1058, S45 (Oct issue), S45 (Nov issue), S45 (Dec issue) non-manual, GB, 85, 207, 327, 439, 567, 695, 799, 919, 1055 percentage changes, 55, 177, 297, 409, 537, 665, 769, 889, 1025 seasonally adjusted, 1133

index of wages and salaries per unit of output, 55, 177, 297, 409, 537, 665, 770, 890, 1026

ndices of basic weekly and hourly rates of wages and normal weekly ours: manual workers: by industry, 92, 214, 334, 446, 574, 702, 806, 926, 1062, S52 (Oct issue), S52 (Nov issue), S52 (Dec issue) ndices of earnings in certain manufacturing industries: by occupation, 90, 212, 332, 444, 572, 700, 804, 924, 1060 nternational comparisons, S54 (Oct issue), S54 (Nov issue), S54 (Dec (ssue) pay comparability, 283-284, 396 easonal adjustments of statistics, 755 tatutory wage regulations, 1979, 747-748 me rates of wages and hours of work, 1131 niversity technicians, 878 Qs, 36, 1186 ges Councils, 716, 823, 1196 ges Inspectorate, PQs, 1211 wick University, Manpower Research Group, 1204-1208 te, Geoff, 1134-1136 tehead, Lyndsey, 472-477, 622-627 ler opportunities for women POs. 278

liamson, Peter, 472-477, 622-627

employment and earnings, 941 maternity rights legislation, 468-471 engineers, 352, 526 survey of employers, 1142–1149 PQs, 522, 751 Work experience, 6, 166 Work permits, 824 annual statistics, 742-746 issuing arrangements, 1188 speedway riders, 229 Working Population—see Employment Wright, Michael, 16–22

Young people employment, 718 exchange visits for young people, 1190-1192 school leavers: annual employment survey, 1201-1203 unemployment, 234-236 POs. 1007 Youth Opportunities Programme, 107, 227, 349, 462, 820, 1195 PQs, 36, 278, 391

**EMPLOYMENT GAZETTE: INDEX 7** 

NOTE: In general, articles and statistics referring to individual industries, are not indexed separately under the name of the industry concerned. For example, statistics of wages and hours of work, industrial disputes, and

January (pages 1–104); February (pages 105–224); March (pages 225–344); April (pages 345–456); May (pages 457–584); June (pages 585–712); July (pages 713–816); August (pages 817–936); September (pages 937–1072); October (pages 1073–1136); November (pages 1137–1192); December (pages 1193–1232).

Accidents at work, 715, 1008 PQs, 164 Advisory, Conciliation and Arbitration Service annual report, 587 Agriculture average weekly and hourly earnings and hours worked, 28 1165-1167 ssisted areas unemployment, 52, 174, 293, 406, 536, 664, 766, 886, 1021, S29 (O issue), S25 (Nov issue), S28 (Dec issue)

#### **B**all, John M, 1111–1118 Barber, Ann, 841–848 Bartholomew, Richard, 9-12 Belbin, Dr R. M, 362-365 Boatwright, Brian, 115-120 rookes, C. C. P, 353-361 Burns, Tim, 1182–1184

# areers

ACARD report, 1076 advice, 352 CLUE, 1079 DE Careers Service, 114, 1079 graduates: early careers, 472-477, 622-627, 1182-1184 undergraduates, 13-15, 22 PQs, 163, 522 ertification Officer annual report, 650 laydon, Sylvia, 1150-1154 Closed shop 16-22, 591-601 code, 849-858, 1196 PQs, 391 Colledge, Maureen, 9-12 ompanies Act, 1980, 590 mputer assisted placing in the areas of London, 461 ooper, Caryl, 859-864 ost of living-see Retail Prices reigh, Stephen, 237-239, 1174-1181

**D**aniel, W. W, 468-471 Davies, Bob, 830-832 epartment of Employment leaflets for the public, 103-104, 389-390, 523-524, 1004, 1138, 119 Work Research Unit, 1075, 1077 Conferences, 351, 1198, 1213 PQs, 1186 evelopment Commission annual report, 233

Printed in England for Her Majesty's Stationery Office by The Garden City Press Limited, Letchworth, Hertfordshire SG6 1JS

EMPLOYMENT GAZETTE: INDEX 8

.

accidents and diseases in different industries or groups of industries, appearing in monthly tables, are not indexed separately under those industries but under the subject only.

	The Companies (Directors' Report) (Employment of Disabled Per- sons) Regulations 1980, 941
	'Fit for Work' campaign, 232, 1080 invalid cars, 232
	non-claimants, S37 (Oct issue), S38 (Nov issue) RNIB annual report, 942
	registered disabled people: public sector employees, 1161–1164 unemployment and placements, 43, 166, 283, 395, 525, 648, 758, 878, 1010, 1131, 1187, 1214
n	PQs, 38, 164, 280, 293, 393, 521, 1007, 1185, 1186, 1211 iseases, industrial—see Health and Safety
	iscrimination
	racial, 1124–1125
	industrial tribunal applications, 357 PQs, 521
	isputes, industrial—see Stoppages of work
	onaldson, Nigel, 1174–1181
D	unn, Stephen, 16–22, 591–601
1	F
F	Earnings—see Wages astaugh, Paul, 1001–1003
E	mployment
	annual census, 481
	June 1977. 147–154. 246 cost indices per unit of output, 815, 935, 1071
	employees in employment: by industry, 64, 186, 306, 418, 546, 674.
	778, 898, 1034, S8 (Oct issue) S7 (Nov issue), S8 (Dec issue)
	employees in employment: by industry: quarterly estimates, 31–33 737–739, S11 (Oct issue)
	employees in employment: by industry: (SIC) 49, 403, 531, 655, 763
	883, 1015, S10 (Oct issue), S9 (Nov issue), S10 (Dec issue)
	employees in employment: by region 63, 185, 305, 417, 545, 673, 777, 897, 1033, S14 (Oct issue)
	employees in employment: by region and industry, 34-35, 737-739
	employment policy, 1187 Employment Transfer Scheme, 350, 939
	indices of output, employment and output per person employed and of
	cost per unit of output: annual, 100, 222, 342, 454, 585, 710, 814, 934 quarterly (seasonally adjusted), 101, 223, 343, 455, 583, 711
	indices of output, employment and output per person employed, S16
	(Oct issue), S12 (Nov issue), S14 (Dec issue) international comparisons, S17 (Oct issue), S13 (Nov issue)
	working population, 62, 184, 304, 416, 544, 672, 776, 896, 1032, S7
	(Oct issue), S6 (Nov issue), S7 (Dec issue) PQs, 1211, 1212
E	mployment Act
	819, 876–877
E	mployment Agencies PQs, 1186
E	mployment Bill
	717 Working paper processly 121 122
E	working paper proposals, 121–123 <b>mployment and Training Act</b> review, 821
E	mployment Protection (Consolidation) Act 1278 guidance leaflet, 1196
г.	PQs, 751
L	mployment Services MSC Survey, 124
Eı	ngineering
	occupations of employees, 636–643
Eı	women, 352 nterprise Zones
	347
Ec	jual pay
	industrial tribunal cases, 383–386 PQs, 280

European Economic Community, 727 European Regional Development Fund, 112, 590, 1080 European Social Fund, 1139, 1168–1173 exchange visits for young people, 1190–1192 import quotas, 231 PQs, 37 Executive Post, 718

Exemption orders 40, 167, 396, 526, 649, 755, 878, 1010, 1131, 1213

### **F**actory Inspectorate, 459 Family Expenditure Survey

annual revision of weights, 240–244 Household spending in 1979, 749–750, 1155–1160 quarterly results, 155, 268, 634 Finniston Committee Report, 3–4, 26–27, 30, 233 Food prices—see Retail prices Fudge, Cecil, 1120–1123

**Gennard, John,** 16–22, 591–601 **Graduates** early careers, 472–477, 622–627, 1182–1184

labour market, 269–277 supply and demand in 1980, 133–135 Granatt, Mike, 1168–1173 Gregory, Mark, 591–601

Hakim, Catherine, 1105–1110 Hawes, W. R, 353-361 Hawthorn, Eric, 1174-1181 Health and Safety accidents at work, 351, 715 Accident Prevention Advisory Unit, 589 air pollution, 168 annual report, 397 Anthrax Prevention Order, 229 chemicals: handling, 823 coal mines, 350 construction industry, 757 Control of Lead at Work Regulations, 940 Cotton National Industry Group report, 281 dangerous substances: conveyance, 823, 940 packaging and labelling, 940 dioxin, 588 dye stuffs, 1197 electrical apparatus, 716 Employment Medical Advisory Service, 7, 1200 fishing industry, 942 Health and Safety Films Catalogue, 590 HSE Health and Safety Centre, 461 HSE publications, 44, 430, 791, 911, 1047, 1130 homeworkers, 7 lead code, 1196 National Health and Safety Conference, 459 noise, 166 policy, 648, 1078 rubber industry, 398 standardisation of safety signs, 1200 PQs, 164, 279, 392, 393, 522, 1006, 1185, 1212 Holidays bank holidays: 1981-84, 822, 1213

PQs, 163 Homeworkers, 7, 1105–1110

Hours of work

average weekly and hourly earnings and hours: manual and nonmanual: GB, 86, 208, 328, 440, 568, 696, 800, 920, 1056, S50 (Oct issue), S50 (Nov issue) S50 (Dec issue)

Install, S50 (Nov issue) S50 (Dec issue)
manual workers, UK, 85, 207, 327, 439, 567, 695, 799, 919, 1055
by industry, 84, 206, 326, 438, 566, 694, 798, 918, 1054
basic rates of wages and normal hours of work: manual workers, 56, 178, 298, 410, 538, 666, 770, 890, 1026

hours: agriculture, 281, 1165-1167

manual workers, 526

hours and holidays entitlements: manual workers, recent changes, 519 hours worked by operatives: manufacturing industries, 83, 205, 325,

EMPLOYMENT GAZETTE: INDEX 4

437, 565, 693, 797, 917, 1053, S17 (Oct issue), S13 (Nov issue) by region S19 (Oct issue)

indices of basic weekly and hourly rates of wages and normal weekly hours: manual workers: by industry, 92, 214, 334, 446, 574, 702, 806, 926, 1062, S52 (Oct issue), S52 (Nov issue), S52 (Dec issue) overtime: manufacturing industries 82, 204, 324, 436, 564, 692, 796, 916, 1052, S18 (Oct issue), S14 (Nov issue), S16 (Dec issue) by industry, 51, 173, 287, 405, 533, 657, 765, 885, 1017

by region, S19 (Oct issue) S17 (Nov issue), S17 (Dec issue) short time: manufacturing industries, 84, 204, 324, 436, 564, 692, 796, 916, 1052, S18 (Oct issue), S14 (Nov issue), S16 (Dec issue) by industry, 41, (September 1979 revised), 51, 173, 289, 405, 533,

657, 765, 885, 1017 by region, S19 (Oct issue), S15 (Nov issue) S17 (Dec issue)

shift work, 1120–1123 time rates of wages and hours of work, 1131

POs, 753

Household Expenditure-see Family Expenditure

Industrial Disputes-see Stoppages of work Industrial participation, 111 Industrial relations, 1080 **Industrial Relations Training Resource Centre**, 718 Industrial Tribunals, 715, 1098–1102 cases: equal pay and sex discrimination, 1124-1125 PQs, 753, 1006 Industry steel closures, 112 steel productivity, 165-166 Inmos, 824 Industry Act, 717 **Institute of Personnel Management** national conference, 1140-1141 **Institute of Public Relations** annual conference, 1199 International Labour Organisation conference, 1980, 717, 825 US returns to, 110 Irwin, Peter, 115-120

## ob Creation

Chippenham, 228 PQs, 391, 1007 Job Release Scheme, 350, 720 PQs, 522 Jobcentres, 124, 351, 939 PQs, 278, 1211 Joint Consultation, 353–361

Kuhn, Mary, 1190–1192

### Labour costs

1978, 956–972 by industry: S51 (Oct issue), S51 (Nov issue), S51 (Dec issue) cost indices per unit of output, 815, 935, 1071 indices of output, employment and output per person employed, 81

934, 1070, S16 (Oct issue), S12 (Nov issue), S14 (Dec issue) indices of output per head and labour costs: by industry: annual, 100, 222, 342, 454, 502, 710

quarterly (seasonally adjusted) 101, 223, 343, 455, 583, 711 Labour force

ethnic groups, 841–848 EEC Study, 727, 1189

Man-made fibres producing industry, 1133

Labour market, 1133

Labour Market Data, 1010 Labour turnover

manufacturing industries: quarterly statistics, 130, 516, 991, S10 (Not issue)

Lewis, Leigh, 464-467

#### Local authority manpower

quarterly statistics: England and Wales, 158–159, 510–511 Scotland, 160, 512 London weighting indices of changes in costs, 644

CGoldrick, Ann, 859-864 IcIntosh, A, 1142-1149 Maddison, Angus, 727–733 Jakeham, Peter, 234-236, 237, 239 Ianpower Planning graduate labour market, 269-277 skill shortages, 23–25, 370–372, 734–736, 1103 Manpower Services Commission Annual report, 1109 Computer assisted placing in the areas of London, 461 Employment Service Survey, 124 expenditure cuts, 108 "Fit for Work" campaign, 232 Manpower Review, 1980, 569, 649 New Enterprise Programme, 362-365 Occupational Guidance Service, cessation, 719 publications, 462, 1214 POs, 279, 280 Maternity rights leave in the EEC, 42–43 legislation, 467-471 PQs, 38, 278, 522, 571 Mergers, 348, 462, 716, 824 Micro-electronics, 39, 115-120, 395 PQs, 163, 521 Minority group workers, 245, 602–606, 841–848, 1010 Moylan, Sue, 830–832

New Earnings Survey, 167, 1089–1097, 1189 amendment, 1215 1979, 645

New Enterprise Programme, 362-365

### Open University POs, 393

Output cost indices per unit of output, 815, 935, 1071 earnings, prices output per head, 441, 569, 697, 801, 921, 1057, S55, (Oct issue), S55 (Nov issue), S55 (Dec issue) earnings, wage rates, retail prices, etc, 87, 209, 329 index of wages and salaries per unit of output, 55, 177, 297, 409, 537, 665, 770, 890, 1026

indices of output, employment and output per person employed, 814, 934, 1070, S16 (Oct issue), S12 (Nov issue), S14 (Dec issue) indices of output per head and labour costs: by industry: annual, 100, 222, 342, 454, 582, 710

quarterly (seasonally adjusted), 101, 223, 343, 455, 583, 711 Overtime—see Hours of work

## **P**arker, S. R. 1216–1219

Pay-see Wages Pension scheme, 1311 Survey of members in 1979, 1209–1210 Picketing code, 849–858, 1196 Prices-see Retail prices

Prior, James, 819, 1080, 1197 Productivity, 824, 1111–1118

Kace relations—see also Discrimination Race Relations Employment Advisory Group PQs, 278 Redundancy notification, 756 steelworkers, 717 PQs, 752, 1212 Redundancy fund, 167, 755 PQs, 37 Rehabilitation, 1126–1129 Employment Rehabilitation Centres, 228 POs. 1185, 1212 Retail prices, 756 annual revision of weights, pensioner households, 381 average retail prices of items of food, 59, 181, 301, 411, 541, 669, 773, 893, 1029, S57 (Oct issue), S57 (Nov issue), S57 (Dec issue) earnings, prices, output per head, 441, 569, 697, 801, 921, 1057 earnings, wage rates, retail prices, etc, 87, 209, 329 general index: by item, 94, 216, 336, 448, 576, 704, 808, 928, 1064, S58 (Oct issue), S58 (Nov issue), S58 (Dec issue) impact of rising prices on different types of household, 513–515 index of retail prices, 97, 219, 339, 451, 579, 707, 811, 931, 1067, S61 (Oct issue), S61 (Nov issue), S61 (Dec issue) indices for pension households, 96, 218, 338, 450, 578, 706, 810, 930, 1066, S60 (Oct issue), S60 (Nov issue), S60 (Dec issue) international comparisons, S62 (Oct issue), S62 (Nov issue), S62 (Dec issue) monthly statistics, 57, 179, 299, 413, 539, 667, 771, 891, 1027, S56 (Oct issue), S56 (Nov issue), S56 (Dec issue) retail prices in 1979, 373-381 seasonal foods index, 756 POs. 391, 751 Retirement early, 366-369, 859-864, 1216-1219 PQs, 391, 1007 Safety-see Health and Safety Salaries—see Wages Scott, Neil, 133–135 Self-employed, 460 Sex discrimination—see Discrimination, Sex Sheltered employment-see Disabled people Short-time working—see Hours of work Skeach, N. K, 1111-1118 Skill shortages, 23-25, 370-372, 734-736, 1103 PQs, 1007 Skillcentres, 108, 463, 525, 718 PQs, 163, 279 Sleigh, Jonathan, 115-120 Small firms, 8, 347, 460, 587, 824 group training, 1197 investment loans, 230, 589 MSC aid, 716 PQs, 391 Smith, David J, 602-606 Special Development Areas, 463 Special Temporary Employment Programme, 719 PQs, 521, 1211 Stanyon, Roger, 115-120 Statistics redesigned tables, 1010 regularly published in the "Gazette" 2, 106, 226, 346, 458, 586, 714, 818. 938, S64 (Oct issue), S64 (Nov issue), S64 (Dec issue) terms used in the tables, 102, 224, 344, 456, 584, 712, 816, 936, 1072, S63 (Oct issue), S63 (Nov issue), S63 (Dec issue) trends in labour statistics, 45–48, 169–172, 285–288, 399–402, 527-530, 651-654, 759-762, 879-882, 1011-1014, S3-S6 (Oct issue), S2-S5 (Nov issue), S2-S6 (Dec issue) Stoppages of work analysis of stoppages in OECD countries, 1174-1181 international comparisons (1969-1978), 161-162 large industrial stoppages, 1960-1979, 994-999 numbers of stoppages, workers involved, and days lost, 98, 220, 340, 452, 580, 708, 812, 932, 1068, S43 (Oct issue), S44 (Nov issue), S44 (Dec issue), quarterly statistics, S43 (Oct issue) summary, UK, S44 (Oct issue), S44 (Nov issue), S44 (Dec issue) number of stoppages, workers involved, and days lost, by cause and duration, 60, 182, 302, 414, 542, 670, 774, 894, 1030, S43 (Oct issue), S44 (Nov issue), S44 (Dec issue) stoppages in 1979, 28-30 caused by industrial disputes, 865-875 PQs, 753 Strikers occupations, 237-239 Strikes-see Stoppages of work Study Commission on the Family, 1189 EMPLOYMENT GAZETTE: INDEX 5

Temporary Short-time Working Compensation Scheme, 478-481, 1195 PQs, 1185 **Trade Unions** immunity, 228 membership, 591-601 PQs, 36, 393, 522, 751 Training business training, 111, 939 computer staff: training courses, 719 engineers: cost, 525 group training, 1197 industrial training, 1197 industrial training boards, 821 air transport and travel, 349, 1187 ceramics, glass and mineral products, 878 construction, 1199 distributive, 349 engineering, 352, 463, 1009, 1076, 1196, 1214 food, drink and tobacco, 349, 460, 1215 iron and steel, 349 knitting lace and net, 349 man-made fibres producing, 463 paper and paper products, 755 petroleum, 232 training levy orders, 349 wool, jute, and flax, 232 manufacturing industries, 943, 953 National Training Survey, 1150, 1154 standards, 717 training for skills, 350 women engineers, 352 PQs, 163, 752, 753, 1185 **Training Opportunities Scheme**, 1076 POs. 1185, 1212

Tynan, Oliver, 1198

Unemployment, 349, 727–733, 830–832, 1204 adult students by region, S36 (Oct issue), S38 (Nov issue), S37 (Dec issue)

area statistics, 52, 174, 293, 406, 534, 661, 766, 886, 1021, S29 (Oct issue), S25 (Nov issue), S28 (Dec issue)

benefit: expenditure, 166, 526, 1009, 1215

- fortnightly signing, 1080
- payment, 233, 282-283

benefit service, 464-467

by age, 398, 757

detailed analysis, 74, 196, 316, 428, 556, 684, 788, 908, 1044, S32 (Oct issue), S30 (Nov issue), S30 (Dec issue) by duration

detailed analysis, 75, 197, 317, 429, 557, 685, 789, 909, 1045, S33 (Oct issue), S31 (Nov issue), S31 (Dec issue)

by duration and age, 318, 509, 954, S28 (Nov issue) detailed analysis, 71, 193, 313, 426, 553, 681, 785, 905, 1041, S31 (Oct issue), S27 (Nov issue), S29 (Dec issue)

by region, S29 (Nov issue) MSC survey, 124

by industry, 72, 194, 314, 426, 554, 682, 786, 906, 1042, S34 (Oct issue), S32 (Nov issue), S32 (Dec issue) (SIC) 290, 658, 1018, S33 (Dec issue)

by occupation, 73, 195, 315, 427, 555, 683, 787, 907, 1043, S53 (Oct issue), S33 (Nov issue) by region, 68, 190, 310, 422, 550, 678, 782, 902, 1038, S25 (Oct issue),

S21 (Nov issue), S25 (Dec issue)

flows and vacancies, 79, 201, 321, 433, 560, 688, 792, 912, 1048, S39 (Oct issue), S40 (Nov issue), S40 (Dec issue)

government measures, 1195 international comparisons, annual and quarterly averages, 77, 199, 319, 431, 558, 686, 790, 910, 1046, S38 (Oct issue), S39 (Nov issue),

S39 (Dec issue) international statistics, 833-840

long-term, 9, 820

minority group workers, 245, 601, 1010 monthly totals, 54, 176, 295, 408, 536, 663, 768, 888, 1023 rates by age, S37 (Oct issue)

seasonal adjustment of statistics, 281

EMPLOYMENT GAZETTE: INDEX 6

summary analysis: GB, 67, 190, 309, 421, 549, 677, 781, 901, 1037. S22 (Oct issue), S18 (Nov issue), S20 (Dec issue) UK, 66, 188, 308, 420, 548, 676, 780, 900, 1036, S20 (Oct issue).

S16 (Nov issue), S18 (Dec issue) temporarily stopped: by region, 54, 176, 295, 408, 536, 663, 768, 888.

1023, S36 (Oct issue), S38 (Nov issue), S37 (Dec issue) TUC action, 819

unemployed: by entitlement to benefit, 76, 198

unemployed and vacancies

by occupation, 253–263, 607–617, 973–999, 1219–1229 by occupation and region, UK, 264, 618, 984, S34 (Dec issue)

unemployed and vacancies:

statistics review, 497-508

unemployment and vacancy flow, 627 PQs, 279, 392, 521, 751, 1006, 1186, 1212 United States Department of Labor, 229

Vacancies

flows and vacancies, 79, 201, 321, 433, 560, 688, 792, 912, 1048, S39 (Oct issue), S40 (Nov issue), S40 (Dec issue) hard-to-fill skilled vacancies, 370-372, 734-736, 1103 notified vacancies remaining unfilled: by industry, 296, 664, 1024, S43 (Dec issue) by occupation, S42 (Oct issue), S43 (Nov issue), S43 (Dec issue) by region, 54, 176, 296, 408, 536, 664, 768, 888, 1024, S43 (Nov issue) (1977–1979) 80, 202, 322, 434, 562, 690, 794, 914, 1050, S41 (Oct issue), S42 (Nov issue), S42 (Dec issue) seasonally adjusted, 81, 203, 323, 435, 563, 691, 795, 915, 1051, S40 (Oct issue), S41 (Nov issue), S41 (Dec issue) skill shortages, 23-25 unemployed and vacancies quarterly statistics, 973-999, 1219-1229

unemployed and vacancies,

by occupation, 253–263, 607–617, 973–999, 1219–1229 by occupation and region, UK, 264, 618, 984, S34 (Dec issue)

unemployment and vacancies:

statistics review, 497-508 unemployment and vacancy flows, 627

PQs, 391, 1007

Van Noorden, Sally, 1098-1102

Vocational preparation, 1195

Wages

## aerospace industry, 877

average weekly and hourly earnings and hours: manual and nonmanual, GB, 86, 208, 328, 440, 568, 696, 800, 920, 1056, S50 (Oct issue), S50 (Nov issue), S50 (Dec issue)

manual workers, UK, 85, 207, 327, 439, 567, 695, 799, 919, 1055 by level of skill S48 (Oct issue), S48 (Nov issue), S48 (Dec issue) manual workers, 84, 206, 326, 438, 566, 694, 798, 918, 1054, S48 (Oct issue), S48 (Nov issue), S48 (Dec issue)

basic rates of wages and normal hours of work: manual workers, 56, 178, 298, 410, 538, 666, 770, 890, 1026

earnings:

agriculture, 281, 1165-1167

coalmining, 282

shipbuilding, engineering and chemicals, 877, 1081-1088 non-manual: production industries, 387-388

earnings and hours: manual workers, 136-146

earnings, prices output per head, 441, 569, 697, 801, 921, 1057, S55 (Oct issue), S55 (Nov issue), S55 (Dec issue)

earnings, wage rates, retail prices etc, 87, 209, 329

hourly wage earnings and rates: annual percentage change, 85, 207, 327, 439, 567, 695, 769, 919

index of average earnings, 91, 213, 333, 445, 573, 701, 805, 925, 1061 by industry (older series), 88, 210, 330, 442, 570, 698, 770, 802, 922, 1058, S45 (Oct issue), S45 (Nov issue), S45 (Dec issue) non-manual, GB, 85, 207, 327, 439, 567, 695, 799, 919, 1055 percentage changes, 55, 177, 297, 409, 537, 665, 769, 889, 1025 seasonally adjusted, 1133

index of wages and salaries per unit of output, 55, 177, 297, 409, 537, 665, 770, 890, 1026

indices of basic weekly and hourly rates of wages and normal weekly hours: manual workers: by industry, 92, 214, 334, 446, 574, 702, 806, 926, 1062, S52 (Oct issue), S52 (Nov issue), S52 (Dec issue) indices of earnings in certain manufacturing industries: by occupation, 90, 212, 332, 444, 572, 700, 804, 924, 1060 international comparisons, S54 (Oct issue), S54 (Nov issue), S54 (Dec issue) pay comparability, 283-284, 396 seasonal adjustments of statistics, 755 statutory wage regulations, 1979, 747–748 time rates of wages and hours of work, 1131 university technicians, 878 POs, 36, 1186 ages Councils, 716, 823, 1196 ages Inspectorate, PQs, 1211 Warwick University, Manpower Research Group, 1204–1208 White, Geoff, 1134–1136 Whitehead, Lyndsey, 472–477, 622–627 Wider opportunities for women POs. 278 illiamson, Peter, 472-477, 622-627 men

employment and earnings, 941 maternity rights legislation, 468-471 engineers, 352, 526 survey of employers, 1142-1149 PQs, 522, 751 Work experience, 6, 166 Work permits, 824 annual statistics, 742-746 issuing arrangements, 1188 speedway riders, 229 Working Population—see Employment Wright, Michael, 16-22

# Y oung people

employment, 718 exchange visits for young people, 1190–1192 school leavers: annual employment survey, 1201-1203 unemployment, 234-236 POs. 1007

Youth Opportunities Programme, 107, 227, 349, 462, 820, 1195 PQs, 36, 278, 391

1

1

# #9.00 -

The second

Printed in England for Her Majesty's Stationery Office by The Garden City Press Limited, Letchworth, Hertfordshire SG6 1JS

EMPLOYMENT GAZETTE: INDEX 8