THE MINISTRY OF LABOUR GAZETTE

PUBLISHED MONTHLY.

Vol. XLVI.—No. 6.]

JUNE, 1938.

[PRICE SIXPENCE NET.

EMPLOYMENT, WAGES, COST OF LIVING, AND TRADE DISPUTES IN MAY.

EMPLOYMENT AND UNEMPLOYMENT.

EMPLOYMENT showed a slight decline between 4th April and 16th May. This was mainly accounted for by temporary stoppages in the coal mining and cotton industries.

Insured Persons in work.—It is provisionally estimated that at 16th May, 1938, the number of insured persons, aged 16-64, in employment in Great Britain, exclusive of persons within the agricultural scheme, was approximately 11,375,000. This was 15,000 less than at 4th April, 1938. On a comparable basis there was a decrease of about 148,000 as compared with 24th May, 1937.

Numbers unemployed (excluding Persons normally in Casual Employment).—At 16th May, 1938, there were 1,314,118 persons on the registers of Employment Exchanges in Great Britain who were out of a situation. This was 6,943 less than at 4th April, 1938, in spite of an increase of 9,239 among boys and girls under 16, owing mainly to the registration of juveniles who had left school at the end of the Easter term. On a comparable basis there was an increase of about 167,000 as compared with 24th May, 1937, in the total number of wholly unemployed persons on the registers.

Numbers Temporarily Stopped.—At 16th May, 1938, there were registered as unemployed in Great Britain, 397,529 persons who were on short time or otherwise temporarily suspended from work. This was 39,251 more than at 4th April, 1938. On a comparable basis there was an increase of about 208,000 as compared with 24th May, 1937.

Numbers unemployed normally in Casual Employment.—At 16th May, 1938, there were on the registers in Great Britain 67,158 unemployed persons who normally seek a livelihood by means of jobs of short duration. This was 1,267 less than at 4th April, 1938. On a comparable basis there was an increase of about 7,000 as compared with 24th May, 1937.

Applicants for Benefit or Allowances.—The total of 1,778,805 persons on the registers at 16th May, 1938, included 1,020,450 persons with claims admitted for insurance benefit, 541,451 persons with applications authorised for unemployment allowances, 53,405 persons with applications for benefit or allowances under consideration, and 163,499 other persons, of whom 40,837 were under 16 years of age.

Percentages Unemployed.—Among persons, aged 16–64, insured under the general scheme of unemployment insurance (including the special schemes for the banking and insurance industries), the percentage unemployed in Great Britain and Northern Ireland at 16th May, 1938, was 13·0, as compared with 12·9 at 4th April, 1938. Among persons within the agricultural scheme, the percentages were 6·6 at 16th May, 1938, and 5·7 at 4th April, 1938. For the two schemes combined the percentage for 16th May, 1938, was 12·7, as compared with 12·5 for 4th April, 1938. On a comparable basis,

there was an increase at 16th May, 1938, as compared with 24th May, 1937, of about $2\cdot7$ in the percentage unemployed among persons within the general scheme, and of about $3\cdot8$ among persons within the agricultural scheme. For the two schemes combined the percentage rose by about $2\cdot8$ between these two dates.

Industries in which the Principal Variations occurred.—There was a decline in employment, between 4th April and 16th May, in coal mining, agriculture, the cotton, linen, iron and steel, tinplate and motor vehicle industries, and in certain branches of the engineering industry. On the other hand, employment improved in building, public works contracting, hosiery manufacture, stove, grate, etc., manufacture, bread, biscuit, etc., making, the distributive trades, and hotel, boarding house, and shipping services.

WAGES

In the industries for which statistics are regularly compiled by the Department, the changes in rates of wages reported to have come into operation in May resulted in an increase estimated at £41,000 in the weekly full-time wages of 690,000 workpeople, and in a decrease of £2,000 in those of 81,000 workpeople.

The principal groups of workpeople whose wages were increased were coal miners in Yorkshire, Scotland, Northumberland, Nottinghamshire, Cannock Chase, and Cumberland; steel melters in various districts in Great Britain; tinplate workers in South Wales, Monmouthshire and Gloucestershire; workpeople employed by civil engineering contractors in England and Wales; and motor drivers and attendants employed in furniture removing and warehousing in England and Wales. The principal decreases affected coal miners in Derbyshire and Warwickshire; workpeople employed in Siemens steel manufacture in South-West Wales; and brush and broom makers in Great Britain.

The changes so far reported in the five completed months of 1938 are estimated to have resulted in a net increase of £284,000 a week in the full-time wages of nearly 2,400,000 workpeople and in a net decrease of £8,850 in those of 115,450 workpeople.

COST OF LIVING.

At 1st June the average level of retail prices of the commodities taken into account in the statistics compiled by the Ministry of Labour (including food, rent, clothing, fuel and light, and miscellaneous items) was approximately 55 per cent. above the level of July, 1914, as compared with 56 per cent. at 30th April, 1938, and 52 per cent. at 1st June, 1937. For food only the percentages were 38, 39 and 36, respectively.

TRADE DISPUTES.

The number of trade disputes involving stoppages of work reported to the Department as beginning in May was 74. In addition 26 disputes which began before May were still in progress at the beginning of that month. The number of workpeople involved in these 100 disputes, including workpeople thrown out of work at the establishments where the disputes occurred, was about 27,000, and the aggregate duration of the disputes in May is estimated at about 185,000 working days.

PERSONS REGISTERED AS UNEMPLOYED.

ANALYSIS BY AGE AND DURATION OF UNEMPLOYMENT, 28th FEBRUARY, 1938.

For the purpose of obtaining information as to the relation beween age and duration of unemployment, an analysis of unemployed persons on the registers of Employment Exchanges in Great Britain was made on 28th February, 1938. The analysis as to age continues the series of similar analyses published in previous issues of this GAZETTE (see, for example, page 8 of the January, 1938, issue). The analysis as to duration of unemployment was necessarily limited to applicants for unemployment benefit or unemployment allowances.

AGE ANALYSIS.

MEN AND WOMEN AGED 18 YEARS AND OVER.

The numbers and proportions of men and women registered as unemployed in Great Britain at 28th February, 1938, in various age-groups, with corresponding figures for 1st November, 1937, and 3rd May, 1937, are given in the Table below. In comparing the figures for 28th February, 1938, and 1st November, 1937, with those for the earlier date, it should be borne in mind that they have been compiled in accordance with the revised procedure for counting the unemployed, introduced in September, 1937.*

Sex and	Numb	ers Unemple	oyed.	Percentage of Total.			
Fel	28th February, 1938.	1st November, 1937.	3rd May, 1937.	28th February, 1938.	1st November, 1937.	3rd May, 1937.	
Men :-	ween 4th	red .tasy	No State	P. State Contract	DD A REY	90,90	
18-20	62,012	44,934	41,536	4.8	4.1	3.7	
21-24	152,171	123,825	121,210	11.7	11.2	10.9	
25-34	316,697	259,644	260,658	24.4	23.5	23.4	
35-44	264,061	224,829	227,987	20.4	20.3	20.5	
45-54	246,584	213,721	219,415	19.0	19.3	19.7	
55-59	128,249	120,851	125,273	9.9	10.9	11.2	
60-64 65 &	122,738	114,835	114,656	9.5	10.4	10.3	
over,	3,174	3,343	3,430	0.3	0.3	0.3	
Total	1,295,686	1,105,982	1,114,165	100.0	100.0	100.0	
Women :-	SO DAYS		4,00000	**************************************		2 Oblide	
18-20	49,528	29,860	24,676	12.8	11.4	11.1	
21-24	74,837	49,718	41,970	19.4	19.0	18.9	
25-34	112,757	72,357	61,776	29.3	27 - 7	27.8	
35-44	73.107	50,005	41,867	19.0	19.1	18.8	
45-54	47,506	35,685	30,954	12.3	13.6	13.9	
55-59	16,647	14,200	12,403	4.3	5.4	5.6	
60-64	10,991	9,589	8,575	2.9	3.7	3.8	
65 & over	95	132	141	0.0	0.1	0.1	
	THE RESERVE AND ADDRESS OF THE	COLUMN WEST AND	0.0000000000000000000000000000000000000			0 1	
Total	385,468	261,546	222,362	100.0	100.0	100.0	

There was an increase in the total number registered as unemployed at 28th February, 1938, as compared with both the earlier dates shown in the Table. The increase was more marked among women than among men. From May, 1935, when this series of age-analyses was begun, up to and including May, 1937, concurrently with a steady decline in the total numbers unemployed, the proportion of younger persons in the total unemployed tended to decrease, while the proportion of older persons tended to increase. In the figures for November, 1937, which were the first to be obtained after the for November, 1937, which were the first to be obtained after the recession in employment appeared last year, these tendencies were reversed, and for the first time since the analyses were started the proportion of the total unemployed included in the lower age-groups showed an increase, and the proportion in the higher age-groups a decrease. In February, 1938, the proportions in the lower age-groups again showed an increase, and those in the higher age-groups a decrease. At that date 40.9 per cent. of the unemployed men were under 35, as compared with 38.8 per cent. in November, 1937, and 38.0 per cent. in May, 1937. In the case of women, the corresponding percentage proportions were 61.5, 58.1 and 57.8 respectively.

About two-fifths of the men unemployed at 28th February, 1938, were under 35 years of age and rather less than two-fifths over 45 years; rather more than three-fifths of the women were under 35 and nearly one-fifth over 45.

and nearly one-fifth over 45.

and nearly one-fifth over 45.

The applicants for unemployment benefit or allowances at 28th February, 1938, numbered 1,243,503 men, of whom 995,312 were wholly unemployed, 181,666 were temporarily stopped, and 66,525 were unemployed casual workers, and 346,467 women, including 213,617 wholly unemployed, 130,852 temporarily stopped, and 1,998 unemployed casual workers. In addition, there were 52,183 men and 39,001 women on the registers who were not applying for benefit or allowances. The following Table shows for men and women in each of these four categories the proportions aged 18–34, 35–44 and 45 and over respectively:— 45 and over respectively:-

Lesga L. Vlevidoepson	Applicants f	Applicants for Benefit or Allowances.			
Sex and Age Group.	Wholly Unemployed.	Temporarily Stopped.	Unemployed Casual Workers.	Unemployed Non- claimants.	
Men :— 18-34 years 35-44 " 45 years and over	40·6	49·8	36·0	23·6	
	20·3	21·5	22·6	15·3	
	39·1	28·7	41·4	61·1	
Women:— 18-34 years 35-44 ,, 45 years and over	63·1	63·7	39·9	47·1	
	17·5	20·3	27·3	21·7	
	19·4	16·0	32·8	31·2	

^{*} See page 379 of the October, 1937, issue of this GAZETTE.

The Table shows that the men classified as non-claimants consist mainly of men over 45 years of age. On the other hand nearly 50 per cent. of the men classified as temporarily stopped were under 35

JUVENILES UNDER 18 YEARS OF AGE.

Particulars of the numbers of unemployed juveniles under 18 years of age were not obtained for the above dates. The following Table, however, gives, for another date in each of the same months, the age-distribution of unemployed juveniles on the registers in Great Britain .__

EZIT.	14th February,	15th November,	24th May,
	1938.	1937.	1937.
Boys:—			
16 and 17 years	32,157	24,201	22,610
Under 16 years	17,084	13,075	13,810
Total	49,241	37,276	36,420
Girls:— 16 and 17 years Under 16 years	36,113	25,512	19,199
	25,235	18,059	19,129
Total	61,348	43,571	38,328

ANALYSIS BY AGE AND DURATION OF UNEMPLOYMENT.

Each month in this GAZETTE (see for example page 225 of this issue) Each month in this GAZETTE (see for example page 225 of this issue) an analysis is given according to the last spell of registered unemployment within certain broad age-groups in the case of applicants for unemployment insurance benefit or unemployment assistance allowances.* In the returns for 28th February, 1938, the figures for duration of unemployment have been analysed by age in greater detail. Figures for seven age-groups in Great Britain as a whole and for three age-groups in each of the nine Employment Exchange Administrative Divisions, are given on pages 232 to 234. In considering the figures, it is necessary to bear in mind that of the persons who had been on the register for extended periods, a proportion, which will increase as the period on the register increases, will tion, which will increase as the period on the register increases, will have had one or more short spells of employment, lasting not more than three days each, during such periods.

It should also be mentioned that for persons who first became entitled

to apply for unemployment assistance allowances on the second appointed day (viz., 1st April, 1937), it was not possible to ascertain ccurately the duration of the spell of unemployment then current a cases where that spell had lasted more than a year. It is probable that in the figures given the numbers who are shown as having been unemployed for 2 years but less than 3 years may be slightly overstated, while the figures for those shown as unemployed for 3 years or more may be slightly understated.

MEN AGED 18-64.

Of the total of 1,243,503 men aged 18-64 applying for benefit or allowances at 28th February, 1938, 703,477, or 56.6 per cent., had been unemployed for less than 3 months, 284,126, or 22.9 per cent. for 3 but less than 12 months, and 255,900, or 20.5 per cent., for 12 months or more. The following Table shows the proportions in three broad age groups:—

Period of continuous registered unemployment.	Number	moni I	Percentage	Proportions	portions.	
	of Applicants.	aged 18-24.	aged 25–44.	aged 45–64.	Total.	
Under 3 months 3 months but less than	703,477	21.0	48.2	30-8	100.0	
12 months 12 months or more	284,126 255,900	16.6	45·1 38·3	38·3 55·8	100.0	

Men aged 45-64 accounted for nearly 56 per cent, of the total number who had been unemployed for a year or more. The proportion in this age group increases as the period on the register lengthens: it included nearly 60 per cent, of the men who had been unemployed for 2 years or more, and nearly 70 per cent. of those unemployed for

The incidence of prolonged unemployment among men in the higher age-groups is further illustrated in the following Table which shows for men in the same age groups the proportions who had been unemployed for different periods :-

1000 36	Total	Percen	ge di		
Age- group.	Number in age group.	less than 3 months.	3 but less than 12 months.	12 months or more.	Total.
18-24 25-44 45-64	209,549 565,093 468,861	70·3 60·0 46·3	22·5 22·7 23·2	7·2 17·3 30·5	100·0 100·0 100·0

Thus, over 30 per cent. of the men aged 45-64 had been unemployed for 12 months or more, as compared with only 7.2 per cent. among men aged 18-24. On the other hand, over 70 per cent. of the men in the latter age group had been unemployed for less than 3 months as compared with 46.3 per cent. among men aged 45-64. There is little difference between the age groups mentioned in the Table in the percentage unemployed for 3 months but less than 12 months.

The problem of long-term unemployment is clearly related closely to advancing age. At the same time, it is necessarily most marked in the areas which have had high rates of unemployment over an extended period.

June, 1938.

THE MINISTRY OF LABOUR GAZETTE.

Nearly three-quarters of all the men applicants at 28th February, 1938, who had been continuously on the register for a year or more, were in the North Western, Northern, Scotland and Wales Divisions. These four Divisions included slightly more than half of all the men These four Divisions included slightly more than half of all the men applicants at that date. The proportions unemployed for a year or more were 35.5 per cent. in the Northern Division, 29.7 per cent. in Scotland and 30.7 per cent. in Wales, as compared with 20.5 per cent. in Great Britain as a whole. In London and the South of England only 6.6 per cent. of all the men applicants had been unemployed for a year or more. In this area comparatively small proportions of the men applicants who were aged 45-64 had been unemployed for a year or more, but in the Northern, Scotland and Wales Divisions the proportions varied from over two-fifths to nearly a half. In every Division, except Scotland, those who had been unemployed for a year or more consisted mainly of men over 45 years of age. 45 years of age.

WOMEN AGED 18-64.

The proportion of women applicants for benefit or allowances who, at 28th February, 1938, had been on the register for short periods was much higher, and the proportion for long periods much lower, than in the case of men. Over 75 per cent. of the women had been continuously on the register for less than 3 months, 19 per cent. for 3 months but less than 12 months, and less than 6 per cent. for 12 months or more. Nearly one-half of the women who had been continuously on the register for a year or more had been unemployed for less than two years, and only one-eighth had been unemployed for 5 years or more. In the case of men, the corresponding proportions were one-third and over one-fifth respectively.

more. In the case of men, the corresponding proportions were one-third and over one-fifth respectively.

For women, as for men, the highest proportions with short spells of unemployment occurred in the younger age groups, and the highest proportions with long spells at the later ages. Of the total number who had been unemployed for less than 3 months, 36·2 per cent. were aged 18-24, 48·9 per cent. aged 25-44, and 14·9 per cent. aged 45-64. Among those unemployed for a year or more the corresponding proportions were 12·6, 38·1 and 49·3 respectively. Of all women aged 18-24 years, 81·6 per cent. had been unemployed for less than 3 months, 16·3 per cent. for 3 but less than 12 months, and 2·1 per cent. for 12 months or more; for women aged 25-44 the percentage proportions were 76·2, 19·4 and 4·4, and for those aged 45-64 years 61·8, 23·2 and 15·0, respectively.

Relatively low proportions of women applicants unemployed for less than 3 months were shown in Scotland (58·3 per cent.), Wales (65·7 per cent.) and the Northern Division (66·4 per cent.). Scotland with 12·9 per cent. showed the highest proportion unemployed for a year or more; proportions ranging from 7·2 per cent. to 7·9 per cent. occurred in Wales and in the North Western and Northern Divisions. In these four Divisions high proportions of the older

cent. occurred in Wales and in the North Western and Northern Divisions. In these four Divisions high proportions of the older women had been unemployed for a year or more. The North Western Division and Scotland, which together accounted for 43.9 per cent. of all women applicants at 28th February, 1938, included 71.7 per cent. of those who had been unemployed for a year or more.

TRADE BOARDS ACTS: APPLICATION TO BAKING TRADE.

The Minister of Labour has made a Special Order applying the Trade Boards Acts, 1909 and 1918, to the baking trade. The text of the Order is reproduced on page 246 below.

THE KING'S NATIONAL ROLL.

The King's Roll National Council held a meeting at the House of Commons last month under the Chairmanship of the President of the Council, Sir Roger Keyes, M.P., to consider the present position of the King's Roll Scheme. The purpose of the Scheme is to encourage the employment of ex-Service men who were disabled in the Great War and to see that they are distributed equitably among the various industries. Employers who undertake to employ an agreed percentage of disabled ex-Service men—normally not less than 5 per cent. of the total staff employed—are enrolled and are given a certificate.

The Council noted that 24,065 employers were enrolled on the King's National Roll at the beginning of April and that 316,776 disabled ex-Service men were employed by members of the Roll. The number of disabled ex-Service men registered at Employment Exchanges as unemployed at the beginning of April was 31,333.

The Council gave further consideration to a suggestion which had been considered at the previous meeting that the scope of the King's Roll Scheme should be extended to include men of His Majesty's Forces who have been disabled on active service since THE King's Roll National Council held a meeting at the House of

King's Roll Scheme should be extended to include men of His Majesty's Forces who have been disabled on active service since 11th November, 1918. The Council were fully sympathetic to the claims of these men, but felt that it might cause confusion if they were admitted to the King's Roll Scheme, which was related entirely to men disabled in the Great War. It was accordingly decided not to adopt the suggestion, more particularly as it was understood that Regimental Associations and similar organisations were assisting men invalided from the Services since the War.

men invalided from the Services since the War.

The Council expressed their appreciation of the support given to the Scheme for so many years, and employers wer easked to make an effort to employ more disabled ex-Service men. An appeal was addressed to employers who are not yet members of the King's Roll to make enquiries at their nearest Employment Exchanges where particulars may be obtained of disabled ex-Service men who are anxious for employment.

STRIKES AND LOCK-OUTS IN 1937: STATISTICAL REVIEW.

In the issue of this GAZETTE for January, 1938 (pages 5 and 6), some preliminary statistics were given of industrial disputes, involving stoppages of work, which occurred in Great Britain and Northern Ireland in 1937. More detailed statistics regarding these disputes, revised in accordance with the latest information received, are now available and are given below.* available and are given below.*

available and are given below.*

The number of disputes involving stoppages of work, reported to the Department as having begun in 1937 in Great Britain and Northern Ireland, was 1,129, as compared with 818 in 1936. In these disputes about 388,000 workpeople were directly involved (i.e., on strike or locked out), and about 209,000 indirectly involved (i.e., thrown out of work at the establishments where the disputes occurred, but not themselves parties to the disputes). In addition, about 13,000 workpeople were involved, directly or indirectly, in 12 disputes which began in 1936 and were still in progress at the beginning of 1937. The total number of workpeople involved, either directly or indirectly, in all disputes in progress in 1937 was thus about 610,000†, as compared with 322,000† in the previous year. The aggregate time lost in 1937 by these workpeople owing to the disputes was 3,413,000 working days, as compared with 1,829,000 working days in 1936.

The number of disputes recorded as beginning in 1937 was the

The number of disputes recorded as beginning in 1937 was the The number of disputes recorded as beginning in 1937 was the largest recorded for any year since 1920. There were very few disputes, however, of outstanding importance, and the aggregate time lost through the above disputes was considerably less than in several of the years since 1920. About two-fifths of the disputes occurred in the coal mining industry, affecting for the most part single

The following Table summarises by industries the number of disputes reported as beginning in 1937 and 1936 in Great Britain and Northern Ireland, and the number of workpeople involved in, and the aggregate duration of, all disputes in progress in each year:—

200,58		1937.			1936.	
Industry group.	No. of disputes beginning in 1937.	Number of work- people involved in all dis- putes in progress.	Aggregate duration in working days of all disputes in progress.	No. of disputes beginning in 1936.	Number of work- people involved in all dis- putes in progress.	Aggregate duration in work- ing days of all dis- putes in progress.
Fishing and Agri-			1 120		NEW POSTON	
culture Coal Mining	457	1,700 392,500†	19,000	270	2,500 181,800†	20,000 852,000
Other Mining and Quarrying Brick, Pottery,	13	1,000	5,000	20	4,000	117,000
Glass, Chemi- cal, etc	37	2,500	19,000	32	2,600	18,000
Engineering and Shipbuilding	123	91,400	693,000	86	29,900	114,000
Iron and Steel and other Metal	97	16,700 5,600	85,000 24,000	62	17,500 6,300	92,000
Other Textile Clothing	54	17,600	132,000	49 27	7,100	50,000 155,000
Food, Drink and Tobacco	18	2,000	6,000	8	4,200	13,000
Woodworking, Furniture, etc.	60	2,900	31,000	41	5,800	98,000
Paper, Printing, etc. Building, Public	10	1,400	7,000	8	1,900	27,000
Works Con- tracting, etc Transport Commerce, Dis-	98 50	7,800 52,600	39,000 748,000	77 66	7,900 26,000	44,000 86,000
tribution and Finance	12	1,000	10,000	9	8,800	69,000
All other Indus- tries	31	3,500	27,000	28	3,800	27,000
Total	1,129	610,200†	3,413,000	818	322,400†	1,829,000

Of the total number of workpeople shown as involved in all disputes, approximately 211,500 in 1937, and 77,200 in 1936 were indirectly

PRINCIPAL DISPUTES IN 1937.

Disputes involving youths in the coal mining and the engineering and shipbuilding industries accounted for several stoppages of major importance in these industries in 1937. Disputes involving omnibus workers were also somewhat prominent during the year

The largest dispute involving youths at coal mines was that which occurred during July in Yorkshire, following a claim for increased wages; about 95,000 workpeople were involved, directly or indirectly, in a total loss of over 400,000 working days, before work was resumed with higher coals of the coals. in a total loss of over 400,000 working days, before work was resident with higher scales of pay. About 10,000 apprentices in the engineering and shipbuilding industry in the Clydeside area were involved in a strike for higher wages which lasted from 27th March to 3rd May; some 30,000 other workers in these industries in the same area stopped work for one day in sympathy with the apprentices, who eventually

* Disputes involving less than ten workpeople, and those which lasted less than one day, are omitted from the statistics, except when the aggregate duration (i.e., number of workpeople multiplied by number of working days, allowing for workpeople replaced by others, etc.) exceeded 100 days.

† Workpeople are counted in the totals for each year as many times as they were involved in a dispute during the year. The resulting duplication during each of the above years was generally slight, except in the coal mining industry, in which the net number of workpeople involved was approximately 211,000 in 1937 and 123,000 in 1935. The net number of workpeople involved in all industries was approximately 418,000 in 1937, and 254,000 in 1936.

^{*} Statistics based on the length of unemployment are not available in respect of persons not applying for benefit or allowances.

resumed work on the terms existing prior to the strike. Engineering apprentices were also involved in stoppages which occurred during the year in various districts in Yorkshire, Lancashire, and Cheshire, in London, and, among other towns, at Leeds, Coventry and Edinburgh. The principal disputes involving omnibus workers occurred in London, where over 24,000 drivers and conductors lost about 565,000 working days in May, on a claim for a 7½ hour day; and in Scotland, where a dispute in March concerning wages, etc., resulted

in a loss of 75,000 days for nearly 9,000 employees.

Among the other disputes there were five involving 5,000 or more workpeople and four which involved a loss of 50,000 or more working

days.

Following is a list of principal disputes which began in 1937:—

BEN LOSSE. In Cheen discounted	Ill defer Department	DOT F	S. Bard a
Industry and locality.	Dates of beginning and end of stoppage.	Approximate number of work-people involved.	Aggregate duration of disputes in working days.
Proures .	regreg or state gree	DESCRIPTION OF THE PARTY OF THE	tel tremon
FISHING: Third hands, deck hands, firemen, cooks, etc., with porters and other ancillary shore workers—North Shields	4 Jan.—22 Jan.	750	13,000
COAL MINING:	TOO DIEL BEING		TO MENT OF STREET
Colliery workpeople— Glasgow (near)* Easington, Co. Durham* Yorkshire Barnsley (near)* Rotherham (near)* Glamorganshire	10 Feb.—6 Mar. 11 June—19 June 12July†—31 July† 26 July—28 Aug. 4 Aug.—14 Aug. 27 Sept. (one day)	750 2,622 95,000 1,613 2,600 5,400	15,500 19,000 415,000 33,000 17,000 5,400
Wrexham	30 Sept.—12 Oct.	4,000	19,000
Glasgow (near)* Risca, Monmouthshire*	30 Sept.—12 Oct. 12 Oct.—4 Dec. 3 Nov.—10 Dec.	800	29,000 25,000
Lanarkshire	30 Nov. (one day)	24,500	24,500
ENGINEERING AND SHIP- BUILDING :-	to endreum add by	AS DEVISOR	T boltron to
Workpeople employed in motor-car and aeroplane engine manufacture—	ratagails ba , io ac	7.500	62 500
Derby* Workpeople employed in air-	18 Feb.—10 Mar.	3,582	62,500
craft manufacture—Hayes, Middlesex*	4 Mar.—9 Mar.	1,194	5,000
Engineering and shipbuilding apprentices—Clydeside Engineers, etc., employed in armaments manufacture	27 Mar.—3 May	10,000	240,000
-Glasgow*	30 Mar.—19 May	2,000	86,000
Rivet heaters, etc.—Greenock and Port Glasgow Workpeople employed in the engineering and shipbulld-	13/14 Apl.—25 May	860	30,000
ing industries—Clydeside Apprentice engineers—Edin-	16 Apl. (one day)	30,000	25,000
Apprentice engineers, etc.— Various districts in	26 Apl.—4 May	700	5,500
Lancashire, Cheshire and Yorkshire	6 Sept.—25 Sept.	14,000	100,000
Apprentice engineers, boys and youths—Coventry	27 Sept.—15 Oct. 12 Oct.—15 Oct.	3,000	28,000
Apprentice engineers, boys	78 100 21 100	4,058	17,500
Apprentice engineers, boys and youths—Leeds	16/28 Oct.—27 Oct. and 1 Nov. 19 Oct.—30 Oct.	1,930 2,000	13,000
OTHER METAL INDUSTRIES :-	19 000.—30 000.	2,000	13,000
Workpeople employed in gas meter manufacture—Man- chester (near)*	26 Feb. and 1 Mar.	420	9,000
Workpeople employed in	—23 Mar.	plister	
motor body manufacture— Oxford (near)* Workpeople employed in the gold, silver and allied	20 Apl.—24 Apl.	2,913	7,500
trades—London Cold roll operatives, etc.,	1/3 May—28 May	350	8,000
employed in tinplate man- ufacture—Swansea*	29 Nov.—18 Dec.	992	15,000
TEXTILE :- Countermen, menders etc	CITAL CARLES NO.	177.74	
Countermen, menders, etc., employed in hosiery manu- facture—Hinckley Workpeople employed in the	26 Apl.—4 May	6,500	44,000
artificial silk industry— Coventry*	30 Sept.—9 Oct.	6,000	50,000
CLOTHING MANUFACTURE: Waterproof garment workers —Manchester and Salford	10 May—4 June	3,000	51,000
TRANSPORT :-	tuning and and	i pulling	
Omnibus workers— Scotland—Various districts	9 Mar.—19 Mar.	8,850	75,000
West Kent and East Sussex	withing antideser's	torrails two	on all odde
Essex and East and South Midland Counties—	14/15 Apl.—7/8May	1,840	37;500
Eastern Counties—	19/22 Apl.—10 May	833	14,000
Various districts§ London	24/26 Apl.—10 May 1 May—26 May	24,327	13,000 565,000
Norwich and Cromer	16 May—27 May	560	6,000
Dock labourers—Hull	28 June—29 June	6,500	8,500
RUBBER INDUSTRY :-	loss than been wor	plyloget &	
Workpeople employed in rubber hose, belting, etc., manufacture—Salford*	23 June—5 July	770	8,500
The state of the s		The State of Party	

^{*} Disputes thus indicated involved only the mines or works of a single firm.
† The dates of stoppages varied at different collieries, the majority of
workpeople involved being idle for less than a week.
‡ Including Grays, Chelmsford, Luton, Bedford, Hitchin and Aylesbury.
§ Including Norwich, Cambridge, Newmarket and Cromer.

In the Table below the disputes of 1937 are analysed from three different aspects of magnitude, viz., numbers of workpeople involved, duration in weeks, and aggregate duration in working days. It should be observed that the figures in this Table relate only to disputes beginning in 1937, and take account of time lost in 1938 through such of these disputes as continued beyond the end of the year; they therefore differ from the figures given in the first Table in this article on page 213. The total number of workpeople involved in these disputes beginning in 1937 was about 597,000, while the aggregate duration of the disputes, including time lost in 1938, was about 3,136,000 working days.

Limite.	Number of disputes beginning in 1937.	Total number of workpeople involved directly and indirectly.	Aggregat duration in workin days.
Disputes classified by Total	ıl Numbers di	rectly and indir	ectly invol
Under 100 workpeople	500	20,700	148,000
100 and under 250	208	32,200	153,000
250 ,, 500	178	63,800	177,000
500 ,, 1,000	147	99,000	439,000
1,000 ,, 2,500	70	101,800	389,000
2,500 ,, 5,000	15	48,400	278,000
5,000 ,, 10,000	5	33,200	183,000
10,000 and upwards	the Verseix w	197,800	1,369,000
Disputes class	ssified by Dure	ation in Weeks.	telect and a years, a
Under 1 week	818	348,600	566,000
l and under 2 weeks	163	69,300	483,000
2	85	157,100	1,435,000
4	32	14,900	363,000
6 " 10 "	22	6,200	232,000
10 20		600	30,000
20 weeks and upwards	8	200	27,000
Disputes classified by	Aggregate Dus	ration in Workin	g Days.
	687	82,500	129,000
Under 500 days			
Under 500 days 500 and under 1,000 days	177		122,000
500 and under 1,000 days		64,800	122,000 398,000
500 and under 1,000 days 1,000 , 5,000 , 5,000 ,, 25,000 ,,	177	64,800 130,200 107,300	398,000 565,000
500 and under 1,000 days 1,000 , 5,000 ,, 5,000 ,, 25,000 ,, 25,000 ,, 50,000	177 193 54 9	64,800 130,200 107,300 45,400	398,000 565,000 278,000
500 and under 1,000 days 1,000 , 5,000 , 5,000 , 25,000 ,	177 193 54	64,800 130,200 107,300	398,000 565,000

of the 1,129 recorded disputes, 708 (or nearly 63 per cent.) involved less than 250 workpeople in each case, and in only 11 cases was the number 5,000 or more. There were, moreover, 818 disputes (over 72 per cent. of the total) which lasted for less than one week, while only 63 disputes (less than 6 per cent. of the total) were protracted to 4 weeks or over.

As regards the aggregate duration of disputes (i.e., number of workpeople multiplied by the number of working days), it will be seen that 9 disputes (involving about 167,000 workpeople) accounted for nearly 1,650,000 working days, or over one-half of the total time lost through disputes beginning in 1937.

The numbers and proportions of disputes in 1937, and of work-people directly involved therein, arising from the principal classes of causes, are given below. In some cases disputes originate from more than one cause, e.g., a claim for an advance in wages may be accompanied by a claim for a reduction in working hours. For the purpose of the statistics such disputes are classified according to what appears to be the principal cause of the stoppage.

on to troplest will be quien made in noticed impermy off robins of months at Fernalty with a mage	disp	mber of outes ng in 1937.	Number of workpeople directly involved.	
Principal causes.	Total.	Per- cent- age.	Total.	Per- cent- age.
Wage increase questions Wage decrease questions Other wage questions	323 19 246	28·6 1·7 21·8	129,700 2,600 47,900	33·4 0·7 12·3
All wage questions Hours of labour Employment of particular classes or	588	52·1 3·8	180,200 40,300	46.4
persons Other working arrangements, rules and discipline Trade unionism Sympathetic action Other questions	265 100 110 15 8	8·9 9·7 1·3 0·7	54,100 23,300 21,800 64,300 4,200	13·9 6·0 5·6 16·6 1·1
Total	1,129	100.0	388,200	100-0

Wage questions, as a whole, accounted for over one-half of the disputes beginning in 1937, and for nearly one-half of the workpeople directly involved in such disputes.

Nearly one-quarter of the disputes arose out of the employment of particular classes or persons. One-sixth of the workpeople directly involved ceased work in sympathy with workpeople at other establishments, i.e., not as a result of a direct grievance of their own.*

* The one-day stoppages of coal miners in Lanarkshire and of Clydeside engineers and shipbuilders mainly account for the number involved in sympathetic action.

RESULTS.

June, 1938.

The number and proportion of disputes beginning in 1937, and of workpeople directly involved therein, the results of which were of workpeople directly involved therein, the results of which were (a) in favour of the workpeople, (b) in favour of the employers, and (c) of the nature of a compromise, were as under. Disputes classified as in favour of workpeople or in favour of employers, for the purpose of this and the following Table, are those in which the workpeople or employers, respectively, were completely successful, or practically so, in attaining or resisting the objects to which the stoppage of work was due. Disputes in which the workpeople, or employers, were partly, but not wholly, successful, are included under "compromise."

		mber putes.	Number of workpeople directly involved.		
Results.	Total.	Per- centage.	Total.	Per- centage.	
In favour of workpeople In favour of employers A compromise	252 546 331	22·3 48·4 29·3	42,700 246,900 98,600	11·0 63·6 25·4	
Total	1,129	100.0	388,200	100.0	

Disputes which ended in favour of the employers accounted for nearly one-half of the number of disputes and for nearly two-thirds of the number of workpeople directly involved. These proportions were somewhat higher than in most previous years. As usual, a substantial proportion of the disputes (about 30 per cent.) ended in

Combined statistics of the causes and results of disputes beginning in 1937 are given below:-

directly i	Number of workpeople directly involved in disputes beginning in 1937, the results of which were			
In favour of work- people.	In favour of em- ployers.	A compromise.	Total.	
5,000 600 8,200	63,500 300 26,700	61,200 1,700 13,000	129,700 2,600 47,900	
13,800 3,700	90,500 35,500	75,900 1,100	180,200 40,300	
8,100	33,000	13,000	54,100	
3,500 12,200 700	15,100 7,300 62,000	4,700 2,300 1,600	23,300 21,800 64,300	
700	3,500		388,200	
	13,800 3,700 8,100 3,500 12,200	directly involved in beginning in 1937, the beginning in 1937, the of which we in favour of work-people. 5,000	directly involved in disputes beginning in 1937, the results of which were in 1937, the results of which were in favour of work-people. In favour of employers. Promise. 5,000	

METHODS OF SETTLEMENT.

The principal methods by which disputes beginning in 1937 were settled are shown in the Table below:—

Methods of settlement.	Number o beginning	f disputes g in 1937.	Number of work- people directly involved.		
t color in colorine inter-	Total.	Per- centage.	Total.	Per- centage.	
By direct negotiation between the parties or their representatives	665 57 9	58·9 5·1 0·8	179,900 33,000 2,700	46·3 8·5 0·7	
ployers' terms, without negotiation By replacement of workpeople By closing of works Otherwise	346 36 8 8	30·6 3·2 0·7 0·7	170,700 1,300 400 200	44·0 0·3 0·1 0·1	
Total	1,129	100.0	388,200	100.0	

The most frequent method of settlement of disputes in 1937, as in previous years, was direct negotiation between the parties or their representatives, nearly three-fifths of all the disputes being thus settled. Disputes in which work was resumed on the employers' terms, without negotiation, accounted for 30 per cent. of the number of disputes, but they involved almost as many workpeople as were involved in disputes that were settled by direct negotiation.

STATISTICS OF DISPUTES IN PREVIOUS YEARS.

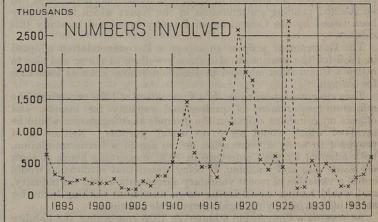
The following Table shows the total number of disputes involving stoppages of work reported to the Department as beginning in each of the years 1919-1937, together with the approximate number of workpeople involved in these disputes, and the aggregate number of working days lost in all disputes in progress during the year (irrespective of the date of beginning) at the establishments where the disputes occurred. It should be observed that in this Table the particulars of numbers involved relate to persons involved in disputes beginning in each year, whilst in the first Table in this article (page 213) they relate to the total numbers involved in all disputes in progress, including those beginning earlier which were still unsettled at the beginning of the year:

Year.	Number of disputes beginning in		ber of workpe in disputes be year.*		Aggregate dura- tion in working days of all dis- putes in progress
	year.	Directly.	Indirectly.	Total.	during year (to nearest 10,000).
1919	1,352	2,401,000	190,000	2,591,000	34,970,000
1920	1,607	1,779,000	153,000	1,932,000	26,570,000
1921	763 576	1,770,000 512,000	31,000 40,000	1,801,000 552,000	85,870,000 19,850,000
1923	628	343,000	62,000	405,000	10,670,000
1924	710	558,000	55,000	613,000	8,420,000
1925	603	401,000	40,000	441,000	7,950,000
1926	323	2,724,000	10,000	2,734,000	162,230,000
1927	308 302	90,000	18,000 44,000	108,000	1,170,000 1,390,000
1929	431	493,000	40,000	533,000	8,290,000
1930	422	286,000	21,000	307,000	4,400,000
1931	420	424,000	66,000	490,000	6,980,000
1932	389	337,000	42,000	379.000	6,490,000
1933	357 471	114,000	22,000	136,000	1,070,000
1935	553	109,000	25,000 41,000	134,000 271,000	960,000 1,960,000
1936	818	241,000	75,000	316,000	1,830,000
1937	1,129	388,000	209,000	597,000	3,410,000

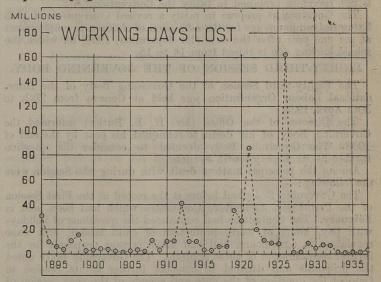
The high totals for 1926 were due to the prolonged general stoppage in the coal-mining industry and to the "general strike" which occurred in that year, and those for 1920 and 1921 were also due in great part to general coal-mining stoppages. Disputes of exceptional magnitude in several important industries largely accounted for the high totals of 1919. Since 1926 some of the largest disputes have been in the cotton industry, in 1929, 1931 and 1932. The coalmining industry also contributed largely to the total for 1931; while in 1930 the wool textile industry was chiefly concerned. There have been no stoppages of corresponding magnitude since 1932, though the number of disputes has increased progressively each year since 1933, and in 1937 was over three times the number in 1933.

The numbers of workpeople involved in disputes in Great Britain and Northern Ireland during 1893-1937, and the numbers of working days lost in such disputes, are shown graphically below. The figures on which the diagrams are based are those shown in the preceding Table, and similar figures for earlier years, which are given in the 22nd Abstract of Labour Statistics.

In the first diagram the position of the crosses, in relation to the scale in the margin, indicates the total number of workpeople involved in disputes beginning in each year since 1893:—



In the following diagram the position of the dots enclosed in the circles indicates the aggregate duration in working days of all disputes in progress in each year :-



The dotted lines in both these diagrams are inserted only in order to assist the eye by connecting successive crosses or circles.

* For the purpose of these totals, workpeople are counted in the total for each year as many times as they were involved in a dispute during that year. The resulting duplication, which is generally inconsiderable in relation to the year's totals, is mainly confined to the coal mining industry, with the addition in 1926 of all other industries involved in the "general strike." In the coal mining group duplication was largest in the years 1919-21, amounting to 150,000 in 1919, 300,000 in 1920, and 100,000 in 1921, which numbers should accordingly be deducted from the above totals to arrive at the net numbers of workpeople (i.e., number of separate individuals) involved in these years. Since 1926 the more considerable duplications in the totals for all industries have been as follows: 1931, 57,000; 1932, 70,000; 1935, 59,000; 1936, 66,000; 1937, 181,000.

INTERNATIONAL LABOUR ORGANISATION.

PROPOSED ACTION BY H.M. GOVERNMENT REGARDING CERTAIN CONVENTIONS AND RECOMMENDATIONS.

A Command Paper has been published* setting forth the proposed action by H.M. Government regarding certain Conventions and Recommendations adopted by the International Labour Conference.†

It is stated with regard to a Convention concerning the marking of the weight on heavy packages transported by vessels, adopted by the Conference in 1929, that, while the Government sympathises

with the objects of this Convention, no action is proposed pending an investigation by the International Labour Office into certain technical difficulties of interpretation.

A report is to be submitted to the International Labour Office in accordance with the terms of a Recommendation concerning unemployment among young persons, adopted by the Conference in 1935.

The Government are prepared to ratify simultaneously with the other six principal coal producing countries named therein (Belgium, Czechoslovakia, France, Germany, Netherlands, and Poland) a Convention of 1931, as revised by the Conference in

1935, limiting hours of work in coal mines.

The Government, for reasons already given, do not propose to ratify the Forty Hour Week Convention adopted by the Conference in 1935. It is pointed out that members which ratify this Convention in 1935. It is pointed out that members which ratify this Convention declare their approval of the principle of a forty hour week applied in such a manner that the standard of living is not reduced in consequence and undertake to apply this principle to classes of employment in accordance with any subsequent Conventions they may ratify. Similarly, the Government do not propose to ratify Conventions concerning the reduction of hours of work in glass-bottle works, and on public works, adopted in 1935 and 1936 respectively.

The Government propose to ratify, when a few points of detail have been settled, a Convention adopted in 1936 concerning the regulation of certain special systems of recruiting workers, appending a declaration regarding its application to the non-self-governing dependencies. It is also proposed to accept a Recommendation

dependencies. It is also proposed to accept a Recommendation concerning the progressive elimination of recruiting, with certain

reservations in regard to African dependencies.

As regards a Convention and Recommendation concerning annual holidays with pay, and a further Convention concerning holidays with pay for seamen, all adopted in 1936, it is stated that no decision can be reached pending consideration of the report which has recently been issued by the Committee of Enquiry appointed to study this

The Government propose to accept a Recommendation adopted in 1936 for the promotion of seamen's welfare in ports, and also to ratify a Convention adopted in 1936 concerning sickness insurance

They do not propose to ratify a Convention of 1936 concerning the minimum requirement of professional capacity for masters and officers on merchant ships, on the grounds that legislation would be involved which would serve no useful purpose. Neither is it proposed to ratify a Convention nor to accept a Recommendation, both adopted by the Conference in 1936, concerning hours of work on board ship and manning, it being stated that ratification would entail a variation of recent voluntary agreements within the industry,

and would further entail laying down maximum working hours for ships' officers occupying highly responsible positions.

As regards a Convention adopted in 1936 concerning the liability of the shipowner in case of sickness, injury or death of seamen, it is stated that, in the Government's opinion, the system already in force in this country is more advantageous to seamen, and that it is not therefore numerical to retificate the Government and that it

is not therefore proposed to ratify the Convention.

The Government propose to ratify a revised Convention of 1936 fixing the minimum age for the admission of children to employment at sea one year after the date (1st September, 1939) on which the school leaving age is raised from 14 to 15.

EIGHTY-THIRD SESSION OF THE GOVERNING BODY.

The Eighty-third Session of the Governing Body of the International Labour Organization was held at Geneva from 28th to 30th April, 1938.

The Director of the Office (Mr. H. B. Butler) informed the Governing Body of his desire to relinquish his post by the end of 1938. The Governing Body decided to consider the question further at its Eighty-fourth Session.

Among the principal matters dealt with during the Session were

the following :-The Governing Body had before it the record of the First Se The Governing Body had before it the record of the First Session of the Permanent Agriculture Committee which had been held in February. The Committee had considered the questions of holidays with pay, hours of work, protection of child labour, and wage regulation in agriculture, and had made certain proposals for the further consideration of these subjects. The Governing Body noted the proposals and decided to consider further at its Session in October the question of the date and agenda of the next Session of the Committee

* Cmd. 5745. H.M. Stationery Office; price 1d. net (1½d. post free).
† The text of the Conventions and Recommendations referred to have been published by H.M. Stationery Office as follows:—Twelfth Session (1929): Cmd. 3441 (price 1s. net, 1s. 1d. post free); Nineteenth Session (1935): Cmd. 5033 (price 1s. 3d, net, 1s. 4d. post free); Twentieth Session (1936): Cmd. 5305 (price 1s. net, 1s. 1d. post free); Twenty-First (Maritime) Session (1936): Cmd. 5392 (price 1s. 6d. net, 1s. 8d. post free); Twenty-Second (Maritime) Session (1936): Cmd. 5393 (price 3d. net, 3½d. post free). Accounts of the proceedings at the above Sessions were given in the following issues of this GAZETTE: Twelfth, July 1929 (page 241); Nineteenth, July, 1935 (pages 255-6); Twentieth, July, 1936 (page 243); Twenty-First and Twenty-Second, November, 1936 (page 399),

‡ See Cmd. 5113 (H.M. Statlonery Office, price 3d, net, 3½d. post free), reviewed in this GAZETTE for March, 1936 (page 87).

There was also before the Governing Body the record of the Technical Conference on Migration for Settlement which had been held from 28th February to 7th March at Geneva. The most important of the resolutions adopted by the Conference was one which proposed the establishment of a Permanent International Committee on Migration for Settlement. The Governing Body decided to authorise the Director to enter into preliminary negotiations with the Secretariat of the League of Nations as to the formation of the proposed Committee.

June, 1938.

formation of the proposed Committee.

The Governing Body decided to convene a Preparatory Technical Conference on Labour Inspection in the week preceding the opening of the 1939 Session of the International Labour Conference. The

Preparatory Conference would consider the following question:—

"The general principles for the organization of systems of inspection carried out in industrial undertakings (including mining and transport undertakings) and commercial undertakings in order to secure the enforcement of legal provisions relating to the conditions of work and the protection of the workers while engaged in their work." PREPARATORY TECHNICAL MEETING ON THE COAL MINING INDUSTRY.

A technical tripartite meeting on the coalmining industry convened by the Governing Body of the International Labour Office was held at Geneva from 2nd to 10th May. The number of countries represented was ten, and one further country sent an observer to the meeting. The delegates representing the United Kingdom were Mr. H. W. Cole, C.B., C.B.E., the Deputy Under Secretary for Mines, Mr. W. A. Lee, C.B.E., Director of the Mining Association of Great Britain, and Mr. W. Lawther, Vice President of the Mineworkers Federation of Great Britain and member of the Trades Union Congress General Council. The meeting appointed as its Union Congress General Council. The meeting appointed as its Chairman, Mr. G. Raven, the Belgian Government delegate.

The proceedings began with a full general discussion during which the economic and social factors which might have an effect ion during on hours of work in the coal-mining industry were considered. When the general discussion was concluded detailed consideration was given to a series of points on which it was proposed that the Office should in due course consult State Members. This task was successfully accomplished and the meeting concluded by adopting a resolution in which it was noted that, as a result of the meeting, the Office had all the information and oninious persessary for destrict a resolution in which it was noted that, as a result of the meeting, the Office had all the information and opinions necessary for drafting a questionnaire with a view to the consultation of governments on the reduction of hours of work in coal mines. The resolution went on to express the opinion that the International Labour Conference in June, 1938 should not consider the question of hours of work in coal mines as part of the question of the generalisation of the reduction of hours of work, but as an alternative should place the question of the reduction of hours of work in coal mines on the question of the reduction of hours of work in coal mines on the agenda of the 1939 Session of the International Labour Conference as a separate item with a view to final discussion

SIMPLIFIED WORKING HOURS REGULATIONS IN FRANCE.

THE proposals of the French Government for simplifying, in the THE proposals of the French Government for simplifying, in the interests of national economic recovery, the procedure by which industrial and commercial undertakings are enabled to have recourse to overtime, in order to recover time lost owing to interruptions of work and to deal with unusual pressure of work (see this GAZETTE for May, 1938, page 175), have been embodied in a Government Decree dated 24th May, 1938, which was drawn up after consultation with the Standing Committee of the National Economic Council.

with the Standing Committee of the National Economic Council.

Where in an undertaking time is lost owing to collective interruptions of work, other than those due to labour disputes, the time lost may be made up by extensions of working time during the succeeding twelve months, provided that the interruptions and the method to be adopted for recovering the lost time are notified to the Labour Inspector in advance or, in the case of unforeseen inter-ruptions, immediately afterwards. The effect of this provision of the Decree is to introduce the principle of the yearly unit of 2,000 working hours (i.e., the equivalent of 50 weeks each of 40 working hours) in place of a rigid observance of the weekly unit of 40 working

Permission to work overtime of prescribed amount during periods of unusual pressure of business, which, under the regulations hitherto in force, had to be applied for by the undertakings individually, may now be granted in respect of any branch of industry, either for the country as a whole or for a locality, provided that the extra work cannot be dealt with during normal working hours by the existing staff augmented by the engagement of suitable unemployed workers. The permission is to be granted by the Minister of Labour after consultation with the organisations of employers and workers

The extended working time permissible under the Decree may not be distributed uniformly throughout the year, and may not, as a rule, exceed the normal working time by more than one hour a day or more than one hour and a superficient to the superf exceed the normal working time by more than one hour a day or more than eight hours a week. Employers who avail themselves of the provisions of the Decree may not discharge their regular workers, on account of shortage of work, during the month following the working of extended hours, and must grant priority of engagement to such workers, if discharged after that period, should additional workers of the same occupation be required during a further period of six months. Failure to observe the foregoing conditions will entail the suspension, for not more than one year, of the facilities provided by the Decree. Deviations from the conditions may, however, be authorised by the Minister of Labour in respect of given industries or given undertakings. In the event of acute and prolonged unemployment in any occupation, the provisions of the Decree may be suspended as regards the occupation affected.

EMPLOYMENT IN MAY: GENERAL SUMMARY.

EMPLOYMENT showed a slight decline between 4th April and 16th May. This was mainly accounted for by temporary stoppages in the coal mining and cotton industries: there was also a decline in agriculture, n, iron and steel, tinplate and motor vehicle industries, and in certain branches of the engineering industry. On the other hand, employment improved in building, public works contracting, hosiery manufacture, stove, grate, etc. manufacture, bread, biscuit, etc. making, the distributive trades, and hotel, boarding house, and shipping services.

SUMMARY OF STATISTICS.

It is estimated that at 16th May, 1938, the number of insured persons, aged 16-64, in employment in Great Britain, exclusive of persons within the agricultural scheme, was approximately 11,375,000. This was 15,000 less than at 4th April, 1938. On a comparable basis* there was a decrease of about 148,000 as compared with 24th

Among persons, aged 16-64, insured under the general scheme of unemployment insurance (including the special schemes for the banking and insurance industries), the percentage unemployed in Great Britain and Northern Ireland at 16th May, 1938, was 13.0, Great Britain and Northern Ireland at 16th May, 1938, was 13·0, compared with 12·9 at 4th April, 1938. For persons aged 16-64 insured under the agricultural scheme the percentages were 6·6 at 16th May, 1938, and 5·7 at 4th April, 1938. For both schemes combined the percentage unemployed at 16th May, 1938, was 12·7 as compared with 12·5 at 4th April, 1938. On a comparable basis,* there was an increase at 16th May, 1938, as compared with 24th May, 1937, of about 2·7 in the percentage unemployed among persons within the general scheme, and of about 3·8 among persons within the agricultural scheme. For the two schemes combined there was an increase of about 2·8 between these dates.

At 16th May, 1938, the numbers of unemployed persons on the registers of Employment Exchanges in Great Britain were 1,314,118 wholly unemployed, 397,529 temporarily stopped, and 67,158 normally in casual employment, making a total of 1,778,805; this was 31,041 more than at 4th April, 1938. This increase was mainly accounted for by temporary stoppages in the coal mining and cotton

accounted for by temporary stoppages in the coal mining and cottor industries and, further, included 10,236 boys and girls, owing mainly to the registration of juveniles who reached the school-leaving age at the end of the Easter term. On a comparable basis* there was an increase of about 382,000 as compared with 24th May, 1937, in

an increase of about 382,000 as compared with 24th May, 1937, in the total number of persons on the registers.

The total of 1,778,805 persons on the registers at 16th May, 1938, included 1,020,450 persons with claims admitted for insurance benefit, 541,451 with applications authorised for unemployment allowances, 53,405 persons with applications for insurance benefit or unemployment allowances under consideration, and 163,409 other unemployment allowances under consideration, and 163,499 other persons, of whom 40,837 were juveniles under 16 years of age. In Great Britain and Northern Ireland the total number of pers

on the registers of Employment Exchanges at 16th May, 1938, was 1,868,760 as compared with 1,842,115 at 4th April, 1938. On a comparable basis* there was an increase at 16th May, 1938, of about 405,000 as compared with 24th May, 1937.

EMPLOYMENT IN THE PRINCIPAL INDUSTRIES.

Mining and Quarrying.—In the coal mining industry employment showed a further decline. There were marked increases in the number of insured workpeople recorded as temporarily stopped in the Yorkshire, and Nottingham and Leicester districts, and in Wales. The total number of wage-earners on the colliery books at 21st May, 1938, showed a decrease of 0.7 per cent, as compared with 3th April, 1938, but an increase of 1.1 per cent, as compared with 3th April, 1938, showed a decrease of 0·7 per cent. as compared with 9th April, 1938, but an increase of 1·1 per cent. as compared with 29th May, 1937. The average number of days worked per week in the fortnight ended 21st May, 1938, was 4·79, a decrease of 0·24 of a day as compared with the fortnight ended 9th April, 1938, and of 0·70 of a day as compared with the fortnight ended 29th May, 1937. In the iron mining industry employment showed little change and remained fair on the whole; it continued fair also at shale mines. There was a further decline at limestone quarries in both the Buxton and Cleveland areas and employment was fair; at tim mines it remained slack. Employment at the East of Scotland

mines it remained slack. Employment at the East of Scotland whinstone quarries continued to improve and was fairly good; it declined slightly at slate quarries, but was still good. There was little change at chalk quarries where employment continued fairly good; at china clay quarries it showed a further decline and w

Pig Iron, Iron and Steel, and Tinplate. - In the pig iron industry and in iron and steel manufacture employment showed a further decline. In the tinplate industry there was also a decline and employment was very bad; in steel sheet manufacture it continued bad.

Engineering, Shipbuilding and Other Metal Industries.—Employment in the engineering industry showed a slight decline in all the principal sections. It was still very good in electrical engineering, good in general engineering and in motor vehicle manufacture, fair in marine engineering, and moderate in constructional and textile engineering.

In the shipbuilding and ship-repairing industry employment showed a slight improvement. The improvement, which affected all the principal areas except the North-Western and Northern Divisions, was most marked in the South-Western area, Wales and

* For the purpose of comparison with 24th May, 1937, an estimate has been made of the effect of the change in the procedure for counting the unemoved introduced in September, 1937 (see page 379 of the October, 1937, see of this GAZETTE).

Employment in the other metal trades was fair on the whole It was good in the chain and anchor trade; fairly good in the jewellery and plated ware trade; fair in the sheet metal, ironfounding, hollow-ware, brasswork, edge tool, needle and fishing tackle, and nut, bolt, nail, rivet, etc. trades; and moderate in the tube, wire manufacturing, and cutlery trades.

Textile Industries.—Employment in the cotton industry continued

to decline and was worse than a month ago and a year ago.

In the wool textile industry employment declined slightly and remained very slack; the decline was especially marked in the woollen section. In the carpet section a seasonal improvement was reported in some districts, but employment generally remained slack

Employment in the hosiery trade showed an improvement and was moderate; in the linen and jute trade there was a decline and employment was very bad. In the other textile trades employment showed little change on the whole; it was slack in the lace trade, and bad, with much short-time working, in the textile bleaching, printing, dyeing, etc., trades. Employment continued slack in the silk manufacturing industry and moderate in artificial silk yarn manufacture; short-time working was reported from many

Clothing Trades.—Employment in the retail bespoke and in the ready-made and wholesale bespoke branches of the tailoring trades showed a further slight improvement and continued fair on the whole. There was little change in the dressmaking and millinery trades and employment, generally, was good. Employment in the shirt and collar trade continued to improve and was fair at most centres. There was no appreciable change in the glove and corset trades and employment remained fairly good in the former and fair in the latter. Employment in the hat and cap trade showed a slight

decline, but continued fair.

In the boot and shoe industry employment showed little general change and continued fairly good on the whole.

Leather Trades.—Employment in the leather trades as a whole again declined slightly; it was fair to moderate in the tanning, currying and leather-dressing sections, and fair on the whole in other

Building, Woodworking, etc.-In the building industry employ ment continued to improve and was fair on the whole. In individual occupations it was moderate with slaters and tilers and fair with other classes of skilled operatives. In brick manufacture

there was little change and employment continued fairly good.

Employment in the furnishing trades and with millsawyers showed little change and continued moderate; with coachbuilders there was also little change and employment was fair.

Paper Manufacture, Printing and Bookbinding.—Employment in the paper-making industry showed a further decline and was moderate generally. With printers there was little change and employment continued good on the whole. In the bookbinding industry employment showed an improvement.

Pottery and Glass.—In the pottery industry employment showed some improvement, but was still slack on the whole. In the bottle-making section of the glass trades employment showed a slight improvement at some centres, but was still slack on the whole; in r sections there was little change and employment continued

Fishing.—Employment with fishermen improved slightly, but was still very bad.

Dock Labourers and Seamen.—Employment with dock labourers and with seamen showed a slight improvement but was still slack.

NUMBERS ON THE REGISTERS AT 16th MAY.

In the Table below, an analysis is given of the numbers of unemployed persons on the registers of Employment Exchanges at 16th May, 1938:—

100			Persons no Regular En		Persons normally in Casual	Total	
			Wholly Unemployed.	Temporarily Stopped.	Employ- ment.	-2/16-164 (an 3/2/2)	
9-9 6			Great B	ritain.	44	- 4378	
Men			986,557	244,115	64,980	1,295,652	
Boys			38,110	9,770	192	48,072	
Women			246,253 43,198	131,740	1,950	379,943 55,138	
Girls	***		43,196	11,904	36	55,130	
Total			1,314,118	397,529	67,158	1,778,805	
bedaluslas	N 1003	Grea	t Britain and I	Northern Irela	nd.	1 10-08 71	
Men			1,035,772	246,700	67,761	1,350,233	
Boys			41,249	9,862	193	51,304	
Women			269,709 45,689	137,251	1,970	408,930	
Girls	•••	100	45,009	12,568	30	30,430	
Total			1,392,419	406,381	69,960	1,868,760	

219

UNEMPLOYMENT SUMMARY BY DISTRICTS.

The following Table shows the percentages unemployed among insured workpeople, aged 16-64 years, at 16th May, 1938, classified by districts:—

38 H 4000	Genera	al Scher pecial S	ne (incl chemes	uding	Agricultural Scheme.			
Division.	Males.	Fe-males.	Total.	Comparison with a month before (totals).	Males.	Fe-males.	Total.	Comparison with a month before (totals).
London South-Eastern South-Western Midlands North-Eastern North-Western Northern Scotland Wales Special Schemes	8·3 7·5 8·1 10·2 13·8 17·9 18·5 17·1 28·4 2·2	6·3 6·3 5·8 10·2 13·5 19·7 10·7 14·2 15·7 0·5	7·7 7·2 7·6 10·2 13·7 18·5 17·3 16·3 26·9 1·6	- 0·1 - 0·5 - 0·5 + 0·2 + 0·8 + 0·8 + 0·8 - 0·5 -	4·3 3·2 5·2 6·5 7·7 8·5 6·2	11·4 23·3 7·0 20·5 35·0 9·9 14·3 14·0 11·2	4·3 5·3 3·3 5·6 9·4 7·8 9·0 6·8 11·3	- 0·2 + 0·6 + 0·5 + 1·0 + 3·6 + 1·3 + 0·6 + 1·8
Great Britain	13.2	11.3	12.7	+ 0.	2 5.3	20.5	6.1	+ 1.0
N. Ireland	28.0	29-2	28 · 5	- 0.	9 17.9	22 · 2	18 · 1	- 2.5
Gt. Britain and N. Ireland	13.4	11.8	13.0	+ 0.	1 5.8	20.5	6.6	+ 0.9

UNEMPLOYMENT DURING THE PAST 12 MONTHS.

The following Table shows the numbers of unemployed persons (insured and uninsured) on the registers of Employment Exchanges at one date in each month since May, 1937 :-

Date.			Great Britain and Northern Ireland.			
Andrews I	Men 18 and over.	Boys 14-17.	Women 18 and over.	Girls 14–17.	Total 14 and over.	Total 14 and over.
1937. 24 May 21 June 26 July 23 August 13 Sept. :—	1,151,867 1,085,614 1,074,474 1,046,723	36,420 29,612 40,392 45,044	224,715 209,441 221,400 221,302	38,328 31,931 43,193 45,552	1,451,330 1,356,598 1,379,459 1,358,621	1,519,260 1,423,439 1,445,328 1,424,167
New Basis* 18 October 15 November 13 December		39,793 36,641 37,276 37,125	230,997 222,905 239,177 284,938 309,858	44,818 41,697 39,949 43,571 40,970	1,388,600 1,339,204 1,390,249 1,499,203 1,665,407	1,403,506 1,460,080 1,579,914 1,755,491
1938. 17 January 14 February 14 March 4 April 16 May	1,331,306 1,312,317 1,269,286 1,275,081 1,295,652	52,856 49,241 42,490 41,177 48,072	379,396 387,515 382,389 379,709 379,943	64,049 61,348 54,816 51,797 55,138	1,827,607 1,810,421 1,748,981 1,747,764 1,778,805	1,927,005 1,907,795 1,844,583 1,842,115 1,868,760

The following Table shows the percentages unemployed among insured persons, aged 16-64, in Great Britain and Northern Ireland at one date in each month since May, 1937:—

(Such Arthur D.	Ge		cheme (i		g	Agricultural Scheme‡		
			Males	and Fe	males.			
Date.	Males.	Fe- males.	Wholly Unemployed and Casuals.	Tem- por-	Total.	Males.	Fe- males.	Total.
1937. 24th May	12.0	7.1	9.1	1.6	10.7	3.3	6.7	3.5
21st June 26th July 23rd August	11·3 11·2 11·0	6·5 7·2 7·1	8·5 8·3 8·4	1·5 1·8 1·5	10.0	2·2 2·6‡ 3·0	4·1 4·2‡ 5·9	2·3 2·7‡ 3·2
13th September:— Old Basis*	11-1	7.2	8.5	1.6	10.1	3.1	5.6	3.2
New Basis* 18th October 15th November 13th December	10·8 11·2 11·8 13·2	7·0 7·6 8·9 9·5	8·3 8·9 9·4 9·8	1·4 1·3 1·6 2·4	9·7 10·2 11·0 12·2	2·9 3·2 4·2 6·5	5·4 6·4 19·3 37·5	3·1 3·4 5·0 8·3
1938. 17th January 14th February 14th March 4th April 16th May	13.8 13.7 13.2 13.3 13.4	11.8 12.0 12.0 11.8 11.8	10·7 10·7 10·4 10·2 10·0	2.6 2.5 2.5 2.7 3.0	13·3 13·2 12·9 12·9 13·0	7·2 6·7 5·6 5·3 5 8	39·5 37·2 19·8 13·9 20·5	9·0 8·4 6·4 5·7 6·6

* The method of counting the unemployed was altered in September, 1937 (see article on page 379 of the October, 1937, issue of this GAZETTE). The effect of the change is shown by the separate figures for September, 1937, given in the Tables, and by the two points for that month on the chart in the next column.

† Up to and including June, 1937, these are revised percentages calculated on the basis of the estimated numbers insured at the dates referred to; those for later months are based on the estimated numbers insured at July, 1937, and are subject to slight revision when information becomes available as to the number of unemployment books exchanged at July, 1938.

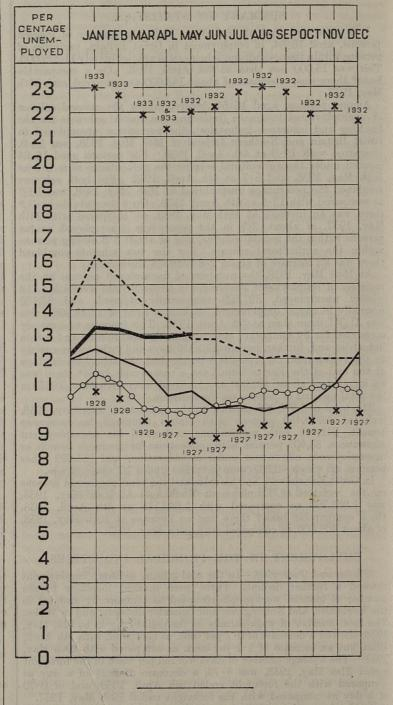
‡ Private gardening is excluded from the percentages for 21st June and earlier dates, but is included in those for 26th July and later dates. Private gardening first became insurable in February, 1937, but estimates of the numbers insured are not available for any date earlier than July, 1937.

UNEMPLOYMENT CHART.

PERCENTAGES UNEMPLOYED* AMONG INSURED PER. SONS, AGED 16-64, IN GREAT BRITAIN AND NORTHERN IRELAND (EXCLUDING THE AGRICULTURAL SCHEME).

l	1938.	the monthly a serie	1936.	
l	1937.†	Mine with all transfer	Mean for 1924-29.‡	0-0-0-0

X The crosses indicate the minimum and maximum monthly percentages nemployed during the years 1924—1936.‡



VACANCIES NOTIFIED TO, AND FILLED BY, EMPLOYMENT EXCHANGES.

(GREAT RETTAIN AND NORTHERN IRELAND)

		eks ended ay, 1938	Period 25th May, 1937, to 23rd May, 1938.							
			Vacancie	s Notified.	Vacancie	es Filled.§				
-075,0 -075,0 -075,0 -050,0 -0	Vacancies Notified.			Inc. (+) or Dec. (-) as compared with a year before.	Number.	Inc. (+) or Dec. (-) as compared with a year before.				
Men Boys Women Girls	176,947 44,617 88,170 43,062	161,695 35,908 66,627 35,122	1,676,542 355,108 744,340 329,073	- 51,597 - 11,321 - 8,485 + 2,418	1,535,001 267,166 555,335 248,277	- 46,353 - 9,863 - 5,236 - 1,299				
Total	352,796	299,352	3,105,063	- 68,985	2,605,779	- 62,751				

* See footnote† in previous column.
† See footnote * in previous column.
‡ Excluding the period April. 1926, to March, 1927.
§ "Vacancies Filled" include certain types of cases (described as Class B engagements) in which the work of the Exchanges was limited; for instance obtaining for an employer former employees or placing the same men in relief work in alternate weeks. During the six weeks ended 23th May, 1938, the average number of such placings of men and women was 9,185 per week.

EMPLOYMENT IN SOME OF THE PRINCIPAL INDUSTRIES.

June, 1938.

COAL MINING. EMPLOYMENT showed a further decline between 4th April and 16th May. There were marked increases in the number of insured workpeople recorded as temporarily stopped in the Yorkshire, and Nottingham and Leicester districts, and in Wales.

June, 1938.

Nottingham and Leicester districts, and in Wales.

The percentage unemployed (including those temporarily stopped) among insured workpeople, aged 16–64, was 17·3 at 16th May, 1938, as compared with 14·4 at 4th April, 1938. The percentage wholly unemployed increased by 0·5 (from 9·3 to 9·8) and the percentage temporarily stopped by 2·4 (from 5·1 to 7·5). On a comparable basis there was an increase of about 0·1* in the total percentage as compared with 24th May, 1937. The numbers and percentages unemployed among insured work-people aged 16-64, in the respective areas at 16th May, 1938, and the increases or decreases compared with a month before and a year

100 + 300 4	Insured Une	rded as	Inc. (+) or Dec. (-) in Total					
Area.	Numbers.		Pe	ercentage	8.	Percentages as compared with a		
Arte,	Wholly Unemployed (including Casuals).	Tem- porary Stop- pages.	Wholly Unem- ployed.	Tem- porary Stop- pages.	Total.	Month before.	Year*before.	
Great Britain England and Wales Scotland Principal Districts in England and	84,666 72,226 12,440	65,761 61,740 4,021	9·8 9·5 11·8	7·5 8·1 3·9	17·3 17·6 15·7	+ 2·9 + 3·1 + 1·7	+ 0.1	
Wales:— Northumberland Durham	3,516 10,435	1,093 4,031	7·4 8·5	2·3 3·3	9·7 11·8	+ 2·3 + 2·6	- 0·4 - 0·3	
Cumberland and Westmorland Yorkshire	1,790 9,368	73 12,574	21·1 6·5	0·9 8·7	22·0 15·2	+ 0.5 + 5.4	-11·3 -10·5	
Lancashire and Cheshire Derbyshire Notts, and Lei-	9,159 2,132	4,048 4,872	13·2 4·0	5·8 9·2	19·0 13·2	+ 2.1	- 1·7 + 1·9	
cester Warwickshire Staffs., Worces-	3,490 915	9,386 126	6.4	17·1 0·9	23·5 7·3	+ 8.7 + 0.2	+11.9	
ter and Salop Glos. and Som-	3,458	3,346	6.0	5.8	11·8 8·3	+ 0.8	+ 4.3	
Kent Wales and Mon-	752 434	37 20	7·9 6·1	0.2	6.3	+ 1.8	+ 2.9	
mouth	25,744	22,121	14.9	12.8	27.7	+ 3.7	+ 7.3	

The following Table shows, for the principal coal mining districts, the total number of wage earners on the colliery books at 21st May, 1938, and the average number of days worked per week† during the preceding fortnight, as shown by returns obtained by the Mines Department. Small numbers of workpeople employed at coal mines in raising or handling minerals other than coal are included in the

Total Number of Average Number of

home stool admittages and	Wage Ea	Books.	Colliery	Days worked per week† at the Mines.			
Districts.	21st May, Inc.(+) o (-)as con with		mpared	Fort- night ended 21st	Inc. (+) or Dec. (-)as compared with a		
EPAIRING	1938.	Month before.	Year before.	May, 1938.	Month before.	Year before.	
Temperano sa seniore	mani edel	Per	Per	D	D	Dame	
ENGLAND AND WALES:		cent.	cent.	Days.	Days.	Days0.72	
Northumberland	44,932	- 0.8	+ 0.2 + 2.8	4·83 5·03	$-0.35 \\ -0.33$	-0.12	
Durham	117,350	- 0.2	+ 2.8	2.03	-0.33	-0.43	
Cumberland and West-	0 000	- 1.1	+16.7	5.61	+0.01	-0.10	
morland	6,686 98,817	- 1.4	+ 1.2	4.43	-0.42	-0.76	
	43,661	- 0.0	+ 2.5	4.47	-0.32	-1.02	
West Yorkshire Lancs, and Cheshire	58,296	- 0.7	- 1.5	4.90	-0.15	-0.58	
	44.861	+ 0.0	+ 1.3	3.65	+0.07	-1.05	
Notts, and Leicester	54.048	+ 0.1	+ 0.6	3.99	-0.16	-1.02	
Warwick	16,521		- 2.7	5.45	+0.32	-0.13	
North Staffordshire	23.368	- 1.9	- 0.1	4.64	-0.29	-0.87	
South Staffs.t, Worcs.	20,000						
and Salop	26,720	- 0.3	- 2.3	4.93	+0.08	-0.66	
Glos, and Somerset	8,661	- 0.1	- 1.8	5.59	-0.07	-0.10	
Kent	6,720	- 3.1	- 5.5	4.58	-0.99	-0.98	
North Wales	9.810	+ 0.1	- 0.5	5.64	+0.02	-0.07	
South Wales and Mon.	135.865	- 0.9		5.07	-0.28	-0.80	
	Manager 1	CONTRACT OF	A STATE OF THE PARTY OF THE PAR				
England and Wales	696,316	- 0.6	+ 1.2	4.72	-0.26	-0.72	
S NATE		-		0.5400.00		BERNOON .	
SCOTLAND:		0 -	. 1 -	F 10	-0.20	-0.79	
Mid and East Lothians	13,267	- 0.5		5.10	$-0.20 \\ -0.29$	-0.79 -0.72	
Fife and Clackmannan	23,583	- 0.4		4.97	-0.29	-0.12	
Rest of Scotland	53,339	- 1.7	- 0.3	5.42	-0.10	-0.41	
Scotland	90,189	- 1.2	+ 0.5	5 · 26	-0.17	-0.58	
GREAT BRITAIN	786,505	- 0.7	+ 1.1	4.79	-0.24	0.70	

The average number of coal winding days lost in Great Britain during the fortnight ended 21st May, 1938 was 0.98 of a day per week, of which 0.88 of a day was due to want of trade. The

* See footnote * on page: 17.

† The figures in this and the following article show the number of days (allowance being made in all the calculations for short time) on which coal, iron, etc., were got from the mines included in the returns. It is not necessarily implied that all the persons worked every day the mines were open. Mines not working are omitted in computing the average number of days worked.

‡ Including Cannock Chase.

corresponding figures for the fortnight ended 9th April, 1938 were 0.74 and 0.67 of a day per week, respectively, and for the week ended 29th May, 1937, 0.29 and 0.23 of a day per week, respectively. The average non-winding for each of the three periods under

review, was about one-fifth of a day per week.

The output of coal in Great Britain for the four weeks ended 21st May, 1938, as reported to the Mines Department, was 18,443,300 tons, as compared with 18,518,000 tons in the four weeks ended 16th April 1938 (which included the Fortenhalides) and 17,000 conditions. 16th April, 1938 (which included the Easter holidays), and 17,901,800 tons in the four weeks ended 29th May, 1937 (which included the Coronation and Whitsun holidays).

IRON MINING.

EMPLOYMENT during May showed little change and remained fair on the whole. The percentage unemployed (including those temporarily stopped) among insured workpeople, aged 16-64, in the iron ore and ironstone mining industry was 10.1 at 16th May, 1938, as compared with 11.9 at 4th April, 1938. On a comparable basis there was an increase of about 1.3* in the percentage as compared

The following Table summarises the information received from employers who furnished returns:—

Districts.	peo Mi	mber of W ple employ nes include the Return	ed at	Average No. of Days worked per week at the Mines.*			
	Fort- night ended	Dec. (-	+) or) as com- with a	Fort- night ended	Inc. (+) or Dec. (-) as com pared with a		
	21st May, 1938.	Month before.	Year before.	21st May, 1938.	Month before.	Year before.	
Oleveland Cumberland and	2,886	Per cent 7.5 + 0.6	Per cent 7.5 + 5.7	Days. 5.77	Days. - 0.23	Days. - 0.12 + 0.20	
Lancashire Other Districts	2,032 1,926	+ 0.6	+ 5.7	5.43	- 0.11	- 0-43	
ALL DISTRICTS	6,844	- 3.1	- 2.0	5.74	- 0.14	- 0.11	

SHALE MINING.

THE number of workpeople employed at the West Lothian mines during the fortnight ended 21st May, 1938, by firms making returns, was 2,053, an increase of 0.8 per cent. as compared with April, 1938,

and of 2.9 per cent. as compared with May, 1937.

The average number of days worked per week† at the mines making returns was 6·11 in May, 1938, as compared with 6·00 in April, 1938, and 5·82 in May, 1937.

PIG IRON INDUSTRY.

EMPLOYMENT showed a further decline between 4th April and

The percentage unemployed (including those temporarily stopped) among insured workpeople, aged 16-64, was 13·2 at 16th May, 1938, as compared with 11·2 at 4th April, 1938. On a comparable basis there was an increase of about 2·2* in the percentage as compared with 24th May, 1937.

Returns received by the British Iron and Steel Federation from firms engaged in the production of pig iron, employing 16,026 work-people at the end of May, 1938, showed a decrease of 2.9 per cent. in the numbers employed compared with April, 1938, but an increase of 3.3 per cent. compared with May, 1937.

The number of furnaces in operation at the end of May, 1938, was 105, compared with 111 at the end of April, 1938, and 122 at the end of May, 1937. The figures are analysed below:—

Districts	Numl	ber of Fur in Blast.	Inc. (+) or Dec. (-) on a		
181 - 185 - 1884 181 - 185 - 1884	May 1938.	Apr. 1938.	May 1937.	Month before.	Year before.
Durham and Cleveland Cumberland and W. Lancs. Parts of Lancs. and Yorks	30 9	33 9	33 11	- 3	- 3 - 2
(including Sheffield), N. Wales and Cheshire Derby, Leicester, Notts.,	8	7	8	+ 1	
and Northants Lincolnshire	23 12	23 13	26 13	_"1	- 3 - 1
Staffs. Shrops. Wores. and Warwick South Wales and Mon	6 4	6 5	10 6	-"1	- 4 - 2
England and Wales Scotland	92 13	96 15	107 15	- 4 - 2	$-15 \\ -2$
Great Britain	105	111	122	- 6	-17

The production of pig iron in May, 1938, amounted to 633,900 tons compared with 661,000 tons in April, 1938, and 696,300 tons in

* See footnote * on page 217. † See footnote † in previous column.

IRON AND STEEL MANUFACTURE.

EMPLOYMENT showed a further decline, on the whole, between 4th April and 16th May. The decline was most marked in the Northern Counties, Wales and Scotland.

The percentage unemployed (including those temporarily stopped) among insured workpeople, aged 16-64, was 21·0 at 16th May, 1938, as compared with 17·3 at 4th April, 1938. On a comparable basis there was an increase of about 8·6* in the percentage as compared

The following Table summarises the information received from employers who furnished returns:—

THE PARTY OF THE P	empl	of Workp oyed by king retu	Firms		egate nun of Shifts. †	
and the same of th	Week ended 21st	Dec.	(+) or (-) as pared th a	Week ended 21st	Dec. (
tenda er eretament pelanek i testement	May, 1938.	Month before.	Year before.	May, 1938.	Month before.	Year before.
DEPARTMENTS.	6-310E s	Per cent.	Per cent.	Les whols	Per cent.	Per cent.
Open Hearth Melting Furnaces Puddling Forges Rolling Mills Forging and Pressing Founding Other Departments Mechanics, Labourers	7,959 783 23,465 1,642 8,992 10,784 17,810	$ \begin{array}{c cccc} - & 6 \cdot 1 \\ - & 0 \cdot 6 \\ - & 6 \cdot 3 \\ + & 9 \cdot 0 \\ - & 1 \cdot 0 \\ - & 4 \cdot 6 \\ + & 1 \cdot 7 \end{array} $	$ \begin{array}{r} -12.5 \\ -28.6 \\ -9.9 \\ -5.0 \\ +2.2 \\ -11.5 \\ +5.5 \end{array} $	46,954 3,263 123,729 8,914 51,518 60,381 103,327	$ \begin{array}{r} -5.6 \\ -5.6 \\ -7.9 \\ +8.0 \\ +0.8 \\ -7.7 \\ +1.6 \end{array} $	$ \begin{array}{r} -12 \cdot 3 \\ -40 \cdot 8 \\ -13 \cdot 0 \\ -1 \cdot 0 \\ +1 \cdot 7 \\ -13 \cdot 1 \end{array} $
TOTAL	71,435	- 3.1	- 5.7	398,086	- 3.9	- 6.9
DISTRICTS.						
Durham, and Cleveland Sheffield, Rotherham Leeds, Bradford, etc. Cumberland, Lancs.	12,206 23,800 381	- 5·9 + 0·2	$ \begin{array}{r} -6.9 \\ +4.4 \\ -13.0 \end{array} $	69,393 134,101 1,759	$\begin{array}{cccc} - & 7 \cdot 2 \\ + & 0 \cdot 0 \\ - & 5 \cdot 9 \end{array}$	$ \begin{array}{r} -8.8 \\ +6.0 \\ -27.7 \end{array} $
and Cheshire Staffordshire Other Midland	4,852 6,084	+ 3.1 - 1.7	$-5.6 \\ -0.2$	25,508 33,872	$\begin{array}{cccccccccccccccccccccccccccccccccccc$	- 8·9 - 0·3
Countles Wales and Mon	6,342 6,544	$\begin{array}{c c} -1 \cdot 0 \\ -14 \cdot 4 \end{array}$	$\begin{array}{r} -1.6 \\ -36.0 \end{array}$	35,422 36,571	$ \begin{array}{r} -0.7 \\ -10.9 \end{array} $	$\begin{array}{r} -4.5 \\ -37.0 \end{array}$
Fotal, Eng. & Wales	60,209	- 3.0	- 6.3	336,626	- 3·4	$\frac{-7.0}{-6.3}$
TOTAL	71,435	$\begin{array}{c c} -3.7 \\ \hline -3.1 \end{array}$	$ \begin{array}{r} -2.7 \\ -5.7 \end{array} $	61,460 398,086	-6.5 -3.9	- 6·9

The average number of shifts† during which the works were open was 5.6 in each of the three periods.

TINPLATE AND STEEL SHEET INDUSTRIES.

EMPLOYMENT in the tinplate industry showed a decline in May and was very bad. The percentage unemployed (including those temporarily stopped) among insured workpeople, aged 16-64, was 48.7 at 16th May, 1938, as compared with 41.1 at 4th April, 1938. On a comparable basis there was an increase of 34.4* in the percentage as compared with 24th May, 1937.

In steel sheet manufacture employment continued bad.

The following Table shows the number of mills in operation at those works in respect of which returns were received for the week ended 21st May, 1938, and comparisons with a month before and

- 2007 18	Number of Mills in Operation.						
Works.	Week	Inc. (+) or Dec. (-) on a		Week	Inc. (+) or Dec. (-) on a		
21st May, 1938.	Month before.	Year before.	21st May, 1938.	Month before.	Year before		
Tinplate Steel Sheet	39 6	- 3	-26 - 6	217 66	-32 + 9	-159 - 38	
TOTAL	45	- 3	-32	283	-23	-197	

ENGINEERING.

EMPLOYMENT showed a slight decline between 4th April and 16th May in all the principal sections of the industry. It was still very good in electrical engineering, good in general engineering and in motor vehicle manufacture, fair in marine engineering, and moderate in constructional and in textile engineering.

Compared with a year ago employment was slightly better in marine engineering, but worse in the other principal sections of the industry; employment in the industry as a whole was worse in most administrative divisions.

Ses footnote * on page 217.

The following Table shows the numbers and percentages unemployed (including those temporarily stopped) at 16th May, 1938, among insured workpeople, aged 16-64, and the increases or decreases as compared with a month before and a year before*:—

	Numbers of Insured Workpeople, aged 16-64, Unemployed at 16th May, 1938							
Division.	General Engineering; Engineers' Iron and Steel Founding.	Electrical Engineering.	Marine Engineering.	Constructional Engineering.	Motor Vehicles, Cycles, and Aircraft.	TOTAL.	or Deci	ase (+) rease (-) mpared th a
	Genera ing; Iron Fo	Engi	Engi	Const	Vehicl		Month before.	Year before.*
London South-Eastern South-Western Midlands North-Eastern North-Western Northern Scotland Wales NorthernIreland	4,463 1,639 1,165 4,675 7,356 12,036 3,634 6,393 1,010 1,002	343 135 1,779 308	82 127 284 15 225 105 1,644 1,328 36 558	725 245 517 696 1,051 192	3,658 1,192 1,673 12,587 896 2,102 574 916 604 450	3,428 3,387 19,781 9,030 16,203 7,077 9,923 1,986	+ 26 + 449 + 3,595 + 147 + 945 + 598 + 69 - 51	+ 11,870 + 4,070 + 4,770 + 1,440 + 970 + 820
GREAT BRITAIN AND NORTH- ERN IRRLAND	43,373		705					+30,580
London South-Eastern South-Western Midlands North-Eastern North-Western Northern Scotland Wales. NorthernIreland	3·8 3·6 3·4 4·8 8·5 10·8 10·0 9·0 18·3 16·0	5.6 3.1 4.1 4.8 5.7 6.2 6.3 18.5 22.5	23·4 3·4 3·7 15·0 15·1 12·1 10·8 7·5	4·7 14·0 11·5 7·1 10·5 11·0 11·6 14·8 12·4 32·7	5·1 2·8 3·4 10·8 5·6 7·1 12·4 6·3 18·4 13·6	16th M: 4 · 5 3 · 3 3 · 5 7 · 5 8 · 1 9 · 4 10 · 0 8 · 7 17 · 3 13 · 3	+ 0·1 + 0·4 + 1·3 + 0·2 + 0·5 + 0·8	+ 1·9 + 1·1 - 0·1 + 4·2 + 3·3 + 2·1 + 1·0 + 1·8
GREAT BRITAIN AND NORTH- BRN IRBLAND	7-1	5:3	8 · 2	10.0	7.0	7.0	+ 0.4	+ 2.0
Inc. (+) or Dec. (-) as compared with:— Apr., 1938 May, 1937*	+ 0·3 + 2·0		+0.4	+0.3+0.8		+ 0·4 + 2·0	inelie inered	SALES A

On the North-East Coast employment declined slightly in marine and in general engineering, and was moderate in both sections. In Yorkshire and Lincolnshire employment in general engineering continued fairly good. Employment in Lancashire and Cheshire showed a slight decline; it was fairly good in motor vehicle manufacture, fair to moderate in general engineering, and moderate in textile engineering. In Birmingham, Wolverhampton and Coventry employment declined in most sections; it was very good, however, in general and electrical engineering, and fairly good in constructional engineering; the decline was most pronounced in motor vehicle manufacture, employment in this section being fair to moderate. Employment in the Nottingham, Derby and Leicester district continued good. In London and the Southern Counties, apart from some slackness in motor vehicle manufacture in the South-Western Division, employment was generally very good. It continued very good at the principal centres of aircraft manufacture.

In Scotland employment remained fair in marine and in general engineering. In Wales it showed a slight improvement but was still slack; in Northern Ireland, it improved mainly in general engineering, and was moderate.

SHIPBUILDING AND SHIP-REPAIRING.

EMPLOYMENT at 16th May showed a slight improvement as compared with the previous month. The improvement, which affected all the principal areas except the North-Western and Northern Divisions, was most marked in the South-Western Division, Wales and Northern Ireland. Shortages of certain classes of skilled labour were again reported from some districts. Compared with May, 1937, employment was better in most areas.

The following Table shows the numbers and percentages unemployed (including those temporarily stopped) among insured work-people, aged 16-64, at 16th May, 1938, and the increases or decreases as compared with a month before and a year before*:—

Division.	dworkpeople ged 16-64, mployed at May, 1938.	Decreas Numbers	e (+) or e (-) in Unemployed red with a	Percentage imployed at 16th May, 1938.	Perceas Unemple comp	e (+) or e (-) in entage loyed as pared h a
65 0 1 0 0 15 1 1 10 0	InsuredW aged Unemp 16th M	Month before.	Year before.*	Unei	Month before.	Year before.*
London South-Eastern South-Western Midlands North-Eastern North-Eastern Northern Scotland Wales Northern Ireland	1,577 404 2,078 73 1,258 5,370 9,765 9,716 1,850 2,277	- 124 - 5 - 654 + 11 - 17 + 38 + 458 - 55 - 272 - 371	+ 100 + 90 - 480 + 160 - 520 - 1,940 - 2,970 + 90 - 810	15·7 7·1 7·3 25·2 23·2 20·7 26·3 21·5 37·4 23·7	$ \begin{vmatrix} - & 1 \cdot 2 \\ - & 0 \cdot 1 \\ - & 2 \cdot 3 \\ + & 3 \cdot 8 \\ - & 0 \cdot 3 \\ + & 0 \cdot 1 \\ + & 1 \cdot 2 \\ - & 0 \cdot 1 \\ - & 5 \cdot 6 \\ - & 3 \cdot 9 \end{vmatrix} $	$ \begin{vmatrix} - & 0.9 \\ + & 1.0 \\ - & 3.0 \end{vmatrix} $ $ \vdots $ $ + & 3.1 \\ - & 4.8 \\ - & 6.5 \\ - & 8.5 \\ + & 1.1 \\ - & 4.1 \end{vmatrix} $
GREAT BRITAIN AND NORTHERN IRELAND	34,368	- 991	- 6,280	19.9	- 0.6	- 5.2

^{*} See footnote * on page 217.

COTTON INDUSTRY.

June. 1938.

EMPLOYMENT continued to decline and was worse than a month ago EMPLOYMENT continued to decline and was worse than a month ago and a year ago. The percentage unemployed (including those temporarily stopped) among insured workpeople aged 16-64, was 29·8 at 16th May, 1938, as compared with 25·0 at 4th April, 1938. On a comparable basis there was an increase of about 19·3* in the percentage as compared with 24th May, 1937. For 16th May and 4th April, 1938, the corresponding figures in the preparing and spinning departments were 28·9 and 25·1, and in the manufacturing department 30·8 and 24·8. On a comparable basis there were increases in the percentages as compared with 24th May, 1937, of increases in the percentages as compared with 24th May, 1937, of about 18.6* in the preparing and spinning departments and of about 20.1* in the manufacturing department.

The following Table summarises the information received from those employers who furnished returns :-

August Sand	Number	of Worl	kpeople.		Vages pai Vorkpeopl		
+ exchod - exched	Week		(+) or -) on a	Week ended	Inc. (+) or Dec. (-) on a		
	21st May 1938.	Month before.	Year before.	21st May 1938.	Month before.	Year before.	
DEPARTMENTS. Preparing Spinning Weaving Other	8,962 16,773 15,586 6,058	Per cent10.9 -10.3 - 8.9 - 6.1	Per cent22·7 -28·1 -28·8 -17·1	£ 15,060 27,364 26,258 13,057	Per cent11·3 -11·5 -13·2 - 7·4	Per cent24·5 -29·8 -35·1 -21·0	
Total	47,379	- 9.4	- 26 · 1	81,739	-11.4	-29.5	
DISTRICTS. Ashton Stockport, Glossop and Hyde Oldham Bolton and Leigh Bury, Rochdale,	3,517 3,700 9,329 9,328	-13·9 - 2·1 + 0·6 - 5·5	-21·4 -29·1 -13·2 -21·1	5,860 6,205 17,509 15,805	-17·1 - 2·6 + 0·7 - 8·2	-22·2 -31·2 -14·1 -25·2	
Heywood and Todmorden Manchester Preston and Chorley	3,731 3,196 3,023	$ \begin{array}{r} -27 \cdot 0 \\ -1 \cdot 8 \\ -5 \cdot 7 \end{array} $	-38·3 -17·4 -23·8	6,211 5,385 5,024	$ \begin{array}{r} -35.0 \\ -1.9 \\ -5.7 \end{array} $	-44.5 -16.6 -28.5	
Blackburn, Accring- ton and Darwen Burnley and Padi-	2,888	+13.8	-33.3	4,873	+ 9.8	-40.1	
ham Colne and Nelson	1,840 2,057	-33·3 -16·9	-48·4 -23·1	3,677 4,239	-33.1 -22.4	- 52·1 - 31·8	
Other Lancashire Towns Yorkshire Towns Other Districts	1,229 1,043 2,498	-48·7 + 2·8 - 2·5	-60·3 -22·7 -15·4	1,715 1,601 3,635	-45.9 + 5.9 - 3.4	- 57·7 - 29·3 - 24·0	
Total	47,379	- 9.4	-26.1	81,739	-11-4	-29.5	

Returns from firms employing about 45,350 workpeople in the week ended 21st May, 1938, showed that about 14 per cent. of these workpeople were on short time in that week, losing 17 hours each on the average. These figures do not take account of other forms of under-employment, e.g., reductions in the number of looms worked by individual operatives.

At Ashton-under-Lyne, Stockport, Stalybridge, Hyde and Glossop there was a further slight decline; short-time working was general and employment remained bad and worse than a year ago.

In the Oldham district there was much short-time working, and employment was bad in both the spinning and manufacturing departments. It was fair or fairly good with weavers of fancy and heavy goods and fustians, but poor with weavers of velvets and

At Bolton employment was bad with spinners and slack with cardroom workers; it remained bad with weavers, winders and warpers. At Leigh short-time working continued and employment remained bad. At Rochdale and at Bury employment showed a further decline and was bad. At Heywood also employment was bad and worse than a month ago and a year ago.

At Preston, Accrington, Darwen, Great Harwood, Nelson and Padiham employment showed little general change and was slack. At Chorley, Blackburn and Burnley it declined and was bad. In the Rossendale Valley employment continued very bad and much worse

In Yorkshire a further decline was reported from some centres and employment remained generally bad.

The following Table shows the number of men and women (other than casuals) on the registers of 56 Employment Exchanges in the principal cotton trade centres of Lancashire and Cheshire at

	Numbers (excluding Casuals) on the Registers at 16th May, 1938.								
Department.		holly ployed.		porarily pped.	Total.	Inc. (+) or Dec. (-) as compared with a month before.			
	Men.	Women.	Men.	Women.	agel tre				
Card and Blowing Room Spinning	928 5,392	2,776 2,806	1,462 9,966	7,866 6,865	13,032 25,029	+ 1,921 + 3,509			
Beaming, Winding and Warping Weaving Other Processes	1,339 4,423 628	4,422 14,539 269	2,341 5,650 757	10,009 14,248 413	18,111 38,860 2,067	+ 507 + 8,519 + 462			
Total	12,710	24,812	20,176	39,401	97,099	+ 14,918			

^{*} See footnote * on page 217.

WOOL TEXTILE INDUSTRY.

EMPLOYMENT declined slightly on the whole between 4th April and 16th May and remained very slack; the decline was especially marked in the woollen section. Much short time was worked.

The percentage unemployed (including those temporarily stopped) among insured workpeople, aged 16-64, at 16th May, 1938, was 21.8 as compared with 21.2 at 4th April, 1938. On a comparable basis there was an increase of 12.4* in the percentage as compared with the 24th May, 1937.

Worsted Section.—Employment remained slack on the whole and was much worse than in May, 1937.

Returns from employers for the week ended 21st May, 1938, showed that in the worsted section as a whole 43½ per cent. of the workpeople covered by the returns were on short time; in that week. losing 9 hours each on the average, and 5 per cent. were on overtime, averaging 61 hours each. In the sorting, combing and preparing departments 37 per cent. were on short time, losing 17 hours each on the average, and 61 per cent. were on overtime, averaging 71 hours each. In the *spinning* department 46½ per cent. were on short time, losing 10 hours each on the average, and 6 per cent. were on overtime, averaging 51 hours each. In the weaving department the corresponding figures were: short timet, 471 per cent. and 101 hours; overtime, 2 per cent. and 61 hours.

Among woolsorters employment was still bad on the whole. In the wool combing departments employment was very slack and was much worse than in May, 1937. In the spinning and weaving

departments employment continued very slack.

At Bradford employment was poor. There was a further slight improvement in the combing and spinning departments at Shipley. At Halifax there was little change. A further slight improvement was reported at Keighley. In the fine worsted (men's wear) section at Huddersfield employment was slack and worse than a

Woollen Section.—Employment remained very slack and showed a decline as compared with April; it was much worse than in May,

Returns from employers for the week ended 21st May, 1938, showed that in the woollen section as a whole 47 per cent. of the workpeople covered by the returns were on short time in that week, losing 12 hours each on the average, and $8\frac{1}{2}$ per cent. were on overtime, averaging $6\frac{1}{2}$ hours each. In the *spinning* department $42\frac{1}{2}$ per cent. were on short time, losing $11\frac{1}{2}$ hours each on the average and $12\frac{1}{2}$ per cent. cent. were on overtime, averaging 61 hours each. In the weaving department the corresponding figures were: short timet, 51½ per cent.

and 12 hours; overtime, 5 per cent. and 6½ hours.

In the Huddersfield and Colne Valley district employment showed a decline as compared with April and was much worse than a year ago. At Leeds a slight improvement was reported in the wholesale clothing section. At Morley employment showed a slight further decline and short time working was general. In the Heavy Woollen District employment continued bad generally but was slightly better than in April. In the rag and shoddy trade employment improved

slightly but remained very slack. In the blanket trade employment showed an improvement in Yorkshire and at Witney. Among flannel workers at Saddleworth employment was slightly better than in April, less short time being worked. At Rochdale a falling-off was reported. In the West of England employment remained fair on the whole. In the South of Scotland employment showed little general change and was slack.

Carpet Section.—An improvement, seasonal in character, was reported in some districts, but employment remained generally slack. The percentage unemployed at 16th May, 1938, was 17.0 compared with 20·1 at 4th April, 1938. On a comparable basis there was an increase of 12·2* in the percentage as compared with 24th

The following Tables summarise the information received from employers who furnished returns :-

		Number of Workpeopl		Total Wages paid to all Workpeople.			
cronics to have an account to the control of the co	Week ended 21st May, 1938.	Inc. (+) or Dec. (-) on a month before.	Index Figure. (Jan., 1926 = 100).	Week ended 21st May, 1938.	Inc. (+) or Dec. (-) on a month before.	Index Figure. (Jan., 1926; = 100.)	
Departments: Worsted Section: Wool Sorting and	Maria 10	Per Cent.	*Indian	£	Per Cent.	es despe	
Combing Spinning Weaving Other Depts Not Specified	8,683 34,218 15,133 9,997 1,371	+ 1.5 + 0.6 - 0.6 - 0.8 - 1.9	86·5 81·0 78·4 94·6 79·4	19,590 50,371 27,876 21,452 2,501	$\begin{array}{cccccccccccccccccccccccccccccccccccc$	67·1 75·2 69·7 78·3 55·3	
Total-Worsted	69,402	+ 0.2	82.0	121,790	- 0.5	72.3	
Woollen Section: Wool Sorting Spinning Weaving Other Depts Not Specified	869 11,374 19,971 13,491 1,814	- 1·3 - 1·4 - 3·0 - 1·7 - 2·0	70·4 81·6 85·6 81·4 77·0	1,813 23,225 33,401 28,821 3,292	- 3·9 - 1·8 - 4·7 - 2·4 - 4·0	69.7 84.9 81.4 79.3 67.9	
Total-Woollen	47,519	- 2.2	82-8	90,552	- 3.2	80:6	
CARPET SECTION	11,081	- 2.3	125.8	21,106	+ 4.4	127 - 4	
Total—Wool Textile Industry	128,002	- 0.9	84.7	233,448	- 1:1	78.7	

^{*} See footnote * on page 217.
† The figures given in the article do not take into account, in the case of the weaving departments, other forms of under-employment such as 'plaving for warps,' or tending one loom instead of two.
‡ Comparison of earnings is affected by changes in rates of wages.

The production of steel ingots and castings, as shown in returns from the British Iron and Steel Federation, amounted to 957,000 tons in May, 1938, as comp red with 938,600 tons in April, 1938, and with 1,047,300 tons in May, 1937.

[†] The figures relate to the number of shifts during which the works were in operation, taken in conjunction with the number of men employed. No account is taken of time lost by individuals owing to absenteeism, etc., and it is not intended to imply that the number of shifts shown were actually work d by all the men employed. Works closed are omitted in computing the a rerage number of shifts.

	TOUR	Number of Workpeop			Wages pa Workpeop	
C. In the last of	Week ended 21st May, 1938.	Inc. (+) or Dec. (-) on a month before.	Index Figure. (Jan., 1926 = 100).	Week ended 21st May, 1938.	Inc. (+) or Dec. (-) on a month before.	Index Figure. (Jan., 1926* = 100).
Districts:†		Per		N. 8809	Per	
WORSTED SECTION :		cent.	demander of	£	cent.	
Bradford	29,697	- 0.0	81.2	54,503	- 0.2	67.4
Huddersfield	6,918	+ 1.8	83.4	12,246	- 3.0	68.2
Halifax	7,661	+ 0.1	72.6	12,583	+ 0.2	66.6
Leeds	7,243	- 0.0	83.7	13,151	- 1.3	84.6
Keighley	6,591	+ 0.4	82.9	11,452	+ 1.7	82 · 2
Dewsbury, Bat-	3,133	- 1.0	95.0	4,330	+ 3.8	85.7
ley, etc	3,133	_ 10	33 0	4,550	1 30	
Total — West Riding West of England	61,243	+ 0.2	81.2	108,265	- 0.3	70.9
and Midlands	4,410	+ 2.6	87.8	7,559	+ 2.6	77.4
Lancashire	345	+ 1.5	119.9	641	+ 21.4	122.8
Scotland and N. of England	3,404	_ 2.9	93 · 4	5,325	- 9.1	116.9
Total—Worsted	69,402	+ 0.2	82.0	121,790	- 0.5	72.3
Woollen Section: Huddersfield Dewsbury, Bat-	12,194	- 3.2	88-4	24,505	- 7.1	77-8
ley, etc	8,996	- 0.5	74.9	16,309	+ 2.5	76-6
Leeds	6,662	- 2.0	86.1	13,750	+ 0.4	90.9
Vale Bradford	2,471 978	+ 2·1 + 2·1	100.8	5,461 2,028	+ 1·7 + 0·9	92·8 77·3
Total — West	STRIKE STRINGS	CARELSON,	G 1 200	1000 C	FR 1308310	1201 BN
Riding Lancashire	31,301 4,311	- 1·6 - 2·0	85·7 88·1	62,053 8,504	- 2·1 - 3·7	84·1 86·6
West of England, Midlands and	B NAME	40 280 133	TENNING.	ACTION OF THE	prothesis (4)	
Wales Scotland and N. of	3,365	- 1.3	78.3	6,202	+ 0.8	90.6
England	8,542	- 4.6	75.6	13,793	- 9.0	67.0
Total—Woollen	47,519	- 2.2	82 · 8	90,552	- 3.2	80.6
CARPET SECTION	11,081	- 2.3	125 · 8	21,106	+ 4.4	127 - 4
Total—Wool Textile Industry	128,002	- 0.9	84 · 7	233,448	- 1.1	78.7

The following Table shows, by districts and by departments, the percentage increases and decreases in the numbers employed in the week ended 21st May, 1938, by those firms who supplied returns for the purpose of the foregoing Table (excluding the carpet section), as compared with the week ended 9th April, 1938:—

Percentage Inc. (+) or Dec. (-) in numbers employed as compared with previous month (... signifies "no change":—without a figure,

	sign	signifies " few or no workpeople return					
all harder very make see all direction to have to harder and a great mark to have seed to have the property and the seed of th	Wool Sorting and Comb- ing.	Spinning.	Weaving.	Other Depts.	All Depts. (including not specified).		
WORSTED SECTION: Bradford Rest of W. Riding Rest of Gt. Britain	+ 2·2 - 2·1	+ 0·7 + 0·8 - 0·9	- 3·1 + 1·2 + 3·4	- 1·1 - 1·6 + 0·6	- 0·0 + 0·4 + 0·2		
TOTAL	+ 1.5	+ 0.6	- 0.6	- 0.8	+ 0.2		
Woollen Section: Huddersfield Heavy Woollen (Dews-	of the same	- 2.7	- 3.5	- 3.4	- 3.2		
bury, Batley, etc.) Leeds Rest of W. Riding Rest of Gt. Britain	=	$ \begin{array}{cccccccccccccccccccccccccccccccccccc$	$\begin{array}{rrrr} - & 2 \cdot 2 \\ - & 5 \cdot 0 \\ + & 2 \cdot 1 \\ - & 3 \cdot 1 \end{array}$	$\begin{array}{cccc} + & 0.1 \\ + & 1.1 \\ + & 2.0 \\ - & 3.1 \end{array}$	$ \begin{array}{rrr} & 0.5 \\ & 2.0 \\ & 2.1 \\ & 3.3 \end{array} $		
TOTAL.		- 1.4	- 3:0		- 2.2		

The following Table shows the number of men and of women (other than casuals) on the registers of 17 Employment Exchanges in the principal wool textile trade centres at 16th May, 1938:-

	Numbers (excluding Casuals) on the Registers at 16th May, 1938.								
Department.		olly ployed.	Temp Sto	Total.					
	Men.	Women.	Men.	Women.	AND THE STATE OF T				
Wool Sorting Wool Washing and	119	11	344	4	478				
Preparing Wool Combing	491 346	228 269	568 971	262 699	1,549 2,285				
Wool Carding Woollen Spinning	515 427	81 155	752 536	153 431	1,501 1,549				
Worsted Drawing and Spinning Woollen Winding and	333	1,645	560	3,974	6,512				
Warping Worsted Winding and	126	59	256	160	601				
Warping Woollen Weaving	73 191	429 960	230 430	1,124 2,537	1,856 4,118				
Worsted Weaving Other Processes	76 684	621 136	175 851	2,593 235	3,465 1,906				
TOTAL	3,381	4,594	5,673	12,172	25,820				

* Comparison of earnings is affected by changes in rates of wages.

† Most of the districts are indicated by the names of their principal towns, but neighbouring towns and areas are included in each case.

BOOT AND SHOE INDUSTRY.

EMPLOYMENT showed little general change between 4th April and 16th May and continued fairly good on the whole.

The percentage unemployed (including those temporarily stopped) among insured workpeople, aged 16-64, was 11·9 at 16th May, 1938, as compared with 11·7 at 4th April, 1938. On a comparable basis there was a decrease of about 3.2* in the percentage as compared with 24th May, 1937.

The following Table summarises the information received from those employers who made returns :-

mont devices maken		Number orkpeop		Total wages paid to all Workpeople.			
Districts.	Week	Inc. (Dec. (-		Week ended	Inc. (+) or Dec. (-) on a		
Section of the sectio	21st May, 1938.	Month before.	Year before.	21st May, 1938.	Month before.	Year before.	
England and Wales :— London Leicester	1,193 8,428	Per cent. + 0 · 7 - 1 · 7	Per cent 7.6 - 0.1	£ 2,678 20,222	Per cent 3·3 - 2·8	Per cent 9.4 + 2.1	
Leicester Country Dis- trict Northampton Higham, Rushden and	4,431 4,875	+ 0.3	+ 1.7	9,507 10,941	- 2·4 - 1·5	+ 0.8	
District Kettering and District Rest of Northants Stafford and District Norwich and District	5,853 4,545 1,310 2,460 5,567	$\begin{array}{c} + & 0 \cdot 9 \\ - & 0 \cdot 2 \\ - & 1 \cdot 4 \\ - & 0 \cdot 2 \\ + & 0 \cdot 6 \end{array}$	$ \begin{array}{rrrr} - & 2 \cdot 1 \\ - & 3 \cdot 4 \\ - & 2 \cdot 3 \\ - & 1 \cdot 0 \\ + & 2 \cdot 9 \end{array} $	14,603 11,136 3,174 5,049 11,092	+ 3·7 + 3·0 + 7·2 - 8·4 - 3·1	- 0·3 - 2·0 + 3·3 - 8·3 + 9·6	
Bristol, Kingswood and District Leeds and District Lancashire (mainly	1,137 1,385	+ 1·0 + 2·1	- 4·8 - 4·4	2,018 3,181	- 4·6 + 4·4	- 1·1 - 7·5	
Rossendale Valley) Birmingham and District	6,688 858	+ 1.3	- 3·7 + 1·4	14,206	+ 4·8 -10·2	+ 4.9	
Other parts of England and Wales	4,756	- 1.1	- 2.0	9,509	+ 8.2	_ 2.	
England and Wales	53,486	+ 0.0	- 1.3	118,948	+ 0.3	+ 0.	
Scotland	1,934	+ 1.6	- 1.8	3,859	- 3.2	- 3.	
Great Britain	55,420	+ 0.1	- 1.3	122,807	+ 0.2	+ 0.	

Returns from firms employing about 54,700 workpeople in the week ended 21st May, 1938, showed that $38\frac{1}{2}$ per cent. of these workpeople were on short time in that week, losing nearly $8\frac{1}{2}$ hours each on the average, while nearly $15\frac{1}{2}$ per cent. were on overtime, to the extent of $3\frac{1}{2}$ hours each on the average. Short time was extensively worked in the Bristol and Kingswood district and at Northampton, Stafford and Leicester.

Employment in London showed a slight improvement; it was fair in East London and fairly good in North London.

At Leicester seasonal slackness caused a slight decline in employment, which was fair. Employment continued fairly good in the Leicestershire county districts.

Employment improved at Northampton but short time was still considerable. In the Higham and Rushden district employment showed some improvement and was good; at Kettering it remained fair. At other centres in the Northamptonshire country district employment declined slightly but continued fair.

At Stafford there was a slight decline in employment with much short time. Employment showed little change at Norwich and

In the Bristol and Kingswood district employment generally remained slack, much short time being worked. At Leeds there was a slight improvement and employment was moderate. In the Lancashire slipper trade employment improved slightly but remained poor at Bacup.

Employment was fairly good at Kilmarnock; it remained very slack at Maybole and Edinburgh.

The following Table shows the numbers of men and of women (other than casuals) on the registers of 53 Employment Exchanges in the principal centres of the boot and shoe industry at 16th May,

osa nud women (orbic	Numbers (excluding casuals) on the Registers at 16th May, 1938.							
Department.		holly aployed.	Tem Sto	Total.				
	Men.	Women.	Men.	Women.				
Boot and Shoe M'f're:	A STATE OF A	A Charles	No. of Street	Joenste	400			
Preparing Dept	118	29	86	22	255			
Rough Stuff Dept	273	17	179	18	487			
Clicking Dept	598	6	941	7	1,552			
Closing Dept	9	598	15	1,068	1,690			
Making Dept	1,333	29	1,060	97	2,519			
Finishing Dept	924	309	599	235	2,067			
Slipper Making	167	234	447	621	1,469			
Clog Making	17	2	5	2	26			
Repairing and Hand	A Section	304,30	A CONTRACTOR OF THE PARTY OF TH	1 USB 10	TAA			
Sewn Work	676	tedla.	66	1	744			
Total	4,115	1,225	3,398	2,071	10,809			

* See footnote * on page 217.
† Comparison of earnings is affected by changes in rates of wages.

BRICK INDUSTRY.

EMPLOYMENT during May showed little change and continued fairly

The percentage unemployed (including those temporarily stopped) among insured workpeople, aged 16–64, was 8·4 at 16th May, 1938, the same as at 4th April, 1938. On a comparable basis there was an increase of about 0.9* in the percentage as compared with

The following Table summarises the information received from those employers who furnished returns :-

	Numbe	er of Worl	kpeople.	Total Wages paid to all Workpeople.			
Districts.	Week ended 21st	Dec. (-) on a Month Year		Week			
Aug of the second of the secon	May, 1938.			21st May, 1938.	Month before.	Year before.	
Midlands and East-		Per cent.	Per cent.	£	Per cent.	Per cent.	
ern Counties	9,295	+ 2.2	- 0.7	27,172	+ 3.0	+ 0.2	
Rest of Great Britain	3,857	+ 0.8	- 1.1	10,637	+ 0.3	- 0.2	
Total	13,152	+ 1.8	- 0.8	37,809	+ 2.2	+ 0.1	
The same of the sa			No. 1879-1-1 67	I a land to the	was and and the		

Returns from employers relative to short-time and overtime working showed that, of 13,102 workpeople employed by firms furnishing information, nearly 4 per cent. were working overtime to the extent of about 6½ hours each on the average. The amount of short-time working was very small.

BUILDING.

EMPLOYMENT continued to improve between 4th April and 16th May, and was fair on the whole. Compared with a year ago, however, there was a slight increase in the numbers unemployed among all classes of workers.

As regards individual occupations, employment was moderate with slaters and tilers and fair with other classes of skilled operatives. With labourers to skilled occupations and builders' labourers employment was moderate; there was, however, a considerable amount of unemployment among navvies and general labourers and certain other occupations.

The following Table shows the numbers and percentages unemployed (including those temporarily stopped) among insured workpeople, aged 16–64, at 16th May, 1938, and the increases or decreases compared with a month before and a year before*:-

1811 1813 1 1811 1 1813 1 1813 1 1813 1 1813 1 1813 1	Esti- mated Numbers aged 16-64 Insured	ployed	Numbers included in previous column who were	Per- centage Unem-	Increase (+) or Decrease (-) in Percentages as compared with a					
TOTAL TOTAL SERVICE	at July,	at 16th May, 1938.	Temporarily Stopped.	ployed.	Month	Year before.*				
Occupations. Carpenters Bricklayers Masons Slaters and Tilers Plasterers Painters Plumbers Labourers Labourers Danders Danders Labourers Danders Dande	146.150 102,300 21,700 9,060 36,100 138,940 42,930	8,631 6,962 1,544 1,054 3,117 9,846 3,771	254 237 77 98 98 170 171	5.9 6.8 7.1 11.6 8.6 7.1 8.8	- 0.6 - 0.3 - 1.0 - 1.0 - 0.5 - 1.3	+ 0·2 + 2·7 + 1·0 + 1·8 + 1·0 + 0·2 + 1·2				
Builders' Labourers Navvies, etc., and General Labourers All other occupa- tions	299,580 106,520 132,010	34,700 30,421 26,555	1,028 654 1,166	28·6 20·1	- 0·2 - 0·5 - 0·5	+ 0·8 + 3·6 + 1·7				
DIVISIONS. London South-Eastern South-Western Midlands North-Eastern North-Eastern Northern Sootland Wales Northern Ireland	240,230 139,500 114,030 128,290 86,760 124,540 50,370 96,190 34,010 21,370	30,607 11,709 8,956 11,716 9,137 19,783 7,684 11,632 7,508 7,869	72 58 142 907 728 855 346 638 190	12·7 8·4 7·9 9·1 10·5 15·9 15·3 12·1 22·1 36·8	- 0.5 - 0.3 + 0.1 - 0.5 - 1.3 - 1.0 - 1.6 - 2.2	+ 1·2 + 2·3 + 2·4 + 1·2 + 1·1 + 0·9 - 2·9 - 1·5 + 2·4				
Great Britain and Northern Ireland	1,035,290	126,601	3,953	12.2	- 0.5	+ 1.2				

BUILDING PLANS APPROVED.

Returns as to the estimated cost of buildings for which plans were approved during May have been received from 142 Local Authorities (representing towns with a population of 17,545,000 in 1931). The returns show that, in May, 1938, plans were passed for buildings with an estimated cost of £9,045,900, compared with £9,095,400 in May,

An analysis of the figures for May, 1938, by districts and by classes of buildings, is given on page 244 of this issue.

* See footnote * on page 217.

POTTERY INDUSTRY.

EMPLOYMENT in North Staffordshire showed some improvement. but was still slack on the whole. At Bristol and at Derby employment continued good.

The percentage unemployed (including those temporarily stopped) among insured workpeople, aged 16-64, was 16·8 at 16th May, 1938, as compared with 18·4 at 4th April, 1938. On a comparable basis there was an increase of about 4·1* in the percentage as compared

The following Table summarises the information received from those employers who furnished returns:-

Sport or and		Number o Vorkpeopl			Total Wages paid to all Workpeople.					
TOTAL PROPERTY	Week ended 21st		(+) or -) on a	Week	Inc. (+) or Dec. (-) on a					
	May, 1938.	Month before.	Year before.	21st May, 1938.	Month before.	Year before.				
BRANCHES. China Earthenware Other Branches (including unspecified)	1,940 6,610 2,213	Per cent. + 1·2 + 0·2 - 2·4	Per cent 4.0 - 2.6 - 4.5	£ 3,299 12,607 4,197	Per cent 4·2 + 0·1 - 0·1	Per cent 8·1 - 6·5				
TOTAL	10,763	- 0.2	- 3.3	20,103	- 0.7	- 7.1				
DISTRICTS. North Staffordshire Other Districts	8,450 2,313	+ 0.1 - 1.2	- 3·5 - 2·3	14,523 5,580	- 0·0 - 2·4	- 7·3 - 6·7				
TOTAL	10,763	- 0.2	- 3.3	20,103	- 0.7	- 7.1				

Returns from employers relative to short-time working showed that of 10,283 workpeople employed by firms making returns, 3,009, or nearly 29½ per cent., were working on an average 7½ hours less than full time in the week ended 21st May, 1938; on the other hand, 529, or about 5 per cent. were working overtime to the extent of about $5\frac{1}{2}$ hours each on the average.

PAPER MANUFACTURE, PRINTING AND BOOKBINDING.

EMPLOYMENT in the paper-making industry showed a further decline between 4th April and 16th May and was moderate generally; short-time working was reported in many districts.

In the letterpress printing industry employment showed little change as compared with the previous month and continued good. At Bradford and Leeds, however, it was moderate; while at some centres, including Liverpool, it was reported as slack. Employment with electrotypers and stereotypers was good generally.

In the lithographic printing industry employment showed a slight decline as compared with April, but was fairly good on the whole. With lithographic artists it was fair.

In the bookbinding industry employment showed an improvement as compared with the previous month, and was better than

The percentage unemployed (including those temporarily stopped) among insured workpeople, aged 16-64, in the paper and paper-board industries was 11.6 at 16th May, 1938, as compared with 9.7 at 4th April, 1938. The corresponding figures for the cardboard box, paper-bag and stationery industries were 6.9 at both dates, and for the printing and bookbinding industries, 6.9 and 7.1. On a comparable basis there were increases in the percentages as compared with 24th May, 1937,* of about 7.5, 2.6 and 0.8, respectively.

The following Table summarises the returns from the various trade

arron in ranco controls	No. of Members of Unions		Percentag ployed at			e(+)or ase(-)
- Wali baqqida	at end of May, 1938.	May, 1938.	April, 1938.	May, 1937.	Month before.	Year before.
Letterpress Printing:	30 (34)	est.		0	Soft Logi	being.
London Northern Counties, Yorkshire, Lanca-	37,023	3.0	3.5	2.9	-0.5	+ 0.1
shire and Cheshire Midlands and East-	13,971	6.0	6.0	6.0		
ern Counties	7,959	2.7	3.0	2.9	-0-3	- 0.2
Scotland	5,306	2.3	2.2	4.3	+0.1	- 2-0
Other Districts	11,358	2.2	2.2	2.8		- 0.6
Total	75,617	3.4	3.6	3.6	-0.2	- 0.2
Lithographic Printing Bookbinding Printing and Book-	12,063 8,286	5·2 3·5	4.9	4.4 5.3	+0.3	+ 0.8
binding (branches not distinguished)	34,472	1.7	1.6	1.4	+0.1	+ 0.3

DOCK AND RIVERSIDE LABOUR.

EMPLOYMENT showed a slight improvement between 4th April and 16th May, but was still slack; it was worse than in the corresponding period last year.

The percentage unemployed (including those temporarily stopped) among insured workpeople, aged 16–64, in dock, harbour, river and canal service was 27.0 at 16th May, 1938 as compared with 27.5 at 4th April, 1938. On a comparable basis there was an increase of about 2.8* in the percentage as compared with 24th May, 1937.

* See footnote * on page 217.

In harbour, river and canal service, the percentage unemployed was 10.9 at 16th May, 1938, as compared with 10.5 at 4th April, 1938; in dock, wharf and lighterage (port transport) service, the corresponding figures were 29.9 and 30.5 respectively.

THE MINISTRY OF LABOUR GAZETTE.

London.-Employment remained moderate generally. The following Table shows the average daily number of dock labourers employed at docks and wharves in respect of which returns were received :-

	Average I Docks at	Average Daily Number of Labourers employed in Docks and at Principal Wharves in London.											
	I	n Docks.		Total.									
Period.	By the Port of London Authority or through Contractors.	By Ship- owners, etc.	Total.	At Wharves making Returns.	Docks and Principal Wharves.								
Week ended— 7th May, 1938 14th ,, ,, 21st ,, ,,	3,619 3,744 3,537 2,923	1,710 2,398 1,936 1,657	5,329 6,142 5,473 4,580	5,768 5,760 5,630 5,457	11,097 11,902 11,103 10,037								
Average for 4 weeks ended 28th May, 1938	3,456	1,925	5,381	5,654	11,035								
Average for April,	3,243	1,898	5,141	6,032	11,173								
Average for May,	3,997	2,011	6,008	5,897	11,905								

Tilbury.—The average daily number of dock labourers employed during May was 950, as compared with 1,023 in April, 1938, and with 1,050 in May, 1937.

North-East Coast.—Employment showed some decline, but was moderate on the whole.

Mersey.—Employment at Liverpool showed little change; at Garston there was a seasonal decline. At Salford employment declined sharply, and was poor.

The average weekly number of dock labourers registered at the clearing houses under the Liverpool Docks Scheme as employed in the four weeks ended 27th May, 1938, was 11,851, compared with 11,410 in April, 1938, and with 12,660 in May, 1937. The average weekly amount of wages paid to these men through the clearing houses was £32,196 in the four weeks ended 27th May, 1938, compared with £28,021 in April, 1938, and with £34,600 in May, 1937.

Other Ports in England and Wales.—Employment at Cardiff and Swansea improved with coal trimmers and was fair on the whole. At Bristol and Avonmouth it continued very quiet. Employment at Plymouth remained fair generally; at Southampton it declined slightly, but was still moderate.

Scottish and Irish Ports.—Employment at Glasgow showed some decline, and at Leith there was little change; it was moderate at both ports. At Dundee and Grangemouth, employment declined and was slack; at Belfast it declined further, but was still fair.

SEAMEN.

EMPLOYMENT among seamen showed a slight improvement but continued slack generally. The percentage unemployed (including those temporarily stopped) among insured workpeople, aged 16-64, in shipping service was 24·0 at 16th May, 1938, as compared with 25·2 at 4th April, 1938. On a comparable basis there was an increase of about 3.4* in the percentage as compared with 24th May, 1937.

The following Table shows the number of seamen shipped† in

British registered foreign-going vessels at the undermentioned ports of Great Britain and Northern Ireland:—

Opposite Charles Charles	N	umber of	Seament s	hipped in			
Principal Ports.	May,		+) or -) on a	Five Months ende			
William Control	1938.	Month before.	Year before.	May, 1938.	May, 1937.		
ENGLAND AND WALES:			2.00.5				
Liverpoolt	10,041	+ 822	+ 1,362	41,848	43,218		
Manchester	690	- 37	+ 119	3,315	2,996		
London	8,560	+ 1,296	- 121	38,790	39,188		
Southampton	5,203	- 294	- 524	24,454	25,764		
Tyne Ports	1,630	- 545	- 43	8,877	8,432		
Sunderland	335	+ 24	+ 127	1,277	1,023		
Middlesbrough	228	+ 29	- 96	1,093	1,200		
Hull	1,005	- 15	+ 112	4,828	4,541		
Bristol§	636	- 66	- 83	3,646	3,786		
Newport, Mon	568	+ 117	+ 253	2,724	2,157		
Cardiff	1,598	- 220	+ 132	9,980	9,749		
Swansea	868	+ 114	+ 113	3,889	3,952		
SCOTLAND:		1. 1.00	. 000	7 400	1,111		
Leith	425	+ 142	+ 229	1,409	1,111		
Kirkcaldy, Methil	THE PERSON NAMED IN		240	1,174	1,256		
and Grangemouth	134	- 125	- 146				
Glasgow	3,212	+ 1,134	+ 20	11,573	12,174		
NORTHERN IRELAND: Belfast	174	- 24	- 74	964	1,156		
Total for above Ports	35,307	+ 2,352	+ 1,380	159,841	161,703		

^{*} See footnote * on page 217.
† It will be understood that the numbers given are the numbers of separate ngagements, and not of separate individuals.
† Including Birkenhead and Garston.
† Including Avonmouth and Portishead.

| Including Barry and Penarth.

NUMBERS ON THE REGISTERS IN THE PRINCIPAL TOWNS.

THE Table below shows for each of the Employment Exchange administrative areas in Great Britain and Northern Ireland, and for the principal towns therein, the number of unemployed persons registered at Employment Exchanges on 16th May, 1938:-

out of our box	100	Inc. (+) or Dec. (- in totals as compared with					
Агеа.		Men.	Wo- men.	Juven- iles.	Total.	4th Apr., 1938.	24th May. 1937•.
ondon Division		157,359	47,862	8,082	213,303	- 2,392	+ 61,130
South-Eastern Division		66,999	16,340	5,069	88,408		
Brighton Chatham		3,255 1,822	1,138	186 295	4,579 2,771		
Ipswich		2,297 5,391	326	167	2,790	+ 58	+ 850
Norwich Reading		1,830	534	150 94	6,400 2,458	- 140	+ 30
Rest of Division	on	52,404	12,829	4,177	69,410	- 2,658	+ 21,580
Division		61,914	12,414	4,784	79,112		+ 10,640
Bristol Plymouth		11,255	1,969	812 250	14,036 6,218	+ 26	- 70
Portsmouth Southampton		4,562 5,329	854 686	439 198	5,855 6,213	- 720	
Swindon		763	127	172	1,062	+ 127	+ 230
Rest of Division		35,731 148,092	7,084 53,257	2,913 8,306	45,728 209,655	+ 4,593	+ 73,330
Birmingham Coventry		21,879	53,257 9,359 1,237	506 229	31,744 5,203		+ 17,580 + 2,670
Cradley He		is afgre	\$2855EEE	MARCH	355		102112530
and Haleso Derby	wen	2,701 2,846	1,034 760	123 175	3,858 3,781 12,231		+ 2,180 + 1,620
Leicester Northampton		6,848 2,614	5,104	279 75	12,231 3,536	+ 336 - 195	
Nottingham		10.676	3,150	553	14,379	+ 1,486	+ 4,470
Smethwick Stoke-on-Tren	t	1,740 13,629	1,231 6,320	111 479	3,082 20,428	+ 263 - 134	+ 1,840 + 5,130
Walsall		4,308 1,768	1,205	226	5,739 2,336	+ 340	
West Bromwie Wolverhampte	on	3,622	1,553	321	5,496	+ 171	+ 1,980
Rest of Division North-Eastern	ac	71,724	20,971	2 2 2 2 2 3	97,842	- 86	+ 32,310
Division Barnsley	:::	146,641 7,062	49,072	10,197 580	205,910 8,348	+ 15,153 $+$ 1,522	
Bradford		11,248	7,806	609	19,663	+ 1,061	+ 8,520
Dewsbury Doncaster	:::	2,209 2,907	1,114	559	3,434 4,032	- 423	- 1,26
Grimsby Halifax		5,308 2,664	675 1,724	602	6,585 4,492	- 282	
Huddersfield		3,707	3,444	443	7,594 15,468		+ 4,54
Hull Leeds	:::	13,090 14,470	1,448 4,994		15,468	- 410	+ 4,060
Lincoln Rotherham		1,852 4,499	439 346	164	2,455	+ 57	+ 140 + 1,150
Sheffield		16,938	3,846	694	5,146 21,478	1,420	+ 3,92
Wakefield York	:::	3,034 2,424	1,032 811		4,364 3,314	+ 38	+ 89
Rest of Divisi	on	55,229	20,121		79,863	+ 10,602	+ 15,18
North-Western Division		256,464	128,600	21,305	406,369		+ 108,930
Accrington Ashton-u-Lyn	e	3,057 3,413	2,942 1,943		6,349 5,560	+ 693	
Barrow	•••	1,925 6,870	312	144	2,381 8,183	- 20	$\begin{array}{cccccccccccccccccccccccccccccccccccc$
Birkenhead Blackburn	:::	7,251	9,674	732	17,657	+ 1,116	+ 7,39
Blackpool Bolton		4,167 8,139	2,653 5,709		7,020	+ 683	+ 6,97
Burnley		5,672	5,829 2,068	380	11,881 4,776	1.313	
Bury Chorley		2,545 2,005	1,800	204	4,009	+ 516	+ 1,48
Liverpool Manchester		61,374 28,662	10,095		76,859 43,135	-1,281	+ 10,09
Nelson Oldham		2,837 11,385	2,421 6,662	196 470	5,454 18,517	+ 1,447	
Preston		4,750	4,911	693	10,354	+ 2,015	+ 4,33
Rochdale St. Helens		4,857 5,912	3,530 603	748	8,752 7,263	+ 135	+ 1,28
Salford		9,159	4,963 3,813	507	14,629 9,027		
Stockport Warrington		4,910 3,749	751	339	4,839	- 289	+ 1,84
Wigan Rest of Divisi	on	8,190 65,635	3,360 40,553		12,244 112,898	+ 10,199	+ 37,70
Northern Division	m	124,187 1,951	11,136 293		148,979 2,539	+ 4,462	$\begin{vmatrix} + & 1,94 \\ - & 2 \end{vmatrix}$
Darlington Gateshead		6,126	927	637	7,690	- 224	1 1
Hartlepools Middlesbrough		5,545 9,264	440 657		6,689 10,831		
Newcastle-on- Tyne		13,966	2,290	1,044	17,300	- 171	
South Shields		7,976	470	788	9,225 6,155	+ 20	$\frac{1}{3} + \frac{39}{73}$
Stockton-on-7 Sunderland		5,108 13,110	1,284	1,368	15,762	- 539	- 10
Rest of Divisi		61,150 181,716	51.445	16,737	72,788 249,898	- 9,999	+ 22,93
Aberdeen		5,878 1,708	1,296 533	345	7,519 2,494	- 1,056 - 14!	$\frac{5}{5} + \frac{57}{19}$
Clydebank Dundee		9,807	8,336	1,075	19,218	+ 76.	$\begin{array}{cccccccccccccccccccccccccccccccccccc$
Edinburgh Glasgow‡		14,868 57,088	3,432 14,350	3,842	75,280	- 5,41	7 1,22
Greenock	•••	4,487 3,868	898	520		- 39:	$\begin{vmatrix} 1 & 2,37 \\ 4 & 13 \end{vmatrix}$
Motherwell Paisley		3,456	1,364	388	5,208	183	3 + 97
Port Glasgow Rest of Divisi		1,408 79,148	345 20,296	9,012	1,925	_ 2.82	5 + 19,24
Wales Division		152,280		15,074	177,171	+ 7,980	9 + 94
Cardiff Llanelly		10,607 4,795	322	581	5,698	+ 16	4 + 3,12
Newport		6,751 11,849	1,122		14,420	+ 1,28	4 + 4,09
Swansea Rest of Divis		118,278	6,497	11,494	136,269 89,955	+ 6,27	$4 + 22,90 \\ + 23,22$
Northern I reland Belfast		54,581 26,323	28,987 15,673	3,759	45,755	1,12	0 + 11,36
Londonderry		3,572 1,651	1,551	481	5.604 3.442		$\frac{3}{3} + \frac{56}{1,16}$
Lurgan Lisburn		1,159	933	100	2,192	25	6 + 78
Newry Rest of North		2,184	S. 40 424	REDUCE	25.25.15.10	BILLING S	对导线进行7号
Ireland		19,692	15 1 1 1 1 1 1 1 1 1 1 1 1 1 1 1 1 1 1	-	1		
Great Britain a	11	DESCRIPTION OF THE PARTY OF THE	0 MARCH 315 MARCH 45	THE RESERVE OF THE PARTY OF	1,868,760	+ 26,64	E 1 101 80

^{*} See footnote * on page 217. † Comparable figures are not available 1. The figures for Rutherglen are included. [Percentage rates of unemployment for about 760 Towns in Great Britain are given in the monthly "Local Unemployment Index."]

COMPOSITION OF UNEMPLOYMENT STATISTICS: GREAT BRITAIN

June, 1938.

ANALYSIS FOR 16TH MAY, 1938. Mεn (18 years (under and over). 18 years). Women (18 years (under and over). 18 years). A. Insured on Register:

1. Claims admitted for insurance benefit:

(a) General scheme ...

(b) Agricultural scheme

2. Unemployment allowances authorised:

(a) Excluding insurance benefit claimants*...

(b) Insurance benefit claims disallowed...

3. Claims under consideration

4. Others not in receipt of 21,158 | 275,790 | 20,408 | 1,000,529 587 | 3,287 | 261 | 19,921 2,066 36,046 474,748 1,820 514,680 2,568 1,527 56 37,452 2,672 10,749 1,899 52,772 4. Others not in receipt of benefit or allowances:
(a) aged 16-64
(b) aged 14 and 15 42,367 1,909 6,573 28,307 B. Others on Register:

5. Unemployment allowances authorised ...
6. Applications under consideration ...
7. Not in receipt of allowances: 15,270 479 5,787 994 22,530 367 191 23 52 633 (a) aged 16 and over.. (b) aged 14 and 15 ... 47,121 26,415 1,688 18,259 10,827 — 3,253 15,588 23,921 C. Total on Register ... 1,295,652 | 48,072 | 379,943 | 55,138 | 1,778,805 D. Insured Unemployed:—
Aged 16-64:
8. Number on Register
(items 1-3 and 4(a))...
9. Two-months file † ...
28,248
10. Special Schemes —
claimants to benefit 2,261 28,482 355,706 27,402 1,667,684 1,919 33,895 2,523 66,585 260 Total aged 16-64 ... 1,286,603 30,409 389,861 29,932 1,736,805 11. Aged 14 and 15:
(a) Item 4 (b) ...
(b) Two-months file... 6,573 1,889

The figures relating to insured persons on the register include the following numbers of workers previously in domestic employments which first became insurable on 4th April, 1938: -202 men, 2 boys (16-17), 2 boys (14-15), 201 women, 32 girls (16-17) and 15 girls (14-15). The corresponding figures for the two months file were 20 men, 2 boys (14-15), 73 women, 11 girls (16-17) and 8 girls

Total aged 14-64 ... 1,286,603 38,871 389,861 40,445 1,755,780

APPLICANTS FOR INSURANCE BENEFIT AND UNEMPLOYMENT ALLOWANCES.

Division.	Men 18-64.	Boys 16 & 17.	Women 18-64,	Girls 16 & 17.	Total 16-64.						
CLA	IMS ADMIT	TED FOR INS	URANCE BE	ENEFIT.‡							
		G	eneral Sche	me.	130						
London South-Eastern South-Western Midlands North-Eastern North-Western Northern	107,761 40,509 37,388 95,745 85,106 131,309 44,863	1,676 939 660 2,464 2,219 4,625 1,756	36,112 9,175 7,339 44,879 39,659 97,345 6,251	1,039 913 757 2,523 2,957 5,983 1,335	146,588 51,536 46,144 145,611 129,941 239,262 54,205						
Scotland Wales	70,809 69,683	3,280 3,539	29,435 5,595	3,806 1,095	107,330 79,912						
Great Britain	683,173	21,158	275,790	20,408	1,000,529						
THE PARTY OF THE P	Agricultural Scheme.										
London South-Eastern South-Western Midlands North-Eastern North-Western Northern Scotland Wales Great Britain	391 4,709 1,735 1,691 2,339 971 602 2,103 1,245	10 123 65 38 74 32 41 132 72	180 1,209 60 175 1,104 55 113 369 22	4 65 7 6 116 3 23 31 6	585 6,106 1,867 1,910 3,633 1,061 779 2,635						
		587	3,287	261	19,921						
1	NS AUTHOR	ISED FOR U	NEMPLOYME	NT ALLOWA	NCES.						
London South-Eastern South-Western Midlands North-Eastern North-Western North-Western South-Western Worth-Western Worthern Seotland Wales	33,560 15,807 15,846 40,362 48,202 103,772 70,659 94,763 69,615	12 48 15 25 67 628 455 907 478	3,462 1,565 1,054 2,231 2,696 14,912 2,169 12,965 2,306	9 50 36 25 139 412 549 1,067	37,043 17,470 16,951 42,643 51,104 119,724 73,832 109,702 72,982						
Great Britain	492,586	2,635	43,360	2,870	541,451						

* These exclusions represent (a) insurance benefit claimants in receipt of unemployment allowances in supplementation of benefit (numbering 7,934 at 16th May, 1938); and (b) persons disqualified for short periods from receiving benefit, who are shown in line 2 (b) of the Table.

† See explanation on page 226.

‡ Including 7,934 persons for whom payment of unemployment allowances in supplementation of benefit had been authorised.

§ Including 4,241 persons, disqualified for short periods from receiving benefit, who had applications authorised for unemployment allowances.

PERIODS OF REGISTERED UNEMPLOYMENT.

ANALYSIS IN RESPECT OF PERSONS APPLYING FOR INSURANCE BENEFIT OR UNEMPLOYMENT ALLOWANCES THE following Table gives an analysis, according to the length of their last spell of registered unemployment, of persons aged 16-64, applying for insurance benefit or unemployment allowances (including those applicants whose position in relation to insurance benefit and unemployment allowances had not been determined), who were registered at Employment Exchanges in Great Britain as unemployed on 16th May, 1938. Corresponding particulars are not available in respect of persons, registered as unemployed, who were not applicants for insurance benefit or unemployment allowances.

Of the persons who had been on the register for extended periods a proportion, which will increase as the period on the register increases, will have had one or more short spells of employment, lasting not more than three days each, during such periods.

estiment.	App	licants, age	ed 16-64, w	ho had be	en on Regi	ster	
SOOSTBUT SOLVERSON SOOSTBUT SO	than 3		han but less but less but less than 6 than 9 than 12				
Tentent gen her Sentons	(1 (1) (1) (1) (2) (1) (1) (1)	N	UMBERS.	PROPERTY OF STREET	THE PERSON NAMED IN		
Men, 18-64 Boys 16-17 Women 18-64 Girls 16-17	702,088 23,364 240,214 22,024	148,790 2,484 52,354 2,602	85,756 843 18,894 728	50,538 404 7,123 259	257,969 296 20,347 198	1,245,141 27,391 338,932 25,811	
Total	987,690	206,230	106,221	58,324	278,810	1,637,275	
Service Co.	a white web	PER	CENTAGES	3.		Missell.	
Men 18-64 Boys, 16-17 Women 18-64 Girls 16-17	56·4 85·2 70·9 85·3	11.9 9.1 15.4 10.1	6·9 3·1 5·6 2·8	4·1 1·5 2·1 1·0	20·7 1·1 6·0 0·8	100·0 100·0 100·0 100·0	
Total	60.3	12.6	6.5	3.6	17.0	100.0	

Of the 987,690 applicants who had been on the register for less than 3 months, approximately 789,000 or 48.2 per cent. of the total number of applicants had been on the register for less than 6 weeks. Figures for men and women for 28th February, 1938, analysed by age in greater detail, are given on pages 212 and 213, and 232 to 234.

UNEMPLOYMENT FUND. GREAT BRITAIN.

The following Table shows approximately the income and expenditure of the Unemployment Fund* for the periods stated:—

	Four weeks ended 28th May, 1938.	Five weeks ended 30th Apr., 1938.	Five weeks ended 29th May, 1937.
(1) General Account. Contributions received from:—	e l	£	
Employers	1,717,000	2,053,000	2,080,000
Employed persons Exchequer (" Equal thirds ")	1,680,000	2,013,000	2,041,000
Miscellaneous Receipts	1,697,000	2,020,000	2,057,000 1,000
Total income	5,331,000	6,108,000	6,179,000
Benefit Cost of Administration Accrued Charge for Debt Service† Miscellaneous Payments	3,839,000 400,000 297,000 40,000	4,799,000 495,000 372,000 65,000	2,814,000 444,000 481,000 45,000
Total Expenditure	4,576,000	5,731,000	3,784,000
Debt Outstanding†	82,246,000	82,246,000	103,980,000
(2) Agricultural Account. Contributions received from :— Employers	53,000	43,000	azona 1
Employed Persons	52,000	43,000	43,000 43,000
Exchequer (" Equal thirds")	53,000	43,000	43,000
Miscellaneous Receipts	8,000	2,000	-
Total Income	166,000	131,000	129,000
Benefit	50,000	55,000	20,000
Cost of administration	20,000	16,000	29,000 16,000
Miscellaneous Payments	-	1,000	118 70
Total Expenditure	70,000	72,000	45,000

UNEMPLOYMENT ALLOWANCES (GREAT BRITAIN).

As from 1st April, 1937, the cost of unemployment allowances is met from the Unemployment Assistance Fund which is reimbursed by the Exchequer. For the period of four weeks ended 28th May, 1938, expenditure on these allowances (excluding the cost of administration) amounted to approximately £2,753,000 as compared with £3,421,000 during the five weeks ended 30th April, 1938, and £3,700,000 during the five weeks ended 29th May, 1937.

* A detailed account of the Fund is presented to Parliament annually (see H.C. 49 of 1938, for the period ended 31st March, 1937).

† Statutory provision was made for the repayment (including interest) of the debt outstanding on 1st July, 1934 (amounting to £105,780,000) by half-yearly payments of £2,500,000 commencing on 30th September, 1934. Under the Unemployment Insurance Act, 1938, an additional sum of £20,000,000 was repaid on 31st March, 1938, and, thereafter the half-yearly payments are reduced to £2,006,259.

UNEMPLOYMENT AMONG INSURED PERSONS AT 16th MAY, 1938.

INDUSTRIAL ANALYSIS.

The statistics here presented show, industry by industry, the estimated number of persons, aged 16-64, insured against unemployment at July, 1937, and the total number and percentage of such persons unemployed on 16th May, 1938, distinguishing those wholly unemployed (i.e., out of a situation) from those temporarily stopped (i.e., suspended from work on the understanding that they were shortly to return to their former employment).

The Unemployment Insurance Acts provide, subject to certain exceptions, for the compulsory insurance against unemployment of substantially all employed persons. The principal classes of excepted employments are indoor private domestic service, employment otherwise than by way of manual labour at a rate of remuneration exceeding in value £250 a year, employment as female professional nurse, and, subject to certain qualifications, employment in the teaching profession and in the police forces. Employment under public or local authorities, railways and public utility companies may, in certain circumstances, also be excepted. Persons aged 65 and over, and certain other classes, are excluded from insurance. The Unemployment Insurance Acts do not apply to persons serving in an established capacity in the permanent service of the Crown. Prior to September, 1934, juveniles under 16 years of age were also excepted, and they are excluded from the statistics in these Tables; particulars of the numbers of these juveniles recorded as unemployed at 16th May, 1938, are, however, given on page 230.

An unemployment book, on which is recorded the industry in which he is employed, is issued to every insured person, and this book must be lodged at an Employment Exchange whenever the insured person makes a claim for unemployment benefit or for an unemployment allowance, or registers as unemployed without claiming benefit or an allowance.

The files of "lodged" books at the Employment Exchanges thus furnish for each industrial group a record of the unemployment of insured persons. In arriving at this figure the books of those persons who are known to be working in an uninsured trade, or to be sick or deceased, or to have gone abroad, are excluded. Where

information on these points is lacking, the books remain in the "lodged" files, and are included in the statistics of unemployment, for a period of two months from the date on which the insured person was last in touch with the Exchange.

The numbers unemployed given in the following Tables relate only to persons aged 16-64, insured against unemployment. They include insured persons of those ages maintaining registration at Employment Exchanges, together with those whose unemployment books remain lodged in the "two months" file referred to above. The figures given on pages 217 and 218 relating to persons registered at Employment Exchanges include uninsured as well as insured persons who are maintaining registration for employment, but not insured persons whose books are in the two months file. A Table showing the composition of the two series of figures is given on page 225.

Insured persons who are disqualified for the receipt of unemployment benefit under the trade dispute disqualification are not included in the numbers unemployed, unless they are definitely maintaining

registration for other employment.

The estimated numbers of insured persons in each industry are computed once a year, in November, on the basis of information obtained at the annual exchange of unemployment books. The figures relate to the beginning of July, and similar statistics are not available for other dates in the year. In considering the figures on pages 228 and 229 it should be borne in mind that, in the case of individual industries, the percentage rates of unemployment at April, and May, 1938, have been calculated on the basis of the estimated numbers of insured persons at July, 1937, while the figures for May, 1937, used for the purpose of comparison, are calculated on the basis of the estimated numbers insured at July, 1936 (see, however, footnote § on page 229 regarding the percentage for all industries and services combined). In an industry in which a relatively large change occurred between July, 1936, and July, 1937, in the estimated number of insured workpeople, this change may have an important effect on the relative percentage rates of unemployment.

			GREAT	BRITAIN	AND NOR	THERN I	RELAND.			GREAT	BRITAIN	ONLY.
INDUSTRY.		LY UNEMPI uding Casu		ТЕМРО	RARY STO	PPAGES.	115000	TOTAL.	eng vina se na nel se na nel	ТЕМРО	LY UNEMPI RARY STOIND CASUAL	PAGES
	Males.	Females.	Total.	Males.	Females.	Total.	Males.	Females.	Total.	Males.	Females.	Total.
I. PE	RSONS, 10,242	AGED 10	6-64, IN	SURED 336	UNDE	R THE 354	GENER 10,578	AL SCHE	EME.* 10,739	10,521	160	10,68
Mining:— Coal Mining Iron Ore and Ironstone Mining, etc. Lead, Tin and Copper Mining Stone Quarrying and Mining Slate Quarrying and Mining Other Mining and Quarrying Clay, Sand, Gravel and Chalk Pits Total, Mining	84,368 786 901 4,461 550 663 1,644 93,373	37 9 122 4 475	84,705 786 904 4,470 550 785 1,648 93,848	65,663 349 87 981 70 454 667 68,271	98 - - 1 8 - 107	65,761 349 87 981 71 462 667 68,378	150,031 1,135 988 5,442 620 1,117 2,311 161,644	-435 -3 9 1 130 4 582	150,466 1,135 991 5,451 621 1,247 2,315 162,226	149,992 1,132 986 4,343 620 1,087 2,142 160,302	435 -3 8 1 129 3 579	150,42 1,13 98 4,35 62 1,21 2,14 160,88
Non-Metalliferous Mining Products:— Coke Ovens and By-Product Works Artificial Stone and Concrete Cement, Limekilns and Whiting Total, NM. Mining Products	1,433 2,672 816 4,921	13 136 18 167	1,446 2,808 834 5,088	417 562 152 1,131	1 43 2 46	418 605 154 1,177	1,850 3,234 968 6,052	14 179 20 213	1,864 3,413 988 6,265	1,850 3,177 914 5,941	14 177 20 211	1,86 3,35 93 6,15
Brick, Tile, Pipe, etc., Making	7,014	642	7,656	1,161	97	1,258	8,175	739	8,914	7,788	739	8,52
Pottery, Earthenware, etc	3,153	3,225	6,378	2,195	3,975	6,170	5,348	7,200	12,548	5,336	7,197	12,53
Glass:— Glass (excluding Bottles and Scientific Glass) Glass Bottles Total, Glass	2,208 2,192 4,400	533 253 796	2,746 2,450 5,196	1,092 917 2,009	184 49 233	1,276 966 2,242	3,300 3,109 6,409	722 307 1,029	4,022 3,416 7,438	3,275 3,109 6,384	722 306 1,028	3,99° 3,41° 7,41°
Chemicals, Paints, Oils, etc.:— Chemicals	6,007 582 1,045 3,619 11,253	1,386 289 246 995 2,916	7,393 871 1,291 4,614 14,169	1,052 17 134 1,114 2,317	179 40 11 181 411	1,231 57 145 1,295 2,728	7,059 599 1,179 4,733 13,570	1,565 329 257 1,176 3,327	8,624 928 1,436 5,909 16,897	7,002 598 1,168 4,675 13,443	1,534 329 255 1,119 3,237	8,53 92 1,42 5,79 16,68
Metal Manufacture :- Pig Iron (Blast Furnaces)	1,678	10	1,688	593	5	598	2,271	15	2,286	2,269	. 15	2,28
Steel Melting and Iron Puddling, Iron and Steel Rolling, etc. Brass, Copper, Zinc, Tin, Lead, etc. Tin Plates Iron and Steel Tubes Wire, Wire Netting, Wire Ropes Total, Metal Manufacture	12,289 2,924 4,485 2,386 1,515 25,277	144 273 492 110 263 1,292	12,433 3,197 4,977 2,496 1,778 26,569	25,699 1,099 7,895 3,133 2,281 49,700	44 99 841 65 73 1,127	25,743 1,198 8,736 3,198 2,354 41,827	37,988 4,023 12,380 5,519 3,796 65,977	188 372 1,333 175 336 2,419	38,176 4,395 13,713 5,694 4,132 68,396	37,975 3,970 12,378 5,507 3,776 65,875	188 371 1,333 175 336 2,418	38,16 4,34 13,71 5,68 4,11 68,29
Engineering, etc.: General Engineering; Engineers' Iron and Steel Founding Electrical Engineering Marine Engineering, etc Constructional Engineering Total, Engineering	30,398 3,773 3,905 3,374 41,450	2,362 1,290 27 53 3,732	32,760 5,063 3,932 3,427 45,182	9,518 678 469 578 11,243	1,095 338 3 8 1,444	10,613 1,016 472 586 12,687	39,916 4,451 4,374 3,952 52,693	3,457 1,628 30 61 5,176	43,373 6,079 4,404 4,013 57,869	38,930 4,360 3,816 3,904 51,010	3,441 1,620 30 60 5,151	42,37 5,98 3,84 3,96 56,16
Construction and Repair of Vehicles: — Motor Vehicles, Cycles and Aircraft Carriages, Carts, etc Railway Carriages and Wagons, etc. Total, Vehicles	14,562 1,045 1,747 17,354	1,583 98 27 1,708	16,145 1,143 1,774 19,062	7,533 116 512 8,161	974 39 6 1,019	8,507 155 518 9,180	22,095 1,161 2,259 25,515	137	24,652 1,293 2,292 28,242	21,656 1,109 2,231 24,996	2,546 137 33 2,716	24,20 1,24 2,26 27,71
Shipbuilding and Ship Repairing	32,003	200	32,203	2,120	19 (00)	2,165	PULLUATE NO.		34,368	31,852	office decemp	32,09

* Persons insured under the special schemes for the banking and insurance industries have been included in the figures. The figures are exclusive of insured persons previously in domestic employments which first became insurable on 4th April, 1938 (see page 130 of the April, 1938, issue of this GAZETTE). Estimates of the total numbers of persons then brought into insurance are not yet available, but the numbers aged 16-64 insured under the general scheme, recorded as unemployed at 16th May, 1938, were 166 males and 320 females, in Great Britain and Northern Ireland and 166 males and 317 females in Great Britain.

			GREAT	BRITAIN .	AND NOR	THERN IS	ELAND.			GREAT	BRITAIN	ONLY.
INDUSTRY.		UNEMPI uding Casu		ТЕМРОГ	RARY STO	PPAGES.		TOTAL.		TEMPOR	Y UNEMPL RARY STOPE TO CASUALS	PAGES
	Males.	Females.	Total.	Males.	Females.	Total.	Males.	Females.	Total.	Males.	Females.	Total.
Other Metal Industries: Stove, Grate, Pipe, etc., and General Iron Founding Electrical Wiring and Contracting Electric Cable, Apparatus, Lamps, etc. Hand Tools, Cutlery, Saws, Files Bolts, Nuts, Screws, Rivets, Nails, etc. Brass and Allied Metal Wares Heating and Ventilating Apparatus Watches, Clocks, Plate, Jewellery, etc. Metal Industries not separately specified	7,040 4,075 6,550 1,779 948 1,228 1,303 1,297	706 71 6,921 945 1,104 1,068 52 1,141 8,066	7,746 4,146 13,471 2,724 2,052 2,296 1,355 2,438 20,167	5,863 282 1,190 1,864 549 460 178 536 4,261	310 5 1,361 769 376 238 3 3 348	6,173 * 287 2,551 2,633 925 698 181 884 6,969	12,903 4,357 7,740 3,643 1,497 1,688 1,481 1,833	1,016 76 8,282 1,714 1,480 1,306 55 1,489	13,919 4,433 16,022 5,357 2,977 2,994 1,536 3,322 27,136	12,835 4,099 7,673 3,622 1,495 1,666 1,428 1,813	1,016 75 8,280 1,714 1,480 1,306 55 1,486	13,851 4,174 15,953 5,336 2,975 2,972 1,483 3,299 26,756
Total, Other Metals Textiles:— Cotton Preparing, Spinning, etc	36,321 8,836	20,074 12,460	56,395 21,296	15,183 13,378	6,118 25,823	21,301 39,201	51,504	26,192 38,283	77,696 60,497	50,634	26,165 38,283	76,799 60,497
Cotton Manufacturing (Weaving, etc.) Total, Cotton Woollen and Worsted Silk Spinning and Manufacture and Artificial Silk Weaving, etc.	6,903 15,739 6,850 1,328 978	20,740 33,200 9,143 1,857 667	27,643 48,939 15,993 3,185 1,645	10,322 23,700 11,891 1,241 920	23,494 49,317 20,800 4,127 1,308	33,816 73,017 32,691 5,368 2,228	17,225 39,439 18,741 2,569 1,898	44,234 82,517 29,943 5,984 1,975	61,459 121,956 48,684 8,553 3,873	17,197 39,411 18,647 2,564 1,898	44,226 82,509 29,779 5,946 1,973	61,423 121,920 48,426 8,510 3,871
Artificial Silk Yarn Manufacture Linen Jute Hemp, Rope, Cord, Twine, etc Hosiery Lace Carpets Other Textiles Textile Bleaching, Printing, Dyeing, etc.	6,048 2,682 896 1,237 412 435 1,361 5,534	14,815 5,616 1,739 5,900 510 890 3,533 3,237	20,863 8,298 2,635 7,173 922 1,325 4,894 8,771	1,262 941 234 1,687 884 1,430 373 12,738	4,028 1,947 905 8,555 929 2,602 2,191 4,217	5,290 2,888 1,139 10,242 1,813 4,032 2,564 16,955	7,310 3,623 1,130 2,960 1,296 1,865 1,734 18,272	18,843 7,563 2,644 14,455 1,439 3,492 5,724 7,454	26,153 11,186 3,774 17,415 2,735 5,357 7,458 25,726	1,648 3,623 928 2,937 1,296 1,865 1,556 16,688	2,406 7,563 2,112 14,340 1,439 3,490 4,377 5,914	3,054 11,186 3,040 17,277 2,735 5,355 5,933 22,602
Total, Textiles Leather and Leather Goods: Tanning, Currying and Dressing Leather Goods Total, Leather	43,536 3,496 911 4,407	81,107 1,240 997 2,237	124,643 4,736 1,908 6,644	57,301 2,186 340 2,526	100,926 493 464 957	2,697 804 3,483	5,682 1,251 6,933	1,733 1,461 3,194	282,870 7,415 2,712 10,127	92,061 5,671 1,226 6,897	161,848 1,732 1,447 3,179	253,909 7,403 2,673 10,076
Tailoring Dress Making and Millinery Hats and Caps (including Straw Plait) Shirts, Collars, Underclothing, etc Other Dress Industries Boots, Shoes, Slippers and Clogs Total, Clothing Food, Drink and Tobacco:—	7,003 578 810 644 536 6,494 16,065	6,630 3,008 1,118 6,925 929 2,287 20,897	13,633 3,586 1,928 7,569 1,465 8,781 36,962	1,204 25 951 125 523 4,501 7,329	4,868 862 1,130 3,295 690 2,824 13,669	6,072 887 2,081 3,420 1,213 7,325 20,998	8,207 603 1,761 769 1,059 10,995 23,394	11,498 3,870 2,248 10,220 1,619 5,111 34,566	19,705 4,473 4,009 10,989 2,678 16,106 57,960	7,864 597 1,761 550 1,051 10,690 22,513	10,608 3,799 2,248 4,974 1,614 5,093 28,336	18,472 4,396 4,009 5,524 2,665 15,783 50,849
Bread, Biscuits, Cakes, etc Grain Milling Cocoa, Chocolate and Sugar Confectionery Other Food Industries	9,849 1,914 2,199 6,938 5,776	4,986 194 4,731 10,106 2,412	14,835 2,108 6,930 17,044 8,188	703 240 190 475	453 36 1,044 1,004 348	1,156 276 1,234 1,479	10,552 2,154 2,389 7,413	5,439 230 5,775 11,110	15,991 2,384 8,164 18,523	9,793 1,863 2,355 7,145 5,634	5,278 220 5,750 11,014	15,071 2,083 8,105 18,159
Drink Industries Tobacco, Cigars, Cigarettes and Snuff Total, Food, Drink, etc Woodworking, etc. :— Sawmilling and Machined Woodwork Wood Boxes and Packing Cases	715 27,391 6,633 1,503	1,301 23,730 139 255	2,016 51,121 6,772 1,758	228 29 1,865 497 201	451 3,336 37 34	576 480 5,201 534 235	6,004 744 29,256 7,130 1,704	2,760 1,752 27,066 176 289	8,764 2,496 56,322 7,306 1,993	687 27,477 6,747 1,618	2,727 1,551 26,540 175 288	8,361 2,238 54,017 6,922 1,906
Furniture Making, Upholstering, etc. Other Woodworking Total, Woodworking, etc Paper, Printing, etc. :— Paper and Paper Board Cardboard Boxes, Paper Bags and	13,791 1,943 23,870 2,051	2,020 500 2,914 730	15,811 2,443 26,784 2,781	1,693 470 2,861 3,120	394 237 702 1,704	2,087 707 3,563 4,824	15,484 2,413 26,731 5,171	2,414 737 3,616 2,434	17,898 3,150 30,347 7,605	15,059 2,272 25,696 5,056	2,380 714 3,557 2,386	17,439 2,986 29,253 7,442
Stationery	1,084 227 204 12,874 16,440	2,719 306 372 5,063 9,190	3,803 533 576 17,937 25,630	134 59 40 816	1,057 66 102 994 3,923	1,191 125 142 1,810 8,092	1,218 286 244 13,690 20,609	3,776 372 474 6,057	4,994 658 718 19,747 33,722	1,164 286 243 13,315 20,064	3,562 372 474 5,865	4,726 658 717 19,180 32,723
Total, Paper, Printing, etc Building and Contracting:— Building Public Works Contracting, etc Total, Building and Contracting Other Manufacturing Industries:—	122,314 104,368 226,682	334 43 377	122,648 104,411 227,059	3,919 2,321 6,240	34 2 36	3,953 2,323 6,276	126,233 106,689 232,922	13,113 368 45 413	126,601 106,734 233,335	118,381 102,965 221,346	351 44 395	118,732 103,009 221,741
Rubber Officioth, Linoleum, etc Brushes and Brooms Scientific and Photographic Instruments and Apparatus	2,946 1,081 616 832 1,292	2,449 79 343 414 801	5,395 1,160 959 1,246 2,093	834 79 180 70 448	639 52 222 46 163	1,473 131 402 116 611	3,780 1,160 796 902 1,740	3,088 131 565 460 964	6,868 1,291 1,361 1,362 2,704	3,766 1,157 771 885 1,733	3,084 131 559 458 963	1,343 2,696
Musical Instruments Toys, Games and Sports Requisites Total, Other Manufacturing Gas, Water and Electricity Supply Transport and Communication :—	524 7,291 17,065	835 4,921	1,359 12,212 17,289	118 1,729 598	108 1,230 10	226 2,959 608	9,020 17,663	943 6,151 234	1,585 15,171 17,897	642 8,954 17,090	943 6,138	1,588 15,099 17,314
Railway Service Tramway and Omnibus Service Other Road Passenger Transport Goods Transport by Road Shipping Service Dock, Harbour, Canal, etc. Service: Port Transport (Docks, Wharves,	11,220 5,541 5,599 18,275 31,125	583 173 78 619	11,471 6,124 5,772 18,353 31,744	640 441 346 1,223 333	13 67 5 5 64	653 508 351 1,228 397	11,860 5,982 5,945 19,498 31,458	264 650 178 83 683	12,124 6,632 6,123 19,581 32,141	11,551 5,755 5,547 18,546 30,629	632 164 81	11,808 6,387 5,711 18,627 31,300
etc.) Harbour, River and Canal Service Total, Docks, Harbours, etc Other Transport, Communication, etc. Total, Transport, etc	118,067	20 136 206 2,046	41,320 2,506 43,826 2,823 120,113	858 217 1,075 142 4,200	THE REPORT OF THE PERSON NAMED IN	863 221 1,084 206 4,427	42,062 2,703 44,765 2,759 122,267	24 145 270 2,273	42,183 2,727 44,910 3,029 124,540	40,172 2,499 42,671 2,704 117,402	24 144 270 3 2,222	40,292 2,523 42,816 2,974 119,62
Distributive Trades Commerce, Banking, Insurance and Finance Miscellaneous Trades and Services:—	8,739	50,080 1,282	181,261	6,668	3,765	10,433	137,849 8,996		191,694	130,243 8,556	e de la companya della companya della companya de la companya della companya dell	181,85 9,83
National Government Service Local Government Service Professional Services Entertainments, Sport, etc Hotel. Public House, Restaurant,	14,489 59,409 4,956 17,075	1,008 1,913 6,511	15,540 60,417 6,869 23,586	411 1,449 213 522	60 69 79 586	471 1,518 292 1,108	14,900 60,858 5,169 17,597	1,077 1,992 7,097	16,011 61,935 7,161 24,694	A DESCRIPTION OF THE PARTY OF T	1,054 1,938 7,012	15,02 59,77 6,90 24,05
Boarding House, Club, etc. Service Laundry Service	28,898 1,941 785 25,626 153,179	38,329 6,917 812 4,178 60,719	67,227 8,858 1,597 29,804 213,898	543 80 52 1,585 4,855	1,693 2,132 92 716 5,427	2,236 2,212 144 2,301 10,282	29,441 2,021 837 27,211 158,034	40,022 9,049 904 4,894 66,146	69,463 11,070 1,741 32,105 224,180		8,710 878 9 4,795	1,69 30,54
TOTAL (aged 16-64)*	1,080,674			STATUTE AND DES	The state of the s		41 3 5 5 5			1,283,849	411.687	1,695,53
Farming, Forestry, etc Market Gardening, Horticulture, etc Private Gardening	28,812 3,315 2,983 1,354	5,437 1,837 30	34,249 5,152 3,013 1,387	783 186 143 41	496 149 6	1,279	29,595 3,501	5,933 1,986 36	35,528 5,487 3,162 1,429	25,205 3,416 2,963	1,983 33	5,39 2,99
TOTAL (Aged 16-64);	36,464			1,153		1,805				1		

* See footnote * on page 226. † Including 69,417 casuals (males, 67.459; females, 1,958).

‡ Excluding persons previously in domestic employments which first became insurable at 4th April, 1938 (see page 130 of the April issue of this GAZETTE).

Estimates of the total numbers of persons then brought into insurance are not yet available but the numbers aged 16-64, insured under the agricultural scheme, recorded as unemployed at 16th May, 1938, were 59 males in Great Britain and Northern Ireland, and 58 in Great Britain.

June, 1938.

THE POST OF THE PARTY OF THE PA		-	6.17.51	•	FREAT	BRITAL	N AND	Norte	IERN I	RELAND			1	- 3 8889/	GREAT
INDUSTRY.	INSURE	TED NUM D PERSON AT JULY	S. AGED	UN	WHOLL EMPLO includi	Y	T	EMPORATOPPAG	RY	Y, 1938	TOTAL		DECREA TOTAL TAG	SE (+) OR SE (-) IN PERCEN- ES AS RED WITH	BRITAIN ONLY. TOTAL PER- CENTAGES
	Males.	Females.	Total.		Casual	ls).	Males	Fe	Total	Males	Fe- males	Total.	4тн	24TH MAY, 1937.*	16TH MAY, 1938,
		RSONS	INSUR	ED U	NDE	R TH	E GE	NERA	L SC	HEMI	E.†				
Fishing Mining :	33,380	870	34,250	30.7		30.3	1.0	2.1	1.0	31.7		31.3	- 1.6	+ 8.1	31.4
Coal Mining Iron Ore and Ironstone Mining, etc. Lead, Tin and Copper Mining Stone Quarrying and Mining Slate Quarrying and Mining Other Mining and Quarrying Clay, Sand, Gravel and Chalk Pits Total, Mining	864,510 11,260 4,450 48,560 9,730 9,820 18,650 966,980	3,850 — 10 420 10 1,200 210 5,700	868,360 11,260 4,460 48,980 9,740 11,020 18,860 972,680	9·8 7·0 20·2 9·2 5·7 6·8 8·8 9·7	8·8 30·0 2·1 	9·8 7·0 20·3 9·1 5·6 7·1 8·7 9·6	7·6 3·1 2·0 2·0 0·7 4·6 3·6 7·0	2·5 — 10·0 0·6 — 1·9	7·5 3·1 1·9 2·0 0·8 4·2 3·6 7·1	17·4 10·1 22·2 11·2 6·4 11·4 12·4 16·7	30·0 2·1 10·0 10·8 1·9 10·2	17·3 10·1 22·2 11·1 6·4 11·3 12·3 16·7	$\begin{array}{c} + 2.9 \\ - 1.8 \\ - 2.2 \\ - 1.3 \\ + 0.7 \\ - 0.3 \\ + 2.1 \\ + 2.5 \end{array}$	$ \begin{array}{c} + \ 0.1 \\ + \ 1.3 \\ + \ 6.6 \\ + \ 0.7 \\ - \ 0.4 \\ - \ 0.9 \\ + \ 5.2 \\ + \ 0.2 \end{array} $	17·3 10·1 22·2 9·6 6·4 11·1 11·6 16·6
Non-Metalliferous Mining Products:— Coke Ovens and By-Product Works Artificial Stone and Concrete Cement, Limekilns and Whiting Total, NM. Mining Products	14,660 26,410 16,210 57,280	90 2,230 550 2,870	14,750 28,640 16,760 60,150	9·8 10·1 5·0 8·6	14·4 6·1 3·3 5·8	9·8 9·8 5·0 8·5	2·8 2·1 1·0 2·0	1·2 1·9 0·3 1·6	2·8 2·1 0·9 1·9	12·6 12·2 6·0 10·6	15·6 8·0 3·6 7·4	12·6 11·9 5·9 10·4	$ \begin{array}{r} + 1.5 \\ - 0.1 \\ + 0.4 \\ + 0.4 \end{array} $	$ \begin{array}{c} + 0.5 \\ + 1.2 \\ + 0.5 \\ + 0.8 \end{array} $	12·6 11·8 5·7 10·3
Brick, Tile, Pipe, etc., Making	100,060	6,400	106,460	7.0	10.0	7.2	1.2	1.5	1.2	8.2	11.5	8.4		+ 0.9	8.1
Pottery, Earthenware, etc	33,580	41,310	74,890	9-4	7.8	8.5	6.5	9.6	8.3	15.9	17.4	16.8	- 1.6	+ 4.1	16.8
Glass (excluding Bottles and Scientific Glass)	23,830 17,480 41,310	7,420 2,470 9,890	31,250 19,950 51,200	9·3 12·5 10·7	7·3 10·4 8·0	8·8 12·3 10·1	4·5 5·3 4·8	2·4 2·0 2·4	4·1 4·8 4·4	13·8 17·8 15·5	9·7 12·4 10·4	12·9 17·1 14·5	+ 0·3 - 1·4 - 0·4	+ 4·5 + 1·6 + 3·3	12·8 17 1 14 5
Chemicals	79,650 16,170 18,440 55,240 169,500	29,890 6,110 5,800 20,430 62,230	109,540 22,280 24,240 75,670 231,730	7·5 3·6 5·7 6·6 6·6	4·6 4·7 4·2 4·9 4·7	6·7 3·9 5·3 6·1 6·1	1·4 0·1 0·7 2·0 1·4	0·6 0·7 0·2 0·9 0·6	1·2 0·3 0·6 1·7 1·2	8·9 3·7 6·4 8·6 8·0	5·2 5·4 4·4 5·8 5·3	7·9 4·2 5·9 7·8 7·3	+ 0.9 - 0.1 + 0.7 + 0.7	+ 1·2 + 0·6 + 1·4 + 0·2 + 0·9	7·8 4·2 5·9 7·7 7·2
Metal Manufacture:— Pig Iron (Blast Furnaces) Steel Melting and Iron Puddling,	17,190	110	17,300	9.8	9.1	9.8	3.4	4.5	3.4	13 · 2	13.6	13.2	+ 2.0	+ 2.2	13.2
Fron and Steel Rolling, etc. Brass, Copper, Zinc, Tin, Lead, etc. Tin Plates Iron and Steel Tubes Wire, Wire Netting, Wire Ropes	177,250 46,180 25,500 30,370 21,550	4,650 4,050 2,630 2,340 4,120	181,900 50,230 28,130 32,710 25,670	6·9 6·3 17·6 7·9 7·0	3·1 6·7 18·7 4·7 6·4	6·8 6·4 17·7 7·6 6·9	30·9 10·3 10·6	0·9 2·5 32·0 2·8 1·8	14·2 2·3 31·0 9·8 9·2	21 · 4 8 · 7 48 · 5 18 · 2 17 · 6	4:0 9:2 50:7 7:5 8:2	21·0 8·7 48·7 17·4 16·1	+ 7·6 - 1·2 + 0·4	+ 8·6 + 3·0 +34·4 + 7·3 + 8·0	21·0 8·7 48·7 17·4 16·0
Engineering, etc.:— General Engineering; Engineers' Iron and Steel Founding Electrical Engineering Marine Engineering, etc Constructional Engineering	560,080 89,570 52,870 38,480	53,830 25,060 910 1,580	613,910 114,630 53,780 40,060	7·9 5·4 4·2 7·4 8·8	7·2 4·4 5·1 3·0 3·4	7·9 5·3 4·4 7·3 8·6	12·8 1·7 0·8 0·9 1·5	2·0 1·4 0·3 0·5	12·5 1·8 0·9 0·9 1·4	7·1 5·0 8·3	6·4 6·5 3·3 3·9	7·1 5·3 8·2 10·0	+ 2·8 + 0·3 + 0·2 + 0·4 + 0·3	+9.4 $+2.0$ $+2.3$ -0.6 $+0.8$	7·0 5·2 8·1 9·9
Total, Engineering Construction and Repair of Vehicles:	741,000	81,380	822,380	5.6	4.6	5.5	1.5	1.8	1.5	7.1	6.4	7.0	+ 0.3 + 0.2	+ 1.7	6.9
Carriages, Carts, etc Rallway Carriages and Wagons, etc. Total, Vehicles	319,330 11,340 49,010 379,680 169,930	32,300 1,770 1,600 35,670 2,880	351,630 13,110 50,610 415,350 172,810	4·6 9·2 3·6 4·6 18·8	4·9 5·5 1·7 4·8 6·9	4·6 8·7 3·5 4·6 18·6	2·3 1·0 1·0 2·1 1·3	3·0 2·2 0·4 2·8 1·6	2·4 1·2 1·0 2·2 1·3	6·9 10·2 4·6 6·7 20·1	7·9 7·7 2·1 7·6 8·5	7·0 9·9 4·5 6·8 19·9	$ \begin{array}{c c} + & 1 \cdot 0 \\ - & 0 \cdot 3 \\ + & 0 \cdot 9 \\ - & 0 \cdot 6 \end{array} $	$ \begin{array}{c cccc} + & 3 \cdot 0 \\ + & 1 \cdot 2 \\ + & 1 \cdot 0 \\ + & 2 \cdot 7 \\ - & 5 \cdot 2 \end{array} $	6·9 9·7 •5 6·7 19·7
Other Metal Industries: Stove, Grate, Pipe, etc., and General Iron Founding	95,030	9,560	104,590	7.4	7.4	7.4	6.2	3.2	5.9	13.6	10-6	13.3	- 1.6	+ 6.8	13.3
Hand Tools, Cutlery, Saws, Files Bolts, Nuts, Screws, Rivets, Nails, etc. Brass and Allied Metal Wares Heating and Ventilating Apparatus	38,710 100,890 23,090 15,930 18,270 17,410	2,510 76,780 11,000 12,280 12,070 1,310	41,220 177,670 34,090 28,210 30,340 18,720	10·5 6·5 7·7 6·0 6·7 7·5	2·8 9·0 8·6 9·0 8·8 4·0	10·1 7·6 8·0 7·3 7·6 7·2	0·8 1·2 8·1 3·4 2·5 1·0	0·2 1·8 7·0 3·1 2·0 0·2	0·7 1·4 7·7 3·3 2·3 1·0	11·3 7·7 15·8 9·4 9·2 8·5	3·0 10·8 15·6 12·1 10·8 4·2	10·8 9·0 15·7 10·6 9·9 8·2	$ \begin{array}{cccccccccccccccccccccccccccccccccccc$	+ 0.8 + 3.9 + 7.3 + 4.5 + 5.3 + 2.3	10·3 9·0 15·7 10·5 9·8 8·3
Watches, Clocks, Plate, Jewellery, etc. Metal Industries not separately specified	21,750	93,990	38,960 266,020	6·0 7·0	8.6	6·3 7·6	2.4	2.1	2.2	9.5	8.7	8.5	-0.3 + 0.3	+ 3.6 + 4.5	8.5
Textiles:— Cotton Preparing, Spinning, etc	80,250	236,710 128,930	739,820	11.0	8·5 9·7	10.2	3.0	20.0	2.9	27.7	29.7	28.9	-0.1 + 3.8	+ 4.5	28.9
Woollen and Worsted	63,930 144,180 92,670	135,470 264,400 130,590	199,400 408,580 223,260	10·8 10·9 7·4	15·3 12·6 7·0	13·9 12·0 7·2	16·1 16·5 12·8	17·4 18·6 15·9	16·9 17·8 14·6	26·9 27·4 20·2		30·8 29·8 21·8	+ 6·0 + 4·8 + 0·6	$+20.1 \\ +19.3 \\ +12.4$	30·8 29·8 21·8
Silk Spinning and Manufacture and Artificial Silk Weaving, etc. Artificial Silk Yarn Manufacture Linen Jute Hemp, Rope, Cord, Twine, etc.	20.160 18,260 23,010 11,580 7,320	31,680 10,640 53,310 18,450 12,450	51,840 28,900 76,320 30,030 19,770	6·6 5·4 26·3 23·2 12•2	5·9 6·3 27·8 30·4 14·0	6·1 5·7 27·3 27·6 13·3	6·1 5·0 5·5 8·1 3·2	13·0 12·3 7·5 10·6 7·2	10·4 7·7 7·0 9·6 5·8	12·7 10·4 31·8 31·3 15·4		16·5 13·4 34·3 37·2 19·1	$\begin{array}{c} + \ 0.1 \\ - \ 0.4 \\ + \ 2.7 \\ + \ 0.9 \\ + \ 1.1 \end{array}$	+ 8·6 + 5·8 +17·4 +16·1 + 6·7	16·5 13·4 23·4 37·2 17·6
Hosiery Lace	27,150 5,930 12,950 18,420 72,310 453,940	92,720 9,090 18,520 39,630 30,140 711,620	119,870 15,020 31,470 58,050 102,450 ,165,560	4·7 6·9 3·4 7·4 7·7 9·6	6·4 5·6 4·8 8·9 10·7 11·4	6·0 6·1 4·2 8·4 8·6 10·7	6·2 14·9 11·0 2·0 17·6 12·6	9·2 10·2 14·1 5·5 14·0 14·2	8·5 12·1 12·8 4·4 16·5 13·6	10 9 21 8 14 4 9 4 25 3 22 2	15·8 18·9 14·4 24·7	14·5 18·2 17·0 12·8 25·1 24·3	$ \begin{array}{c c} -2.1 \\ +0.5 \\ -3.1 \\ +0.1 \\ +1.0 \\ +1.9 \end{array} $	$ \begin{array}{c} + 7 \cdot 2 \\ + 12 \cdot 8 \\ + 12 \cdot 2 \\ + 4 \cdot 0 \\ + 6 \cdot 1 \\ + 13 \cdot 3 \end{array} $	14·5 18·2 17·0 11·0 24·0 23·4
Leather and Leather Goods:— Tanning, Currying and Dressing Leather Goods Total, Leather	36,370 11,860 48,230	11,990 15,040 27,030	48,360 26,900 75,260	9·6 7·7 9·1	10·3 6·6 8·3	9·8 7·1 8·8	6·0 2·8 5·3	4·2 3·1 3·5	5·5 3·0 4·7	15·6 10·5 14·4	14·5 9·7	15·3 10·1 13·5	+ 0·7 + 0·4 + 0·7	+ 6·4 + 4·5 + 5·9	15·3 10·0 13·4
Clothing:— Tailoring Dress Making and Millinery	66,650 10,150	148,470 92,300	215,120 102,450	10.5	4.5	6.3	1.8	3.2	2.9	12:3	7.7	9.2	- 0·4 - 0·1	+ 2·7 + 1·0	8·8 4·3
Hats and Caps (including Straw Plait) Shirts, Collars, Underclothing, etc Other Dress Industries Boots, Shoes, Slippers and Clogs Total, Clothing	12,330 10,170 8,170 80,330 187,800	20,130 92,750 21,200 54,780	32,450 102,920 29,370 135,110 617,430	6.6 6.3 6.6 8.1 8 6	5·6 7·5 4·4 4·2 4·9	5·9 7·4 5·0 6·5 6·0	7.7 1.3 6.4 5.6 3.9	5.6 3.5 3.2 5.1 3.1	6·5 3·3 4·1 5·4 3·4	14·3 7·6 13·0 13·7 12·5	11·2 11·0 7·6	12·4 10·7 9·1 11·9 9·4	+ 0·8 - 0·8 + 0·2 - 0·2	+ 0·7 + 3·0 + 5·0 - 3·2 + 1·1	12·4 6·6 9·1 11·7 8·6
Grain Milling	108,260 29,660	68,230 3,850	176,490 33,510	9-1 6-5	7·3 5·0	8.4	0.6	0·7 1·0	0·7 0·8	9.7	8.0	9.1	- 0·8 + 0·3	+ 0·4 + 0·4	8-8
Cocoa, Chocolate and Sugar Confectionery	27,370 70,740 89,780 15,030	50,350 63,780 24,250 27,350	77,720 134,520 114,030 42,380 578,650	8·0 9·8 6·4 4·8 8·0	9·4 15·8 9·9 4·8 10·0	8·9 12·7 7·2 4·8 8·8	0·7 0·7 0·3 0·2 0·6	2·1 1·6 1·5 1·6 1·4	1·6 1·1 0·5 1·1 0·9	8·7 10·5 6·7 5·0 8·6	11.5	10·5 13·8 7·7 5·9 9·7	$ \begin{array}{c c} -1.2 \\ -0.6 \\ -0.4 \\ +0.4 \\ -0.6 \end{array} $	+ 1·1 + 1·1 + 0·5 + 0·8 + 0·7	10·4 13·7 7·5 5·8 9·6

^{*} For the purpose of comparison with 24th May, 1937, an estimate has been made of the effect of the change in the procedure for counting the unemployed, introduced in September, 1937 (see page 379 of the October, 1937, issue of this GAZETTE).

† See footnote * on page 226.

INDUSTRY.	INSURE	TED NUM D PERSON AT JULY,	S. AGED	Un	WHOLL VEMPLO includin Casuals	Y YED	Tı	S AT 16	RY	AY, 193	TOTAL	TA	DECREA TOTAL TAC	SE (+) OR SE (-) IN PERCEN- GES AS RED WITH	GREAT BRITAIN ONLY, TOTAL FER- CRNTAGES
attende bas is Very removed to a	Males.	Females.	Total.	Males	Fe- males.	Total-	Males	Fe- males.	Total.	Males	Fe- males.	Total	4TH APR., 1938.	24TH MAY 1937.*	16TH MAY, 1938.
Woodworking, etc.:— Sawmilling and Machined Woodwork Wood Boxes and Packing Cases Furniture Making, Upholstering, etc. Other Woodworking	60,040 9.530 124,290 18,280 212,140	3,130 2,240 25,620 5,550 36,540	63.170 11,770 149,910 23,830 248,680	11·0 15·8 11·1 10·6 11·3	4·4 11·4 7·9 9·0 8·0	10·7 14·9 10·5 10·3 10·8	0·9 2·1 1·4 2·6 1·3	1·2 1·5 1·5 4·3 1·9	0·9 2·0 1·4 2·9 1·4	11 · 9 17 · 9 12 · 5 13 · 2 12 · 6	5·6 12·9 9·4 13·3 9·9	11·6 16·9 11·9 13·2 12·2	$ \begin{array}{c} -0.5 \\ +0.6 \\ -0.3 \\ -0.3 \end{array} $	$ \begin{array}{c cccc} + & 1 \cdot 3 \\ + & 3 \cdot 3 \\ + & 3 \cdot 2 \\ + & 2 \cdot 1 \\ + & 2 \cdot 6 \end{array} $	11·1 16·6 11·8 12·8
Paper, Printing, etc.:— Paper and Paper Board	49,030	16,390	65,420	4.2	4.5	4.3	6.3	10.4	7.3	10.5	14.9	11.6	+ 1.9	+ 7.5	11.5
Cardboard Boxes, Paper Bags and Stationery Wall Paper Making	25,740 5,120	46,410 2,430	72,150 7,550	4.2	5·9 12·6	5·3 7·1	0·5 1·2	2.2	1.6	4·7 5·6	8·1 15·3	6.9	- i·2	+ 2·6 + 0·4	6.7
Stationery and Typewriting Requisites (not paper) Printing, Publishing and Bookbinding Total, Paper, Printing, etc	3,830 190,320 274,040	5,190 94,230 <i>164,650</i>	9,020 284,550 438,690	5·3 6·8 6·0	7·2 5·4 5·6	6·4 6·3 5·8	1·1 0·4 1·5	1·9 1·0 2·4	1·6 0·6 1·9	6·4 7·2 7·5	9·1 6·4 8·0	8·0 6·9 7·7	+ 0·5 - 0·2 + 0·2	+ 4·0 + 0·8 + 2·2	8·0 6·8 7·6
Building and Contracting: Building Public Works Contracting, etc Total, Building and Contracting	1,022,950 292,660 1,315,610	1,450	1,035,290 294,110 1,329,400	12·0 35·7 17·2	2·7 3·0 2·7	11·9 35·5 17·1	0·3 0·8 0·5	0·3 0·1 0·3	0·3 0·8 0·5	12·3 36·5 17·7	3·0 3·1 3·0	12·2 36·3 17·6	- 0·5 - 0·9 - 0·6	+ 1·2 - 0·5 + 0·8	11·7 35·9 17·0
Other Manufacturing Industries: Rubber Oilcloth, Linoleum, etc Brushes and Brooms	38,580 11,400 5,880	26,230 1,670 5,430	64,810 13,070 11,310	7·6 9·5 10·5	9·3 4·7 6·3	8·3 8·9 8·5	2·2 0·7 3·0	2·5 3·1 4·1	2·3 1·0 3·5	9·8 10·2 13·5	11·8 7·8 10·4	10·6 9·9 12·0	$ \begin{array}{r} -0.8 \\ -2.0 \\ +0.2 \end{array} $	+ 3·4 + 3·6 + 3·0	10·6 9·9 11·9
Scientific and Photographic Instruments and Apparatus Musical Instruments Toys, Games and Sports Requisites Total, Other Manufacturing	25,020 11,000 8,210 100,090	12,110 4,090 9,580 59,110	37,130 15,090 17,790 159,200	3·3· 11·7 6·4 7·3	3·4 19·6 8·7 8·3	3·4 13·9 7·6 7·7	0·3 4·1 1·4 1·7	0·4 4·0 1·1 2·1	0·3 4·0 1·3 1·8	3·6 15·8 7·8 9·0	3·8 23·6 9·8 10·4	3·7 17·9 8·9 9·5	$ \begin{array}{c} + 0.1 \\ + 1.0 \\ - 0.4 \\ - 0.4 \end{array} $	$ \begin{array}{r} + 0.9 \\ +10.1 \\ + 2.4 \\ + 3.2 \end{array} $	3·6 17·9 8·9 9·5
Gas, Water and Electricity Supply	208,510	9,970	218,480	8.2	2.2	7.9	0.3	0.1	0.3	8.5	2.3	8.2	+ 0.1	+ 0.3	8.1
Transport and Communication: Railway Service Tramway and Omnibus Service Other Road Passenger Transport Goods Transport by Road Shipping Service Dock, Harbour, Canal, etc. Service:—	166,080 192,570 46,400 152,520 127,240	10,920 11,280 3,650 4,600 6,840	177,000 203,850 50,050 157,120 134,080	6·8 2·9 12·1 12·0 24·5	2·3 5·2 4·7 1·7 9·1	6·5 3·0 11·5 11·7 23·7	0·3 0·2 0·7 0·8 0·2	0·1 0·6 ·0·2 0·1 0·9	0·3 0·3 0·7 0·8 0·3	7·1 3·1 12·8 12·8 24·7	2·4 5·8 4·9 1·8 10·0	6·8 3·3 12·2 12·5 24·0	$ \begin{array}{r} -0.5 \\ -0.4 \\ -1.8 \\ -0.1 \\ -1.2 \end{array} $	$ \begin{array}{c} + 1.1 \\ + 0.3 \\ + 0.6 \\ + 3.4 \end{array} $	6·7 3·2 11·6 12·1 23·8
Port Transport (Docks, Wharves, etc.) Harbour, River and Canal Service Total Docks, Harbours, etc Other Transport, Communication, etc. Total, Transport, etc	139,580 24,480 164,060 19,470 868,340	1,450 520 1,970 3,080 42,340	141,030 25,000 166,030 22,550 910,680	29·5 10·2 26·6 13·4 13·6	8·0 3·8 6·9 6·7 4·8	29·3 10·0 26·4 12·5 13·2	0·6 0·8 0·7 0·8 0·5	0·3 0·8 0·5 2·1 0·6	0·6 0·9 0·6 0·9 0·5	30·1 11·0 27·3 14·2 14·1	8·3 4·6 7·4 8·8 5·4	29·9 10·9 27·0 13·4 13·7	$ \begin{array}{r} -0.6 \\ +0.4 \\ -0.5 \\ -0.8 \\ -0.6 \end{array} $	+ 3·4 - 0·2 + 2·8 + 0·1 + 1·2	29:3 10:6 26:6 13:3 13:4
	1,278,520	782,870	2,061,390	10.3	6.4	8.8	0.5	0.5	0.5	10.8	6.9	9.3	- 0.4	+ 0.9	9.0
Commerce, Banking, Insurance and Finance	181,320	88,060	269,380	4.8	1.5	3.7	0.2	0.0	0.1	5.0	1.5	3.8		+ 0.3	3.7
Miscellaneous Trades and Services: National Government Service Local Government Service Professional Services Entertainments, Sport, etc	122,390 347,860 93,850 85,000	21,790 24,930 71,950 54,620	144,180 372,790 165,800 139,620	11·8 17·1 5·3 20·1	4·8 4·0 2·7 11·9	10·8 16·2 4·1 16·9	0·4 0·4 0·2 0·6	0·3 0·3 0·1 1·1	0·3 0·4 0·2 0·8	12·2 17·5 5·5 20·7	5·1 4·3 2·8 13·0	11·1 16·6 4·3 17·7	- 0.6 - 1.1 - 0.7	$\begin{array}{c c} + & 0 \cdot 2 \\ + & 0 \cdot 4 \\ + & 0 \cdot 1 \\ + & 0 \cdot 2 \end{array}$	10·8 16·4 4·2 17·5
Hotel, Public House, Restaurant, Boarding House, Club, etc. Service Laundry Service	172,010 28,510 9,910 104,540 964,070	272,100 117,410 18,060 61,610 642,470	444,110 145,920 27,970 166,150 1,606,540		14·1 5·9 4·5 6·8 9·5	15·1 6·1 5·7 17·9 13·3	0·3 0·3 0·5 1·5 0·5	0·6 1·8 0·5 1·1 0·8	0·5 1·5 0·5 1·4 0·7	17·1 7·1 8·4 26·0 16·4	14·7 7·7 5·0 7·9 10·3	15·6 7·6 6·2 19·3 14·0	$ \begin{array}{r} -1.5 \\ -0.1 \\ -0.5 \\ \hline -0.8 \end{array} $	+·3·1 + 1·7 + 1·4 + 0·8 + 1·3	15·3 7·4 6·1 18·8 13·7
TOTAL (Aged 16-64);	9,947,300	3,749,700	13,697,000	10.9	7.9	10.0	2.5	3.9	3.0	13.4	11.8	13.0	+ 0.1	+ 2.78	12.7
The second secon	PERSO	ONS IN	SURED	UNI	DER 7	THE .	AGRI	CULT	URAI	SCH	EME.	1 222	1 2 1 1 1 1 1 1 1 1 1 1 1 1 1 1 1 1 1 1		TARKER,
Farming, Forestry, etc Market Gardening, Horticulture, etc Private Gardening	455,060 62,490 103,820 29,730	25,610 12,400 410 480	480,670 74,890 104,230 30,210	6·3 5·3 2·9 4·6	21·2 14·8 7·3 6·9	7·1 6·9 2·9 4·6	0·2 0·3 0·1 0·1	2·0 1·2 1·5 0·2	0·3 0·4 0·1 0·1	6·5 5·6 3·0 4·7	23·2 16·0 8·8 7·1	7·4 7·3 3·0 4·7	$\begin{array}{ c c c c }\hline + & 1 \cdot 1 \\ + & 1 \cdot 0 \\ + & 0 \cdot 2 \\ - & 0 \cdot 7\end{array}$	+ 3·9 + 4·2 + 2·4	6·6 7·3 2·9 4·7

* See footnote * on page 228.

† For 24th May, 1937, separate figures are not available.

‡ See footnote * on page 226.

† The percentage for all industries and services combined for May, 1937, used for this comparison, is the revised figure based on the estimated number insured at that date—see the issue of the Gazette for November, 1937, page 424 (see also footnote* on page 228). The percentages for April and May, 1938, are based on the numbers insured at July, 1937.

|| See footnote ‡ on page 227.

|| Comparable figures are not available.

** For the purpose of comparison with 24th May, 1937, private gardening is excluded.

TOTAL (Aged 16-64)|| ... 651,100 38,900 690,000 5.6 18.9 6.3 0.2 1.6 0.3 5.8 20.5 6.6 + 0.9 + 3.8**

PRINCIPAL CHANGES IN NUMBERS UNEMPLOYED.

GREAT BRITAIN AND NORTHERN IRELAND.

Industries.	Increase (+) or Decrease (-) in the numbers insured, aged 16-64, recorded as unemployed at 16th May, 1938, compared with 4th April, 1938.						
	Males.	Females.	Total.				
Coal Mining	+ 24,958	+ 29	+ 24,987				
Cotton Preparing, Spinning, etc	+ 2,888	+ 5,034	+ 7,922				
Cotton Manufacturing (Weaving, etc.)	+ 3,402	+ 8,520	+ 11,922				
Total ,Cotton	+ 6,290	+ 13,554	+ 19,844				
Steel Melting and Iron Puddling,	Success of the state of	Series and a series	SECTION SECTION				
Iron and Steel Rolling, etc	+ 6,729	- 1	+ 6,728				
Agriculture, Horticulture, etc. (in-							
cluding Private Gardening)	+ 3,425	+ 2,601	+ 6,026				
Motor Vehicles, Cycles and Aircraft	+ 3,076	+ 475	+ 3,551				
l'in Plates	+ 1,931	+ 230	+ 2,161				
Linen	+ 558	+ 1,486	+ 2,044				
Uosiamus	07-	0.00-	STATE OF THE PARTY OF				
Hosiery	- 275	- 2,223	- 2,498				
Public Works Contracting, etc	- 2,638	- 5	- 2,643				
Local Government Service	- 4,012	- 112	- 4,124				
Building Butter Bottom	- 5,352	1	- 5,353				
Hotel, Public House, Restaurant,	7.057	7 673	1022				
Club, etc. Service Distributive Trades	- 3,053	- 3,631	- 6,684				
Distributive Trades	- 2,480	- 4,848	- 7,328				

NEW ENTRANTS INTO UNEMPLOYMENT INSURANCE.*

MAY, 1938.

	Men	В	ув.	Women	GI	rls.	
Division.	aged 18-64.	Aged 16 & 17.	Aged 14 & 15,	aged 18-64.	Aged 16 & 17.	Aged 14 & 15.	Total.
London	2,714	1,033	6,470 3,720	2,993 1,428	1,037 572	5,455 2,664	19,70 9,800
South-Western Midlands North-Eastern	1,075 1,039 720	365 341 337	3,371 6,552 3,708	1,088 976 863	525 373 494	2,356 5,326 3,036	8,780 14,60 9,158
North-Western Northern Scotland	1,119 378 1,169	355 163 442	5,392 2,948 2,335	925 474 1,346	412 377 491	4,877 1,687 1,993	13,08 6,02 7,776
Wales	9,769	305	36,367	10,545	4,656	821	93,26
deneral Scheme	8,453	3,354	33,807	9,874	4,538	27,879	87,90
Agricultural	1,316	362	2,560	6.71	118	336	5,363

• The figures do not include certain classes of persons brought into insurance as from 4th April, 1938, under the Unemployment Insurance Act, 1938, the Unemployment (Insurable Employments) Regulations, 1937 and 1938, and the Unemployment Insurance (Insurable Employments) (Agriculture) Regulations, 1938 (see the issue of this GAZETTE for April, 1938, page 130).

June, 1938.

JUVENILE UNEMPLOYMENT STATISTICS.

JUVENILES, UNDER 18 YEARS OF AGE, ON THE REGISTERS OF EMPLOYMENT EXCHANGES AND JUVENILE EMPLOYMENT BUREAUX AT 16TH MAY, 1938.

4,1683		Boys.		Girls.			
Division.	Aged 14 and 15.	Aged 16 and 17.	Total.	Aged 14 and 15.	Aged 16 and 17.	Total.	
London South-Eastern South-Western Midlands North-Eastern North-Western Northern Scotland Wales	1,839 694 970 888 1,206 3,421 3,125 2,237 3,020	2,601 1,456 1,015 3,044 2,897 6,256 2,918 5,191 5,294	4,440 2,150 1,985 3,932 4,103 9,677 6,043 7,428 8,314	1,781 1,260 1,516 1,289 1,986 3,985 4,672 3,224 3,724	1,861 1,659 1,283 3,085 4,108 7,643 2,941 6,085 3,036	3,642 2,919 2,799 4,374 6,094 11,628 7,613 9,309 6,760	
Great Britain	17,400	30,672	48,072	23,437	31,701	55,138	
N. Ireland	814	2,418	3,232	663	2,492	3,155	
Gt. Britain and N. Ireland	18,214	33,090	51,304	24,100	34,193	58,293	

Note.—These figures include considerable numbers of boys and girls who, though registered at Employment Exchanges and Juvenile Employment Bureaux as applicants for employment, are remaining whole time at school until employment is obtained. See article on page 48 of the issue of this GAZETTE for February, 1938.

INSURED JUVENILES, UNDER 18 YEARS OF AGE, RECORDED AS UNEMPLOYED AT 16TH MAY, 1938.

			Boys.		Girls.			
Division.		Aged 14 and 15.	Aged 16 and 17.	Total.	Aged 14 and 15.	Aged 16 and 17.	Total.	
London		1,601	3,191	4,792	1,732	2,470	4,202	
South-Eastern South-Western	•••	513 373	1,523 1,036	2,036	707 482	1,624	2,33	
Midlands	***	617	3,232	3,849	821	3,286	4,10	
North-Eastern		588	2,835	3,423	848	4,027	4,87	
North-Western		1,723	6,131	7,854	2,423	7,489	9,91	
Northern	***	996 1,361	2,700 4,915	3,696	1,212 1,823	2,368 5,579	3,58	
Wales		690	4,838	5,528	465	1,950	2,41	
Special Schemes		-	8	8	-	7		
Great Britain		8,462	30,409	38,871	10,513	29,932	40,44	
N. Ireland		553	2,306	2,859	504	2,467	2,97	
Gt. Britain	and	9.015	32.715	41 730	11 017	32 399	43 416	

Note.—These figures include not only insured juveniles on the register, but also those whose unemployment books were in the "two months' file," (see paragraph below the Table in next column). The effect of the inclusion of those with books in the two months' file is especially marked in the London Division. The figures relating to insured persons include juveniles previously in domestic employments which first became insurable on 4th April, 1938, numbering 4 boys and 23 girls aged 14–15, and 2 boys and 43 girls aged 16–17.

JUVENILES, UNDER 18 YEARS OF AGE, PLACED IN EMPLOYMENT. SIX WEEKS ENDED 23RD MAY, 1938.

Division.	Numb	er of Va Filled.	cancies	Juveniles placed in situation since lea School.			
	Boys.	Girls.	Total.	Boys.	Girls.	Total.	
London		10,286	21,818	5,093	4,854	9,947	
South-Eastern	2,710 2,375	2,492	5,202 4,751	1,093	1,071	2,164 1,821	
Midlands	4,980	5,071	10,051	3,188	3,386	6,574	
North-Eastern		3,630	7,073	1,976	2,123	4,099	
North-Western		5,308	10,153	2,432	2,454	4,886	
Northern	0 061	1,747	3,869	953 426	749	1,702	
Wales	020	3,331	6,192 1,698	364	519 384	945	
Great Britain	. 35,788	35,019	70,807	16,455	16,431	32,886	

JUVENILES, UNDER 18 YEARS OF AGE, IN ATTENDANCE AT AUTHORISED COURSES OF INSTRUCTION.

Division.	Carte Charles	Week ended 25th May, 1938. Month ended 25th May, 1938. Junior Instruction Centres and Classes. Other Educational Institutions.					938.	Total number of individuals who have attended Junior In-
285, VA	No. of		Average attendance.		No. of	Ave		struction Centres and Classes*
Cen	Cen- tres.	of Classes	Boys.	Girls.	Insti- tu- tions.	Boys.	Girls.	since 1st April, 1938.
London SEastern SWestern Midlands NEastern NWestern Northern Scotland Wales	2 8 7 4 11 28 34 34 27	4 1 1 6 1 -4 6	130 132 170 257 804 3,402 2,854 3,168 2,422	99 256 253 118 813 2,095 3,169 3,153 1,786			3 13 32 10 47 16	662 1,187 1,221 966 3,584 11,439 10,943 13,794 7,560
Great Britain	155†	23†	13,339	11,742	20	49	121	51,356

* Comparable figures for other educational institutions are not available. † Of these, two Junior Instruction Centres and six classes were temporarily closed.

UNEMPLOYMENT AMONG BOYS AND GIRLS, UNDER 16 YEARS OF AGE, IN INSURED INDUSTRIES.

THE following Table shows for each industry group, and for the principal industries, the numbers of insured boys and girls under 16 years of age recorded as unemployed in Great Britain, and in Great Britain and Northern Ireland, at 16th May, 1938:-

Industry.	Great	Britain.	Great Britain and Northern Ireland		
5-4 001-28 082-25 000.08	Boys.	Girls.	Boys.	Girls.	
GENERAL SCHEME.*		10.78	Treated to the same	T USE	
Fishing	9	-	9	100	
fining:— Coal Mining	290	2	290		
All other Mining, etc	314	5	314	DEREN.	
Ion-Metalliferous Mining Products Brick, Tile, Pipe, etc. Making	29	5 6	33 73	ation .	
ottery, Earthenware, etc	31 35	42 40	32 35	4	
hemicals, Paints, Oils, etc letal Manufacture	73 154	224 74	75 158	22 7	
Ingineering, etc. :— General Engineering; Engineers' Iron	Contract in		TO DESCRIPTION		
and Steel Founding Other Engineering	347 122	118 62	375 122	12 6	
Total, Engineering onstruction and Repair of Vehicles :	469	180	497	18	
Motor Vehicles, Cycles and Aircraft Other Vehicles	181	44 7	186	4	
Total, Vehicles hipbuilding and Ship Repairing	211 132	51	216 135	5	
ther Metal Industries : Electric Cable, Apparatus, Lamps, etc	100000	239	175	23	
All others Total, Other Metal Industries	477 652	416 655	490 665	41 65	
extiles :—	91	216	91	21	
Cotton Preparing, Spinning, etc Cotton Manufacturing (Weaving, etc.	90	306	90	30	
Woollen and Worsted	181	522 162	181	52 16	
All other Textiles	12	271 527	213	69	
eather and Leather Goods	398	1,482	479 51	1,64	
Tailoring	62	363	64	39	
Dress Making and Millinery Shirts, Collars, Underclothing, etc.	7 4	248 315	13	24	
Shirts, Collars, Underclothing, etc. Boots, Shoes, Slippers and Clogs Other Clothing	84	79 73	85	7	
Total, Clothing	177	1,078	189	1,26	
Bread, Biscuits, Cakes, etc Cocoa, Chocolate and Sugar Con-	144	325	147	33	
fectionery	39	355 33	42	35	
All other Food and Drink	106	404	110	1,16	
Voodworking, etc. : Furniture Making, Upholstering, etc.	182	99	191	10	
All other Woodworking	203	63	208	6	
Total Woodworking, etc aper, Printing, etc. :-	385	162	399	16	
Cardboard Boxes, Paper Bags and Stationery	23	172	23	18	
Printing, Publishing and Bookbinding Other Paper, Printing, etc	35	339 82	174 36	34	
Total, Paper, Printing, etc uilding and Contracting:	221	593	233	60	
Public Works Contracting, etc	343	23	354 74	2	
Total, Building and Contracting	417	24	428	2	
Toys, Games and Sports Requisites	24 79	86 133	24 80	13	
Total, Other Manufacturing as, Water and Electricity Supply	103	219	104 31	22	
ransport and Communication	181 2,914	15. 2,732	192 3,189	2,80	
ommerce, Banking, Insurance and	78	40	81	4	
liscellaneous Trades and Services :— Professional Services	73	68	75	6	
Entertainments, Sport, etc. Hotel, Public House, Restaurant,	101	139	107	14	
Boarding House, Club, etc. Service	106	490 436	115 76	49	
Job Dyeing, Dry Cleaning, etc.	56	59 255	57	25	
All other Industries and Services Total, Miscellaneous	269 676	1,447	704	1,46	
Total	8,092	10,297	8,625	10,80	
AGRICULTURAL SCHEME.					
Farming, Forestry, etc	270	107	288	10	
Market Gardening Other Gardening (including Private	61	82	62	8	
Gardening)	35	4	36		
Total	366	193	386	19	

The figures above include those boys and girls whose unemployment books were in the "two-months file" of lodged books, i.e., boys and girls who had registered as unemployed at some date within the previous two months and were not known to have found work, but were not maintaining registration as applicants for employment. The figures do not include unemployed juveniles previously in domestic employments which first became insurable on 4th April, 1938, numbering 4 boys and 23 girls in Great Britain and in Great Britain and Northern Ireland.

* Persons insured under the special schemes for the banking and insurance industries have been included in these figures.

UNEMPLOYMENT INSURANCE: ADJUDICATIONS BY THE STATUTORY AUTHORITIES.

THE Table below analyses for Great Britain for the period 2nd to 31st May, 1938, inclusive, the decisions of Insurance Officers, of Courts of Referees and of the Umpire on doubtful claims for insurance benefit:-

A.—Decisions of Insurance Officers*.

School Ass - Ass Section 1	Men.	Women.	Juven- iles.	Total.
Claims allowed :-	1000		200 BA	
Grounds on which Insurance Officers have power to disallow	4,594	1,219	216	6,029
Grounds on which Insurance Officers have not power to disallow	12,519	15,258	2,503	30,280
Claims disallowed :-			280.5	
(a) General Scheme (b) Agricultural Scheme	66	18	70	154
Not unemployed	3,709	1,261	454	5,424
Other grounds on which Insurance Officers have power to disallow	4,370	1,468	271	6,109
Total Claims disallowed	8,149	2,747	800	11,696

B.—Decisions of Courts of Referees*. (1) Appeals against Disallowances by Insurance Officers.

Olaims allowed	•••	183	41	8	232
Claims disallowed :-			1000	1000	11000
(a) General Scheme		8	5	9-9	13
(h) Agricultural Scheme Not unemployed		293	63	-6	362
Other grounds		483	86	13	582
Total Claims disallowed		785	154	19	958

U MEET 313			U-0.0X	
(2) Other	Cases.			
Claims allowed	4,559	4,569	964	10,092
Claims disallowed :-				
(a) General Scheme	8		2	8
(b) Agricultural Scheme		0.01	1	_
Anomalies Orders :		1000	100000000000000000000000000000000000000	
Class (b)—seasonal workers	80	116	4	200
Class (c)—normal employment not more than 2 days a week	96	90	4	190
Class (d)—married women	- 50	5,142		5,142
Employment left voluntarily without			10-100	0,-12
just cause	6,410	3,833	2,560	12,803
Employment lost through misconduct	2,998	977	1,184	5,159
Failure or refusal to apply for or accept				
suitable employment, or failure to carry out written directions	1,116	1,669	439	3,224
Not unemployed	312	57	12	381
Not capable or work, or not available	012	10000	No. of the	301
for work	564	1,275	167	2,006
Other grounds	439	107	2.81	827

C .- TRADE DISPUTE CASES.

Total Claims disallowed

564 439

107 .. 12,023 13,266 4,651 29,940

THE THE PERSON NAMED IN COLUMN TWO IS NOT THE PERSON NAMED IN COLUMN TWO IS NAMED IN COLUMN	Claims Allowed.	Claims Dis- allowed.	Total.
220,682 203 118 2313		233.3	23
Cases dealt with by Insurance Officers	1,689	8,403	10,092
Appeals against disallowances by Men Insurance Officers dealt with by Women	26	71 15	97 15
Courts of Referees Juveniles	3	201	4
Total Appeals	29	87	116

D .- DEPENDANTS BENEFIT CASES.

Cases dealt with by Ins	9,411	4,485	13,896				
Cases dealt with by Co. (1) Appeals against ance Officers	orts of I	Referee	by L	nsur-	141	459	600
(2) Other cases		NEWS THE PARTY NAMED IN			46	148	194

E.—Decisions by Umpire.

			The state of			
Appeals by the Chief Insurance	Ошсе	r:-				
(1) Against allowances				21	. 90	111
(2) Against disallowances				57	26	83
Appeals by Associations		***		29	77	106
Appeals by Claimants	***			49	102	151
Total				156	295	451

* Except in "Trade Dispute" and "Dependants Benefit" cases, which are given separately in Parts C and D.

POOR RELIEF IN MAY.

(Data supplied by the Ministry of Health for England and Wales and the Department of Health for Scotland.)

The number of persons* relieved on one day† in May, in the forty-seven selected areas named below was 567,425, or 1.7 per cent. less than in the previous month, and 4.5 per cent. less than in May, 1937. The numbers relieved at these three dates were equivalent, respectively, to rates of 344, 350, and 360 per 10,000 of the estimated

In the forty-three selected areas in England and Wales the number relieved in May was 447,426, a decrease of 1.7 per cent. as compared with a month earlier, and 4.0 per cent. less than in May, 1937. In per cent. less than in the previous month, and 6.6 per cent. less than in May, 1937.

Recipients of indoor relief in the forty-seven areas in May numbered 68,307, or 0.9 per cent, less than in the previous month, and 5.6 per cent. less than a year ago. Recipients of outdoor relief numbered 499,118, or 1.8 per cent. less than in the previous month, and 4.4 per cent. less than in May, 1937.

Of the forty-seven areas, thirty-nine showed slight decreases in the proportion of the population in receipt of relief in May as compared with April, five showed slight increases, while in three areas there was no change. Compared with May, 1937, twenty-four areas showed decreases in the proportion in receipt of relief, the largest decreases being at Glasgow (82 per 10,000), Liverpool (66 per 10,000), and Sheffield (54 per 10,000); while twenty-two areas showed increases, of which the largest was at Dundee (58 per 10.000). In the remaining area there was no change.

		oer of person Relief of May		y† in		se (- te per 00 of ation
1 1 1 1 1 1 1 1 1 1 1 1 1 1 1 1 1 1 1	Indoor,	Outdoor.	Total.	Rate per 10,000 of estimated Population.		Yes befo
ENGLAND AND WALES.			meno	to terote		E315
County of London	21,057	73,138	94,195	227	- 3	_
Birkenhead Birmingham Blackburn Bolton Bradford Brighton Bristol Burnley Card.ff Coven ry Croydo Derby Gateshead Huddersfield Kingston-upon-Hull Leeds Leicester Liverpool Manchester Middlesbrough Newcastle-on-Tyne Norwich Nottingham Oldham Plymouth Portsmouth Preston St. Helens Salford Sheffield Southampton South Shields Stockport Stoke-on-Trent Sunderland Swansea Wallasey Walsall West Ham Wolverhampton Souterhampton Swansea Wallasey Walsall West Ham Wolverhampton Souterhampton Swansea Wallasey Walsall	844 4,433 713 799 1,036 1,956 1,992 316 1,050 417 737 583 633 532 479 1,501 1,071 826 3,750 2,733 345 784 779 1,097 851 335 514 1,254 1,310 1,254 1,695 746 427 2,555 271 2,030 597	5,663 14,197 2,338 3,490 6,410 2,255 7,168 2,407 8,480 1,795 4,268 2,792 3,502 5,844 1,529 17,617 12,149 4,164 47,422 29,393 3,579 11,559 4,525 8,979 3,078 4,525 8,979 3,078 4,526 2,827 1,818 5,298 5,937 20,117 4,277 2,624 4,433 1,686 8,655 11,360 6,260 1,943 2,760 10,206 2,594	6,507 18,630 3,051 4,289 7,446 2,811 9,160 2,723 9,530 2,212 5,005 3,375 4,185 6,376 2,008 19,118 13,220 4,990 51,172 32,126 3,924 12,343 5,304 10,076 3,953 4,965 3,678 2,211 5,653 6,451 21,427 5,531 2,954 4,853 2,175 10,350 12,106 6,687 2,198 3,031 12,236 3,191	440 182 263 248 256 191 221 298 430 114 207 241 314 536 174 595 270 191 605 432 280 425 429 361 302 241 146 192 533 313 413 312 217 434 165 379 657 407 229 285 460 224	$\begin{array}{cccccccccccccccccccccccccccccccccccc$	1++++++++++++++++++++++++++++++++++++++
Totals for above 42 County Boroughs	41,307	311,924	353,231	340	- 6	-
Totals, London and 42 Boroughs	62,364	385,062	447,426	308	- 5	_
Scotland. Glasgow Edinburgh Dundee Aberdeen	4,505 693 333 412	87,937 13,475 7,323 5,321	92,442 14,168 7,656 5,733	822 305 428 325	- 14 - 2 - 9 - 5	
Totals for above 4 Scottish Burghs	5,943	114,056	119,999	617	- 10	-
Totals for all 47 areas above	68,307	499,118	567,425	344	- 6	100

* The numbers stated include dependants of persons relieved. The figures exclude casuals, persons in receipt of outdoor medical relief only, rate-aided patients in mental hospitals in England and Wales, and lunatics and mental defectives in Scotland.

† 21st May in London, 28th May in the rest of England and Wales, and 5th May in Scotland.

232

APPLICANTS FOR UNEMPLOYMENT BENEFIT OR UNEMPLOYMENT ALLOW-REGISTERS OF EMPLOYMENT EXCHANGES IN GREAT BRITAIN

*45,000			KEG.	151	ERS C			MEN 1 pages 212 a		HANG.	ES IN	GREA	II BK	ITAIN
odras anno si	Sex a	nd Age-gro	oup.	inite	Less than 3 months.	3 months but less than 6 months.	6 months but less than 9 months.	9 months but less than 12 months.	1 year but less than 2 years.	2 years but less than 3 years.	3 years but less than 4 years.	4 years but less than 5 years.	5 years or more.	Total.
hoderess	GREAT BRITAIN—NUMBERS.													
Men:	18-20 21-24 25-34 35-44 45-54 55-59 60-64	Total:			45,666 101,710 194,983 143,816 121,150 54,407 41,745	8,772 21,848 41,222 33,336 30,998 15,312 14,108	2,661 8,321 18,488 15,666 13,982 7,475 7,438	1,240 4,238 9,998 9,533 9,138 5,103 5,249	1,554 6,205 17,612 19,011 18,389 10,648 11,620	579 3,570 12,137 13,845 14,385 8,426 9,493	61 1,438 5,031 6,510 7,791 4,810 5,901 31,542	20 837 3,329 4,449 5,650 3,623 4,453	829 6,236 9,891 13,931 10,558 13,078	60,553 148,996 309,036 256,057 235,414 120,362 113,085
Women:	18-20 21-24 25-34 35-44 45-54 55-59 60-64		on data		38,727 55,760 79,888 47,850 26,810 7,912 4,261	4,959 9,428 14,680 9,138 5,884 2,078 1,356	923 2,247 3,530 2,557 1,852 828 607	464 843 1,484 1,196 1,104 487 420	524 1,083 1,919 1,853 1,826 933 911	156 386 800 945 976 520 507	11 153 348 421 579 341 325	52 182 253 389 218 209	42 153 437 714 494 530	45,768 69,994 102,984 64,650 40,134 13,811 9,126
100 Later		Total:	Women		261,208	47,523	12,544	5,998	9,049	4,290	2,178	1,307	2,370	346,467
tropial (rate)	Seli Ar	GRE	AT BRITA	IN—P	ERCENTAGE	OF TOTAL I	N EACH AG	E-GROUP WI	HO WERE U	NEMPLOYED	FOR ABOVE	I.	1 20 8	
Men:	18-20 21-24 25-34 35-44 45-54 55-59 60-64				75·4 68·3 63·1 56·2 51·5 45·2 36·9	14·5 14·7 13·4 13·0 13·2 12·7 12·5	4·4 5·6 6·0 6·1 5·9 6·2 6·6	2·0 2·8 3·2 3·7 3·9 4·2 4·6	2·6 4·2 5·7 7·4 7·8 8·9 10·3	1·0 2·4 3·9 5·4 6·1 7·0 8·4	0·1 1·6 2·6 3·3 4·0 5·2	0·0 0·5 1·1 1·7 2·4 3·0 3·9	0·5 2·0 3·9 5·9 8·8 11·6	100·0 100·0 100·0 100·0 100·0 100·0
Women:	18-20 21-24 25-34 35-44 45-54 55-59 60-64	Total:			56·6 84·6 79·7 77·6 74·0 66·8 57·3 46·7	13·3 10·8 13·5 14·3 14·1 14·7 15·0 14·9	2·0 3·2 3·4 4·0 4·6 6·0 6·6	1.0 1.2 1.4 1.8 2.8 3.5 4.6	1·2 1·5 1·9 2·9 4·5 6•7 10·0	5·0 0·4 0·5 0·8 1·5 2·4 3·8 5·5	0·0 0·2 0·3 0·6 1·4 2·5 3·6	1·8 0·0 0·1 0·2 0·4 1·0 1·6 2·3		100·0 100·0 100·0 100·0 100·0 100·0 100·0
		Total:	Women		75.4	13.7	3.6	1.7	2.6	1.3	0.6	0.4	0.7	100.0
	GREAT BRITAIN—PERCENTAGE OF TOTAL NUMBER UNEMPLOYED FOR ABOVE PERIODS WHO WERE IN EACH AGE-GROUP.													
Men:	18-20 21-24 25-34 35-44 45-54 55-59 60-64				6·5 14·5 27·7 20·5 17·2 7·7 5·9	5·3 13·2 24·9 20·1 18·7 9·3 8·5	3·6 11·2 25·0 21·2 18·9 10·1 10·0	2·8 9·5 22·5 21·4 20·5 11·5 11·8	1.8 7.3 20.7 22.4 21.6 12.5 13.7	0·9 5·7 19·5 22·2 23·0 13·5 15·2	0·2 4·6 16·0 20·6 24·7 15·2 18·7	0·1 3·7 14·9 19·9 25·3 16·2 19·9	1.5 11.4 18.1 25.6 19.4 24.0	4·9 12·0 24·8 20·6 18·9 9·7 9·1
	70.00	Total:	Men		100.0	100.0	7.4	7.7	100·0 5·8	3.6	100.0	100.0	100.0	100.0
Women:	18-20 21-24 25-34 35-44 45-54 55-59 60-64				14·8 21·4 30·6 18·3 10·3 3·0 1·6	10·4 19·8 30·9 19·2 12·4 4·4 2·9	17.9 28.1 20.4 14.8 6.6 4.8	14·1 24·8 19·9 18·4 8·1 7·0	12·0 21·2 20·5 20·2 10·3 10·0	9·0 18·7 22·0 22·8 12·1 11·8	7·0 16·0 19·3 26·6 15·7 14·9	4·0 13·9 19·3 29·8 16·7 16·0	1·8 6·5 18·4 30·1 20·8 22·4	20·2 29·7 18·7 11·6 4·0 2·6
		Total:	Women		100.0	100.0	100.0	100.0	100.0	100.0	100.0	100.0	100.0	100.0
						DI		NALYSIS—NU						
-	10.04		1 1 1 1 1 1 1 1 1 1 1 1 1 1 1 1 1 1 1		28,295	4,173	1,142	DIVISIO 576	439	123	69	31	5	34,853
Men;	18-24 25-44 45-64				58,390 38,428	9,883 8,052	3,642 3,293	1,867 2,023	2,172 2,837	770 1,465	296 748	104 422	37 251	77,161 57,519
Women:	18-24	Total:	Men		125,113	1,490	8,077	4,466	5,448	2,358	1,113	557	293	169,533
	25-44 45-64				17,264 5,273	3,765 1,535	588 466	214 228	239 392	78 166	65	18	10	22,183 8,153
954		Total:	Women		33,622	6,790	1,255	507	726	273	102	27	12	43,314
FF ST						Contraction	A Charles	ASTERN DIV						1 34 500
Men:	18-24 25-44 45-64	:: ::			10,690 23,667 17,692	2,437 5,393 5,044	720 1,596 1,563	300 794 884	310 1,042 1,241	78 570 791	20 201 288	6 90 129	102 99	14,568 33,455 27,731
Women:	18_24	Total:			52,049	12,874	3,879	1,978	2,593	1,439	509	225	208	75,754 6,633
women:	25-44 45-64				5,830 2,103	1,892	220 141	51 74	60 81	10 26	10	2	1	8,064 3,280 17,977
1 20 a to	2	Total:	Women		13,367	3,798	454	145	162	37	11	2		11,911
19-0	15000	1	1		n 1 2 1 1 2 2 2	1 507		ESTERN DIV		54	14	15	11	10,733
	18-24 25-44 45-64	in the second			8,417 22,104 16,921	1,597 4,160 4,408	352 1,254 1,535	133 540 783	140 754 1,537	354 853	184 555	140 406	181 675	29,671 27,673
0.0		Total:	Men	to ideas	47,442	10,165	3,141	1,456	2,431	1,261	753	561	867	68,077 5,178
	25-44 45-64	Total:			4,475 3,939 1,331 9,745	600 875 483 1,958	68 118 112 298	14 49 63	15 57 110	5 15 36	1 6 28	5 10	1 13	5,178 5,065 2,186 12,429
5400	ig Steen	Louis.	OHIOIL		3,143	2,000	-	1 14 1 34	APPLICATION OF THE PARTY OF THE		A STATE OF THE PARTY	The second	The same of the same	The state of the state of

ANCES AT 28th FEBRUARY, 1938, WHO HAD BEEN CONTINUOUSLY ON THE

FOR THE UNDERMENTIONED PERIODS, ANALYSED BY AGE. See article on pages 212 and 213. Less than but less bu 3 years but less than 4 years but less 5 years than or more. Sex and Age-group. Total. 6 months. 9 months. 12 months. 2 years. 3 years. 4 years. 5 years. DIVISIONAL ANALYSIS-NUMBERS (cont.) MIDLANDS DIVISION. Men: 18-24 45-64 17,552 40,113 371 2,574 4,670 35 523 1,553 21 204 2,769 3,600 1,590 2,368 743 2,142 808 3,512 56,657 54,839 Total: Men 84,518 15,769 7,055 4,229 7,615 4,102 2,944 2,111 4,357 132,700 Women: 18-24 ... 25-44 ... 15,593 22,181 5,503 17,622 26,655 7,627 1,515 3,183 83 191 30 71 36 108 155 40 67 Total: Women ... 43,277 5,694 1,375 449 576 256 151 51 51,904 NORTH-EASTERN DIVISION. Men: 18-24 14,740 38,491 26,628 424 3,233 4,808 184 1,766 3,454 87 931 2,188 18,935 57,984 55,354 54 608 1,512 25-44 45-64 Total: Men 79,859 16,914 7,046 4,431 8,465 5,404 3,206 2,174 4,774 132,273 Women: 18-24 25-44 45-64 1,264 2,358 934 73 205 170 14,768 23,508 8,843 4 15 39 Total: Women ... 4,556 40,079 991 448 587 47,119 NORTH-WESTERN DIVISION. Men: 18-24 25-44 45-64 26,204 62,776 39,484 5,499 13,296 9,780 1,276 4,716 4,223 1,756 8,259 8,221 395 2,824 3,717 38,786 110,122 87,174 206 1,932 2,828 167 2,996 6,606 6,868 5,433 Total: Men 128,454 28,575 14,439 10,215 18,236 14,482. 6,936 4,966 9,769 236,082 Women: 18-24 45-64 23,833 41,811 13,591 2,942 6,066 2,664 28,374 53,628 22,763 756 2,069 1,203 347 1,038 778 321 1,281 1,499 92 602 913 51 301 567 15 185 495 275 1,053 Total: Women 79,235 11,672 4,028 2,163 3,101 1,607 919 1,345 695 104,765 NORTHERN DIVISION. 9,989 23,809 13,871 634 2,297 2,057 Men: 18-24 1,410 4,164 2,808 989 5,349 5,401 123 1,347 2,185 17,238 54,150 46,745 15,174 Total: Men 47,669 118,133 8,382 4,988 11,739 9,847 5,038 3,655 11,641 6,086 4,032 1,269 4,561 2,503 499 Women: 18-24 205 139 24 30 Total: Women ... 7,563 2,064 605 416 77 11,387 SCOTLAND DIVISION. Men: 18-24 45-64 19,019 39,037 20,486 2,636 6,641 3,724 1,376 3,798 2,644 2,441 8,297 5,891 1,463 7,987 6,814 417 2,556 2,678 262 1,833 2,099 263 4,046 6,755 34,264 87,368 58,825 6,387 13,173 7,734 Total: Men 78,542 27,294 13,001 7,818 16,629 16,264 4,194 11,064 180,457 Women: 18-24 25-44 45-64 999 1,451 603 1,272 854 18,296 21,200 8,069 71 273 298 248 459 Total: Women ... 1,444 27,748 9,035 3,053 1,622 724 47,565 2,935 642 362 WALES DIVISION. Men: 18-24 45-64 12,470 30,412 16,939 18,968 58,525 125 1,201 2,592 4,943 6,051 4,246 3,561 2,169 2,169 2,621 4,251 1,860 3,321 Total: Men 59,821 16,723 9,011 4,918 11,883 7,278 5,392 3,918 11,550 130,494 Women: 18-24 45-64 4,256 1,965 351 253 165 67 112 114 52 5,827 3,299 881 115 167 82 36 90 51 37 33 21 31 Total: Women ... 6,572 1,956 485 278 364 177 76 10,007 58 DIVISIONAL ANALYSIS—PERCENTAGES LONDON DIVISION. Men: 18-24 45-64 81·2 75·7 66·8 1.6 2.4 3.5 100·0 100·0 100·0 Total: Men 73.8 13.0 4.8 2.6 3.2 1.4 0.7 0.3 0.2 100.0 Women: 18-24 45-64 85·4 77·8 64·7 100·0 100·0 100·0 0·2 0·4 2·1

Total: Women ...

15.7

2.9

1.2

1.7

0.6

0.2

[Table continued on next page.

0.1

0.0

100.0

APPLICANTS FOR BENEFIT OR ALLOWANCES AT 28th FEBRUARY, 1938, WHO HAD BEEN CONTINUOUSLY ON THE REGISTERS OF EMPLOYMENT EXCHANGES IN GREAT BRITAIN FOR THE UNDERMENTIONED PERIODS, ANALYSED BY AGE—(continued).

	Spirit All and				2000	arricle on	pages 212	unu 215.					
	Sex an	d Age-group	415 S	Less than 3 months.	3 months but less than 6 months.	6 months but less than 9 months.	9 months but less than 12 months.	1 year but less than 2 years.	2 years but less than 3 years.	3 years but less than 4 years.	4 years but less than 5 years.	5 years or more.	Total.
	4				Divisi		YSIS—PERCI		nt).			46 12 40	
Men:	25-44		 ea.	73·4 70·7 63·8	16·7 16·1 18·2	4·9 4·8 5·6	2·1 2·4 3·2	2·1 3·1 4·5	0·5 1·7 2·8	0·1 0·6 1·0	0·1 0·3 0·5	0·1 0·3 0·4	100·0 100·0 100·0
		Total: Men	1	68.7	17.0	5.1	2.6	3.4	1.9	0.7	0.3	0.3	100.0
Women:	25-44			81·9 72·3 64·1	16·1 23·5 25·7	1·4 2·7 4·3	0·3 0·6 2·3	0·3 0·8 2·5	0·0 0·1 0·8	0.0	- 0.0	0.0	100·0 100·0 100·0
	45-04	Total: Women	18	74 · 4	21.1	2.5	0.8	0.9	0.2	0.1	0.0	0.0	100.0
700.10	1 100		, ed.			SOUTH-WES	STERN DIVIS	ION.		,	128000		
Men:	25-44			78·4 74·5 61·2	14·9 14·0 15·9	3·3 4·2 5·6	1·2 1·8 2·8	1·3 2·6 5·5	0·5 1·2 3·1	0·1 0·6 2·0	0·2 0·5 1·5	0·1 0·6 2·4	100·0 100·0 100·0
	10.04	Total: Men		69.7	14.9	1.3	0.3	3.6	1.8	0.0	0.8	1.3	100.0
Women:	18-24 25-44 45-64			86·4 77·8 60·9	17·3 22·1	2.3	1.0	1.1	0·3 1·6	0·1 1·3	0.1	0.6	100·0 100·0
		Total: Women		78 · 4	15.8	2 · 4	1.0	1.5	0.4	0.3	0.1	0.1	100.0
						MIDLAND	s Division.				1	1	
Men:	18-24 25-44 45-64			82·8 70·8 49·0	9·6 11·3 13·4	3·2 4·9 6·6	1·3 2·8 4·3	1·7 4·5 8·5	0·7 2·1 5·1	0·3 1·3 3·9	0·2 0·9 2·8	1·4 6·4	100·0 100·0 100·0
	10.04	Total: Men	201	63·7 88·5	8.6	1.8	3.2	5.7	3.1	0.0	0.0	3.3	100.0
Women:	18-24 25-44 45-64			83·2 72·2	12.0	2.7	0.7	0.9	0.3	0.2	0.0	0.0	100·0 100·0
		Total: Women		83.4	11.0	2.6	0.9	1.1	0.5	0.3	0.1	0.1	100.0
		201		1		NORTH-EA	STERN DIVIS	ION.				1	
Men:	25-44		:::	77·8 66·4 48·1	12·6 12·7 13·0	3·7 5·1 6·1	1 · 8 3 · 0 4 · 2	2·2 5·6 8·7	1·0 3·0 6·2	0·5 1·6 4·0	0·3 1·1 2·7	0·1 1·5 7·0	100·0 100·0 100·0
	10.04	Total: Men		88.6	12.8	1.5	3.3	6 · 4	0.1	0.1	0.0	3.6	100.0
Women:	18-24 25-44 45-64			85·3 78·4	10.0	2.1	0.9	1·0 2·9	0.4	0.2	0.1	0.0	100.0
		Total: Women	***	85.1	9.7	2.1	1.0	1.2	0.4	0.3	0.1	0.1	100.0
100 0 0 0 0 0 0 0 0 0 0 0 0 0 0 0 0 0 0						NORTH-WE	STERN DIVIS	ION.			1		1
Men:	18-24 25-44 45-64			67·6 57·0 45·3	$ \begin{array}{c c} 14 \cdot 2 \\ 12 \cdot 1 \\ 11 \cdot 2 \end{array} $	5·5 6·2 6·2	3·3 4·3 4·9	4·5 7·5 9·4	3·0 5·9 7·9	1·0 2·6 4·3	0·5 1·7 3·2	0·4 2·7 7·6	100·0 100·0 100·0
Women:	19 24	Total: Men		84.0	12.1	6.1	1.2	1.1	6.1	3.0	$\frac{2\cdot 1}{0\cdot 0}$	0.1	100.0
women.	25-44 45-64			78.0	11.3	3·9 5·3	1.9	2.4	1.1	0·6 2·5	0.3	0·5 4·6	100.0
		Total: Women		75.6	11.1	3.8	2.1	3.0	1.5	0.9	0.7	1.3	100.0
400000		100		10000	1	1	RN DIVISION	1 × 100	1	IN THE RESERVE		1 44 14	
Men:	18-24 25-44 45-64			57·9 44·0 29·7	18·3 13·3 10·3	8·2 7·7 6·0	3·7 4·2 4·4	5·8 9·9 11·6	3·1 7·9 10·7	1·3 3·6 6·1	0·7 2·5 4·7	1·0 6·9 16·5	100·0 100·0 100·0
Women:	18_24	Total: Men		74.9	12.8	7.1	1.4	9.9	8.3	0.1	0.0	9.9	100.0
women.	25-44 45-64			62.1	18·7 18·4	6·3 7·3	2·6 5·6	5·1 11·0	2.7	1.3	0.6	0.6	100.0
		Total: Women		66.4	18.1	5.3	2.3	3.7	2.0	1.0	0.5	0.7	100.0
		1.11 8.00.0	476	1	1	400	ND DIVISION	1	1	1	1		
Men:	18-24 25-44 45-64		, !::	55·5 44·7 34·8	18·6 15·1 13·1	7·7 7·6 6·3	4·0 4·3 4·5	7·1 9·5 10·0	9·2 11·6	1·2 2·9 4·6	0·8 2·1 3·6	0·8 4·6 11·5	100·0 100·0 100·0
	1.82	Total: Men	-	43.5	15.2	7.2	4.4	9.2	9.0	3.1	2.3	6.1	100.0
Women:	18-24 25-44 45-64			66·4 57·5 42·1	18·6 19·8 17·7	5·5 6·8 7·5	2·8 3·4 5·0	4·4 6·0 10·6	1·7 3·2 5·7	1.3	0·1 0·8 2·0	0·1 1·2 5·7	100·0 100·0 100·0
		Total: Women		58.3	19.0	6 · 4	3.4	6.2	3.0	1.4	0.8	1.5	100.0
						WALE	s Division.				1	1 00	
Men:	18-24 25-44 45-64			65·7 52·0 32·0	15·5 13·2 11·4	6·4 7·2 6·7	3·1 3·7 4·1	4·7 8·4 11·4	2·1 4·5 8·0	1·1 3·2 6·3	0·7 2·1 4·9	0·7 5·7 15·2	100·0 100·0 100·0
		Total: Men			12.8	6.9	3.8	9.1	5.6	4.1	3.0	8.9	100:0
Women:	18-24 25-44 45-64		:::		17·8 21·9 22·4	4·4 5·0 7·6	1·9 3·5 5·9	2·0 5·1 9·3	0·6 2·7 5·8	0·1 1·1 3·8	0·1 0·5 1·9	0·1 0·6 3·5	100·0 100·0 100·0
		Total: Women		65.7	19.5	4.8	2.8	3.6	1.8	0.8	0.4	0.6	100.0

EMPLOYMENT OVERSEAS.

June. 1938.

[N.B.—The following paragraphs include an abstract of such official and other information as is available with regard to the state of employment abroad, in order to indicate, as far as possible, the fluctuations in employment in each country from period to period. The bases of the statistics published in the various countries are, however, not the same as those of the statistics relating to this country; and therefore the figures quoted below cannot properly be used with those on pp. 217-218 to compare the actual level of employment in Great Britain and Northern Ireland with that in other countries.]

GERMANY.

In Germany (excluding Austria) a further decline in unemployment was recorded during May. The total number of persons reported by the Employment Exchanges as unemployed at the end of May, 1938, was 338,356* of whom 140,115* were not fully capable of employment. At the end of the previous month the corresponding figures were 422,530† and 156,341†, and at the end of May, 1937, 776,321

and 192,425, respectively.

At the end of May, 1938, 183,214* were in receipt of unemployment benefit, as compared with 237,125 at the end of April, 1938, and 434,968 at the end of May, 1937.

In Austria the end of May, 1937.

In Austria the number of applicants for employment registered at the public Employment Exchanges at the end of May, 1938, was 351,000,* of whom 246,000* were in receipt of benefit. At the end of May, 1937, the corresponding totals were 303,562 and 215,176. The comparability of these figures is affected by recent changes in the conditions of benefit, as the result of which, it is officially stated, 114,700 presents have been readmitted to benefit. 114,700 persons have been re-admitted to benefit.

FRANCE.8

Unemployment declined again during May. The total number of persons remaining on the registers of the Employment Exchanges at the end of the month was 411,835, as compared with 424,636 at the end of April, 1938, and 374,376 at the end of May, 1937.

At the beginning of April, 1938, the number of persons employed in mining, industrial, transport and commercial undertakings covered by the official monthly investigation showed an increase of 3.85 per cent., as compared with 1st April, 1937. In 8,135 under-3.85 per cent., as compared with 1st April, 1937. In 8,135 undertakings employing 2,299,651 persons, in which, at 1st April, 1938, legislation reducing hours, in principle, to 40 a week had been applied, the percentage of workpeople who were on short time to such an extent as to bring their weekly hours below 40 was 20·37. At 1st April, 1937, among 1,757,369 workpeople employed in 6,119 undertakings in which, at that date, the 40-hour week had been applied, the corresponding figure was 3·91 per cent. Among 465,485 workpeople in the remaining 2,077 undertakings in which the 40-hour week had not been applied, 30·93 per cent. were on short time to such an extent as to bring their weekly hours below 48.

BELGIUM.

Returns received by the National Employment and Unemployment Office from approved unemployment insurance funds with a total membership of 922,567 showed that 15·3 per cent. of these were totally unemployed in February, 1938, as compared with 16·0 per cent. in January, 1938, and 13·7 per cent. in February, 1937. In addition, 17·8 per cent. were employed intermittently in February, 1938, as compared with 19·4 per cent. in January, 1938, and 9·0 per cent. in February, 1937. In February, 1938, 19·9 per cent. of the aggregate possible working days were lost through unemployment; in the preceding month the percentage was 20·2 and in February, 1937, 15·1. Returns received by the National Employment and Unemploy-

NETHERLANDS.¶

Unemployment continued to decline during March. Figures compiled by the State Department of Unemployment Insurance and Employment Exchanges show that, of 555,357 members of subsidised Employment Exchanges show that, of 555,357 members of subsidised unemployment funds making returns for the week ended 26th March, 1938, 23·1 per cent. were unemployed during the whole week and 4·0 per cent. for less than 6 days. In the corresponding week of the preceding month the percentages were 26·3 and 4·7, and in the last week of March, 1937, 25·6 and 3·7. At the end of March, 1938, 391,160 applicants for work were registered at public Employment Exchanges, of whom 372,433 were unemployed; at the end of the previous month the corresponding totals were 440,184, and 420,790, and at the end of March, 1937, 417,628 and 403,365.

SWITZERLAND.**

A further reduction in unemployment occurred in April. At the A further reduction in unemployment occurred in April. At the end of that month 60,370 applications for employment (42.0 per thousand of the employed population according to the census of 1930) were registered at Employment Exchanges, as compared with 66,631 (46.4 per thousand) at the end of March, 1938, and 70,793 (49.3 per thousand) at the end of April, 1937. Offers of situations at the dates mentioned above numbered 2,784, 2,819 and 2,992,

respectively.

Returns from unemployment insurance funds show that, of a total membership of 538,794, 9.6 per cent. were wholly, and 4.7 per cent. partially unemployed at the end of March, 1938, the corresponding figures being 13.4 per cent. and 3.5 per cent. at the end of December, 1937, and 12.7 per cent. and 2.7 per cent. at the end of March, 1937.

* Provisional figure.

† Revised figure.

† Der Arbeitseinsatz im Deutschen Reich, 13th June, 1938. Berlin.

§ Bulletin du Marché du Travail, 8th May, 1937, 13th May, 1938, and 3rd June, 1938. Paris.

|| Revue du Travail, May, 1938. Brussels.

¶ Maandschrift van het Centraal Bureau voor de Statistiek, 30th April, 1938.

|| Revue du Travau, ma, || Mandschrift van het Centraal Bureau voor u The Hague. ** La Vie Economique, May, 1938. Berne.

POLAND.

There was a further decline in unemployment during March. The number of applicants for work remaining on the registers of the Employment Exchanges at the end of the month was 489,985, as compared with 546,822 at the end of February, 1938, and 521,793 at the end of March, 1937.

CZECHOSLOVAKIA.8

There was a further substantial decline in unemployment during May. The total number of applicants for work remaining on the registers of the Employment Exchanges at the end of the month was 285,795, as compared with 361,183 at the end of April, 1938, and 385.061 at the end of May, 1937.

SCANDINAVIAN COUNTRIES.

Unemployment declined in Denmark during May, in Norway during March and in Sweden during April.

Denmark ... According to returns received by the Danish Statistical Department from approved unemployment funds with a total membership of approximately 448,000, 17.9* per cent. of this membership were unemployed at the end of May, 1938, as compared with 20.3† per cent. at the end of April, 1938 and 14.8 per cent. at the end of May, 1937.

Norway. ¶-Returns furnished by ten trade unions with a total membership of 86,402 show that 26.5 per cent. of this membership were unemployed at the end of March, 1938, as compared with 28.2 per cent. at the end of February, 1938, and 23.2 per cent. at the end of March, 1937.

Sweden.**—Of a total of approximately 601,000 members covered by the returns of the reporting trade unions, $10 \cdot 6*$ per cent. were unemployed at the end of April, 1938, as compared with $12 \cdot 7$ per end of the previous month, and 11.2 per cent. at the end of April, 1937.

UNITED STATES. ++

At the end of April, 1938, 7,253,948 applicants were registered at the public Employment Exchanges comprised in, or affiliated to, the United States Employment Service, an increase of 7.0 per cent. as compared with the previous month, and of 31.4 per cent. as compared with April, 1937. Included among the registered applicants are a large number of persons provided with employment on public relief week schemes.

relief work schemes.

Reports received by the American Federation of Labour from affiliated trade unions in 24 cities showed that, in May, 1938, 19* per cent. of the membership of these unions covered by the returns were unemployed, as compared with 20 per cent. in April, 1938, and 11 per cent. in May, 1937.

ÉIRE.

The number of persons on the live registers of the Employment Exchanges fell from 100,076 at 25th April, 1938, to 97,571 at 30th May. The figures for both of these dates are affected by the operation of an Order issued under the Unemployment Assistance Act, 1933, the effect of which is to restrict, during the period from 2nd March to 25th October, the eligibility for unemployment assistance of a certain class of persons living in rural areas. At 31st May, 1937, when a similar Order was in force, the total number of persons on the live registers was 88,480.

AUSTRALIA.§§

Unemployment continued to decline during the first quarter of 1938. The percentage of members of reporting trade unions who were out of work for three days or more during a specified week in that quarter was 8.0, as compared with 8.2 in the preceding quarter, and 9.9 in the first quarter of 1937.

CANADA.III

There was a considerable increase in employment at the beginning There was a considerable increase in employment at the beginning of May. The total number of workpeople employed at 1st May, 1938, by 10,551 firms from which returns were received by the Dominion Bureau of Statistics was 1,024,702, as compared with 1,001,202 at the beginning of April, 1938. If the average number of workpeople employed by the reporting firms in the year 1926 be represented by 100, the index of employment for 1st May, 1938, was 107.4, as compared with 105.0 at 1st April, 1938, and 106.3 at 1st May, 1937 at 1st May, 1937.

NEW ZEALAND.

The number of unemployed males remaining on the registers of the Government Employment Bureaux at 12th February, 1938, was 7,241, as compared with 8,056 at 15th January, 1938, and 28,941 7,241, as compared with 8,056 at 15th January, 1938, and 26,941 at 13th February, 1937. All the foregoing figures exclude men in full-time employment subsidised by the Employment Promotion Fund. In addition, men in receipt of sustenance pay who are totally unfit for employment are excluded from the figures for January, and February, 1938; at both these dates they numbered approximately 8,000. mately 8,000.

- * Provisional figure. † Revised figure.

 † Wiadomości Statystyczne, 15th May, 1938. Warsaw.

 § Prager Tayblatt, 5th June, 1938. Prague.

 | Statistiske Efterretninger, 4th June, 1938. Copenhagen.

 ¶ Information supplied by the Central Bureau of Statistics, Oslo.

 ** Information supplied by the Ministry of Social Affairs, Stockholm.

 †† Information supplied by the Department of Labour; and American Federationist, June, 1938. Washington.

 ‡ Information supplied by the Department of Industry and Commerce, Dublin.
- niblin.
 §§ Information supplied by the Prime Minister's Department, Canberra.

 |||| The May Employment Situation, 1938.
 ||¶ Monthly Abstract of Statistics, March, 1938. Wellington.

CHANGES IN RATES OF WAGES AND HOURS OF LABOUR IN MAY.

Rates of Wages.

In the industries covered by the Department's statistics* the changes in the rates of wages reported to have come into operation in May

in Great Britain and Northern Ireland resulted in an aggregate increase of about £41,100 in the weekly full-time wages of 690,200 workpeople, and in a decrease of £2,000 in those of 81,500 workpeople.

The particulars are analysed by industry groups below:—

Industry Group.		te Number kpeople ed by	Estimated amount of change in Weekly Wages.		
THE RESERVE OF THE PROPERTY OF THE PARTY OF	Increases.	Decreases.	Increases.	Decreases.	
Mining and Quarrying Metal Building Other	359,200 110,800 157,550 62,650	58,500 15,450 7,550	£ 7,500 9,000 16,850 7,750	1,050 450 — 500	
Total	690,200	81,500	41,100	2,000	

In the mining and quarrying group the principal increases affected coal miners in Yorkshire, Scotland, Northumberland, Nottingham-shire, Cannock Chase and Cumberland, for whom there were small increases in the percentage additions to basis rates. The decreases

affected coal miners in Derbyshire and Warwickshire.

In the metal group the principal increases affected workpeople employed in steel melting shops and in steel rolling mills in various districts in Great Britain and tinplate workers in South Wales, Monmouthshire and Gloucestershire, whose wages were increased in accordance with sliding scales based on selling prices to the extent generally of about $1\frac{3}{4}$ per cent. on current rates for the steel workers and 4 per cent. for the tinplate workers. Other workpeople whose wages were increased included blastfurnacemen in several districts, and iron puddlers and millmen on the North-East Coast and in Scotland. The decreases in this group affected workpeople employed in Siemens steel manufacture in South-West Wales, certain chain makers, and pen makers in Birmingham and district.

In the building group there was a general increase of ½d. an hour for men employed by civil engineering contractors in England and Wales, and increases of 1d. an hour for craftsmen and 3d. an hour for labourers in the building trade at Liverpool and Birkenhead.

In the other industry groups the principal increases affected workpeople employed in the aerated waters trade in England and Wales, for whom the minimum rates prescribed under the Trade Boards Acts were increased by 2s. a week in the case of adult male and female workers: bakers in several districts for whom there were increases of various amounts; motor drivers and attendants employed in furniture removing and warehousing in England and Wales, whose wages were increased by 3s. a week for adults and 2s. for youths; and coal and coke loaders and horse carmen in London whose tonnage payments were increased by $\frac{1}{2}$ d. or 1d. The decreases mainly affected brush and broom workers in Great Britain, for most | and 55,200 their hours reduced by about 3 per week.

classes of whom the statutory minimum rates were reduced under the operation of a sliding scale based on the cost of living.

June, 1938.

Of the total estimated increase of £41,100 per week, about £18,100 took effect under arrangements made by joint standing bodies; about £450 was the result of arbitration; nearly £100 was due to the operation of sliding scales based on the cost of living; about £6,900 was due to direct negotiation between employers and work-people or their representatives; and the remaining £15,550 was due to the operation of sliding scales based on selling prices or on the proceeds of the industry.

Of the total decrease of £2,000, about £1,450 was due to the

operation of sliding scales based on selling prices or on the proceeds of the industry, and the remainder to sliding scales based on the

SUMMARY OF CHANGES REPORTED IN JANUARY-MAY, 1938.

Industry Group.	of Wor	te Number kreople by net	Estimated Net Amount of Change in Weekly Wages.		
lin Stell Hage Delices &	Increases.	Decreases.	Increases.	Decreases.	
	1	THE REAL PROPERTY.	£	£	
Coal Mining	441,700	3,000	58,350	260	
Other Mining and Quarrying Brick, Pottery, Glass, Chemi-	46,300	100	9,000	5	
cal, etc	70,150	100	8,050	5	
Iron and Steel	99,100	16,200	19,300	3,150	
Engineering	14,750	100 PM 30 PM	1,100	TO DO SEE THE	
Shipbuilding	107,350	AS1 - 10 1	10,550		
Other Metal	81,900	4,850	10,750	600	
Textile	50,200	79,200	3,750	3,960	
Clothing	2,600		250	-	
Food, Drink and Tobacco	18,450	2,300	1,750	175	
Woodworking, Furniture, etc.	14,900		1,700	THE PLANT	
Paper, Printing, etc Building, Public Works Con-	1,100	open—dr i	50	or second	
tracting, etc Gas. Water and Electricity	894,600	- The 2	93,750	16 1 20 1 1 1 1 1 1 1 1 1 1 1 1 1 1 1 1 1	
Supply	9,450	150	800	10	
Transport	376,200	450	41,500	30	
Public Administration Services	68,800	100	7,200	5	
Other	101,650	9,000	16,150	650	
Total	2,399,200	115,450	284,000	8,850	

In the corresponding five months of 1937, there were net increases of £366,900 in the weekly full-time wages of 2,910,200 workpeople, and net decreases of £6,505 in those of 60,100 workpeople.

Hours of Labour.

In the industries covered by the Department's statistics,* the normal working time of about 2,100 workpeople was reduced by about 23 hours, on average, per week. The changes reported during the five completed months of 1938 have affected 55,400 workpeople, of whom about 200 have had their hours increased by 2½ per week,

PRINCIPAL CHANGES IN RATES OF WAGES REPORTED DURING MAY, 1938.

Industry.	District.	Date from which Change took effect.	Classes of Workpeople.	Particulars of Change.
12 12 18 1 1 1 1 1 1 1 1 1 1 1 1 1 1 1 1			Shepherds	Increases in minimum rates of 4s. 6d. per week for those 21 years and over and of 1s. per week for others. Minimum rates after change: householders—16s. 6d. at under 15 years increasing to 44s, at 21 years and over; others—12s. 6d. at under 15 years
ente en director	Northumberland	13 May {	Stewards, horsemen, cattlemen or stockmen.	increasing to 41s. at 21 years and over.† Increase in minimum rates of 1s. per week. change: householders—16s. 6d. at under 15 years increasing to 40s. 6d. at 21 years and over; others, 12s. 6d. at under 15 years
tache question	and the state of the same of t	li dinel	Other male workers (except casual workers).	increasing to 37s. 6d. at 21 years and over.† Increase in minimum rates of 1s. per week. Minimum rates after change: 11s. 6d. at under 15 years increasing to 33s. 6d. at 21 years and over.†
	in a second design	la More	Horsemen 21 years and over	Increase in minimum rates of 1s. per week. Minimum rates after change: householders—35s. per week of 50 hours, plus 7s. for all time customarily spent in attention to horses; others—34s per week of 50 hours, plus 3s. 6d. for time spent in attention to horses, for those who do not receive board and/or lodging, and 34s. per week of 50 hours and time spent in attention to horses (subject to a deduction of 15s. per week) for those in receipt of board and/or lodging,†
Agriculture	Durham	14 May }	Stockmen and shepherds 21 years and over.	Increase in minimum rates of 1s. per week. Minimum rates after change: householders—46s.; those receiving board and lodging, 38s. (subject to a deduction of 15s. per week); others 39s. 10\dagged d.\dagged.
19 N G AM	Uni and displaced		Other male workers (except casual workers). Female workers	Increase in minimum rates of 1s. per week. Minimum rates after change: 13s. at 14 years increasing to 33s. at 21 and over. Increase in minimum rates of 3d. per day. Minimum rates after change: 2s. 3d. per day for those 14 years and under 18 years and 2s. 9d. per day for those 18 and over.
displayed the state of the stat	Lancashire: Southern Area	1 May {	Male workers 16 years of age and over employed with animals. Other male workers	Increase in minimum rates of 1s. per week. Minimum rates after change: 19s. at 16 years increasing to 39s. at 21 and over. Increase in minimum rates of 1s. per week. Minimum rates after change: 13s. at 14 years increasing to 35s. 6d. at 21 and over.
is the tracked and the same of	Other Areas	1 May {	Male workers 19 years of age and over employed with animals. Other male workers	Increase in minimum rates of ls. per week. Minimum rates after change: 37s. at 19 years increasing to 42s. at 21 and over. Increase in minimum rates of ls. per week. Minimum rates after change: 14s. at 14 years, increasing to 39s. 6d. at 21 and over.
The State of the S	Merionethshire and Montgomeryshire.	1 May	Male workers 21 years of age and over employed as stockmen, teamsters, carters or shepherds. Other male workers 21 years of age and over.	Increase in minimum rate of 6d. per week, change for a week of 58 hours, 35s. 6d.† Increase in minimum rate of 6d. per week. Minimum rate after the change for a week of 52 hours, 31s. 6d.†

* The particulars of numbers affected and amount of change in the weekly wages and hours of labour exclude changes affecting Government employees, agricultural labourers, shop assistants and clerks, for which classes the information available is not sufficient to form a basis for statistics. Where information is available, however, details of changes in the wages and hours of these classes are shown in the list of principal changes recorded. The estimates of the effects of the changes on weekly wages are based on normal conditions of employment and do not take into account the effect of short-time working, etc.

† These increases took effect under Orders issued under the Agricultural Wages (Regulation) Act, 1924

Male workers under 21 years of age | Increases in minimum rates of from 2d to 6d. per week. Mi

rates after change for a week of 58 hours, 11s, 6d, at under 15 years increasing to 31s, 6d, at 20 and under 21 years.†

PRINCIPAL CHANGES IN RATES OF WAGES REPORTED DURING MAY, 1938-continued.

Industry.	District.	Date from which Change took effect.	Classes of Workpeople.	Particulars of Change. (Decreases in italics).
1	Cumberland	17 May	Workpeople employed in and about	Increase of 3 per cent. on basis rates, making the minimum wages
calences bleed, it	Northumberland)	coal mines.	30 per cent. above the basis rates.* Increase of 0.72 per cent. on basis rates, making wages 45.72 per
1000	South Yorkshire		There is a bandon band kill	cent. above the basis rates.† Increase of 0.07 per cent. on basis rates, making wages 38.75 per cent. above the basis rates.‡
	West Yorkshire	7 - 2 - 2	workers not beneared the leaves of the leave	Increase of 0.07 per cent. on basis rates, making wages 38.75 per cent. above the basis rates for underground workers, 37.09 per cent. for surface workers in the Eastern sub-division, and 33.75 per cent. for surface workers in the Western sub-division.
	Nottinghamshire Derbyshire (except	l May	Workpeople employed in and about coal mines.	Increase of 1.90 per cent. on basis rates, making wages 87.45 per cent. above the basis rates.† Decrease of 0.43 per cent. on basis rates, leaving wages 5.16 per
Coal Mining	South Derbyshire). South Derbyshire	i delicito di	ent wagner barrows and the factors	cent. above the basis rates.† Decrease of 3.60 per cent. on basis rates, leaving wages 43.09 per cent. above the basis rates; also subsistence wages reduced by 1d. per day, leaving them 7s. 10d. and 7s. 6d. for adult able-bodied
	Cannock Chase	1 May	Workpeople employed in and about coal mines, other than engine winders, deputies and firemen, examiners and shotlighters.	underground and surface workers respectively.† Increase of 0·15 per cent. on basis rates, making wages 46·54 per cent. above the basis rates for shopmen, mechanics and surface workers not handling coal and 44·54 per cent. for all other workers.‡
	Warwickshire		dian gaille	Decrease of 1 per cent. on basis rates at the majority of the collieries, leaving wayes 72 per cent. above the basis rates at these collieries.
man potential	Scotland	l May	Workpeople employed in and about coal mines.	Subsistence wage payable to adult able-bodied surface workers increased from 7s. 6d. to 7s. 84d. per shift.§ Increase of 2·83 per cent. on basis rates, making wages 138·07 per cent. above the basis rates, and corresponding increases for workpeople (e.g., enginemen, boys and girls) in receipt of consolidated rates.†
190 00 NOON LOOK	Cumberland	17 May	THE RESERVE OF THE PARTY OF THE	Increase of 3 per cent. on basis rates, making the minimum wages 30 per cent. above the basis rates.
Total Commercial	South Yorkshire	1 May	Cokemen and by-product workers	Increase of 0.07 per cent. on basis rates, making wages 38.75 per cent. above the basis rates.‡
Coke, etc., Manufacture.	West Yorkshire	1st full pay in May.	Someone and by product workers	Increase of 1 per cent. on basis rates, making wages 71 per cent. above the basis rates. ¶
Anterespondent of the control of the	South Wales and Monmouthshire.	lst full pay in May.	Cokemen and by-product workers (except those whose wages are regulated by movements in the coal mining industry).	Increase of 13 per cent. on standard rates, making wages 85 per cent. above the standard rates.
A Se see car.	Cleveland	9 May	Ironstone miners	Increase of 2.67 per cent. on basis rates, making wages 41 per cent. above the basis rates. Rates after change for labourers, 5s. 9d. to 6s. 1½d. per shift plus 41 per cent. plus 4d. per shift.
	Leicestershire and the adjoining parts of Lincolnshire.	1st pay day in May.	Ironstone and limestone quarrymen	Increase of 5.75 per cent. on standard rates, making wages 52.25 per cent. above the standard rates.
THE REAL PROPERTY.	North Lincolnshire	1 May	Ironstone miners and quarrymen	Increase of 9 per cent. on standard rates, making wages 71 per cent. above the standard rates.
Other Mining	Corby, Northamp- tonshire. South and West Dur-	1 May 9 May	Certain ironstone miners and quarrymen. Limestone quarrymen	Increase of 2.5 per cent. on standard rates, making wages 50 per cent. above the standard rates. Increase of 2.67 per cent. on basis rates, making wages 41 per cent. above the basis rates. Rates after change for labourers,
and Quarrying.	ham. Morley and district, Yorks.	5 May	The second secon	5s. 9d. to 6s. 1½d. per shift plus 41 per cent. Increase of ½d. per hour. Rates after change include: slabmen, scrapplers and planing machine men, 1s. 6d.; saw frame feeders,
Alle the Mar of	Shepley, nr. Hud- dersfield,	1 Apr.	Sandstone quarryworkers	1s. 2½d. to 1s. 3½d. Increase of ½d. per hour. Rates after change include: quarrymen, 1s. 5½d.; crane drivers and saw frame setters, 1s. 4d.; saw frame feeders, 1s. 2½d.
	Aberdeen district and Kemnay.	Pay day in week commenc-	Granite quarrymen	Increases** of \$\frac{1}{2}\text{d. per ton on the making price of setts.}
Cast Stone and Cast Concrete	London Area (within a radius of 15 miles from Charing Cross).	ing 23 May. 1st pay day in May.	Cast stone and cast concrete products workers.	Adoption of minimum hourly rates for adults of 1s. 5½d., 1s. 4d. and 1s. 3d. for Grades 2, 3 and 4 respectively, and scale of hourly rates adopted for youths, commencing at 5d. at 15 years and increasing to 8½d. at 18 years and to 1s. 1½d. at 20 years—resulting in increases of various amounts.†
Products Manufacture.	South Wales Area	1st pay in May.	Youths	Gala of minimum bounds notes adopted commonging of Ild at
-half an mostro -half waxi on second yell	Cleveland and Dur- ham.	1 May	Workpeople (excluding those engaged on maintenance work) employed at blastfurnaces.	Increase of 2.75 per cent. on standard rates, making wages 49.5 per cent. above the standard rates.
ors to 21d, per	Tees-side Nottinghamshire and Leicestershire.	1 May 1st pay day in May.	Cokemen and by-product workers Workpeople (excluding those engaged on maintenance work) em-	Increase of 5.75 per cent. on standard rates, making wages 52.25 per cent. above the standard rates.
An indirectable at 128 and 128	ld. 1920 hour Massell the norse on starting, rasing the in months? Suntingons	1 1 1 1 1 1 1 1 1 1 1 1 1 1 1 1 1 1 1	ployed at blastfurnaces. Workpeople (excluding those engaged on maintenance work) employed at blastfurnaces.	Increase of 9 per cent. on standard rates, making wages 71 per cent. above the standard rates.
Pig Iron and Iron and Steel	North Lincolnshire	1 May	Skilled engineers, etc., employed on maintenance work at blast-furnaces and at iron and steel works.	Increase of 2.5 per cent. on basis rate, making wages 50 per cent. above the basis rate. Rate after change: 45s. plus 50 per cent. plus tonnage bonus.
Manufacture.	Bilston, Staffs	30 Apr.	Workpeople (excluding maintenance men) employed at blastfurnaces.	49.5 per cent, above the standard rates.
eriorieiro Second	Corby, Northampton- shire. West of Scotland	1 May 1 May§§	Workpeople employed at blast- furnaces. Workpeople (excluding those en-	Increase of 2.5 per cent. on standard rates, making wages 50 per cent. above the standard rates. Increase of 6 per cent. on standard rates, making wages 52 per
standing broke	North-East Coast Area	ATTENDED	gaged on maintenance work) employed at blastfurnaces. Iron puddlers and millmen	cent. above the standard rates.

* This increase was granted under the terms of a decision of the Independent Chairman of the District (Wages) Board for the Cumberland District. The flat-rate additions previously paid of 6d. per shift for male workers 18 years and over and of 3d. per shift for other male workers and for female workers

remained unaltered.

† Apart from the percentage additions to basis rates, certain flat-rate additions per day or per shift, granted in January, 1936, are paid.

‡ Apart from the percentage additions to basis rates, certain flat-rate additions per day or per shift, granted in January, 1936, are paid to all workers, as well as "subsistence allowances" to adult day-wage workers for whom the basis rates plus the percentage additions do not yield certain specified amounts.

§ Flat-rate additions are also paid of is. per day to workers 21 years and over and of 6d, per day to other workers. The subsistence wage payable at the majority of the collieries to adult able-bodied underground workers remained unaltered at 8s. 6d, per shift. At three collieries a lower percentage is payable: the percentage addition is 59 at two collieries and 67 at another.

| Under selling-price sliding-scale arrangements.
| Flat-rate additions are also paid of is. per shift to workers 21 years and over and of 6d, per shift to other workers, subject to the proviso that when the percentage addition to basis rates is more than 32 the cost of the flat-rate advance shall be set off against such increased percentage and only any balance then shown paid as a further increase in wages.

the percentage addition to basis rates is more than 32 the cost of the flat-rate advance shall be set on against such increased percentage and only any balance then shown paid as a further increase in wages.

** Under cost-of-living sliding-scale arrangements.

†† These rates were agreed to by the National Joint Industrial Council for the Cast Stone and Cast Concrete Products Industry (London Area). The occupations are graded as follows: Grade 1 (skilled)—pattern makers, carvers, modellers and all men whom it is agreed are performing the work of skilled occupations are graded as follows: Grade 1 (skilled)—pattern makers, carvers, modellers and all men whom it is agreed are performing the work of skilled occupations are graded as follows: Grade 1 (skilled)—pattern makers (grade 2 (superior semi-skilled)—workers making good stone and concreters thandling shuttering; Grade 3 (semi-skilled)—makers and casters; Grade 4—labourers and all men making repetition units. In addition piecework rates were fixed so as to yield not less than 27½ per cent. over the minimum day work rate,

‡‡ These rates were agreed to by the National Joint Industrial Council for the Cast Stone and Cast Concrete Products Industry (South Wales Area).

§§ This increase took effect from the pay starting nearest 1st May—in most cases this was 1st May.

PRINCIPAL CHANGES IN RATES OF WAGES REPORTED DURING MAY, 1938-continued.

Industry.	District.	Date from which Change took effect.	Classes of Workpeople.	Particulars of Change. (Decreases in italics).
	West of Scotland	30 May	Workpeople employed at iron puddling forges and mills and	Increase* of 2.5 per cent. on standard rates, making wage 72.5 per cent. above the standard rates.
top 31 - 85 under	Great Britain†		sheet mills. Workpeople employed in steel melting shops (melters, pitmen, slagmen, ladlemen, furnace helpers, gas producermen, semi- skilled workers and labourers,	Increase* of 2.5 per cent. on standard rates, making wages 50 per cent. (basic process) and 25 per cent. (acid process above the standard rates.
Head & T. S. A. September 1997 1997 1997 1997 1997 1997 1997 199	North-East Coast Area (except cer- tain men employed at Gateshead). Barrow-in-Furness		etc.). Men employed on direct production in steel rolling mills. Rail millmen, merchant millmen,	Collection 1 1000 to 1 1000 to
sam distribution of the second	Workington Scunthorpe		enginemen, cranemen, etc. Steel millmen and labourers (datal workers). Steel millmen, wagon builders and	Increase* of 2.5 per cent. on standard rates, making wage
BE DON'THE ALL WHILE COMPLETE WAS A STREET	Bilston, Staffs West of Scotland		repairers. Steel millmen, maintenance men, etc. Millmen, gas producermen, enginemen, cranemen, firemen and mill	50 per cent. above the standard rates.
wesking say he sh yo mados madosid rosman moyama	Cleveland, Cumber- land and North	1 May	labourers, semi-skilled workers and general labourers employed in steel rolling mills. Bricklayers employed at blast- furnaces.	Ingresse* of 2.5 per cent, on the besis rate, making weapens
Pig Iron and Iron and Steel Manufacture	Lincolnshire. England and Scotland.		Bricklayers employed in iron and steel works in England and steel works in Scotland.	Increase* of 2.5 per cent. on the basis rate, making wage 50 per cent. above the basis rate. Rate after change 1s. 1.5d. per hour plus 50 per cent. plus tonnage bonus.
—contd.	North - East Coast Area. North - East Coast Area.		Bricklayers' labourers employed at blastfurnaces and at iron and steel works. Skilled and semi-skilled craftsmen 21 years and over employed at	Increase* of 2.5 per cent. on the basis rate, making wages 50 per cent. above the basis rate. Rate after change: 10.5d, per hour plus 50 per cent. Increase* of 2.5 per cent. on basis rates, making wages 50 per cent. above the basis rates. Rates after change for Class "A"
top the Labergy k	North - East Coast Area.		blastfurnaces and at iron and steel works. Joiners, wagonwrights and wagon repairers employed at certain iron and steel works.	or skilled men, 1s. 0.25d. per hour plus 50 per cent. plutonnage bonus. Increase* of 2.5 per cent. on basis rates, making wages 50 per cent. above the basis rates. Rates after change: joiners and wagonwrights, 1s. 0.15d. per hour; wagon repairers, 11.89d
	Scotland, North- East Coast and South Yorkshire district.		Roll turners employed at iron and steel works.	per hour; plus in each case 50 per cent. plus tonnage bonus. Increase* of 2·5 per cent. on basis rates, making wages 50 per cent. above the basis rates. Rates after change: Scotland ls. 1·2d. per hour; North-East Coast and South Yorkshir district, 1s. 0·75d. per hour; plus in each case 50 per cent
	South-West Wales	1 May	Workpeople (excluding those engaged on maintenance work) employed in Siemens steel manufacture;—	plus tonnage bonus.
NO 10 POROS GIOLO	conduction behavior of the		Adult workers	Decrease* of 1.25 per cent. on basis rates, leaving wages 73.75 per cent. on basis rates up to and including 29s. per week and varying inversely with the basis rates from 71.25 per cent. on a basis rate of 30s. to 23.75 per cent. on basis rates of 53s. and over per week.
Transfer on the	TO THE PARTY OF TH	AND THE AND THE	Youths 18 and under 21 years Boys under 18 years	Decrease* of 1.25 per cent. on basis rates, leaving wages 65 per cent. above the basis rates. Decrease* of 1.25 per cent. on basis rates, leaving wages 28.75 per cent. above the basis rates (plus an ex-gratia bonus of 3d. per ship previously paid).
	Oldham	Commence- ment of pay period in week beginning	Machinemen	Increase of 1s. per week on basis rate.
o para year sa	Liverpool	23 May 23 May	Maintenance men who are fully qualified skilled mechanics.	Bonus granted of 3s. above the recognised skilled fitters' rate of the district. Minimum rate after change: 49s. per week plus a bonus of 20s. for timeworkers.
n 1982 as years b 1982 as years b 19 1982 as box	Retford	Week com- mencing 2 May 13 May	Platers, riveters and holders-up	Adoption of minimum scales of rates of 33s., 36s. and 39s. per week, according to the nature of the work done and the ability of the worker, plus a bonus of 20s. for timeworkers. Increase of 2s. per week on basis rates. Rates after change platers, 47s.; riveters, 42s.; holders-up, 36s.; plus in each
Engineering	Ipswich, Norwich and Colchester.	Beginning of pay period following	Plate and machine moulders	case a bonus of 20s. for timeworkers. Adoption of a minimum rate, after two years experience on plat and machine moulding, of 6s. above the labourers' rate. Minimum weekly rates after change: Ipswich, 36s.; Norwich 34s. 6d.; Colchester, 33s.; plus in each case a bonus of 20s. fo
e name pontante.	Basingstoke, Guild- ford, Reading and Weymouth.	13 May Pay period immediately following 1 May	to the permit events. (active and allows and to place and active	timeworkers. Increase in the differential rate for toolmakers to 2½d. per hour above the district rate for skilled fitters and turners and for millwrights 1d. per hour above the district rate for skilled fitters and turners on starting, rising to a differential of
ng 98 maas pil. Sarte: 918, 170 Sarte: 918, 170	Lymington, and aircraft establishments at Cowes, Southampton, Hamble, Portsmouth and Woodley (Berks.).	Pay period immediately following 22 May	Qualified toolmakers and skilled millwrights.	2d. per hour, after six months' continuous service. Weekly rates after change: toolmakers—Basingstoke, 55s. 0½d. Guildford and Reading, 54s. 9½d.; Weymouth, 57s. 3½d. millwrights—Basingstoke, 49s. 2d. rising to 53s. 1d.; Guild ford and Reading, 48s. 11d52s. 10d.; Weymouth, 51s. 5d55s. 4d.; plus in each case a bonus of 20s. for timeworkers.
vo of estate paid	(DETRS.).	The 4.5 to cold the section sent a cold with the section sent a cold with the section	Workpeople employed in making hand-hammered chain from iron up to and including 11/2 in. diameter.	Decrease; in general minimum time rates and general minimum piece rates fixed under the Trade Boards Acts from 10 per cent below to 15 per cent; below the basis rates. General minimum time rate after change for adult workers, 5\footnote{\phi}\footnote{\phi}\delta\$, per hour.
Chain Manufacture.	Great Britain	1 May	Workpeople employed in making dollied and tommied chain from iron No. 6 I.S.W.G. up to and including 3½ in. diameter, and hand-hammered chain from iron 3 in. up to and including ½ in.	Decrease; in general minimum time rates and general minimum piece rates fixed under the Trade Boards Acts from 10 per cent below to 15 per cent. below the basis rates. General minimum time rate after change for lowest paid adult workers, 1s. 1 \frac{14}{16}d. per hour.
A Sinfrow Ma 'At Simports Bon' At the Ada beg 934 Manager et 2007 a	langero 1030, our medal entero, 1888, and indi- in the state again against again or. The absoluteges we a collector a tower secure a collector a tower secure	oth hotamy, be a single of the	diameter. Male timeworkers 21 years and over	Decrease [‡] of 1s. 4d. per week for skilled men and charge hands and 1s. per week for others. Rates after change: toolmakers over 25 years, 72s. 8d. and 63s. 2d.; toolmakers, 21 to 25 years 53s. 2d.; charge hands in hardening shops and rolling mills 65s. 2d.; charge hands in shaking mills and tempering and colouring shops, 57s. 2d.; others, 44s.
Manufacture of Steel and Metal Pens and Stationers' Metal Sundries.	Birmingham and district.	Pay day following 1 May	Male timeworkers under 21 years Apprentices Female dayworkers and learners	Decreases‡ of amounts varying according to age from 3d. to 9d. per week. Decreases‡ of amounts varying according to age from 2d. to 6d. per week.
MINE WEST OFFI	de estental emplore attornation ora-lescon ale decomposition entre	sterous) to vat if their) here expect that I and not fingured to	Decreases of amounts varying according to age from 2d. to 5d. per week. Rate after change for dayworkers 18 years and over, 22s. 7d. Decrease of 5d. per week in basic piecework rate (24s. 6d. to 24s. 1d.).

* Under selling-price sliding-scale arrangements.
† This increase affected mainly the employees of firms affiliated to The Iron and Steel Trades Employers' Association, the principal districts affected being the North-East Coast, Cumberland, Lancashire, South Yorkshire, Lincolnshire, the Midlands, South Wales and West of Scotland.

‡ Under cost-of-living sliding-scale arrangements.

PRINCIPAL CHANGES IN RATES OF WAGES REPORTED DURING MAY, 1938—continued.

Industry.	District.	which Change took effect.	Classes of Workpeople.	Particulars of Change. (Decreases in italics).
Tinplate Manufacture.	South Wales, Mon- mouthshire and Gloucestershire.	1 May	Workpeople (excluding those engaged on maintenance work) employed in tinplate manufacture.	Increase* of 4.875 per cent. on standard basis rates, making wages 23.625 per cent. above standard basis rates.†
inen and Cotton Iandkerchief and Household Goods and Linen Piece-Goods.	Northern Ireland	2 May	Female workers employed on punch hemstitching on Singer machines 71 W3.	Scales of piece prices introduced for certain sizes of white dyed cotton handkerchiefs including gingham finish zephyrs.;
Silk Dyeing and Finishing.	Macclesfield	Pay day in week ending 14 May.	Workpeople employed in the silk dyeing and finishing trade.	Cost-of-living wage decreaseds from 59 to 54 per cent. on basis rad Minimum weekly rates after change: men 21 years and or 49s. 3d.; women 18 years and over, 30s. 10d.
Hosiery Finishing.	Nottingham and district.	Pay day in week ending 28 May.	Male and female auxiliary workers and female menders.	Revised scales of wages adopted resulting in increases of \(\frac{1}{4} \)d. per hour. Rates after change: female auxiliary work \(3\frac{1}{4} \)d. at 14 years increasing to 8d. at 21 years and over; male auxiliary workers, \(3\frac{1}{4} \)d. at 14 years increasing to 10d. at 21 years a over; male auxiliary workers, \(3\frac{1}{4} \)d. at 14 years increasing 1s. \(1\frac{1}{4} \)d. at 21 years and over.
Calico Printing	Great Britain and Northern Ireland.	1st pay day in June.	Machine calico printers	Supplementary cost-of-living wage decreased from 25.65 to 25 per cent. on basis wages, the flat rate bonuses of 18s. and 12s. journeymen and apprentices respectively remaining unchan
Felt Hat Making.	Atherstone and Bedworth.	Pay day in week beginning 16 May	Male pieceworkers	Bonus of 22½ per cent. on list prices increased to 25 per cent
o in an angloress of the company of	Liverpool, Birken- head and Wallasey.	23 May	Bakers and confectioners	Increases of 2s. per week for adult male workers and of per week for juniors. Weekly rates after change for of work: forehands and ovenmen, 68s., tablehands, 62s.; junior factories: 20s. at 17 years increasing to 40s. at 20; stablehands, at 17 years increasing to 37s. at 20.
to de james de la dela de	Coalville, Hinckley, Ilkeston, Leicester, Long Eaton, Lough- borough, Notting- ham, Nuneaton and	D . D . D . D . D . D . D . D . D . D .	Bakers and confectioners employed by co-operative societies.	change: factories—forehands, 76s. 6d., doughmakers, 71s. machinemen, 70s. 6d., firemen and ovenmen, 69s. 6d., table, 67s. 6d.; ordinary bakeries—forehands, 67s. secondhands and singlehands, 64s. 6d., tablehands, 62s.
to the street of	Wigston. Barnstaple, Bideford, Dartmouth, Exeter, Newton Abbot, Teignmouth, Torquay	1st pay day in week com- mencing 16 May.	Bakers and confectioners employed by co-operative societies.	confectioners 2s. per week extra. Adoption of scales of weekly rates resulting in increases of varamounts. Rates after change: adult male workers—do makers, 57s. 6d. to 63s., tablehands, 53s. 6d. to 59s., a workers, 52s.; juniors—male workers—11s. or 11s. 6d 14 years increasing to 37s. to 40s. at 20, according to grade
research to the control of the contr	and Tiverton. Cornwall	1st pay day in week com- mencing 16 May.	Bakers and confectioners employed by co-operative societies affiliated to the Cornwall District Hours and Wages Board of the Co- operative Union, Ltd.	society. Revised scales of weekly rates adopted as follows:—adult workers—tablehands, 59s., first or singlehands, 5s. per extra; juniors, 12s. at 14 years increasing to 42s. 6d. at 2 constant of the second
Baking	Airdrie, Bellshill, Carluke, Coatbridge Hamilton, Lanark, Motherwell, Shotts and Wishaw.	1st pay	Bakers and confectioners	Increase of 3s. per week. Rate after change for journeymen,
e oeut, obserbati e 104, per auce technic peroce merger, la 184.	Lanarkshire	28 May	Bakers and confectioners employed by co-operative societies affiliated to the Lanarkshire Central Dis- trict Hours and Wages Board of the Co-operative Union, Ltd.	Increase of 3s. per week. Rate after change for journeymen, 7
otes. Scheduler Grade & Area Grade J. 46s. Sd.	Ayrshire	lst pay day in May.	Bakers and confectioners Bakers and confectioners employed	Increase of ls. per week. Rates after change for journeys. Ayr and Kilmarnock co-operative societies, 70s. per week 45 hours; other co-operative societies and private traces of ls. per week. Rate after change for journeymen, Increase of ls. per week. Rate after change for journeymen,
sion : obuled a	Fife and Kinross	day in May.	by co-operative societies affiliated to the District Hours and Wages Board of the Co-operative Union, Ltd.	- inchest Deville of the control of
is when been de	Greenock Perth	lst pay day in May.	Bakers and confectioners	Increase of 2s. per week. Rate after change for journeymen, Increase of 1s. per week. Rate after change for journey
	Vale of Leven, Dum- barton and Helens- burgh.		Bakers and confectioners	72s. 6d. Increase of 1s. 6d. per week. Rate after change for journey 71s. 6d.
19, 16t to 17, on 25d, of weeker 56 8 from rubes dock 3	Durgii.	May.	Male workers	Increase in general minimum time rates of 6d. to 2s. per and of ½d. per hour (1s. 5d. to 1s. 5½d.) in the piecework time rate. Minimum time rates after change: 12s. 6d
Aerated Waters Manufacture.	England and Wales	2 May	Female workers	under 15 years increasing to 54s, at 21 and over.** Increase in general minimum time rates of 6d, to 2s, per and of ½d, per hour (9½d, to 9¾d.) in the piecework basis rate. Minimum time rates after change: 12s, 6d, at to 15 years increasing to 29s, at 18 and to 30s, at 19 and over the second sec
Vehicle Building.	Various districts in Scotland.††	14 May	Bodymakers, cartwrights, finishers, carriagemakers, wheelers, woodcutting machinists, smiths, painters, trimmers, and apprentices.	Increase of ½d. per hour in the national minimum time (1s.7d. to 1s. 7½d.), and of proportional amounts for pworkers and apprentices.
Paper Box Manufacture.	Northern Ireland	23 May {	Workpeople employed in the paper box trade:— Male workers Female workers	Increases in general minimum time rates of 6d. to 2s. per weel Increases in general minimum time rates of 6d. to 1s. per v of \(\frac{1}{2} \)d. per hour in the piecework basis time rates, and scale of piece rates fixed resulting in increases of va

* Under selling-price sliding-scale arrangements.

† Adult male datal workers whose basis rates are 6s. 10½d. per day or less receive in addition an ex-gratia bonus of 7·5 per cent.

† The scales of piece prices introduced took effect under Orders issued under the Trade Boards Acts. Full details of the minimum rates are contained in the Confirming Order of the Minister of Labour, obtainable from H.M. Stationery Office.

§ Under cost-of-living sliding-scale arrangements.

|| In respect of the preceding pay period.

¶ See also under "Changes in Hours of Labour."

** These increases took effect under Orders issued under the Trade Boards Acts. Full details of the minimum rates are contained in the Confirming Orders

of the Minister of Labour, obtainable from H.M. Stationery Office.

†† This increase took effect under an agreement between the Scottish National Vehicle Builders' Association, the National Union of Vehicle Builders and the Amalgamated Society of Woodcutting Machinists, and did not apply to craftsmen in districts (comprising most large towns except Aberdeen) where special district standard rates, which are in excess of the national minimum rates are paid.

June, 1938.

PRINCIPAL CHANGES IN RATES OF WAGES REPORTED DURING MAY, 1938-continued.

Industry.	District.	Date from which Change took effect.	Classes of Workpeople.	Particulars of Change. (Decreases in italics).
to shirts he may related a shirts of	Liverpool, Birken- head and district.	1 May	Bricklayers, masons, tilers, carpenters and joiners, woodcutting machinists and sawyers, slaters, plasterers, plumbers, painters, street masons and paviors, asphalters, navvies, potmen and labourers.	Increases of 1d. per hour for craftsmen and \(\frac{3}{4}\)d. for labourers, Rates after change: bricklayers, masons (banker hands), tilers carpenters and joiners and plumbers, 1s. 9\frac{1}{4}\)d. plus 2s. per week tool money"; masons (fixers), 1s. 10d. plus 2s. per week tool money"; plasterers, 1s. 10d.; woodcutting machinists, sawyers slaters, painters, street masons and paviors, 1s. 9\frac{1}{4}\)d.; asphalters 1s. 9d.; potmen and scaffolders, 1s. 4\frac{1}{4}\)d.; craftsmen's labourers 1s. 4\frac{1}{4}\)d.; navvies and general labourers, 1s. 3\frac{3}{4}\)d.*
Building {	London district	1st pay day in May.	Road transport workers employed by master builders.	filterease of 3s. per week. Rates after change; carmen—1-horse 61s., 2-horse, 65s.; assistant horsekeepers and stablemen, 61s. motor drivers, 59s. to 78s. according to tonnage; tractor (steam or I.C.) and steam waggon drivers, 77s.; mates of statutory attendants 18 years and over, 64s.; drivers of mechanical vehicles with trailers, 6d, per day more
Public Works Contracting.	Newry London (Metropolitan Police Area).;	Beginning of 1st full pay week in May.	Craftsmen	Increase of ½d. per hour (1s. 8d. to 1s. 8½d.).† Increase of ½d. per hour. Rates after change for jabourers: Grade I Areas, 1s. 3½d.; II, 1s. 3d.; III, 1s. 2½d.;
Civil Engineering.	England and Wales§	Beginning of 1st full pay week in May.	Men employed by civil engineering contractors.	Increase of ½d. per hour. Rates after change for navvies and labourers: County of London, ls. 3½d.; Class I districts, ls. 3d. IA, ls. 2½d.; II, ls. 2d.; IIA, ls. 1½d.; III, ls. ld.; IIIA, ls. 0½d.; IV, ls.§
Electricity Generating Stations.	Greenwich ,	20 Nov. 1937.	Electrical workers employed in tramway and trolleybus genera- ting station, substations and distribution sections of the Lon- don Passenger Transport Board.	Increase of ½d. per hour. Rates after change include: elec- tricians, 1s. 10½d.; electricians' mates, 1s. 6.05d.
Road Passenger Transport.	Various districts in Scotland.¶	1 Mar.	Omnibus drivers, conductors and conductresses.	Revised rates of wages adopted, resulting generally in an increase of ½d. per hour** except for those operating from the company's Edinburgh Depot and employed before 22nd June, 1931, for whom there was an increase of ½d. per hour. Rates after change include: Scale A: drivers, 1s. 3½d. to 1s. 4½d. after 12 months; conductors, 1s. 1½d. to 1s. 2½d. after 12 months; conductors operating from Edinburgh Depot and employed prior to 22nd June, 1931, 1s. 3d.; junior conductors, 8½d. at 18 years to 1s. at 20½ years; conductresses, 8½d. to 9d. after 6 months. Scale B (certain subsidiary companies): drivers, 1s. 3½d. to 1s. 4½d. after 12 months; conductresses, 8½d. to 9d. after 6 months; conductors (youths), 8½d. at 18 years to 1s. 1d. at 21 years. Scale O (Northern subsidiary companies): drivers, 1s. 3d. to 1s. 4d. after 12 months; conductresses, 8d. to 8½d. after 6 months
	Glasgow	1 May	Certain classes of manual workers employed by the Corporation Transport Department.	conductors (youths) 8d, at 18 years to 1s. 0½d, at 21 years. Increase of 2s, per week. Rates after change include: motormen and conductors, 63s. to 70s. 6d.; omnibus drivers, 66s. 6d. to 73s. 6d.; conductresses, 63s.; car cleaners or washers—day, 61s.; night, 65s. and 68s.††
Commercial Road Transport.	England and Wales	1st full pay day in May	Motor drivers and statutory attendants employed in the furniture removing and warehousing industry.	Increase of 3s, per week for adults and 2s, for youths.;
AND STATE OF THE S	Chester-le-Street	1st pay in May.	Manual workers employed by the Rural District Council.	Cost-of-living bonus reduced§§ from 57 to 54 per cent., making, with special 5 per cent. on basic rates, a total of 59 per cent. above basic rates. Rate after change for scavengers: 64s. 10d. per week inclusive of bonus.
Local Authorities	Hartlepool	2 May	Manual workers employed by the Corporation.	Decrease§§ of \(\frac{1}{4}\)d. per hour. Rates after change include: general labourers, 1s. 2d.; roadmen, 1s. 3d.; street sweepers, 1s. 1\(\frac{1}{2}\)d.; refuse collectors, 1s. 2\(\frac{1}{4}\)d.
(Non-Trading) Services.	Certain Authorities in Kent, Surrey and Sussex.	1st pay day in May.	Male manual workers, except those whose wages are regulated by movements in other industries.	Increase of 2s. per week in the minimum rates. Scheduled minimum rates after change for labourers: Grade 5 Area, 57s.¶¶ Grade 4, 52s. 6d.; Grade 3A, 50s. 7d.; Grade 3, 46s. 8d., Grade 2, 44s. 9d.; Grade 1, 40s. 11d.
The second second	Derbyshire Kent	4 May 23 May	Manual workers employed by the County Council. Manual workers employed by the County Council.	Increase of \$\frac{1}{4}\text{d}\$, per hour. Rates after change include: road labourers, 1s. 1\$\frac{1}{4}\text{d}\$, road scavengers, 1s. 0\$\frac{1}{4}\text{d}\$. Revised rates of wages adopted resulting in increases of various amounts. Rates after change for labourers: Group I, 42s.; Group II, 43s.; Group III, 45s.; Group IV, 50s.†
	And the Anth Son	of regulating	Male workers 21 years and over with 3 years' experience in certain operations and those of all ages who have served at least 5 years' apprenticeship in one or more of these operations. Other male workers except indenting	Decreases of \(\frac{1}{2} d. \) per hour in the minimum time rate fixed under the Trade Boards Acts (1s. 2d. to 1s. 1\frac{1}{2} d.) and of \(\frac{1}{2} d. \) in the piecework basis time rate (1s. 3\frac{1}{2} d. to 1s. 2\frac{1}{2} d.). Decrease \(\frac{1}{2} \) of \(\frac{1}{2} d. \) per hour except for those 18 to 19, 16\frac{1}{2} to 17, and 14.
Brush and Broom Manufacture.	A Commanda Autoria	1 May	tured apprentices. Female pan hands Female workers (other than pan hands and learners). Male and female pieceworkers on	under 16 years. Minimum rates after change: 24d. at under 14½ years increasing to 11d. at 21 years and over. Decreases§§ for certain occupations of 4d. or 4d. in time rates and of 4d. per hour in the piecework basis time rates. Decreases§§ in time rates of 4d. per hour for those 16 and under 16½ and those 17 and under 18. Minimum rates after change: 24d. at under 14½ years increasing to 64d. at 21 years and over. Decrease§§ in the minimum piece rates from 20 per cent. to 22½ per
			certain operations. Apprentices	cent. below the list. Decreases§§ proportional to the above.

* Further increases of \(\frac{1}{2} \)d. for craftsmen and \(\frac{1}{2} \)d. for labourers are to operate as from 1st January, 1939, and 1st January, 1940.

† See also under "Changes in Hours of Labour."

† This increase was agreed upon by the Public Works Conciliation Board for the London Area. In the Bexley district the increase was 1d. per hour, due to the regrading of the district from Grade III to Grade II.

§ This increase was agreed upon by the Civil Engineering Construction Conciliation Board in December, 1937, when it was decided to increase wages by a general advance of 1d. per hour in two equal instalments, the first \(\frac{1}{2} \)d. becoming payable in January, 1938. (See February, 1938, Issue of this GAZETTE, page 71). Since that date the operation of the two general wage advances has been postponed in the case of Scotland until 1st January, 1939, when the total advance of 1d. per hour will come into operation, but with the proviso that on any job in Scotland on which the first advance of \(\frac{1}{2} \)d. has been put into operation it shall continue to be paid. For classification of places, see June, 1936 issue of this GAZETTE (page 227) and the August, 1936, issue (pages 304-5). In a few cases, reported in various issues of this GAZETTE, the classification has been altered since these dates.

|| This increase is in accordance with an Arbitration Award and is retrospective to the date shown.

| The scales of rates described are embodied in an agreement made between an important company (and its subsidiaries) operating in Scotland and the Transport and General Workers' Union and are retrospective to the date shown.

| This increase is the result of a recommendation by the National Joint Industrial Council for Road Passenger Transport (Tramways, Trolleybuses and Motor Omnibuses).

| This increases result from an Agreement made by the Joint Industrial Council for the Furniture Removing and Warehousing Industry to conform to the

tt These increases result from an Agreement made by the Joint Industrial Council for the Furniture Removing and Warehousing Industry to conform to the wages scales of the National Joint Conciliation Board for the Road Motor Transport Industry (Goods).

§§ Under cost-of-living sliding-scale arrangements.

||| The Authorities affected are mainly those affiliated to the Southern Home Counties District Joint Industrial Council for Local Authorities' Non-Trading Services (Manual Workers). In some instances the increase operated from 1st April.

¶¶ Subject to rate not exceeding the minimum rate of London Area Joint Industrial Council (at present 56s.) during period up to the first pay day following 1st April, 1939.

PRINCIPAL CHANGES IN RATES OF WAGES REPORTED DURING MAY, 1938-continued.

Industry.	District.	Date from which Change took effect.	Classes of Workpeople.	Particulars of Change. (Decreases in italics).
Skip and Basket Making.	Lancashire and Cheshire.	2 May	Skip and basket makers	Decrease* of 2 per cent. on list prices, leaving wages 81½ and 71½ per cent. above the list for timeworkers and pieceworkers respectively.
Entertainments	Various towns in Eng- land and Wales.†	21 Feb.	Musicians employed at certain variety theatres.	Increase of 4s. per week. Minimum rates after change: Group A 69s.; Group B, 70s.; Group C, 72s.
General Waste Materials Reclamation.	Northern Ireland	9 May	Workpeople employed in the general waste materials reclamation trade.	New scales of general minimum time rates fixed resulting in increases of various amounts. Minimum time rates after change: 4d. per hour at under 16 years increasing to 11d. a 22 years and over for male workers, and 4d. per hour at under 18 years increasing to 5½d. at 20 years and over for femal workers. Also increase of ½d. per hour in the piecework basitime rates, making minimum rates after change 11½d. for male workers and 6½d. for female workers.
AND DESCRIPTION OF THE PERSON	England and Wales	9 May	Certain classes of male nightworkers employed in the milk distributive trade whose ordinary hours entail employment for at least 5 hours a night between 9 p.m. and 5 a.m.	Scale of minimum rates fixed.‡ Minimum weekly rates after change for A, B and C Areass respectively: foremen, 58s., 71s and 77s. 6d.; pasteurizers, 30s., 37s., and 42s., at 18 and under 19 years increasing to 49s., 59s., and 63s. at 21 years and over.
ENGLISH THE	London	2 May	Loaders and horse carmen employed in the coal and coke distributive trade.	Increases of ½d. per ton for loaders and coke carmen and of 1d. per ton for coal carmen. Tonnage rates after change include loaders—sidings, 1s. 8d. and 1s. 11d.; bays and shoots, 1s. 4d and 1s. 7d. for large and small sacks respectively; carmer 1s. 8½d.
AND	London (Smithfield Meat Market).	26 Mar.	Workpeople employed in the central meat markets.	Increases of 1s. 6d. per week for regular humpers and adult offa men, of 2s. per week for regular cutters, scalesmen and nigh men and of 6d. per day for casual men. Minimum rates afte change; regular men—humpers, 71s. 6d.; offal men, 66s. 6d. night cutters, scalesmen and night men, 82s. per week; casua men—humpers, 16s. 6d.; cutters, 18s. 6d.; offal men, 15s. pe day. The rates for regular offal men under 21 years remained unchanged, viz., 30s. per week at 15 increasing to 60s. a 20 years.
Retail Distribution.	North Lonsdale district.	1st pay day after 9 May.	Transport workers employed by co- operative societies affiliated to the District Hours and Wages Board of the Co-operative Union, Ltd. (except those employed wholly or mainly as dairy workers).	Adoption of new scales of minimum weekly rates involving in creases of various amounts for certain workers. Minimum weekly rates after change include: drivers of one-horse vehicles 57s.; drivers of mechanically propelled vehicles, 62s.; con carriers-off and fillers, 57s.; juniors—11s. 9d. at 14 years in creasing to 41s. at 20 years.; junior drivers of light motors—36s. during 1st year, 41s. during the 2nd year, and 48s. 60 during 3rd year, adult rate payable after 3 years' service or a 21 years whichever is the earlier.
	Macclesfield, Crewe and district.	First pay day in week commenc- ing 1 May.	Transport workers employed by cooperative societies affiliated to the District Hours and Wages Board of the Co-operative Union, Ltd. (except those employed wholly or mainly as dairy workers).	Adoption of new scales of minimum rates involving increases of various amounts for certain workers. Minimum weekly rate after change include: stablemen, carriers and coal fillers, 57s. one-horse carters, 59s.; mechanical vehicle drivers, 62s. 62 tons and under carrying capacity and 65s. 6d. over 2 ton carrying capacity: juniors—11s. 9d. at 14 years increasing t 41s. at 20 years.
	Various towns in the Midland Counties.	Pay day in week ending 23 May.	Workpeople employed by co-operative societies affiliated to the Midland Sectional Council of the Hours and Wages Board of the Co-operative Union, Ltd.	Adoption of new scales of minimum rates resulting in increases of various amounts for certain workers. Minimum weekly rate after change for Group I towns include: males—assistants 61s. 6d. at 21 years increasing to 66s. at 23 years and over clerks, 49s. at 20 years increasing to 78s. 6d. at 26 years and over; others 21 years and over, 61s. 6d.; females—clerk 37s. 6d. at 20 years increasing to 45s. at 23 years and over others 21 years and over, 39s. juniors—males 12s. 6d. at 4 years increasing to 46s. at 20 years, females 11s. 6d. a 14 years increasing to 35s. at 20 years.
Secondary of the second	Cornwall	First pay day in week commenc- ing 4 Apr.	Workpeople employed by co-operative societies affiliated to the Cornwall District Hours and Wages Board of the Co-operative Union, Ltd.	Revised scales of minimum weekly rates and system of grading adopted, resulting in increases of various amounts for som workers and in no change for others. Revised rates include male assistants, 44s. 6d. at 21, increasing to 54s. 3d. or 52s. fo Grades 1 and 2 respectively at 25 years; female assistants 27s. 6d. at 21, increasing to 35s. and 32s. for Grades 1 and respectively at 24 years; clerks.—Males 44s. 6d. at 21 year increasing to 56s. 3d. or 54s. for Grades 1 and 2 respectively females 29s. at 21 years increasing to 36s. 9d. or 34s. fo Grades 1 and 2 respectively. The rates for workers 20 year and under remained unchanged at 11s. at 14 years increasing to 33s. 3d. at 20 years for males and 8s. at 14 years increasing to 25s. 6d. at 20 years for females, in both Grades 1 and 2.¶

PRINCIPAL CHANGES IN HOURS OF LABOUR REPORTED DURING MAY, 1938.

Industry.	District.	Date from which Change took effect.	Classes of Workpeopl	Particulars of Change.
Baking	Greenock	lst pay day in May.	Bakers and confectioners	Decrease of 1 hour per week (48 to 47).**
Paper Box Manufacture.	Northern Ireland .	23 May	Workpeople employed in the paper box trade.	Normal number of hours of work as declared by the Trade Board reduced from 48 to 45 per week.**
Building	Newry	12 May	Building trade operatives	Decrease of 2 hours per week (48 to 46).**
Local Authorities (Non-Trading Services).	Kent	23 May	Manual workers employed by the County Council.	Winter hours reduced from 48 to 46 per week and winter period extended to six months, resulting in an average reduction over the year of 1½ hours per week.**

* Under cost-of-living sliding-scale arrangements.
† The theatres affected are Group A:—Swansea Empire, Portsmouth Hippodrome, Wolverhampton Hippodrome; Group B:—Nottingham Empire, Birmingham Empire, Leeds Empire, Hull Palace, Theatre Royal, Nottingham; Group C:—Sheffield Empire, Newcastle Empire, Liverpool Empire, Brighton Hippodrome, Birmingham Hippodrome.

‡ These increases took effect under Orders issued under the Trade Boards Acts. Full details of the minimum rates are contained in the Confirming Orders of the Minister of Labour, obtainable from H.M. Stationery Office.

§ The areas are as follows:—Area A.—Areas administered by Rural District Councils, Municipal Borough Councils and Urban District Councils with a population of less than 10,000 other than any area within the Metropolitan Police District; Area B.—Areas other than A and C; Area C.—City of London and the Metropolitan Police District.

|| The rates for Group II and Group III towns are 7½ per cent. and 10 per cent. respectively less than these rates.

¶ Grade 1—Penzance, Falmouth, Saltash. Grade 2—St. Columb Road.

*** See also under "Changes in Rates of Wages."

TRADE DISPUTES IN MAY.*

Number, Magnitude and Duration.—The number of disputes | 9, directly involving 2,000 workpeople, on other questions respecting avolving stoppages of work, reported to the Department as begin- | working arrangements; and 9, directly involving 1,600 workpeople, involving stoppages of work, reported to the Department as beginning in May in Great Britain and Northern Ireland, was 74, as compared with 83 in the previous month and 90 in May, 1937. In these 74 new disputes about 14,300 workpeople were directly involved, and 5,900 workpeople indirectly involved (i.e., thrown out of work at the establishments where the disputes occurred, though not themselves parties to the disputes). In addition, about 6,600 workpeople were involved, either directly or indirectly, in 26 disputes which began before May and were still in progress at the beginning of that month. The number of new and old disputes was thus 100, involving 26,800 workpeople and resulting in a loss, during May, estimated at 185,000 working days.

In the following Table is given an analysis, by groups of industries,

of disputes in progress in May :-

topia ogal gistow toos		er of Dispo gress in Mo	Number of Work-	Aggregate Duration in Working Days of all Dis- putes in progress in Month.		
Industry Group.	Started before begin- ning of Month.	before Started begin-ning of Month.				people involved in all Disputes in progress in Month.
Mining and Quarrying Metal, Engineering and	3	30	33	16,000	106,000	
Shipbuilding	8	9	17	2,600	20,000	
Textile	8 3 3	10	13	1,000	14,000 15,000	
Cransport	1	7	8	2,900	5,000	
Other	8	16	24	3,100	25,000	
Total, May, 1938	26	74	100	26,800	185,000	
Total, April, 1938	21	83	104	37,400	151,000	
Cotal, May, 1937	25	90	115	73.000	814,000	

Causes .- Of the 74 disputes beginning in May, 11, directly involving 1,600 workpeople, arose out of demands for advances in wages, 3, directly involving 300 workpeople, out of proposed wage reductions, and 15, directly involving 2,000 workpeople, on other wage questions; 5, directly involving 300 workpeople, on questions as to working hours; 22, directly involving 6,500 workpeople, on questions respecting the employment of particular classes or persons;

on questions of trade union principle.

June, 1938.

Results.—Final settlements of disputes which terminated during May have been effected in the case of 46 new disputes, directly involving 7,900 workpeople, and 14 old disputes, directly involving 2,000 workpeople. Of these new and old disputes, 14, directly involving 2,000 workpeople, were settled in favour of the workpeople; 23, directly involving 2,700 workpeople, were settled in favour of the appropriate of the appropriate and 27 directly involving 5,200 workpeople, resulted the employers; and 23, directly involving 5,200 workpeople, resulted in a compromise. In the case of 12 other disputes, directly involving 4,200 workpeople, work was resumed pending negotiations.

TOTALS FOR THE FIRST FIVE MONTHS OF 1938 AND 1937.

	Janu	ary to May	, 1938.	January to May, 1937.			
Industry Group.	No. of Disputes beginning in period.	Number of Work-people involved in all Disputes in progress.	Aggregate Duration in Working Days of all Disputes in progress.	No. of Disputes beginning in period.	Number of Work- people involved in all Disputes in progress.	Aggregate Duration in Working Days of all Disputes in progress.	
Coal Mining	168	88,000†	383,000	133	77,800†	434,000	
Other Mining and and Quarrying Engineering and	5	200	2,000	4 1	200	1,000	
Shipbuilding	34	11,600	65,000	54	57,600	484,000	
Other Metal	27	6,600	52,000	39	9,200	47,000	
Textile	23	3,900	47,000	40	12,700	72,000	
Clothing Food, Drink and	15	3,600	18,000	12	4,100	40,000	
Tobacco Woodworking,	12	2,800	9,000	9	1,700	5,000	
Furniture, etc.	12	700	10,000	24	1,500	11,000	
Building, etc	43	5,700	38,000	40	3,800	20,000	
Transport	26	6,300	18,000	26	41,200	727,000	
Other	41	6,000	47,000	41	5,600	38,000	
Total	406	135,400†	689,000	422	215,400†	1,879,000	

PRINCIPAL DISPUTES INVOLVING STOPPAGES OF WORK DURING MAY.

Occupations; and Locality.	Number	oximate of Work- Involved.	Date who	en Dispute	Cause or Object.	Result.
Proposition of the control of the co	Directly.	In- directly.‡	Began.	Ended.	outh astimations and a series	
COAL MINING:— Strippers, other underground and surface workers—Stirling (one colliery).	80	332	6 Jan.		Against alleged non-compliance, on the part of a certain contractor, with prevailing system of wage	No settlement reported.
Colliery workpeople—Stirling (one colliery).	570	111	24 Jan.	on fedalis	payment. For reinstatement of a workman	No settlement reported.
Colliery workpeople—Deal, Kent (one colliery).	2,287	27	1 May	ragiono so	who had been suspended. Workpeople's demand that employees recently suspended owing to closing of part of the colliery should be reinstated on ballot system.	No settlement reported.
VEHICLE BUILDING:— Vehicle builders—Various towns in Scotland.§	800	line i pico or astrica la las de est an das ans	15 April	14 May	For an increase in wages of 1d. per hour, and for one week's holiday with pay.	National minimum rate increased by ½d. per hour (see page 239); and one week's holiday with pay, to take effect in 1939, granted.
Hosiery Manufacture:— Hosiery workers—near Hinckley (one firm).	500	CHTHO	18 Mar.	21 May	Against proposed reduction in wages.	Work resumed on terms in operation prior to stoppage.
FURNITURE MANUFACTURE:— Machinists, cabinet makers, fitters, polishers, etc.—Edmonton (one firm).	250		14 May	3 June	Against alleged victimisation of trade unionists, and for improvements in wages and other conditions of employment.	Agreement reached providing for reinstatement of all workpeople involved in dispute and for improvements in wages and other conditions of employment.
BUILDING:— Glaziers and wall lining fixers— London.	450		25 April		Dispute respecting travelling allowances and other working con-	No settlement reported.
TRANSPORT:— Omnibus drivers, conductors and cleaners—Edinburgh and surrounding districts (one firm).	1,098	52	3 May¶	5 May	ditions. Dismissal of a conductor and other alleged grievances.	Alleged grievances to be discussed.
Casual and permanent dock workers —Bristol.	1,125	375	16 May	17 May	Dispute respecting method of unloading a cargo of cottonseed.	Work resumed on advice of trade union officials, pending negotiations.
RUBBER INDUSTRY: Rubber workers—Manchester (one firm).	460	312	23 May	27 May	Dismissal of a moulder, and temporary replacement of other moulders, who had stopped work in sympathy, by office staff.	Dismissed moulder reinstated after he had apologised to his foreman.
ENTERTAINMENTS AND SPORT:— Cinema projectionists — London Area.	700	AND ROLL	14 April	1 June	Employers' refusal to negotiate, otherwise than through the exist- ing conciliation board, with a trade union not at present repre-	Strike called off by trade union.
Stable-men employed by race- horse trainers—Lambourn and district.	300	nadali ing	21 May	ACLES OF	sented on the board. For an increase in wages of 5s. per week.	No settlement reported.

* Disputes involving less than 10 workpeople, and those which lasted less than one day, have, as usual, been omitted from the statistics, except when the aggregate duration (i.e., number of workpeople multiplied by number of working days, allowing for workpeople replaced, etc.) exceeded 100 days. In making up these totals the figures have been amended in accordance with the most recent information. Workpeople involved in more than one dispute are counted more than once in the totals; the amount of such duplication, however, is slight, except in coal mining, in which the net number of workpeople involved was approximately 64,000 in 1938, and 57,000 in 1937. For all industries combined the net totals were approximately 111,000 in 1938, and 189,000

† The occupations printed in italics are those of workpeople indirectly involved, i.e., thrown out of work at the establishments where the disputes occurred but not themselves parties to the disputes.

§ Including Aberdeen, Falkirk, Glasgow, Greenock, Motherwell, Paisley and Stirling.

|| Estimated number.

† Including Airdrie, Bathgate, Broxburn, Dalkeith, Linlithgow, Musselburgh and Peebles. The stoppage began on 3rd May at depots in the Edinburgh district, and extended on 4th May to other depots.

CHANGES IN COST OF LIVING: STATISTICS FOR 1st JUNE.

Summary: Average Increases since July, 1914.

All Ite	ems included	Maidw at a	 55%
	only		 38%

FOOD.

At 1st June the average level of the retail prices of food in Great Britain and Northern Ireland was slightly lower than at 30th April. This movement was chiefly the result of reductions in the prices of milk and of a fall in the prices of bread and flour in some localities: to a considerable extent these lower prices were offset by higher prices of potatoes, butter and eggs, and by the general increases in the prices of tea following upon the recent increase in the tea duty.

As a net result of all the changes recorded, the average increase

over the level of July, 1914, in the retail prices of the articles of food included in these statistics was 38 per cent. at 1st June, 1938, as compared with 39 per cent. at 30th April, 1938, and 36 per cent.

In the following Table is given a comparison of retail prices in July, 1914, and at 30th April, and 1st June, 1938:—

Article.	other	Price (per l wise indica he nearest	Average Inc. (+) or Dec. (-) at 1st June, 1938, as compared with		
Ai dete.	July, 1914.	30th Apr., 1938.	1st June, 1938.	July, 30t. Apr 1914. 193	
Beef, British— Ribs Thin Flank	s. d. 0 10 0 6}	s. d. 1 2½ 0 7¾	s. d. 1 2½ 0 7½	d. + 4½ + 1¼	<u>d.</u>
Beef, Chilled or Frozen- Ribs Thin Flank	0 7½ 0 4½	0 9 1 0 5	0 9½ 0 5	+ 2½ + 0½	- 01
Mutton, British— Legs Breast	0 10½ 0 6½	1 4 0 8	1 3 ³ / ₄ 0 8	+ 5½ + 1½	- 01
Mutton, Frozen— Legs Breast Bacon (streaky)*	0 62 0 4 0 111	$\begin{array}{ccc} 0 & 10\frac{1}{2} \\ 0 & 4\frac{1}{4} \\ 1 & 3\frac{1}{2} \end{array}$	0 10½ ‡0 4½ 1 3½	+ 3\frac{1}{2}	- 01 - 01
Flour per 7 lb. Bread per 4 lb.	0 10½ 0 5¾	1 34 0 91	1 3½ 0 9½	+ 5 + 3½	- 01 - 01
Tea Sugar (granulated) Milk per quart	1 6½ 0 2 0 3½	2 23 0 23 0 63	2 4½ 0 2½ 0 6	$+10 \\ + 0\frac{1}{2} \\ + 2\frac{1}{2}$	+ 1½ - 0¾
Butter— Fresh Salt	1 2½ 1 2½ 0 8¾	1 43 1 3½ 0 103	1 5 1 3 ² / ₄ 0 10 ² / ₂	$\begin{array}{c} + 2\frac{1}{2} \\ + 1\frac{1}{2} \\ + 2 \end{array}$	+ 01 + 01
Unese†	0 8½ 0 7 0 1½ 0 4½	0 64 0 11 0 64	0 6½ 0 1½ 0 7½	$\begin{array}{c c} - & 2 \\ - & 0\frac{1}{2} \\ + & 0\frac{1}{2} \\ + & 2\frac{1}{2} \end{array}$	+ 1

The following Table gives a percentage comparison of the level of retail prices at the same dates:—

	Decrea	Average Percentage Increase or Decrease (-) at 1st June, 1938, as compared with July, 1914.				
Article.	Large Towns (Popula- tions over 50,000).	Small Towns and Villages.	General Average.	General Average for 30th Apr., 1938.		
Beef, British — Ribs	Per cent.	Per cent.	Per cent.	Per cent.		
Thin Flank	77	19	18	19		
Ribs Thin Flank		35 7	32 3	33		
Mutton, British— Legs Breast	91	54 22	52 22	54 22		
Mutton, Frozen— Legs Breast	4	49	51	53		
Bacon (streaky)* Fish	109	36 91	37 99	39 101		
Bread	44 58 52 26	47 58 55 19	45 58 54 22	48 62 47 24		
Mille	66	80	73	92		
Fresh	14 11 23	19 12 26	17 12 24	15 10 25		
Eggs (fresh)	$\begin{array}{c c} - & 6 \\ 18 \\ 67 \end{array}$	- 9 13 39	- 8 15 53	- 8 12 31		
All above articles of Food (Weighted Percentage Increase)	38	38	38	39		

If this kind is seldom dealt with in a locality, the returns quote the prices

of another kind locally representative.

† The description of cheese for which prices are quoted is in most cases Canadian or New Zealand, but in some districts the returns quote the prices

of another kind locally representative.

As compared with July, 1914, the change in the average price was slight, but sufficient to alter the average expressed to the nearest farthing.

RENT, CLOTHING, FUEL AND LIGHT.

As regards rents, enquiries which have been made into the changes which have taken effect under the Rent and Mortgage Interest Restrictions Acts indicate that the average increase in the controlled rents (including rates) of working-class dwellings between July, 1914, and 1st June, 1938, was approximately 52 per cent. When decontrolled rents are also included, the combined average increase, as compared with July, 1914, in controlled and decontrolled working-class rents (including rates) is approximately 60 per cent. This latter figure has been utilised in calculating the final percentage increase shown below for "all items."

As regards clothing, owing to the wide range of quotations, both now and before the war, to changes in qualities and in stocks held by retailers, and to the variations in the extent to which different articles and qualities have been affected by price changes, it is impossible to make an exact calculation of the increase in prices. Information which has been collected, however, from retailers in the principal towns as to the prices of clothing bought by working-class families indicates that for articles of, as far as possible, similar quality at each date, the average increase in retail prices between July, 1914, and 1st June, 1938, was about 110 per cent.

In the fuel and light group the prices of coal were reduced in many areas, and averaged about 90 per cent. above the level of July, 1914. The average price of gas was about 50 per cent. above the pre-war level. For the fuel and light group as a whole (including coal, gas, oil, candles and matches) the average increase at 1st June, as compared with July, 1914, was between 75 and 80 per cent.

ALL ITEMS.

If the average increases in the cost of all the foregoing items are combined in accordance with their relative importance in pre-war working-class family expenditure, allowance being also made for the increase in the prices of soap, soda, domestic ironmongery, brushware and pottery, tobacco, fares and newspapers (averaging about 75 per cent.), the resultant general average increase for 1st June, 1938, is approximately 55 per cent. over the level of July, 1914, as compared with 56 per cent. at 30th April, 1938, and 52 per cent. at 1st June, 1937.

The result of this calculation (in which the same quantities and, as far as possible, the same qualities of each item are taken now as in 1914) is to show the average increase in the cost of maintaining unchanged the pre-war standard of living of working-class families (i.e., the standard actually prevailing in working-class families before the war, irrespective of whether such standard was adequate or not). In view of the variations in the amounts of increase in the prices of different commodities, it is probable that economies or readjustments in expenditure have been effected in many families, especially in those cases where incomes have not increased so much as prices. On the other hand, the standard of living has doubtless risen in many cases in which wages have been increased in greater proportion than prices. No allowance is made in the figures for any such alterations in the standard of living, as to which trustworthy statistics are not available.

SUMMARY TABLE: 1920 to 1938.

The following Table shows the average percentage increase, as compared with July, 1914, for all the items included in the statistics, at the beginning of each month, 1920 to 1938:—

Average Percentage Increase since July, 1914—All Items. (Food, rent, clothing, fuel and light, etc.)

Year.	Jan.	Feb.	Mar.	Apr.	May.	June.	July.	Aug.	Sept.	Oct.	Nov.	Dec.
1920	125	130	130	132	141	150	152	155	161	164	176	169
1921	165	151	141	133	128	119	119	122	120	110	103	99
1922	92	88	86	82	81	80	84	81	79	78	80	80
1923	78	77	76	74	70	69	69	71	73	75	75	77
1924	77	79	78	73	71	69	70	71	72	76	80	81
1925	80	79	79	75	73	72	73	73	74	76	76	77
1926	75	73	72	68	67	68	70	70	72	74	79	79
1927	75	72	71	65	64	63	66	64	65	67	69	69
1928	68	66	64	64	64	65	65	65	65	66	67	68
1929	67	65	66	62	61	60	61	63	64	65	67	67
	66	64	61	57	55	54	55	57	57	56	57	55
1930	53		50	47	47	45	47	45	45	45	46	48
1931		52	46	44	43	42	43	41	41	43	43	
1932	47		39	37	36	36	38	39	41	41	43	43
1933	42	41		39	37	38	41	42	43	43	44	44
1934	42	41	40	39	39	40	43	43	43	45	47	47
1935	43	42	41		44	44	46	46	47	48	51	51
1936	47	47	46	44				55	55	58	60	60
1937	51	51	51	51	52	52	55	99	33	00	00	
1938	59	57	56	54	56	55	Armie (2)			10 300		1000

NOTE.

A detailed account of the method of compilation of these statistics, "The Cost of Living Index Number: Method of Compilation," is obtainable, price 3d. net (3½d. post free), from H.M. Stationery Office at any of the addresses shown on the cover of this GAZETTE.

RETAIL PRICES OVERSEAS.

N.B.—While the percentages given in the following Summary Tables are derived from the most authoritative sources of statistical information, certain differences in the nature and scope of the data used, in the methods of combining such data and in the periods for which the rise is measured, suggest the need for caution in drawing conclusions from a comparison between the figures for any two countries or cities. In every case, the percentage calculation is based on the cost of a fixed list of commodities taken in identical quantities

I.-FOOD.

Percentage Increase in Retail Food Prices in the Various Countries as compared with July, 1914.*

	Percentage Increase as compared with July, 1914.*							
Country.	July,	July,	July,	July,	Latest figures available.			
AN APPEAR OF ASSESSMENT	1934.	1935.	1936.	1937.	Rise.	Date.		
GREAT BRITAIN AND NORTHERN IRELAND	Per cent.	Per cent.	Per cent.	Per cent.	Per cent.	1938. 1 June		
FOREIGN COUNTRIES. Czechoslovakia (Prague) Egypt (Cairo)† Finland France (Paris) , (other towns) Germany , (Vienna) Netherlands (Amsterdam)	553 18 755 391 370§ 20 0	585 19 809 325 305§ 23 2	575 14 792 362 352§ 24 0	579 870‡ 500 477§ 25 0	574 10 870‡ 597 540 23 -2§§	Apr. '37 Apr. '37 Apr. May Feb. May Apr.		
dam)	1,805 25 15 17	1,899 32 15 27	191 45 1,963 35 20 33	61 2,444 41 31 36	2,475 43 29 26	Mar. Mar. Mar. Apr. Apr.		
BRITISH DOMINIONS, &c. Australia Canada Éire New Zealand South Africa	19 1 34§ 11 3	25 3 40§ 18 2	27 9 45§ 25	31‡‡ 17 54§ 36 2	33 18 59 41 9	Apr. Apr. Feb. Apr. Apr.		

II.—ALL ITEMS.

PERCENTAGE INCREASE IN THE VARIOUS COUNTRIES IN THE COST OF FOOD, TOGETHER WITH (SO FAR AS POSSIBLE) HOUSE-RENT, CLOTHING, FUEL AND LIGHT, AND OTHER HOUSEHOLD REQUIREMENTS, AS COMPARED WITH JULY, 1914.*

	Items on	Percentage Increase as compared with July, 1914.*							
Country.	which Computa- tion is	July,	July,	July,	July,		t figures		
	based.**	1934.	1935.	1936.	1937.	Rise.	Date.		
GREAT BRITAIN AND NORTHERN IRELAND	A,B,C,D,E	Per cent.	Per cent.	Per cent. 46	Per cent.	Per cent.	1938. 1 June		
FOREIGN COUNTRIES. Belgium	A,C,D,E	554	554	574	640	653	May		
Czechoslovakia (Prague) Denmark	A,B,C,D,E A,B,C,D,E	593	617	609	623 80	644	Apr. Apr.		
Egypt (Cairo) Finland France (Paris)	A,B,C,D,E A,B,C,D,E A,B,C,D,E	27 867 411††	30 896 369††	30 888 404††	28 952‡ 530††	30 965‡ 588	Mar. Apr. 1stQr.		
Germany (Vienna) Netherlands	A,B,C,D,E A,B,C,D,E	22	24 5	25	26	26	May Apr.		
(Amsterdam) Italy (Rome) Norway	A,B,C,D,E A,B,C,D,E A,B,C,D,E A,B,C,D,E	40¶ 283 48	36¶ 300 51	31¶ 324 55	39 363 68	38 391 71	Mar. Feb. Mar.		
Sweden Switzerland United States	A,B,C,D,E A,B,C,D,E	55 29 37¶	56 28 40	58 30 43	62 37 47¶	65 37 47	Apr. Apr. Dec., '37		
BRITISH DOMINIONS, &c.						40	11 /4E		
Australia Canada Éire	A,B,C,D,E A,B,C,D,E A,B,C,D,E A,B,C,D,E	19†† 22 52§	22†† 23 56§	25†† 26 59§	28†† 30 70§	29 32 71	1stQr.'3 Apr. May		
New Zealand South Africa	A,B,C,D,E A,B,C,D,E	29 16	33	37 16	18	51 23	Apr.		

^{*} Exceptions to this are: Finland, Italy (Rome), January to June, 1914; Switzerland, June, 1914; Portugal, South Africa, 1914; Egypt, Germany (other than Vienna,) 1913-1914; Netherlands, 1911-1913; Belgium, April, 1914; United States, Canada, 1913; Australia (all items), November, 1914. The Australian percentages for all items are weighted averages for the six capital cities. The percentages are calculated, at Vienna, on prices converted at the rate of 1 '44 Schilling equals one pre-war Krone, and, in the other countries, on prices in the ordinary currency.

† Fuel and light are also included in these figures.

† The method of calculation was revised in 1937.

† Figure for August.

| The figures for 1936 and subsequent years are on a revised basis.

| Figure for June.

| A Food; B = House-Rent; C = Clothing; D = Fuel and Light;
| E = Other or Miscellaneous Items.

| Figure for 3rd Quarter.
| The method of calculation was revised during the latter half of 1936.
| Decrease.

BUILDING PLANS APPROVED.

MAY, 1938.

RETURNS as to the estimated cost of buildings for which plans were approved during May, have been received from 142* of the 146 Local Authorities which supply such information to the Department.

The returns received from these 142 Authorities (representing towns with a total population of 17,545,000 in 1931) are summarised in the following Table, in which are also given comparisons with May, 1937, in respect of the same 142 Authorities:—

District.	Dwelling Houses.	Factories and Work- shops.	Shops, Offices, Ware- houses and Other Business Pre- mises.	Churches, Schools and Public Build- ings.	Other Buildings; and Additions and Alterations to existing Buildings.	Totals; and Per- centage Inc. (+) or Dec. (-) com- pared with May, 1937.
ENGLAND AND					301 81 83	
WALES— Northern Counties	370,000	£ 31,200	£ 43,500	£ 112,000	£ 58,100	£ 614,800
Yorkshire	1,303,800	9,900	77,200	230,800	97,100	+50.0 1,718,800
Lancs. & Cheshire	795,900	18,900	57,700	273,900	119,500	+ 64·8 1,265,900
North and West- Midland Counties	1,130,100	51,000	242,800	21,300	201,200	1,646,400
South-Midland & Eastern Counties	153,300	5,500	32,000	50,500	25,800	$\frac{-6.0}{267,100}$
Outer London†	1,158,000	152,700	108,600	112,900	190,200	-52.6 1,722,400
South-Eastern Counties	467,100	15,700	15,800	32,400	101,300	$ \begin{array}{r} -17 \cdot 2 \\ 632,300 \\ -5 \cdot 0 \end{array} $
South-Western Counties	232,700		3,500	8,000	34,600	278,800 + 37·0
Wales and Mon.	116,700	2,000	200	15,000	12,300	146,200 - 57.9
SCOTLAND	376,200	103,000	28,900	116,700	128,400	$ \begin{array}{r} -37.9 \\ 753,200 \\ -12.9 \end{array} $
Тотаь, Мау, 1938	6,103,800	389,900	610,200	973,500	968,500	9,045,900
Total, May, 1937	5,724,400	596,300	707,100	684,500	1,383,100	-0.5 $9,095,400$

APRIL, 1938.

In last month's issue of this GAZETTE figures were given for 143 Local Authorities in respect of plans approved during April, 1938. Returns for the latter month are now available for all of the 146 Local Authorities covered by the Department's enquiries (representing towns with a total population of 17,864,000 in 1931). The estimated cost of the buildings included in the returns was £8,358,800, compared with £8,682,700 in March, 1938, and £10,977,400 in April, 1937. Of the total for April, 1938, dwelling houses accounted for £5,336,900; factories and workshops, £505,400; shops, offices, warehouses and other business premises, £731,500; churches, schools and public buildings, £745,800; other buildings, and additions and alterations to existing buildings, £1,039,200. The number of dwelling houses for which plans were approved by the 146 Authorities in April was 10,748, as compared with 10,208 in March, 1938, and 14,480 in April, 1937. In last month's issue of this GAZETTE figures were given for

INDUSTRIAL DISEASES.

THE table below shows the number of cases; and deaths; in Great Britain and Northern Ireland reported during May under the

Factory and Workshop Act against Poisoning) Act:—	or u	under the Lead Paint (Protect	ion
I. Cases.		I. Cases—continued.	
LEAD POISONING.		EPITHELIOMATOUS ULCERATION	ON
Among Operatives engaged in	1—	(SKIN CANCER).	
Smelting of Metals		Pitch	8
Plumbing and Soldering		Tar	8 3 3
Shipbreaking, Printing		Oil	3
Tinning of Metals		Andread to Andread	-
Other Contact with		TOTAL	14
Molten Lead	3		STATE OF THE PARTY OF
White and Red Lead		CHROME ULCERATION.	
Works	2	Dyeing and Finishing	1
Paint and Colour Works	2	Chromium Plating	4
Painting of Buildings	1	Chromium Tlating	_
TOTAL	8	TOTAL	5
TOTAL	0		71
OTHER POISONING.		Total, Cases	31
Aniline	1	A STATE OF THE STA	
Toxic Jaundice	i	II DII-	
		II. Deaths	
TOTAL	2	LEAD POISONING.	
	_	Other Contact with Molten	
ANTHRAX.		Lead	1
Handling and Sorting of			-
Hides and Skins	2	Total, Deaths	18
			-

* The outstanding returns were distributed as follows:—Lancs. and Cheshire (two); South-Eastern Counties (one); and Wales and Mon. (one).
† Particulars are not available for the London County Council area.
‡ Cases include all attacks reported during the month, and not previously reported, so far as is known, during the preceding 12 months. Deaths include all fatal cases reported during the month, whether included (as cases) in previous returns or not.
§ In addition, one fatal case of lead poisoning was reported among plumbers not employed in factories.

FATAL INDUSTRIAL ACCIDENTS.

THE number of workpeople, other than seamen, in Great Britain and Northern Ireland, whose deaths from accidents in the course of their employment occurred or were reported in May, was 238, as compared with 176* in the previous month, and with 152 in May, 1937. Fatal accidents to seamen reported in May numbered 64, as compared with 38 in the previous month, and with 25 in May, 1937.

RAILWAY SERVICE.	Other Metal Trades
Brakesmen, Goods Guards 1	
Engine Drivers, Motormen	Wool, Worsted, Shoddy 1
Firemen 2	Other Textile Manufacture 2
Guards (Passenger)	Textile Printing, Bleaching
Permanent Way Men 9	
Porters	and Dyeing 3 Tanning, Currying, etc
Shunters 2	Food and Drink 1
Mechanics 1	General Woodwork and
Labourers 1	Furniture 3
Other Grades 2	Paper, Printing, etc 2
Contractors' Servants 1	Rubber
distribut programme and the state -	Gas Works
TOTAL, RAILWAY SERVICE 19	Electric Generating Stations
	Other Industries 3
MINES	PLACES UNDER SS. 104-106,
Underground 133	FACTORY ACT, 1901.
Surface 6	Docks, Wharves, etc 3
Surface 0	Doorie, Trade ton, con
TOTAL, MINES 139	Daniel Bo
10145, 111125 111 200	Warehouses and Railways 1
QUARRIES over 20 feet deep 8	TOTAL, FACTORY ACTS 70
	Hard State of the Control of the Con
FACTORIES AND WORKSHOPS.	Construction or Repair of—
Clay, Stone, Cement, Pot-	Canal 1
tery and Glass 9	Miscellaneous Works 1
Chemicals, Oils, Soap, etc 5	TOTAL 2
Metal Extracting, and Re-	TOTAL a
fining 3	Total (excluding Seamen) 238
Metal Conversion and	Total (excluding beamen) 200
Founding (including Roll-	SEAMEN.
ing Mills and Tube	Trading Vessels—
Making) 8	Sailing 1
Engineering, Locomotive Building, Boilermaking,	Steam and Motor 60
	Fishing Vessels—
etc 8	Steam and Motor 3
Railway and Tramway	Dicam and Motor
Carriages, Motor and	TOTAL, SEAMEN 64
other Vehicles and Air-	
craft Manufacture 4	Total (including Seamen) 302
Shipbuilding 2	

UNEMPLOYMENT INSURANCE.

DECISIONS GIVEN BY THE UMPIRE.

The Umpire is a judicial authority independent of the Ministry of Labour, appointed by the Crown (see Section 40 of the Unemployment Insurance Act, 1935), for the purpose of determining disputed

claims to benefit. His decisions† are final.

Appeals to the Umpire may be made by the Insurance Officer or by an Association of which the claimant is a member, or, with the leave of the Chairman of the Court of Referees, by the claimant himself. The claimant may also appeal if the decision of the Court was not unanimous

The following recent decision is of general interest:—

Case No. 1784/1938. (3.5.38).

SECTION 26 OF THE UNEMPLOYMENT INSURANCE ACT, 1935—EMPLOY-MENT LOST THROUGH TRADE DISPUTE—DISPUTE REGARDING HOURS OF WORK ON SATURDAY CAUSED STOPPAGE OF WORK ON SATURDAY AND MONDAY—STOPPAGE HELD NOT TO HAVE "CONTINUED" BEYOND RESUMPTION OF WORK ON TUESDAY BUT SUBSEQUENT STOPPAGES (IF ANY) TO BE TREATED AS SEPARATE STOPPAGES DUE TO THE SAME DISPUTE.

The material circumstances of this case are as stated in the

Decision.—"On the facts before me my decision is that the claim for benefit is disallowed; the claimant being disqualified for receiving benefit as mentioned hereinafter.

"The claimant is a stoneman employed at the Rising Sun pit at Wallsend, who on Friday, 18th February, 1938, according to the evidence which he gave to the Court of Referees, was employed in

the pit from 3.15 p.m. to 11.15 p.m.

"There was work for the claimant and other stonemen to perform commencing on Saturday, 19th February, 1938, at 10.45 a.m., but on the instructions of their lodge they did not present themselves for work at that hour or at any time during that day.

"The explanation of their absence is that by paragraph 20 of the

* Revised figure.

† Selected decisions of the Umpire are published; (i) in monthly pamphlet—
U.I. Code &B. (The latest pamphlet is that for March, 1938, price 2d. net;
the pamphlets are also obtainable by annual subscription of 2s. 6d. net); (ii) in
annual volumes (the latest volume is that for 1936, price 3s. net); (iii) in the
following special volumes:—(a) U.I. Code &, containing specially selected
decisions prior to 19th April, 1928 (price 15s. net); (b) U.I. Code &A, containing specially selected decisions from 19th April, 1928, to 12th March,
1930 (price 6s. net); and (c) U.I. Code &C, containing selected decisions from
13th March, 1930, to 31st December, 1934 (price 10s, net).

The analytical guide to Umpire's decisions (U.I. Code 7), originally
published in 1930, is under revision. Certain sections of the guide have now
been revised up to date and are on sale.

County Agreement, made on 15th January, 1927, 'Arrangements shall be made at the colliery for the working of a single shift of normal

shall be made at the colliery for the working of a single shift of normal length on each and every Saturday.'

"The Rising Sun Colliery Lodge came to the conclusion that this paragraph of the County Agreement did not refer to stonemen, and on 30th January, 1938, the lodge passed a resolution that '(1) all stonemen, and chock drawers work 6 hours on Saturdays; (2) all members of the Union be out of the pit by 12 noon on Saturdays and return not earlier than midnight on Saturdays. This resolution came into effect on Saturday, 5th February, 1938, when the stonemen, chock drawers and conveyor pullers withdrew their labour at 12 noon. This weekly withdrawal of labour on Saturdays lasted for four weeks, after which the resolution of the lodge was rescinded, and normal working on Saturday was resumed on 5th March, 1938.
"As has previously been stated the stonemen on the instruction

of their lodge did not present themselves for work at any time on Saturday, 19th February, 1938.

"On these facts the Court of Referees has found :-

'(1) that there was a trade dispute during the time the Rising Sun Lodge's resolution of 30th January was in force;
(2) that as a result of that trade dispute there was a stoppage of work from noon to midnight on 19th February, but that from midnight on Saturday onwards the claimant and other

stonemen were prepared to work their ordinary shifts;
(3) that the stoppage was not an appreciable interruption of work (Umpire's Decisions 225 and 637);
(4) that the claim should be allowed.'

"I cannot agree with the third finding of the Court of Referees. The uncontradicted evidence of the colliery manager given at the Court of Referees. The uncontradicted evidence of the colliery manager given at the Court of Referees is that not only was there a stoppage of work on Saturday, 19th February, 1938, but that the action of the stonemen on that Saturday resulted in the back shift on the following Monday

being unable to work.

"The claimant's association has raised several objections in answer to the grounds of appeal advanced by the Chief Insurance Officer against the decision of the Court of Referees. In the first place it is said that the aforesaid agreement on 15th January, 1927, does not relate to stonemen. This was the matter or one of the matters, in dispute which caused the stoppage of work whereby the claimant

in dispute which caused the stoppage of work whereby the claimant lost employment.

"Next it is said that requiring the stonemen to work on Saturday morning, 19th February, 1938, was in breach of the Coal Mines Regulation Act 1908 (as amended); consequently benefit should be allowed on the principle of such cases as 306/29.* There are at least two reasons why this contention cannot prevail. (1) It was never raised before the Court of Referees (cf. Decisions against 3432/33) † and I am not prepared to consider an accusation against raised before the Court of Referees (cf. Decisions 6546/29† and 3432/33),‡ and I am not prepared to consider an accusation against the colliery management of having been guilty of a criminal offence when such a charge could have been made at the Court of Referees when the management, which was there represented, could have replied to the accusation made against it. (2) The evidence of the hours worked by the stonemen on Friday, 18th February, 1938, to which I have previously referred, indicates that by virtue of subsection (6) of section 1 of the last mentioned Act no breach of the Act would have been committed had the stonemen worked, as required, on Saturday, 19th February, 1938.

Saturday, 19th February, 1938.
"The next objection raised by the claimant's association is directed to the merits of the dispute. These are matters which the Insurance Officer, the Court of Referees and the Umpire have no jurisdiction to

entertain (see Decision 3453/28).§
"I must therefore decide that the claimant is disqualified for receiving benefit under section 26 (1) of the Unemployment Insurance Act, 1935.

"There is one matter of importance raised by the Chief Insurance Officer relating to the period of disqualification which should be imposed. Section 26 (1) requires disqualification for the receipt of benefit 'so long as the stoppage of work continues.' The Chief Insurance Officer contends that the stoppage of work continued to 5th March, 1938, when the resolution of the Rising Sun Lodge was rescinded, and that consequently the claimant is disqualified for receiving benefit from 19th February to 4th March, 1938. This contention is based on Decision 6570 (page 13 of pamphlet 34 in Volume III of Umpire's Decisions). Another decision which supports the contention is Decision 4144/29 (page 158 of Volume VIII of Umpire's Decisions). As each of those decisions has been reported it is not necessary to state the facts on which they are

It is important to bear in mind the words of the subsection relating to the period of disqualification for the receipt of benefit, which are 'so long as the stoppage of work continues.' The disqualification, therefore, operates not for so long as the trade dispute which caused the stoppage of work continues, but for so long as the stoppage of work which resulted from the trade dispute continues.

"The important word is the word 'continues.' The important word is the word 'continues'

"The important word is the word 'continues'.

"How a stoppage of work can be said to continue after a general resumption of work I find a difficulty in appreciating.

"In Decision 4144/29|| the view is expressed that 'The fact that, during negotiations for a settlement, there has been a general resumption of work does not of itself negative the continuance of the stoppage of work within the meaning of section 8 (1) of the Act of 1920, if that resumption is tentative or turns out to be only temporary, unless it can be shown that the further stoppage is due to some different and independent dispute."

"I cannot submit to that view. To my mind on a general resump

"I cannot submit to that view. To my mind on a general resump tion of work of substantial duration the stoppage of work has ceased to continue, and if there be a further stoppage of work, due either

* Vol. VIII, Umpire's Selected Decisions, p. 12 (Pamphlet No. 1/1929).
† Vol. VIII, Umpire's Selected Decisions, p. 250 (Pamphlet No. 9/1929).
† Vol. XII, Umpire's Selected Decisions, p. 27 (Pamphlet No. 2/1933).
† Vol. VII, Umpire's Selected Decisions, p. 201 (Pamphlet No. 10/1928).
† Vol. VIII, Umpire's Selected Decisions, p. 158 (Pamphlet No. 6/1929).

to some different and independent dispute or to the original dispute, those who lose employment by reason of the further stoppage of work have 'lost employment by reason of a stoppage of work which was due to a trade dispute.

It follows from what I have said that in my view, and I so hold, the stoppage of work (as apart from the trade dispute) in the case under consideration ceased on the conclusion of the normal working hours of the back shift on Monday, 21st February, 1938, when normal working was resumed and continued at any rate until

"It is not clear from the evidence whether a similar state of affairs to those of Saturday, 19th February, 1938, arose on Saturday, 26th February, 1938, or whether in accordance with the resolution of the Rising Sun Lodge the stonemen and others worked a short shift on that day. If a similar state of affairs existed on the latter date the claimant is disqualified for receiving benefit in respect of 19th and 21st February, 1938, and in respect of 26th and 28th February, 1938. If a similar state of affairs did not exist on 26th February, ruary, 1938, the claimant is disqualified for receiving benefit in respect of 19th and 21st February, 1938, only."

INSURANCE INDUSTRY SPECIAL SCHEME (VARIATION AND AMENDMENT) (No. 2) SPECIAL ORDER, 1938.

This Special Order, which was made by the Minister of Labour on 21st May, 1938, reduces the rates of contribution payable under the special scheme in respect of persons of sixteen years of age and over and increases the standard weekly rates of benefit payable under the scheme to persons who have attained the age of eighteen years. The new rates come into force on 1st July, 1938.

BANKING INDUSTRY SPECIAL SCHEME (AMENDMENT) SPECIAL ORDER, 1938.

THIS Special Order, which was made by the Minister of Labour on 10th June, 1938, is mainly a consolidating Special Order, but includes a few amendments. Inter alia, it increases the benefit allowed to new claimants under the special scheme in respect of adult dependants.

SPECIAL AREAS (AMENDMENT) ACT, 1937: DIRECTIONS.

In accordance with the Special Areas (Amendment) Act, 1937, the Minister of Labour has directed that Section 5 of that Act shall apply to the following three areas, as from 16th May, 1938. The effect of this direction is to authorise the Treasury (a) to provide effect of this direction is to authorise the Treasury (a) to provide financial assistance to a Site Company which has been incorporated for the purpose of providing factories with a view to inducing persons to establish industrial undertakings in these areas; and (b) to provide financial assistance to new industrial undertakings which the factories thus provided.

The two areas are .

(1) The Boroughs of Ashton-under-Lyne, Dukinfield, Mossley, and

The Borough of Glossop, the Urban District of Longdendale, and the Rural District of Tintwistle.

TRADE BOARDS ACTS. Orders, Notices, etc., Recently Issued. SPECIAL ORDER.*

BAKING TRADE.

The Trade Boards (Baking) Order, 1938. Special Order, dated May 17, 1938, made by the Minister of Labour under Sections 1 and 2 of the Trade Boards Act, 1918, applying the Trade Boards Acts, 1909 (9 Edw. 7. c. 22) and 1918 (8 & 9 Geo. 5. c. 32) to the Baking Trade.

Whereas the Minister of Labour (hereinafter referred to as "the Minister") is empowered under and by virtue of subsection (2) of Section 1 of the Trade Boards Act, 1918, to make a Special Order applying the Trade Boards Acts, 1939 and 1913, to any specified applying the Trade Boards Acts, 1939 and 1915, to any specified trade to which they do not at the time apply if of opinion that no adequate machinery exists for the effective regulation of wages throughout the trade, and that accordingly, having regard to the rates of wages prevailing in the trade or in any part of the trade, it is expedient that the Trade Boards Acts, 1939 and 1918, should apply

And whereas the Minister is of opinion that it is expedient that the Trade Boards Acts, 1909 and 1918, should apply to the trade

specified in the Appendix hereto:

Now, therefore, the Minister, by virtue of the powers conferred as aforesaid and of all other powers in that behalf, hereby makes the

- 1. The Trade Boards Acts, 1909 and 1918, shall apply to the trade specified in the Appendix hereto.†
- 2.—(1) This Order may be cited as the Trade Boards (Baking)
- (2) The Interpretation Act, 1889,‡ applies to the interpretation of this Order as it applies to the interpretation of an Act of Parlia-
- * Statutory Rules and Orders, 1938, No. 519. H.M.Stationery Office; price l. net (1\frac{1}{2}\)d. post free).
 † The Appendix is identical with the "Appendix to Draft Special Order," inted on page 160 of the April issue of this GAZETTE.
 ‡ 52 & 53 Vict. c. 63.

- (3) This Order shall come into force on the twentieth day of
- Given under the Official Seal of the Minister of Labour this seventeenth day of May, in the year one thousand nine hundred and thirty-eight.

T. W. PHILLIPS,
Secretary of the Ministry of Labour.

CONFIRMING ORDER.

Milk Distributive Trade Board (Scotland).

Order M.D.S. (23), dated 31st May, 1938, confirming the variation of general minimum time rates and overtime rates for male and female rkers, and specifying 5th June, 1938, as the date from which such rates should become effective.

Paper Box Trade Board (Northern Ireland).

Order N.I.B. (15), dated 9th May, 1938, confirming the fixation of general overtime rates for male and female workers and variation of general minimum time-rates for male and female workers and piecework basis time-rates and general minimum piece-rates for female workers, and specifying 23rd May, 1938, as the date from which such rates should become effective.

NOTICES OF PROPOSAL.

Boot and Shoe Repairing Trade Board (Northern Ireland).

Proposal N.I.B.S. (N.25), dated 20th May, 1938, to vary the general minimum time rates and general overtime rates for certain male workers.

Tobacco Trade Board (Northern Ireland).

Proposal N.I.T. (N.7), dated 1st June, 1938, to vary the general minimum time rates and general overtime rates for male and female

INDUSTRIAL COURTS ACT, 1919, AND CONCILIATION ACT, 1896.

Recent Proceedings.

INDUSTRIAL COURT AWARDS.

HENRY'S STORES, MANCHESTER.—The National Amalgamated Union of Shop Assistants, Warehousemen and Clerks claimed increased rates of pay for the employees of Henry's Stores, Manchester, and 12 days' holiday with pay after 12 months' service, together with 12 days' holiday with pay after 12 months' service, together with three extra days outside the general holiday season. The claim rested on agreements made between the Union and other undertakings in Manchester and Liverpool, the holidays granted by the principal drapery and departmental stores in Manchester, and evidence given by various organisations before the Committee on Holidays with Pay. The claim was opposed by the firm on the ground that the wages paid were equivalent to those paid by firms of similar standing in Manchester and were for a 45½ hour week as against a 48 hour weak in other establishments. The Court awarded against a 48 hour week in other establishments. The Court awarded an increase of 1s. a week on the minimum of the scale for employees under 18 years of age, and an increase of 2s. a week on the minimum for employees of 18 years of age and over. The Court made no change in the existing holidays but confirmed the firm's offer of three days' spring holiday in the case of employees with six months' service or over.—Award No. 1701; dated 4th May, 1938.

RAILWAY SHOPMEN: PULVERISING PLANT ATTENDANTS, STEEL FOUNDRY, CREWE: LONDON, MIDLAND AND SCOTTISH RAILWAY.—
The National Union of Railwaymen claimed increased rates of pay
for two pulverising plant attendants employed by the London,
Midland and Scottish Railway at their steel foundry, Crewe, on the ground that the rates paid were too low. The Company contended that the rates compared favourably with those paid on a similar plant at Derby and for oil gasmakers. The Court made no change in the rate of pay of the attendant in charge of the plant, but awarded an increase of 2s. a week to the man who normally acts as assistant.— Award No. 1702; dated 16th May, 1938.

CIVIL SERVICE ARBITRATION TRIBUNAL AWARDS.

SUCCESSFUL COMPETITORS AT MINOR AND MANIPULATIVE GRADES LIMITED COMPETITIONS APPOINTED TO DEPARTMENTAL CLERICAL CLASSES HAVING SCALES OF PAY NOT SUBJECT TO PROVINCIAL DIFFERENTIATION.—The staff side of the Civil Service National Whitley Council claimed that the starting pay of the officers concerned should be computed, if not already serving in London, as if they had been transferred to London in their existing grade, with appropriate advance of salary, before appointment to the clerical class. The award was in favour of the claim.—Award No. 24; dated

MALE EXAMINERS: SORIVENERY DEPARTMENT, ROYAL COURTS OF JUSTICE.—The Civil Service Clerical Association claimed an extension of the maximum scale of pay for male examiners in the Scrivenery Department of the Royal Courts of Justice. The Tribunal awarded an extension of the scale to £300 per annum.-Award No. 25; dated 2nd May, 1938.

DEPARTMENTAL CLERKS, GRADE IV: WAR DEPARTMENT OUTSTATION OFFICES.—The Civil Service Clerical Association claimed increases in the scales of pay and annual leave of grade IV depart-

mental clerks employed in War Department outstations. The War Office submitted a counter-claim. The Tribunal awarded improved scales of pay (rising to a maximum of £280 in London) and improved annual leave.—Award No. 26; dated 3rd May, 1938.

June, 1938.

ASSISTANT COLLECTOR GRADES AND SUB-CLERICAL GRADES: COLLECTION BRANCH OF THE INLAND REVENUE DEPARTMENT.— The Inland Revenue Staff Federation claimed that the present system of compulsory time off in lieu of overtime payment, subject to certain limitations, should be abolished and payment for all overtime be made in accordance with Civil Service rules. The Tribunal awarded that officers of the assistant collector grade (£396-£515) should be paid for overtime in accordance with the provisions of Industrial Court Award No. 1267, and the grades below in accordance with general Civil Service rules.—Award No. 27; dated 12th May,

EMPLOYMENT OFFICERS: MINISTRY OF LABOUR.—The staff side of the Ministry of Labour Departmental Whitley Council claimed an annual leave allowance of 30 days for employment officers in the Ministry of Labour. The Tribunal awarded that the annual leave allowance should be 28 days, and 30 days after 15 years' service in a grade carrying an annual leave allowance of 24 days or over.—

Award No. 28; dated 26th May, 1938.

DEPARTMENTAL FIRST CLASS OFFICER GRADE: MINISTRY OF LABOUR.—The staff side of the Ministry of Labour Departmental Whitley Council claimed an increased salary scale for departmental first class officers in the Ministry of Labour. The Tribunal awarded an increased scale of £750 × £25-£882.-Award No. 29; dated

OTHER ARBITRATION AWARDS.

CUMBERLAND DISTRICT (WAGES) BOARD .- The Cumberland District (Wages) Board having failed to reach agreement upon the applica-tion of the Cumberland Miners' Association for an increase of 15 on the prevailing minimum percentage of 27 making a minimum of 42 per ent, to be paid on basis rates, and also upon the appointment under the rules of the Board of an independent chairman under whose presidency the application should be re-discussed by the Board, a request was made to the Minister of Labour for the appointment of an independent chairman.

On 31st March Mr. John Forster was appointed under the Conciliation Act, 1896, to act as independent chairman. Having presided over a meeting of the Board at Workington, at which no agreement was reached, and having considered the evidence submitted by the representatives of the Cumberland Miners' Association and the Cumberland Coal Owners' Association, Mr. Forster awarded that on and from 17th May, 1938, the date of his award, the prevailing minimum percentage of 27 should be increased by 3, making the minimum to be paid on basis rates 30 per cent. minimum to be paid on basis rates 30 per cent.

OFFICERS EMPLOYED IN HIS MAJESTY'S PRISONS.—A difference having arisen between the Prison Commissioners and the Prison Officers' Representative Board regarding the rates of pay of officers employed in His Majesty's prisons in England and Wales, the matter was referred for settlement to a Board of Arbitration appointed by the Minister of Labour under Section 2 (2) (c) of the Industrial Courts Act, 1919, consisting, in accordance with the arrangements agreed between the parties, of Sir Harold Morris K.C., as independent chairman, and one member, as he might direct, from each of the two panels of the Civil Service Arbitration Tribunal. On the invitation of the chairman, Sir Frank Goldstone and Sir David Owen accepted appointments as members of the

On 1st June, 1938, an Award was issued granting improved rates of pay, which were to be operative from 1st May, 1938, and making provision for the transfer of the staff in the service on 1st May, 1938, to the new scales.

LEGAL CASES AFFECTING LABOUR.

Factory and Workshop Act, 1901.

FATAL ACCIDENT DUE TO IMPERFECTLY INSULATED ELECTRIC CABLE. A LABOURER employed by a firm on the reconstruction of a theatre at Oldham was killed by electric shock. He was handling a length of insulated electric cable with a portable lamp attached when he received the fatal shock. The cable had been patched in 16 places with insulating tape and in one place with rag, through which protruded a broken strand of wire alive at 250 volts A.C. The cable did not comply with the requirements of Regulation 2 of the Elec-tricity Regulations or Regulation 45 of the Building Regulations,

Four informations were laid by an Inspector of Factories against the deceased's employers, two under Section 136, and two under Section 85, for breaches of the Regulations. The Magistrates dismissed all the cases and took the view that the cable was suitable for the purpose for which it was used. The Inspector appealed against these decisions. The High Court sustained the Appeal, and gainst these decisions. The High Court sustained the Appeal, and emitted the cases to the Magistrates with a direction to find that the offences were proved.

The cases were reheard at Oldham Police Court on 21st February, 1938, when the firm was convicted and fined £5 with 3s. special costs in one case, and 4s. costs in each of the other cases, a total of £5 15s. —Long v. G. F. Kirk & Co., Ltd. High Court of Justice, King's Bench Division. 11th January, 1938.

FACTORIES ACT, 1937. NEW ORDERS AND RULES.

THE Home Secretary has given notice that he has made the following Orders and Rules which come into force on 1st July, 1938, under the

No. 485.—Dangerous Machines (Training of Young Persons) Order, prescribing certain machines at which, owing to their dangerous character, young persons must not work unless the requirements of Section 21 of the Act as to training and supervision are complied

No. 486.—First Aid in Factories Order, prescribing standards of first aid boxes or cupboards required by Section 45 of the Act to be provided and maintained in factories.

No. 487.—Factories (Cleanliness of Walls and Ceilings) Order, partly exempting certain classes of factory from Section 1 (c) of the

No. 488.—Local Authorities (Transfer of Enforcement) Order, the effect of which is that the Factory Inspectors, instead of the District Councils, will enforce certain general health provisions in Part I of the Act in the case of works subject to certain codes of special regulations specified in the Schedule to the Order.

No. 489.—Hoists Exemption Order, exempting, subject to conditions and limitations, certain classes or descriptions of hoist or hoistway from certain of the requirements of Section 22 of the Act as specified in the Order.

No. 533.—Order adapting certain provisions of the Act in their application to the employment of van boys, errand boys and other young persons to whom Section 98 of the Act applies.

No. 534.—Order prescribing the period after the expiration of which a young person under the age of sixteen taken into employment in a factory may not remain in that employment unless he has been medically examined and certified to be fit for that employment

No. 535.—Rules relative to examinations of young persons for certificates of fitness under Section 99.

Copies of these Rules and Orders can be obtained from H.M. Stationery Office at any of the addresses shown on the cover of this Gazette, price 1d. net (1½d. post-free).

OFFICIAL PUBLICATIONS RECEIVED.

[Note.—The prices are net, and (except in the case of the publications of the International Labour Office) do not include postage.]

DISTRIBUTION OF INDUSTRIAL POPULATION.—Royal Commission on the Geographical Distribution of the Industrial Population. Minutes of evidence: eighteenth, nineteenth and twentieth days. March 31st, May 4th and 5th, 1938. [S.O. publications, price 3s. 6d., 5s. and 4s. respectively.

FRIENDLY SOCIETIES.—Report of the Chief Registrar of Friendly Societies for the year 1936. Part 2. Friendly Societies. [S.O. publication, price 2s. 6d.]

HOLIDAYS WITH PAY.—Committee on Holidays with Pay. Minutes f evidence: index. Ministry of Labour. [S.O. publication; price

Hours of Work.—International Labour Conference, twenty-fourth session, Geneva, 1938. Generalisation of the reduction of hours of work.

(i) Rail Transport. Report V, part II, Vol. I, Section A. (ii) Statistics. Report V, part IV. International Labour Office. [Geneva, 1938; price 5s. and 3s. 6d. respectively.]

INTERNATIONAL LABOUR CONFERENCE.—Proposed action by H.M. Government in the United Kingdom of Great Britain and Northern Ireland regarding various conventions and recommendations. [Cmd.

UNEMPLOYMENT Assistance.—(i) Draft Unemployment Assistance (Winter Adjustments) Regulations, 1938, made by the Minister of Labour. 2nd June, 1938. [H.C. 137; price 1d.] (ii) Report of the Unemployment Assistance Board for the year ended 31st December, 1937. [Cmd. 5752; price 3s.]

UNEMPLOYMENT INSURANCE.—(i) Report of the Unemployment Insurance Statutory Committee on the Draft Unemployment Insurance (Benefit) (Miscellaneous Provisions) Regulations, 1938. 28th April, 1938. Ministry of Labour. [S.O. publication; price 1d.] (ii) Selected decisions given by the Umpire on claims for benefit during the month of March, 1938. U.I. Code 8B. Pamphlet No. 3, 1938. Ministry of Labour. [S.O. publication; price 2d.]

GOVERNMENT CONTRACTS.

LIST OF NEW CONTRACTS, May, 1938.

ADMIRALTY.

Acetylene Generating Plants: Thorn & Hoddle, Ltd., London, S.E.—Air Compressors: Peter Brotherhood, Ltd., Peterborough; Reavell & Co., Ltd., Ipswich. Sub-contractors for Electrical Equipment: British Thomson-Houston Co., Ltd., Rugby; Laurence Scott & Electromotors, Ltd., Norwich. Sub-contractors for Starters: Electrical Apparatus Co., Ltd., London, S.W. Sub-contractors for Motor: Electric Construction Co., Ltd., Wolverhampton. Sub-contractors for Control Gear: Igranic Electric Co., Ltd., Bedford.—Air Drying, Cooling, and Blowing Plants: Reavell & Co., Ltd.,

June, 1938.

Ipswich. Sub-contractors for Motors and Control Gear: W. H. Allen Sons & Co., Ltd., Bedford.—Amplifiers: Aeronautical & General Instruments, Ltd., Croydon.—Anchors: Robert Stephenson General Instruments, Ltd., Croydon.—Anchors: Robert Stephenson & Hawthorns, Ltd., Darlington. Sub-contractors for Blooms: Colvilles, Ltd., Glasgow. Sub-contractors for Slab: Appleby-Frodingham Steel Co., Ltd., Scunthorpe. Sub-contractors for Steel Castings: Thomas Summerson & Sons, Ltd., Darlington; Coltness Iron Co., Ltd., Glasgow.—Azimuth Circles: Henry Hughes & Son, Ltd., Ilford; Soho, Ltd. (A. Kershaw & Son), Leeds; W. Ottway & Co., Ltd., London, W.—Ballast, pig iron: T. W. Ward, Ltd., Sheffield.—Bearings: Skefko Ball Bearing Co., Ltd., Luton.—Bells, and Buzzers, etc.: Walter's Electrical Manufacturing Co., Ltd., London, W.; Alfred Graham & Co., Ltd., London, S.E.; Wm. McGeoch & Co., Ltd., Birmingham; Bonnella Bros. (1936), Ltd., London W.C.: Engineering & Lighting Equipment Co., Ltd., St. London, W.C.; Engineering & Lighting Equipment Co., Ltd., St. Albans; P.A.M., Ltd., Merrow, nr. Guildford.—Binoculars: Barr & Stroud, Ltd., Glasgow.—Bitumen Emulsion: British Bitumen Emulsion, Ltd., Slough.—Blankets: Charles Early & Co., Ltd., Witney.—Blind Material: James Finlay & Co., Ltd., Glasgow; Hollins Mill Co., Ltd., Manchester; Richard Haworth & Co., Ltd., Dr., Ltd., Manchester; Richard Haworth & Co., Ltd., Manchester; Richard Haworth Manchester.—Blocks, Non-ferrous: Player, Mitchell & Breeden Birmingham; Ansell, Jones & Co., Ltd., Walsall; A. G. Wild & Co. Birmingham; Ansell, Jones & Co., Ltd., Walsall; A. G. Wild & Co., Ltd., Sheffield.—Boards, distribution: Small Electric Motors, Ltd., Beckenham.—Boiler: Cochran & Co. (Annan), Ltd., Annan.—Bottle Rack Stowage: Bulpitt & Sons, Ltd., Birmingham.—Boxes, Distribution and Junction, etc.: Engineering & Lighting Equipment Co., Ltd., St. Albans; General Electric Co., Ltd., Wembley; L. Weekes (Luton), Ltd., Luton; Andrew Chalmers & Mitchell, Ltd., Glasgow.—Bricks, Glazed: Baxendale & Co., Ltd., Edinburgh.—Brushes Tooth: W. B. Tilbury, & Son, London, E. C. F. Marshall Brushes, Tooth: W. R. Tilbury & Son, London, E.; C. F. Marshall & Son, London, E.; "Addis," Hertford.—Cable: Johnson & Phillips, & Son, London, E.; "Addis," Hertford.—Cable: Johnson & Phillips, Ltd., London, S.E.; Hackbridge Cable Co., Ltd., Hackbridge; Siemens Electric Lamps & Supplies, Ltd., London, S.E.; W. T. Henleys Telegraph Works Co., Ltd., London, E.; W. T. Glover & Co., Ltd., Manchester; Hoopers Telegraph & India Rubber Works, Ltd., London, E.; British Insulated Cables, Ltd., Helsby; General Electric Co., Ltd., Southampton; St. Helens Cable & Rubber Co., Ltd., Slough.—Cambric: John H. Gillett & Sons, Ltd., Chorley; C. W. Wilcox & Co. Manchester, Howe & Content Ltd., Manchester. C. W. Wilcox & Co., Manchester; Howe & Coates, Ltd., Manchester Canisters: Amos Barber & Son, Downham Market; Taylor, Law & Co., Ltd., Birmingham.—Canvas, proofing of: Waterproofing Co. Ltd., Barrhead; Dux Chemical Solutions Co., Ltd., London, E. J. T. Inglis & Sons, Ltd., Dundee.—Caps: L. Silberston & Sons London, E.; Army & Navy Hat & Cap Co., Portsmouth; Rego Clothiers, Ltd., London, N.—Capstan Gear: Clarke, Chapman & Co., Ltd., Gateshead. Sub-contractors for Control Gear: Electrical Apparatus Co., Ltd., London S.W.—Cases, Packing: Thames Board Mills, Ltd., Purfleet.—Cases, Torch: Ever Ready Co. (Gt. Britain), Ltd., Wolverhampton.—Chain Cable and Gear: Brown Lenx & Co., Ltd., Wolverhampton.—Chain Cable and Gear: Brown Lenox & Co., Ltd., Pontypridd; N. Hingley & Sons, Ltd., Dudley; Woodhouse Bros., Cradley Heath; Laird & Son, Ltd., Irvine; Henry Rece Cradley Heath; R. Sykes & Son, Cradley Heath; J. Wright & Co., Ltd., Tipton; T. B. Wellings & Co., Ltd., Old Hill; Henry Wood & Co., Ltd., Saltney; Noah Bloomer & Sons, Ltd., Brierley Hill; J. Westwood & Sons, Cradley Heath. Sub-contractors for Iron Rounds: T. Walmsley & Sons, Bolton.—Chain, Iron: Joseph Westley Heath. Harry Wood & Co., Ltd., Saltney. Woodhouse, Cradley Heath; Henry Wood & Co., Ltd., Saltney; Woodhouse Bros., Cradley Heath.—Clamps, Throat: Easton & Johnson, Ltd., Taunton. Sub-contractors for Bolts: J. Wiley & Sons, Darlaston.—Clinometers: E. R. Watts & Son, London, S.E.— Sons, Darlaston.—Clinometers: E. R. Watts & Son, London, S.E.—Clips, Brass: Edwin Showell & Sons, Ltd., Birmingham; Aston Chain & Hook Co., Ltd., Birmingham; Lawton (Successors), Ltd., Birmingham; Freekleton & Co., Glasgow.—Clothing, Oilskin: H. E. Walters, London, S.E.; Abbott, Anderson & Abbott, Ltd., Harpenden.—Clothing, Proofed: Zambrene, Ltd., London, E.C.; J. Weinberg & Sons (1927), Ltd., Manchester; Rego Clothiers, Ltd., London, N.; Dunlop Rubber Co., Ltd., London, N.; Premier Garments, Ltd., Manchester; Greengate & Irwell Rubber Co., Ltd., Manchester; Telemac, Ltd., Manchester; Elemco Weatherproofers, Ltd., Manchester.—Cloths, Sponge: Joshua Hoyle & Sons, Ltd., Rochdale; C. E. Austin & Sons, Ltd., Manchester.—Compasses: H. Browne & Son, Ltd., Barking; Dent & Co. & Johnson, Ltd., Linwood, Renfrewshire.—Concentrating Plant: Newton Chambers & Co., Ltd., Sheffield.—Cooking Apparatus: Wm. Green & Co. (Ecclesfield), Ltd., Ecclesfield.—Cranes: Stothert & Pitt, Ltd., Bath field), Ltd., Snemeid.—Cranes: Stothert & Pitt, Ltd., Bath
Thos. Smith & Sons (Rodley), Ltd., Rodley, nr. Leeds; Cowans,
Sheldon & Co., Ltd., Carlisle; Marshall Fleming & Co., Ltd.,
Motherwell. Sub-contractors for Motors: Lancashire Dynamo & Crypto, Ltd., Manchester; English Electric Co., Ltd. Stafford; Laurence Scott & Electromotors, Ltd., Norwich. Sub-contractors For Control Gear and Switchgear: Allen West & Co., Ltd., Brighton.

—Cylinders, Oxygen: Siebe Gorman & Co., Ltd., London, S.E.—

De-aerating Plant: G. & J. Weir, Ltd., Glasgow. Sub-contractors for Water Meter: Geo. Kent Ltd., Luton. Sub-contractors for Electrical Equipment: British Thomson-Houston, Ltd., Rugby.

Dinghies, Skiff: Tollesbury Yacht & Boatbuilding Co., Lt Tollesbury, Maldon.—Distemper: Paripan, Ltd., Egham; R. Ingham Clark & Co., R. Gay & Co., London, E.—Doors, Watertight: Mechans, gow.—Drawers and Frocks: S. D. Stretton & Sons, Ltd.,
—Driers, Liquid: Blundell, Spence & Co., Ltd., Hull.— Drills, Twist: William Brookes & Sons, Sheffield; Easterbrook Allcard & Co., Ltd., Sheffield; Arthur Balfour & Co., Ltd., Sheffield Alleard & Co., Ltd., Shemeid; Arthur Ballour & Co., Ltd., Shemeid:
—Duck, Flax: Hay & Robertson, Ltd., Dunfermline; R. H. & S.
Rogers, Ltd., London, S.E.—Electrical Gear: Sperry Gyroscope Co.,
Ltd., Brentford; London Electric Firm, South Croydon; Clarke,
Chapman & Co., Ltd., Gateshead; Chadburn's (Ship) Telegraph Co.,
Ltd., Liverpool.—Electrical Installation: Haddow & Co., Ltd.,
Glasgow; G. E. Taylor & Co., London, E.C.—Enamelled Ware: Jury Holloware (Stevens), Ltd., Brierley Hill; Welsh Tinplate & Metal Stamping Co., Ltd., Brierley Hill; Anglo Enamelware, Ltd., Stourport; Tubular Holloware Co., Ltd., Brierley Hill; Eveson Bros.

(1928), Ltd., Lye. Sub-contractors for Sheet: Baldwins, Ltd., Stourport; Pemberton Tin Plate Co., Ltd., Llanelly; R. B. Byas & Stourport; Pemberton Tin Plate Co., Ltd., Llanelly; R. B. Byas & Co., Ltd., Port Talbot.—Fencing: Wm. Bain & Co., Ltd., Coatbridge.
—Flour: J. W. French & Co., Ltd., London, E.; Fareham Flour Mills Co., Ltd., Fareham.—Furnaces: Alldays & Onions, Ltd., Birmingham; Harland & Wolff, Ltd., London, E. Sub-contractors for Motors: Lancashire Dynamo & Crypto, Ltd., Manchester; British Thomson-Houston Co., Ltd., Rugby; Keith Blackman, Ltd., London, N. Sub-contractors for Control Gear: Allen West & Co., Ltd., Brighton; British Thomson-Houston Co., Ltd., Rugby; Geo. Ellison, Ltd., Birmingham, Sub-contractors for Oil Tanks: Globe Ellison, Ltd., Birmingham. Sub-contractors for Oil Tanks: Globe Tank & Foundry, Ltd., Wolverhampton; Sub-contractors for Burners: Wallsend Slipway & Engineering Co., Ltd., Wallsend. Sub-contractors for Furnace Linings: J. J. Dyson, Ltd., Sheffield; Burns Fireclay Co., Ltd., Newcastle-on-Tyne.-Fuses and Fuseholders, etc.: Reliable Engineering Co., Ltd., Birmingham; Phoenix Telephone & Electric Works, Ltd., London, N.W.; Kenneth E. Beswick, Ltd., Seven Kings; Engineering & Lighting Equipment Co., Ltd., St. Albans; L. Weekes (Luton), Ltd., Luton. Sub-contractors for Fibre: Spauldings, Ltd., London, E.C.; Vulcanised Fibre Co., Ltd., Guildford. Sub-contractors for Fireproof Millboard: J. Stell & Sons, Ltd., Keighley. Sub-contractors for Paper Tubes: S. O'Neill & Sons, Ltd., Castleton, Lancs.—Generators and Gear: S. O'Neill & Sons, Ltd., Castleton, Lancs.—Generators and Gear: Veritys, Ltd., Birmingham; Metropolitan-Vickers Electrical Co., Ltd., Manchester; W. H. Allen Sons & Co., Ltd., Bedford; Lancashire Dynamo & Crypto, Ltd., Manchester; G. E. Mortley, Sprague & Co., Ltd., Tunbridge Wells; English Electric Co., Ltd., Birmingham.—Gratings, Steel: W. Shaw & Co., Ltd., Middlesbrough; F. H. Lloyd & Co., Ltd., Wednesbury.—Gunmetal Articles: W. N. Baines & Co., Ltd., Rothernam; Carron Co., Carron, Falkirk; Edwin Showell & Sons, Ltd., Birmingham; Edward Barber & Co., Ltd., London, N.; Thos. Hickin & Sons, Ltd., Birmingham; Gabriel & Co., Ltd., Birmingham; Dodd & Oulton, Ltd. Liverpool; Thomas Wilson & Sons (Swalwell), Ltd., Swalwell; H. P. Trend & Co., Devonport; John Smith & Co. (Derby), Ltd. Derby; Shipham & Co., Ltd., Hull; John Roby, Ltd., Liverpool; A. C. James, Birmingham; Player, Mitchell & Breeden, Birmingham; Ogden & Lawson, Workington; Archibald Kenrick & Sons, Ltd., West Bromwich; Highton & Son, Ltd., London, E.; Nunan & Stove, Ltd., Manchester J. Stone & Co., Ltd., London, S.E.—Gymnasium Equipment: Niels Larsen & Son, Ltd., Leeds.—Handcarts and Trolleys: Herbert Lo Ltd., Manchester; Rowland Bros., (Timber Merchants), Ltd., Bletchley; H. H. Stark, Ltd., London, E.; H. C. Slingsby, Bradford; Receiver & Manager, T. Baker & Sons (Compton), Ltd., Compton.—
Hearths, Smiths', etc.: Alldays & Onions, Ltd., Birmingham. Sub-contractors for Motors: Lancashire Dynamo & Crypto, Ltd., Manchester. Sub-contractors for Control Gear: Allen West & Co., Ltd., Brighton. Sub-contractors for Blast Mains: Aiton & Co., Ltd., Ltd., Brighton. Sub-contractors for Blast Mains: Aiton & Co., Ltd., Derby.—Heating Plant, Reconditioning: Sturtevant Engineering Co., Ltd., Nottingham—Hotcupboards: General Electric Co., Ltd., Birmingham; Simplex Electric Co., Ltd., Birmingham.—Impregnating Plant: Browns' Dryers (British), Ltd., Manchester. Subcontractors for Motors and Control Gear: British Thomson-Houston Co., Ltd., Rugby.—Indicators, Speed: Record Electrical Co., Ltd. Altrincham; Everett Edgeumbe & Co., Ltd., London, W.—Iron, Firebar: Etna Iron & Steel Co., Ltd., Middlesbrough; Raine & Co., Ltd. Nowcostle on Types Iron Plate Ware: Thes Morabell & Son Ltd., Newcastle-on-Tyne.-Iron Plate Ware: Thos. Marshall & Son. Ltd., Leeds; Sargeant Turner & Sons, Ltd., Stourbridge; Darlaston Galvanized Hollow-Ware Co., Etd., Darlaston; Ludlow Bros. (1913), Galvanized Hollow-Ware Co., Etd., Darlaston; Ludlow Bros. (1915), Ltd., Birmingham; Lamb, Hingley & Co., Ltd., Stourbridge; S. J. & E. Fellows, Ltd., Wolverhampton; McWhirter Roberts & Co., Ltd., London, E.; Davies Bros. & Co., Ltd., Wolverhampton; Bird Stevens & Co., Ltd., Brierley Hill; Suttons Holloware Co., Ltd., Stourbridge; S. W. Bullas & Sons, Ltd., Cradley Heath; Eli Griffiths & Sons, Ltd., Birmingham; Pratt Bros., Ltd., Birmingham; Pratt Bros., Ltd., Birmingham; ham; Mechans, Ltd., Birmingham; Fratt Bros., Ltd., Birmingham; Mechans, Ltd., Glasgow.—Jerseys: D. Payne & Son, Ltd., Hinckley; S. D. Stretton A Sons, Ltd., Leicester.—Jute Goods: J. & D. Wilkie, Ltd., Kirriemuir; Ogilvy Bros. (Kirriemuir), Ltd., Kirriemuir; Jute Industries, Ltd., Dundee.—Laboratory and Factory Building: Geo. Longden & Son, Ltd., Sheffield.—Lagging, Asbestos: Newalls Insulation Co. (Branch of Turner & Newall, Ltd.), Washington Newalls instation of Chranel of Turner & Newall, Edd., Washington Station.—Lamp Fittings, etc.: Gabriel & Co., Ltd., Birmingham.—Verity's, Ltd., Birmingham; Telford, Grier Mackay & Co., Ltd., Glasgow; Simplex Electric Co., Ltd., Birmingham; Engineering & Lighting Equipment Co., Ltd., St. Albans; Benjamin Electric, Ltd., London, N.; John Dugdill & Co., Ltd., Hazel Grove, near Stockport; Satchwell & Gittings, Walsall; General Electric Co., Ltd., Birmingham and Wembley; Sperryn & Co., Birmingham; Rainsford & Lynes, Ltd., Birmingham; Revo Electric Co., Ltd., Tipton; Wm. McGeoch & Co., Ltd., Birmingham; Ingram & Kemp, Ltd., Birmingham; Player, Mitchell & Breeden, Birmingham.—Lampholders and Insulators: Kersons Manufacturing Co., Ltd., Birmingham; Revo Electric Co., Ltd., Tipton; Ormond Engineering Co., Ltd., London, E.C. Sub-contractors for Porcelain: Electric & Ordnance Accessories, Ltd., Hanley. Sub-contractors for Bakelite: J. Ferguson & Sons, Ltd., Hanley. Sub-contractors for Bakelite: J. Ferguson & Sons, Ltd., Mitcham.—Lamps, Electric: General Electric Co., Ltd., London, W.—Lamps, Searchlight: Sperry Gyroscope Co., Ltd., Brentford; Clarke, Chapman & Co., Ltd., Gateshead.—Lanterns and Gear: W. T. George & Co., Ltd., Birmingham; G. Bocock & Co., Ltd., Birmingham; Telford, Grier Mackay & Co., Ltd., Glasgow.—Lathes: Dean Smith & Grace, Ltd., Keighley; John Lane & Sonat Ltd. Lebratone Chappell Redway Ltd. Helifax: Lang & Sons, Ltd., Johnstone; Churchill-Redman, Ltd., Halifax; H. W. Ward & Co., Ltd., Birmingham; Sub-contractors for Motors: Metropolitan-Vickers Electrical Co., Ltd., Manchester; Crompton Parkinson, Ltd., Chelmsford; Lancashire Dynamo & Crypto, Ltd., Manchester; British Thomson-Houston Co., Ltd., Rugb contractors for Control Gear: Igranic Electric Co., Ltd., Bedford; Allen West & Co., Ltd., Brighton; British Thomson-Houston Co., Ltd., Rugby. Sub-contractors for Electrical Equipment: Metropolitan-Vickers Electrical Co., Ltd., Manchester.—Lavatory Basins, etc.: Shanks & Co., Ltd., Barrhead and Kilmarnock; Twyfords, Ltd., Stoke-on-Trent.—Linen Goods: A. Blyth & Co., Kirkcaldy;

Richard Buckton & Son, Leeds: John Boath Junr. & Co., Ltd. Forfar; W. Lumsden & Son, Freuchie and Kirkcaldy.—Lockers Kit: Milners' Safe Co., Ltd., Liverpool.—Locomotives: Hunslet Engine Co., Ltd., Leeds; Greenwood & Batley, Ltd., Leeds.—
Lorries: Vauxhall Motors, Ltd., Luton.—Loudspeakers: Whiteley
Electrical Radio Co., Ltd., Mansfield.—Machinery, Air Cooling:—
J. & E. Hall, Ltd., Dartford.—Machines, Boring, Milling, Drilling, H. W. Kearns & Co., Ltd., Manchester; George Swift & Son Halifax. Sub-contractors for Motors: British Thomson Ltd., Halifax. Houston Co., Ltd., Rugby; Metropolitan-Vickers Electrical Co., Ltd. Manchester. Sub-contractors for Control Gear: Brookhirst Switch gear, Ltd., Chester; Igranic Electric Co., Ltd., Bedford.—Machines, Drilling: Kitchen & Wade, Ltd., Halifax; James Archdale & Co., Ltd., Birmingham; Consolidated Pneumatic Tool Co., Ltd., Fraserburgh and London, S.W. Sub-contractors for Motors: Lancashire Dynamo & Crypto, Ltd., Manchester; British Thomson-Houston, Co., Ltd., Rughy, Sub-contractors for Control Court Houston Co., Ltd., Rugby. Sub-contractors for Control Gear: Igranic Electric Co., Ltd., Bedford; British Thomson-Houston Igranic Electric Co., Ltd., Bedford; British Thomson-Houston Co., Ltd., Rugby. Machines, Milling: Alfred Herbert, Ltd., Cov entry; J. Parkinson & Son, Shipley; Craven Bros. (Manchester), Ltd., Manchester. Sub-contractors for Motors: British Thomson. Houston Co., Ltd., Rugby; English Electric Co., Ltd., Stafford; Lancashire Dynamo & Crypto, Ltd., Manchester. Sub-contractors for Control Gear: General Electric Co., Ltd., Birmingham; Allen West & Co., Ltd., Brighton.-Machines, Pipe Bending: Hugh Smith & Co. (Possil), Ltd., Glasgow. Sub-contractors for Motors: Lancashire Dynamo & Crypto, Ltd., Manchester. Sub-contractors for Control Gear: Allen West & Co., Ltd., Brighton.—Machines, Control Gear: Allen West & Co., Ltd., Brighton.—Machines, Plate Bending: Bertrams, Ltd., Edinburgh. Sub-contractors for Electrical Equipment: Laurence Scott & Electromotors, Ltd., Norwich.—Machines, Sewing: Singer Sewing Machine Co., Ltd., Clydebank.—Machines, Shaping: Butler Machine Tool Co., Ltd., Halifax. Sub-contractors for Motors and Control Gear: General Electric Co., Ltd., Birmingham. Sub-contractors for Electrical Equipment: Metropolitan-Vickers Electrical Co., Ltd., Manchester.—Motive Unit and Trailers: Scammell Lorries, Ltd., Watford West. —Nozzle, Propeller: R. H. Green & Silley Weir, Ltd., London, E.—Oil Coolers: Serck Radiators, Ltd., Birmingham.—Onions, Pickled: John Stephens Son & Co., Ltd., Gloucester.—Ovens, Electric: General Electric Co., Ltd., Birmingham.—Overboots: Greengate & Irwell Rubber Co., Ltd., Manchester.—Overcoats and Watchcoats: John Hammond & Co. (1922), Ltd., Newcastle-Staffs.; J. Compton Sons & Webb, Ltd., Swindon; H. Lotery & Co., Ltd., London, E.—
Packing Rings: Sir Wm. Arrol & Co., Ltd., Glasgow. Subcontractors for Castings: Wm. Beardmore & Co., Ltd., Glasgow.—
Panels, etc.: Whipp & Bourne, Ltd., Castleton, Lancs.; Aeronautical & General Instruments, Ltd., Croydon; Marconi's Wireless Telegraph Co., Ltd., Chelmsford; Radio Transmission Equipment, Ltd., London, S.W.—Pendants, Lanterns and Fittings: Veritys, Ltd., Birmingham; Revo Electric Co., Ltd., Tipton; Gabriel & Co., Ltd., Birmingham; Wm. McGeoch & Co., Ltd., Birmingham:—**Pepper** Geo. Harker & Co., Ltd., London, S.E.—Pipes, Cast Iron: Staveley Coal & Iron Co., Ltd., Hollingwood.—Press, Screw: Greenwood & Balley, Ltd., Leeds. Sub-contractors for Switchgear: Allen West & Co., Ltd., Brighton.—Propellers: J. Stone & Co., Ltd., London, S.E.—Pumps: Pulsometer Engineering Co., Ltd., Reading; Drysdale & Co., Ltd., Glasgow; Worthington-Simpson, Ltd., Newark-on-Trent. Sub-contractors for Motors: Lancashire Dynamo & Crypto, Ltd., Manchester; W.H. Allen Sons & Co., Ltd., Bedford Electro Dynamic Construction Co., Ltd., St. Mary Cray; British Thomson-Houston Co., Ltd., Rugby. Sub-contractors for Starters: Watford Electric & Manufacturing Co., Ltd., Watford; Electrical Apparatus Co., Ltd., London, S.W.—Purification Plant: Permutit Co., Ltd., London, W. Sub-contractors for Valves and Injector: Hattersley (Ormskirk), Ltd., Ormskirk. Sub-contractors for Motor: Crompton Parkinson, Ltd., Chelmsford. Sub-contractors for Control Gear: Allen West & Co., Ltd., Brighton; Sub-contractors for Sterilisation Plant: Wallace & Tiernan, Ltd., London, W. Subcontractors for Heater: Hartley & Sugden, Ltd., Halifax. Sub-contractors for Filters: Ruston & Hornsby, Ltd., Lincoln.—Racks, Storage, Steel: G. A. Harvey & Co. (London), Ltd., London, S.E.—Rails and Fishplates: P. & W. Maclellan, Ltd., Glasgow—Railway Material: Cargo Fleet Iron Co., Ltd., Middlesbrough.—Razors: Needham, Veall & Tyzack, Ltd., Sheffield.—Rectifiers: Aeronautical & General Instruments, Ltd., Croydon.—Reflectors, parabolic: C. A. Parsons & Co., Ltd., Newcastle-on-Tyne; Clarke, Chapman & Co., Ltd., Gateshead. Sub-contractors for Glass Pilkington Bros., Ltd., St. Helens.—Resistances: Engineering & Lighting Equipment Co., Ltd., St. Albans; Whipp & Bourne, Ltd., Castleton, Lancs.—Resuscitation Outfits: Siebe Gorman & Co., Ltd., London, S.E.—Rods, Brass and Bronze: James Booth & Co., Ltd., London, S.E.—Rods, Brass and Bronze: James Booth & Co. (1915), Ltd., Birmingham; Thos. Bolton & Sons, Ltd., Froghall and Oakamoor; McKechnie Bros., Ltd., Birmingham; Vickers-Armstrongs, Ltd., Elswick.—Rods, Metal: Telegraph Construction & Maintenance Co., Ltd., London, S.E.—Rugs and Mats: Carpet Trades, Ltd., Kidderminster.—Sashes, etc., Steel: Rustproof Metal Window Co., Ltd., West Bromwich; Standard Metal Window Co., West Bromwich.—Scarves: Josiah Smale & Son, Ltd., Macclesfield. Sextants: Henry Hughes & Son, Ltd., Ifford.—Shackles: Brown. Lenox & Co., Ltd., Pontypridd; Carron Co., Carron, Falkirk; S. Taylor & Sons (Brierley Hill), Ltd., Brierley Hill.—Shaft and Subway: A. Waddington & Sons, Ltd., London, N.W.—Sheets, and Discs, Steel: Swift, Levick & Sons, Ltd., Sheffield; Rotherham Forge & Rolling Mills, Ltd., Rotherham.—Shirts: Salisbury Manufacturing Co. London, F., Johnson & Sons, Ltd. (Carlotter) Manufacturing Co., London, E.; Johnson & Sons, Ltd., Gorleston, Sub-contractors for Buttons: Buttons, Ltd., Birmingham; Thomas Firth, Ltd., Leicester.—Shutters, Rolling: Mather & Platt, Ltd. Manchester.—Sild, Tinned: British Fish Canners, Ltd., Leeds.— Slates: Davies Bros., Portmadoc.—Sounding Gear: Kelvin, Bottomley & Baird, Ltd., Glasgow.—Soups, Tinned: Crosse & Blackwell (Manufacturing Co.), Ltd., London, S.E.—Steel: Hall & Pickles, Ltd., Manchester; Firth-Vickers Stainless Steels, Ltd.,

Sheffield; English Steel Corporation, Ltd., Sheffield; Thos. Firth & John Brown, Ltd., Sheffield.—Steel Fabric Reinforcement: British Reinforced Concrete Engineering Co., Ltd., Stafford.—Steelwork: E. C. & J. Keay, Ltd., Birmingham; Harry Peers & Co., Ltd., Bolton.—Steelyards: C. W. Brecknell, Ltd., Birmingham.—Steering Gear: Brown Bros & Co., Ltd., Edinburgh. Sub-contractors for Motors: Laurence Scott & Electromotors, Ltd., Norwich. Sub contractors for Control Gear: Electrical Apparatus Co., Ltd., London, S.W.—Stretcher Clumps: Pease & Partners, Ltd., Middlesbrough; Head Wrightson & Co., Ltd., Thornaby-on-Tees. Sub-contractors for Eyebolts: Kirkstall Forge, Ltd., Leeds.—Switchboards: Whipp & Bourne, Ltd., Castleton, Lancs.—Switches, etc.:—General Electric Co., Ltd., Wembley; Engineering & Lighting Equipment Co., Ltd., St. Albans; Player, Mitchell & Breeden, Birmingham; Telephone Manufacturing Co., Ltd., London, S.E.; Wm. McGeoch & Co., Ltd., Partners of the Birmingham; Brookhirst Switchgear, Ltd., Chester; Bertram Thomas, Manchester; A. Graham & Co., Ltd., London, S.E.; Clifford & Snell (Eng.), Ltd., Sutton; Whipp & Bourne, Ltd., Castleton, Lancs. Sub-contractors for Micanite: H. Clarke & Co., Manchester.—Switchgear: Ferguson Pailin, Ltd., Manchester.—Tank Installation, Renewal of: G. E. Taylor & Co., London, E.C.—Telephones: Telephone Manufacturing Co., Ltd., London, S.E.—Telescopes: Barr & Stroud, Ltd., Glasgow.—Timber: Darby Bros., Ltd., Beccles; Albert Turner & Son, Ltd., Sheffield Park, Frant Ltd., Beccles; Albert Turner & Son, Ltd., Sheffield Park, Frant and Baldhorns; J. Stenning & Son (London), Ltd., Alton; John Sadd & Sons, Ltd., Maldon; Henry Longley & Sons, Ltd., East Grinstead.—Timber Drying Plant: G. F. Wells, Sheffield. Subcontractors for Motors: Brook Motors, Ltd., Huddersfield.—Tinned and Japanned Ware: Welsh Tinplate & Metal Stamping Co., Ltd., Llangley, Pippingilles, Ltd. Birmingham: Bulbitt & Sons, Ltd. Llanelly; Rippingilles, Ltd., Birmingham; Bulpitt & Sons, Ltd., Birmingham; C. Eastgate & Son, Birmingham; Amos Barber & Son, Downham Market; S. W. Bullas & Sons, Ltd., Cradley Heath; Son, Downham Market; S. W. Bullas & Sons, Ltd., Cradley Heath; Lawden & Poole, Birmingham; McWhirter Roberts & Co., Ltd., London, E.; Archibald Kenrick & Sons, Ltd., West Bromwich; F. Francis & Sons, Ltd., London, S.E.; W. T. George & Co., Ltd., Birmingham; Henry Finklestein, London, E.; H. Fereday & Sons, London, N.; Ash Bros. & Heaton, Ltd., Birmingham; Orme Evans & Co., Ltd., Wolverhampton; Joseph Sankey & Sons, Ltd., Bilston; J. F. Farwig & Co., Ltd., London, E.C.; Armstrong Stamping Works, Ltd., Bilston; S. J. & E. Fellows, Ltd., Wolver-Stamping Works, Ltd., Bilston; S. J. & E. Fellows, Ltd., Wolverhampton.—Tractor: Hunslet Engine Co., Ltd., Leeds.—Travellers, Overhead: Marshall, Fleming & Co., Ltd., Motherwell.—Trucks: Morris Commercial Cars, Ltd., Birmingham.—Tubing, Canvas Hose: George Angus & Co., Ltd., Bentham; Richards, Ltd., Aberdeen; F. Reddaway & Co., Ltd., Manchester; Wm. Rose Hose Co., Ltd., Manchester.—Tubing, Rubber: North British Rubber Co., Ltd., Edinburgh; George MacLellan & Co., Ltd., Glasgow; David Moseley & Sons, Ltd., Manchester; William Warne & Co., Ltd., Barking.—Urinal Ranges: H. & C. Davis & Co., Ltd., London, S.W.—Valves, Wireless: A. C. Cossor, Ltd., London, N.; Mullard Radio Valve Co., Ltd., Mitcham; General Electric Co., Ltd., London, W., Wembley and Birmingham; Edison Swan Electric Co., Ltd., Newcastle-on-Tyne; R. Johnstone & Co., Rugby; British Thomson-Houston Co., Ltd., Chesterfield. Sub-contractors for Caps: Prestware Newcastle-on-Tyne; R. Johnstone & Co., Rugby; British Indissor-Houston Co., Ltd., Chesterfield. Sub-contractors for Caps: Prestware Ltd., Morden; George Tucker Eyelet Co., Birmingham; British Thomson-Houston Co., Ltd., Coventry. Sub-contractors for Filaments: British Thomson-Houston Co., Ltd., Rugby.—Valves, Filaments: British Thomson-Houston Co., Ltd., Rugby.—Valves, Wireless, Parts for: Thermal Syndicate, Ltd., Wallsend.—Varnish: Blacklock & Macarthur, Ltd., Glasgow; Lewis Berger & Sons, Ltd., London, E.; Mander Bros., Ltd., Wolverhampton; T. & R. Williamson, Ltd., Ripon; London Varnish & Enamel Co., Ltd., London, E.; Jenson & Nicholson, Ltd., London, E.; Gross, Sherwood & Heald, Ltd., Barking; Blundell, Spence & Co., Ltd., Hull; Hanger, Watson & Harris, Ltd., Hull; L. G. Wilkinson, Ltd., London, E.C.; Paripan, Ltd., Egham; Smith & Walton, Ltd., Haltwhistle; C. W. Watson, Ltd., London, E.C. Wantilaters: General Electric Co. Paripan, Ltd., Egham; Smith & Walton, Ltd., Haltwhistle; C. W. Waters, Ltd., London, E.C.—Ventilators: General Electric Co., Ltd., Birmingham.—Vessel, Refit to: Scotts Shipbuilding & Engineering Co., Ltd., Greenock.—Vessels, Repair of: Brigham & Cowan, Ltd., South Shields; Shields Engineering & Dry Dock Co., Ltd., North Shields.—Vests: I. & R. Morley, Ltd., Heanor.—Winches: Stothert & Pitt, Ltd., Bath; Sunderland Forge & Engineering Co., Ltd., Sunderland; Clarke, Chapman & Co., Ltd., Gateshead. Sub-contractors for Electrical Equipment: W. H. Gateshead. Sub-contractors for Electrical Equipment: W. H. Allen, Sons & Co., Ltd., Bedford.—Wire, Aerial: Thomas Bolton & Sons, Ltd., Oakamoor.—Wire, Welding: Samuel Fox & Co., Ltd., Sheffield; Ramsden Camm & Co., Ltd., Brighouse.—Wirework: National Iron & Wire Works Co., Ltd., Manchester; Duke, Waring, Crisp & Co., London, S.E.; C. M. Motherell, Plymouth; N. Greening & Sons, Ltd., Warrington; George Christie, Ltd., Glasgow; Procter & Sons, Ltd., Warrington; George Christie, Ltd., Glasgow; Flotter Bros. (Wireworks), Ltd., Leeds; G. A. Harvey & Co. (London), Ltd., London, S.E.; Heaton & Dugard, Ltd., Birmingham; Patent Process Wire Weaving Co. (United Wire Works, Ltd.), Edinburgh; George Baker, Ltd., Birmingham.—W/T Equipment: Murphy Radio, Ltd., Welwyn Garden City; Parmeko, Ltd., Leicester; A. C. Cossor, Ltd., London, N.; Aeronautical & General Instruments, Ltd., Croydon.

WAR OFFICE.

Barrows, Drums: A. C. Bamlett, Ltd., Thirsk.—Batteries
Pritchett & Gold & E.P.S. Co., Ltd., Dagenham.—Bearings: Skefko
Ball Bearing Co., Ltd., Luton; Hoffman Manufacturing Co., Ltd.,
Chelmsford.—Bituminous, Binder: Shell Mex & B.P., Ltd., London,
W.C.—Bituminous, Emulsion: J. Greenshields & Co., Ltd., Paisley.
—Boats: Sittingbourne Shipbuilding Co., Sittingbourne; Aldons
Successors, Ltd., Brightlingsea.—Boots: Dunlop Rubber Co., Ltd.,
Liverpool; R. Coggins & Sons, Ltd., Raunds; North British Rubber
Co., Ltd., Edinburgh; British Tyre & Rubber Co., Ltd., Burton-onTrent; Waverley Rubber Co., Ltd., Edinburgh.—Boring and Turning
Mill: G. Richards & Co., Ltd., Broadheath.—Bottles, Steel: Vickers
Armstrongs, Ltd., Elswick.—Braid: G. Hattersley & Sons, Ltd.,
Keighley; Dalton, Barton & Co., Ltd., Coventry.—Bronze, Phosphor:
C. Clifford & Son, Ltd., Birmingham.—Builders' Ironmongery:

Comyn Ching & Co. (London), Ltd., London, W.C.; Pryke & Palmer, Ltd., London, E.C.; J. Austin & Sons, Ltd., Manchester.— Bulbs: General Electric Co., Ltd., London, W., or Wembley.— Buttons: Firmin & Sons, Ltd., Birmingham.—Cable, Electric: Enfield Cable Works, Ltd., Brimsdown; St. Helens Cable & Rubber Co., Ltd., Slough; Ward & Goldstone, Ltd., Manchester; Johnson & Phillips, Ltd., London, S.E.—Canvas: Baxter Bros., Dundee; & Phillips, Ltd., London, S.E.—Uanvas. Based Ross, F. Webster & Sons, Ltd., Arbroath; Anderson & Chalmers, Arbroath.—Cartons, Leatherbound: Boxmakers (Pendleton), Ltd., Manchester.—Cases W.P.: Ross Bros. (London), Ltd., London, E.—Cloth, Drab: J. Watkinson & Sons, Ltd., Huddersfield.—Cloth, Leather: F. Reddaway & Co., Ltd., Manchester.—Coke Handling Plant: Birtley Co., Ltd., Birtley.—Compressors, Air: Alley & MacLellan, Ltd., Glasgow; Reavell & Co., Ltd., Ipswich.—Conduit: Monmore Green Rolling Mills Co. (1924), Ltd., Wolverhampton.—Copper Ingot: Brandeis Goldschmidt & Co., Ltd., London, E.C.—Covers, Waterbottle: L. Silbertson & Sons, London, E.; T. Briggs (London), Ltd., London, N.—Cranes: H. Morris, Ltd., Loughborough; J. Smith (Keighley), Ltd., Keighley; T. Smith & Sons (Rodley), Ltd., Leeds.—Decking for Bridges: Harland & Wolff, Ltd., Liverpool.—Dowlas: Ulster Weaving Co., Ltd., Belfast.—Drill: Fothergill & Harvey, Manchester.—Drilling Machines: J. Archdale & Co., Ltd., Birmingham; F. Town & Sons, Ltd., Halifax.—Drums, Cable: W. H. Birmingham; F. Town & Sons, Ltd., Halifax.—Drums, Cable: W. H. Beal, Ltd., Hull.—Dumpers: E. Boydell & Co., Ltd., Manchester.—Epidiascopes: Ross, Ltd., London, S.W.—Excavator: Newton, Chambers & Co., Ltd., Sheffield.—Extinguishers, Fire and Refills: Pyrene Co., Ltd., Brentford; Money's Patents, Ltd., London, E. Fans, Blowing: Keith Blackman, Ltd., London, E. C.—Felt Sheet: Bury Felt Manufacturing Co., Ltd., Bury.—Fireproof Doors: Mather & Platt, Ltd., Manchester.—Fish Frying Apparatus: Simplex Electric Co., Ltd., Oldbury.—Furnaces: British Furnaces Limited., Chesterfield. Connections: Ltd. Man. Chesterfield.—Generators: Lancs. Dynamo & Crypto, Ltd., Manchester.—Goldsize and Varnish: R. T. Hamer & Sons, Ltd., Mitcham —Grinding Machines: Churchill Machine Tool Co., Ltd., Broadheath; Snow & Co., Ltd., Sheffield.—Haversacks: Waring & Gillow (1932), Ltd., London, W.; E.H.P. (Hadleigh), Ltd., Hadleigh.—Jerseys, Pullover: S. D. Stretton & Sons, Ltd., Leicester; I. & R. Morley, Ltd., Heanor.—Khaki Drill Clothing: J. Compton Sons & Webb Ltd., London, E., and/or Swindon; G. Glanfield & Son, Ltd., London, E.; T. Briggs (London), Ltd., London, E.C.; J. Smith & Co. (Derby), Ltd., Derby; J. Hammond & Co. (1922), Ltd., Newcastle (Staffs.).— Knives, Clasp: J. Rodgers & Sons, Ltd., Sheffield.—Lamps: J. Lucas, Ltd., Birmingham.—Lathe Tools: E. Allen & Co., Ltd., Sheffield.—Lathes: A. Herbert, Ltd., Coventry; G. Swift & Sons, Ltd., Halifax; Holbrook Machine Tool Co., Ltd., London, E.; A. A. Jones & Shipman, Ltd., Leicester; H. W. Ward & Co., Ltd., Birmingham; Shipman, Ltd., Leicester; H. W. Ward & Co., Ltd., Birmingham; Dean, Smith & Grace, Ltd., Keighley; J. Lang & Sons, Ltd., Johnstone.—Linoleum: Dundee Floorcloth Linoleum Co., Dundee; North British Lino Co., Ltd., Dundee.—Lockers, Steel: Waddells (Stratford Steel Equipment). Ltd., London, E.—Locomotive: Hunslet Engine Co., Ltd., Leeds.—Machines, Shot Blasting: Tilghmans Patent Sand Blast Co., Ltd., Manchester.—Manhole Covers: Dover Engineering Works, Ltd., Dover.—Masts, Duralumin: Player, Mitchell & Breeden, Birmingham.—Matchets: S. & J. Kitchen, Sheffield.—Metal Rod: Vickers Armstrongs, Ltd., Newcastle-on-Tyne; Manganese Bronze & Brass Co., Ltd., Ipswich.—Milling Machines: Cincinatti Milling Machines, Ltd., Birmingham; J. Archdale & Co., Ltd., Birmingham; Craven Bros. (Manchester), Ltd., Stockport: A. Herbert, Ltd., Coventry: Kendall & Gent (1920), Ltd., Archdale & Co., Ltd., Birmingham; Craven Bros. (Manchester), Ltd., Stockport; A. Herbert, Ltd., Coventry; Kendall & Gent (1920), Ltd., Manchester.—Miniature Range: S. E. Opperman, Ltd., London, N.W.—Motor Cycles: Norton Motors, Ltd., Birmingham.—Motors, Electric: Lancashire Dynamo & Crypto, Ltd., Manchester and Glasgow.—Nickel, Copper, Alloy: H. Wiggins & Co., Ltd., Glasgow.—Ovens: Turley & Williams (1925), Ltd., Birmingham.—Packs: Barrow, Hepburn & Gale, Ltd., London, S.E.; Blackman Leather Goods Co., Ltd., London, S.E.—Paint: Bitulac, Ltd., E. Boldon.—Planing Machines: Butler Machine Conduction. Goods Co., Ltd., London, S.E.—Paint: Bitulac, Ltd., E. Boldon.—Planing Machines: Butler Machine Tool Co., Ltd., Halifax; London Bros., Ltd., Johnstone; Swift Summerskill, Ltd., Halifax.—Pots, Cooking: S. J. & E. Fellowes, Ltd., Wolverhampton.—Presse: Hydraulic Engineering Co., Ltd., Chester.—Pumps: Lennox Foundry Co., Ltd., London, S.E.; Harland Engineering Co., Ltd., Alloa; Beck & Co., Ltd., London, S.E.; J. Evans & Sons (Wolverhampton), Ltd., Wolverhampton.—Punching Gear: Birtley Co., Ltd., Birtley.—Rags, Cotton: S. D. Harrison & Sons, London, E.—Rails: Dorman Long & Co., Ltd., Middlesbrough; R. Hudson, Ltd., Leeds.—Reels, Cable: Hearl, Heaton & Sons, Ltd., Liversedge; Revo Electric Co., Ltd., Tipton.—Reservoirs, Compressed Air: Chesterfield Tube Co., Ltd., Chesterfield.—Road Rollers: Aveling-Barford, Ltd., Grantham.—Rope: Belfast Ropework Co., Ltd., Belfast.—Ropes, Towing, Steel: N. Hingley & Sons, Ltd., Netherton.—Rugs, Bonnet: Adam & Lane & Neeve, Ltd., London, E.—Screws: British Screw Co., Ltd., Leeds.—Serge: G. H. Hirst & Co., Ltd., Rugs, Bonnet: Adam & Lane & Neeve, Ltd., London, E.—Screws: British Screw Co., Ltd., Leeds.—Sarge: G. H. Hirst & Co., Ltd., Batley.—Shaping Machine: Butler Machine Tool Co., Ltd., Halifax. Sheets, Ground: G. MacLellan & Co., Ltd., Glasgow; Ioco Rubber & Waterproofing Co., Ltd., Glasgow.—Shirting, Angola: J. Smith (Milnrow), Ltd., Rochdale.—Slotting Machines: Butler Machine Tool Co., Ltd., Halifax.—Socks, Worsted: H. L. Driver, Ltd., Sileby; Tool Co., Ltd., Halifax.—Socks, Worsted: H. L. Driver, Ltd., Sileby; M. C. Foister, Clay & Ward, Ltd., Kegworth; A. Yates & Co., Sileby.—Stands, Lamp: Blunt & Wray, Ltd., London, N.W.—Steam Superheater: T. Sugden, Ltd., London, E.C.—Steel Cutters: A. Herbert, Ltd., Coventry.—Steel Joists: Lancashire Steel Corpn., Ltd., Manchester.—Steel Sashes: J. Thompsons (Beacon Windows), Ltd., Wolverhampton.—Steel Strip: British Rolling Mills, Ltd., Tipton; Bruntons (Musselburgh), Ltd., Musselburgh.—Steel, Various: Darlington Forge, Ltd., Darlington; Coghlan Steel & Iron Co., Ltd., Leeds; Industrial Steel, Ltd., Sheffield; Consett IronCo., Ltd., Consett; Jonas & Colver (Novo), Ltd., Sheffield; Darwins, Ltd., Sheffield; United Steel Co.'s. Ltd. (Steel, Peech and Tozer Branch). Rotherham: United Steel Co.; S. Ltd., Steel, Peech and Tozer Branch), Rotherham; Colvilles, Ltd., Motherwell; Steel Co. of Scotland, Ltd., Newton; Park Gate Iron & Steel Co., Ltd., Rotherham; T. Firth & J. Brown, Ltd., Sheffield; S. Durham Steel & Iron Co., Ltd., Middlesbrough; Lancashire Steel Corpn., Ltd., Irlam.—Sticks, Grook: Chadwick &

Larbert.—Substation Equipment: Crompton, Parkinson, Ltd., Chelmsford; British Thomson-Houston Co., Ltd., Rugby.—Surgical Dressings: T. J. Smith & Nephew, Ltd., Hull and Hollinwood; R. Bailey & Son, Ltd., Stockport; Vernon & Co., Ltd., Preston; G. Haynes & Co. (1932), Ltd., Stockport.—Switchboard: Erricsson Telephones, Ltd., Beeston.—Tables: Papworth Industries, Cambridge; Harland & Wolff, Ltd., London, E.—Tables, Barrack—Tops: bridge; Harland & Wolff, Ltd., London, E.—Tables, Barrack—Tops: Gramophone Co., Ltd., Hayes; Sharp Bros. & Knight, Ltd., Burton-on-Trent.—Tanks, Storage, etc.: A. F. Craig & Co., Ltd., Paisley; Whessoe Foundry & Engineering Co., Ltd., Darlington; M. & W. Grazebrook, Ltd., Dudley.—Tanks, Washing: M. & W. Grazebrook, Ltd., Dudley.—Tanks, Washing: M. & W. Grazebrook, Ltd., Dudley.—Targets, Frames: Aimers, McLean & Co., Ltd., Galashiels.—Tartan, Highland: D. Ballantyne Bros. & Co., Ltd., Galashiels.—Telephone Headgear: Telephone Manufacturing Co., Ltd., London, S.E.—Telescopes: Soho, Ltd., Leeds.—Transformers: English Electric Co., Ltd., Bradford.—Trestles: B. C. Barton & Son, Ltd., Birmingham.—Trucks: Superbuilt Products, Ltd., Harefield.—Tube Boring Machines: Craven Bros. (Manchester), Ltd., Stockport.—Twin Burners: Turley & Williams (1925). Ltd., Birmingham.— Tube Boring Machines: Craven Bros. (Manchester), Ltd., Stockport.

—Twin Burners: Turley & Williams (1925), Ltd., Birmingham.—

Tyres: Firestone Tyre & Rubber Co., Ltd., Brentford; Dunlop Rubber Co., Birmingham.—Valises: T. Briggs (London), Ltd., London, N.—Washers, Copper and Asbestos: Hall & Hall, Ltd., Hampton.—Water Softening Plant: Horsley Bridge & T. Piggott, Ltd., Tipton.—Web Equipment: Mills Equipment Co., Ltd., London, N.; M. Wright & Sons, Ltd., Loughborough; Barrow, Hepburn & Gale, Ltd., London, S.E.; Blackman Leather Goods Co., Ltd. London, W. W. Zinger, Country Server Co., Ltd., London, W. W. Zinger, Country Server Co., Ltd., London, W. W. Zinger, Country Server Co., Ltd., London, W. W. Zinger, Co., Ltd., London, W. Zinge Ltd., London, S.E.; County Screen Co., Ltd., London, N.W.—Zinc Oxide: Morris Ashby, Ltd., Dartford.—Building and Works Services:—Blackdown—Fire Station and Barracks: T. J. Lovell & Son, Marlow: Ballymena—Road making: McLaughlin & Harvey, & Son, Marlow: Ballymena—Road making: McLaughlin & Harvey, Ltd., Belfast. Branston—Floor surfacing: Rolls Products, Ltd., London, N.W. Catterick Camp—Office Blocks: F. Shepherd & Son, Ltd., York. Glasgow Military Hospital—Kitchen and Dining Block: L. Kirk, Ltd., Clydebank. Colchester Regimental Institute—Alterations and additions: H. Smith & Sons, Clacton. Bulford—Erection of Offices: Building & Public Works Const. Co., Ltd., Swindon. Woolwich, Royal Military Academy: Married Officers' Quarters: Old Forge Estates, Ltd., Sidcup. Hereford R.O.F.—Construction of Cubicles: A. M. Coles (Contr's.), Ltd., Plymuth. Hereford R.O.F.—Erection of Factory: Griggs & Son. Ltd. Hereford R.O.F.—Erection of Factory: Griggs & Son, Ltd., London, S.W. Blackdown—Offices, Workshops, etc.: C. F. Day, Ltd., London, N. Beverley—Alterations to Married Soldiers' Quarters: Markwell, Holmes & Hayter, Ltd., Hull. Chilwell— Buildings: F. Perks & Son, Ltd., Long Eaton. Catterick Camp—Serjeants' Messes and Regimental Institutes: F. Shepherd & Son, Ltd., York. Irvine—Erection of Buildings: W. Paton & Sons, Ltd., Ayr. Tidworth—Artificers' Work: W. E. Chivers & Sons, Ltd., Ayr. Tidworth—Artificers' Work: W. E. Univers & Cons., Devizes. Exeter—Improvements to dining accommodation: Woodman & Son, Exeter. Northern Command—Steelwork for Sheds man & Son, Exeter. Northern Command—Steelwork for Sheds: Wright, Anderson & Co., Ltd., Gateshead-on-Tyne. Corsham—Timber Buildings: Browne & Lilly, Ltd., Reading. Ashton-under-Lyne—Modernization work: J. Ridyard & Sons, Ltd., Ashton-under-Lyne. Corsham—Construction of a sewage system: Building & Public Works Const. Co., Ltd., Swindon. Woolwich—Structural alterations: Old Forge Estates, Ltd., Sidcup. Royal Arsenal, Woolwich—Construction of Building Block: Thomas & Edge, Ltd., London, S.E. Northern Command—Vehicle and Store Sheds: Sputlar & Co., Ltd., Stanninglay, Bulford, Provision of Soldiers. Ltd., London, S.E. Northern Command—Vehicle and Store Sheds: S. Butler & Co., Ltd., Stanningley. Bulford—Provision of Soldiers' Room and Shops: Building & Public Works Co., Ltd., Swindon. Netley—Steel Piling and Repairs to Sea Wall: J. Havard & Co., Ltd., Poole. Hilsea—Officers' Mess and Regt. Institute: A. H. Banfield, Wareham. Netley—Conversion of Married Officers' Quarters: H. C. Ross & Sons, Ltd., Southampton. Cardiff—Offices and Stores: Davies & Davies, Cardiff. Aldershot, Marlborough Lines—Sitting Room Accommodation: Crosby & Co., Ltd., Farnham. Chatham—Wood-framed hutments: Ashford Builders Co. Ltd. London W.C. Arborfold Cross—Wooden framed Builders Co., Ltd., London, W.C. Arborfield Cross—Wooden-framed hutments: J. B. Edwards & Co. (Whyteleafe), Ltd., London, W. Tidworth—Erection of vehicle sheds: Rice & Sons, Ltd., Brighton. Christchurch—Erection of Workshop: James Drewitt & Son, Bournemouth. Shrivenham—Erection of various buildings: John Knox (Bristol), Ltd., Bristol. Irvine—Additional quarters: Wm. Rhox (Bristol), Ltd., Bristol. Irvine—Additional quarters: Wm. Paton & Sons, Ltd., Ayr. Tidworth—Officers' Quarters: E. D. Winn & Co., Ltd., London, S.W. Aldershot, Badajos Barracks—Alteration to married soldiers' quarters: J. Chuter, Farnham. Aldershot, Supply Depot—Renewal of Insulation and Cold Storage Chambers: Cork Insulation Co., Ltd., London, E.C. Woolwich—Repairs to slated roofs: Williams, Smith & Evans, Ltd., London, Repairs to slated roofs: Williams, Smith & Evans, Ltd., London, S.E. Irvine—Demolition and construction of buildings: A. M. McDougall & Co., Ltd., Glasgow. Chilwell—Construction of roads, etc.: Walker & Son, Long Eaton. Northern Command—Sheds: T. W. Ward, Ltd., Sheffield. Sussex T.A. Camps—Temporary Camp Structures: F. R. Hipperson & Son, Ltd., London, E.C. Tidworth—Married Quarters: Building & Public Works Const. Co., Ltd., Blackpool. Holywood—Foundations and steelwork for sheds: R. J. McKinney, Ltd., Belfast. Catterick Camp—Erection of Sandhurst Block: G. Dougill & Sons, Ltd., Darlington. Newcastle-on-Tyne, Fenham Barracks—Erection of gymnasium: S. Buy, Newcastle-on Tyne. Aldershot, Maida Barracks—Sanitary annexes: Lee Bros. Fenham Barracks—Erection of gymnasium: S. Buy, Newcastle-on Tyne. Aldershot, Maida Barracks—Sanitary annexes: Lee Bros. (Aldershot), Ltd., Aldershot. Chilwell—Heavy Repair Workshops. Middleton & Co. (Blackpool), Ltd., Blackpool. Burrow Head Camp—Huts: Spiers, Ltd., Glasgow; Temporary Camp: F. R. Hipperson & Son, Ltd., London, E.C. Woodhouselee—Temporary Camp: Berwick Building Co., Berwick-on-Tweed. York, Infantry Barracks—Improvements to Serjeants' Mess, etc.: T. Feather & Co., Bradford. Lincoln—Term Contract: W. A. Major, Gainsborough. Colchester—Provision of Office: H. Smith & Sons, Clacton-on-Sea Colchester, Reed Hall: Installation of electric lighting: J. Holder & Co., Ltd., London, W. Canterbury—Periodical services: C. J. Else & Co., Ltd., Matlock. Aldershot, Tournai Barracks—Reconstruction of Sergeants' Mess, etc.: J. Chuter, Farnham; Re-

Shapcott, Ltd., Waltham Cross.—Stoves: Dobbie, Forbes & Co., Ltd.,

construction of cookhouse: Crosby & Co., Ltd., Farnham. Tidworth—Construction of Pellet Range: Building & Public Works Const. Co., Ltd., Swindon. Woolwich, Maidstone and Biggin Hill—Repairs to roads, paths and parades: W. F. Rees, Ltd., London, S.W. Trawsfynydd—Alterations to Officers' Quarters: W. Bagg, Portheaw!

June, 1938.

AIR MINISTRY. ACCUMULators: Joseph Lucas, Ltd., Birmingham; Chloride Electrical Storage Co., Ltd., Manchester; Batteries, Ltd., Redditch.

—Aero Engines, Accessories Equipment, Exhaust Manifolds Tests, Spares and Work on: Bristol Aeroplane Co., Ltd., Bristol.—Aero Engine Accessories, Repairs, Tests, and Work on: D. Napier & Son, Ltd. London, W. Aero Engine Live and Tools Passive Tests. Ltd., London, W.—Aero Engine Jigs and Tools, Repairs, Tests, Test Unit and Vacuum Pump Drives: Armstrong-Siddeley Motors, Ltd., Coventry.—Aero Engine Repairs and Tools: De Havilland Aircraft Co., Ltd., Hatfield.—Aero Engine Repairs, Tests and Tools: Rolls-Royce, Ltd., Derby.—Aircraft: De Havilland Aircraft Co., Ltd., Hatfield.—Aircraft, Auxiliary Fuel Tanks, Floats, Gear Modifications, Sparce and Tools: Foirey Aviation Co. Ltd. Haves —Aircraft Parks field.—Aircraft, Auxiliary Fuel Tanks, Floats, Gear Modifications, Spares and Tests: Fairey Aviation Co., Ltd., Hayes.—Aircraft, Parts, Spares and Work on: Bristol Aeroplane Co., Ltd., Bristol.—Aircraft, Repairs and Spares: Sir W. G. Armstrong Whitworth Aircraft, Ltd., Coventry; Airspeed (1934), Ltd., Portsmouth.—Aircraft Spares, Jigs and Tools: Handley-Page, Ltd., London, N.W.—Aircraft and Spares: Westland Aircraft, Ltd., Yeovil; Hawker Aircraft, Ltd., Kingston-on-Thames; Gloster Aircraft Co., Ltd., Hucclecote.—Aircraft Accessories and Spares: A. V. Roe & Co., Ltd., Manchester; Short, Bros (Rochester, & Bedford), Ltd., Rochester,—Aircraft Short Bros. (Rochester & Bedford), Ltd., Rochester.—Aircraft Accessories, Operational Equipment and Tests: Saunders-Roe, Ltd., East Cowes.—Aircraft Equipment and Spares: Boulton Paul Aircraft, Ltd., Wolverhampton.—Aircraft General Spares (Nuts): Phoenix Telephone and Electric Co., Ltd., London, N.W.—Aircraft Modifications, Spares and Tests: Blackburn Aircraft, Ltd., Brough; Vickers Aviation, Ltd., Weybridge.—Aircraft Spares: Percival Aircraft, Ltd., Luton; A. V. Roe & Co., Ltd., Manchester.—Aircraft Spares and Tests: Supermarine Aviation Works (Vickers), Ltd., Spares and Tests: Supermarine Aviation Works (Vickers), Ltd., Southampton.—Aircraft Trainers, Aircraft Spares, Modifications and Tests: Phillips & Powis Aircraft, Ltd., Reading.—Airscrews: Rotol Airscrews, Ltd., Gloucester.—Airscrews and Constant Speed Units: Rolls-Royce, Ltd., Derby.—Altimeters: Short & Mason, Ltd., London, E.—Angles, Steel: District Iron & Steel Co., Ltd., Smethwick.—Apparatus, Automatic Printing: C. Graber, Tunbridge Wells.—Attachments, Bench Securing: Jos. Bradbury & Sons, Braintree; Bags, Cotton: J. & W. Tudge, Ltd., London, S.E.; A. & S. Henry & Co., Ltd., Dundee.—Barometers, Kew Pattern: Negretti & Zambra. London, E.C.—Batteries: Batteries Ltd., Redditch.— Zambra, London, E.C.—Batteries: Batteries, Ltd., Redditch.—Bellows, Inflating: R.F.D. Co., Ltd., Guildford.—Belting for Cradles, Hydrogen Cylinder: J. Dawson & Sons, Ltd., Lincoln.—Bolts: Dangerfield & Co., Ltd., Darlaston.—Boots, Ankle: Adams Bros. Dangerfield & Co., Ltd., Darlaston.—Boots, Ankle: Adams Bros. (Raunds), Ltd., Raunds, Wellingborough; Horrell & Son, Raunds, Wellingborough; Owen Smith, Ltd., Raunds, Wellingborough; Tebbutt & Hall Bros., Ltd., Raunds, Wellingborough; R. Coggins & Sons, Raunds, Wellingborough; Boots, Flying Knee: G. T. Hawkins, Ltd., Northampton; Manfield & Son, Ltd., Northampton.—Boxes: Boulton & Paul, Ltd., Norwich; E. W. King & Son, Newport, Mon.; Watkins, Sporne & Co., London, E.—Buildings and Works Services: Doncaster, Yorks.—Building Work and External Services: Frank, Haslam, Ltd., Doncaster. Cranfield, Beds.—Drainage: Bradshaw Bros. (Contractors), Ltd., Leicester. Various Stations—Bulk Petrol Installations: Beck & Co., Ltd., London, S.E. Thetford, Norfolk—Building Work: M. & F. O. Foster & Co., Ltd., Lithing Chatter & Co., Ltd., Drainage: Midland Hitchin. Various Stations—Grass Cutting and Drying: Midland Grass Drying Co., Ltd., Northampton. Penrhos, Mon.—Building Work: Moore & Son, Sale, Cheshire. Middle Wallop, Hants.—Landing Ground: Raynor Bros., Hucknall. Leconfield, Yorks.— Drainage of Landing Ground: Bradshaw Bros. (Contractors), Ltd. Leicester. Feltwell, Suffolk, Marham, Norfolk—Building Work for Leicester. Feltwell, Suffolk, Marham, Norfolk—Building Work for Bulk Petrol Storage Installations: F. R. Hipperson & Son, Ltd., London, E.C. Bawdsey, Suffolk—Various Buildings and External Services: Kerridge (Cambridge), Ltd., Cambridge. Catfoss, Yorks.—Married Quarters and External Services: A. J. Darneley & Son, Ltd., Hull. Felixstowe, Suffolk—Bulk Petrol Storage Installations: Simmons & Hawker, Ltd., London, S.W. Brafferton, Yorks.—Building Work: Markwell, Holmes & Hayter, Ltd., Hull. Southburn, Yorks.—Building Work: Markwell, Holmes & Hayter, Ltd., Hull. Yeadon, Yorks.—District Heating and Hot Water Supply: Selbourne Domestic Engineering Co., Newcastle-on-Tyne. Waddington, Lincs., Scampton, Lincs.—Artificers' Works: Rudd & Son, Ltd., Grantham. Stradishall, Suffolk—Building Work for Bulk Petrol Storage Installation: Arthur J. Arnold, Westcliff-on-Sea. Kemble, Glos.—District Heating: G. N. Haden & Sons, Ltd., London, W.C. Cranfield, Beds.—Building Work: John Laing & Son, Ltd., London, Cranfield, Beds.—Building Work: John Laing & Son, Ltd., London N.W. Catterick, Yorks.—Building Work: F. Perks & Son, Ltd. Long Eaton. Woodsford, Dorset—Building Work: G. J. Furneaux Christchurch. Minchinhampton, Glos.—District Heating: Fretwel Heating Co., Ltd., London, E. Thorney Island, Hants., Ford, Sussex—Artificers' Works: West Sussex General Builders, Chichester. Chigwell, Essex, Hook, Surrey, Kidbrooke, Kent, Stanmore, Middlesex—Water Tanks and Towers: Braithwaite & Co. (Engineers), Ltd., London, S.W. West Raynham, Norfolk—District Heating: J. Jeffreys & Co., Ltd., London, S.E. Wattisham, Suffolk —District Heating: Brightside Foundry & Engineering Co., Ltd., Birmingham. Weston-super-Mare, Som.—Clothing of Workshops: Birmingham. Weston-super-Mare, Som.—Clothing of Workshops: J. Gerrard & Sons, Ltd., Manchester. Upavon, Wilts.—Artificers' Works: C. E. Lambourn, Dry Sandford, Berks. West Freugh, Wigtownshire—Building Work: Speirs, Ltd., Glasgow. Denghie Flats, Essex—Building Work: James Whiffin & Sons, Ltd., Epping. Carlisle, Cumberland—District Heating: G. N. Haden & Sons, Ltd., London, W.C.—Buoys, Gas Conical: Towler & Son, Ltd., London, E.—Cable and Boxes: Siemens Bros. & Co., Ltd., London, S.E.—Gable, Electric: St. Helens Cable & Rubber Co., Slough.—Cameras: W. Ninten, Ltd., London, N.W.—Cameras and Accessories: Thornton-Pickard Mfg. Co., Ltd., Altrincham; Williamson Mfg. Co., Ltd.,

London, N.W.—Cameras, Assembly of: Williamson Mfg. Co., Ltd., London, N.W.—Cartridges, Signal, Filling of: Wilders Fireworks Co., Ltd. Birmingham; C. T. Brock & Cos. "Crystal Palace" Fireworks, Ltd., Hemel Hempstead.—Cases, Packing: Middlesbrough Estate, Ltd. (Owners of), Middlesbrough; Nottingham Mills Co., Ltd., Nottingham; Automobile & General Packing Co., Ltd., London, S.W.—Cases, Storage: Gramophone Co., Ltd., Hayes.—Catapult, Slider Type, Foundation Fittings for: Ransomes & Rapier, Ltd., Ipswich.—Cloth, Blue-Grey: Jas. Watkinson & Sons, Ltd., Holmfirth; Jos. Hoyle & Son, Ltd., Huddersfield; John Hainsworth & Sons, Farsley; A. W. Hainsworth & Sons, Leeds; Geo. H. Hirst & Co Ltd., Batley.—Collars for Flying Suits: Threglan, Ltd., London, S.E.—Controls, Electrical: Ferranti, Ltd., Oldham; Plessey Co., Ltd., Ilford.—Covers and Tubes: Firestone Tyre & Rubber Co., Ltd., Brentford.—Crates: R. & J. Park, Ltd., London, E.C.—Crusher, Primary: Robt. Broadbent & Sons, Ltd., Stalybridge.—Crystals, Soda: Hope Chemical Works, London, E.—Cutters, Milling: English Steel Corporation, Ltd., London, E.—Cutters, Milling: English Steel Corporation, Ltd., London, E.—Cutters, Milling: English Steel Corporation, Ltd., London, S.W.; Geo. Walker & Sons (B'ham), Ltd., Birmingham.—Cylinders, C.O.,: Walter Kidde Co., Ltd., Northolt.—Cylinders, Oxygen: Chesterfield Tube Co., Ltd., Chesterfield.—D/F. Equipment Plessey Co., Ltd., Hford.—Doors and Windows: Crittall Manufacturing Co., Ltd., Braintree.—Drives, Flexible for Cameras: Flexible Shaft Mfg. Co., Ltd., London, N.—Engines, Power: British Power Boat Co., Southampton.—Equipment, Greasing and Oiling: John B. Pilling, Beckenham.—Equipment, Mechanical for Seaplane Tank: Andrew Barclay, Sons & Co., Ltd., Kilmarnock.—Equipment V.H.F. Blind Landing: Marconis W/T Co., Ltd., London, W.C.—Extinguishers, Fire, Refilling and Renovating: National Fire Protection Co., Ltd., Salford.—Fabric Cotton, Proofing of: J. Mandleberg & Co., Ltd., Salford.—Fabric Cotton, Proofing of: J. Mandleberg & Co., Lt Edward Webb & Sons, Ltd., Stourbridge.—Film, Sound, Copies:
Brent Laboratories, Ltd., London, N.W.—Floats, Flame: British
Pressed Panels, Ltd., Coventry.—Grass Seed: Little & Ballantyne,
Ltd., Carlisle; McMaster & Frankish, Ltd., London, E.C.—Grates,
Back to Back: J.S. & F. Folkard, Ltd., Edgware.—Harness, Safety:
Mills Equipment Co., Ltd., London, S.W.—Harness, Screening and
Spares: Marconi's W/T Co., Ltd., London, W.C.; British ThomsonHouston Co., Ltd., Coventry; The Breeze Corporation of Great
Britain, Ltd., Ilford.—Indicators, Rate of Climb: Korect Depth
Gauge Co., Ltd., London, S.W.—Indicators, Test: Capstan Gauge
Co., Brighton.—Jacks, 8-ton: Tangyes, Ltd., Birmingham.—Kiosk,
Sub-Stations: English Electric Co., Ltd., London, W.C.; General
Electric Co., Ltd., London, W.C.; Siemens Electric Lamps, Filament: Edison Swan Electric Co., Ltd., London, W.C.; General
Electric Co., Ltd., London, W.C.; Siemens Electric Lamps & Supplies
Ltd., London, E.C.; Ensign, Ltd., Preston; British ThomsonHouston Co., Ltd., London, W.C.—Lamps, Landing: Arrow Aircraft,
Ltd., Yeadon.—Lathes, Motor Driven: Wm. Findlay & Sons, Ltd.,
Newcastle-on-Tyne.—Lorenz Landing System: Standard Telephones
& Cables, Ltd., London, W.C.—M/T Bodies and Cabs: Park Royal
Coachworks, Ltd., London, W.C.—M/T Bodies and Cabs: Park Royal
Coachworks, Ltd., London, W.M.—M/T Body and Broadcasting
Equipment: British Films, Ltd., London, S.W.—M/T Chassis:
Rootes, Ltd., London, W.—M/T Components, Overhaul of: Morris
Commercial Cars, Ltd., Birmingham.—M/T Spares: Crossley Motors,
Ltd., Manchester.—M/T Vehicles: Ford Motor Co., Ltd., Dagenham.
—Machines, Grinding: A. A. Jones & Shipman, Ltd., Leicester;
F. E. Rowland & Co., Ltd., Reddish.—Masks, Oxygen: Siebe,
Gorman & Co., Ltd., London, S.E.—Panels, Control: Lissen, Ltd.,
London, N.; Johnson & Phillips, Ltd., London, S.E.—Parachutes io
Flares: Dunlop Rubber Co., Ltd., Manchester:—Parachutes and Repairs:
Irving Air Chute of Gt. Britain, Ltd., Letchworth.—Parachutes for
Flares: Dunlop Rubber Co., Ltd., Birmin Wm. Canning & Co., Ltd., Birmingham.—Plant, Painting: Bristol Pneumatic Tools, Ltd., Bristol.—Plant, Sewage Ejector: Hughes & Lancaster, Ltd., Wrexham.—Plates, Steel: Guest, Keen & Baldwins Iron & Steel Co., Ltd., London, W.C.—Plugs and Sockets: Metal Components, Ltd., Brighton.—Pumps, Petrol: Drysdale & Co., Ltd., Glasgow; Lee, Howl & Co., Ltd., Tipton.—Racks, Components for: G. A. Harvey & Co. (London), Ltd., London, S.E.—Rags, Gotton: Edwin Butterworth & Co., Ltd., Manchester.—Regulators, Automatic: Ferranti, Ltd., Oldham.—Regulators, Turn Voltage: Plessey Co., Ltd., Ilford; Oliver Pell Control, Ltd., London, S.E.—Remover, Co., Ltd., Ilford; Oliver Pell Control, Ltd., London, S.E.—Remover, Paint: International Paint & Composition Co., London, S.W.—Rollers, Diesel Engine, Ballasted: Thos. Green & Sons, London, S.W.—Scythes, Auto: J. Allen & Sons (Oxford), Ltd., Oxford.—Seats, Drivers, Adjustable: A. W. Chapman, Ltd., London, S.W.—Serge, Blue-Grey: J. W. Whitworth, Ltd., Luddenden Foot; Peter Womersley & Sons, Pudsey; Reuben Gaunt & Sons, Ltd., Farsley; Fox Bros. & Co., Ltd., Wellington; Jas. Watkinson & Sons, Ltd., Holmfirth; Henry Booth & Sons, Ltd., Gildersome; Jos. Hoyle & Son, Ltd., Huddersfield.—Serge, Lightweight: Reuben Gaunt & Sons, Ltd., Farsley; Jos. W. Whitworth, Ltd., Luddenden Foot; Henry Booth & Sons, Ltd., Gildersome; Jas. Watkinson & Sons, Ltd., Holmfirth; Fox Bros. & Co., Ltd., Wellington; Peter Womersley & Sons, Pudsey.—Sets, Alternator, Engine Driven: Blackstone & Co., Ltd., Stamford.—Sets, Generating: Ruston & Hornsby, Ltd., Lincoln.—Sheets, Steel, Mild: Wm. Jessop & Sons, Sheffield.—Shirting, Cotton: John C. Howarth, Ltd., Failsworth; S. & G. Prestwick, Ltd., Manchester; Boardman & Baron, Ltd., Great Harwood; H. Sharples & Co., Ltd., Radcliffe; The Receiver & Manager, J. Bentley & Sons (Radcliffe), Ltd., Manchester.— Great Harwood; H. Sharples & Co., Ltd., Radchife; The Receiver & Manager, J. Bentley & Sons (Radcliffe), Ltd., Manchester.—
Spares for Auxiliary Power Units: A.B.C. Motors, Ltd., Walton-on-Thames.—Spares, Electrical: J. Lucas, Ltd., Birmingham.—Steelwork, Structural: Brownlie & Murray, Ltd., London, E.C.—
Stockings, Khaki: Hall & Son, Leicester.—Stocks, Drill, Hand: J. A. Chapman, Ltd., Sheffield.—Stoles for Waiscoats, Life Saving: Geo. McLellan & Co., Ltd., Glasgow.—Suits, Combination, Tropical:

J. Compton, Sons & Webb, Ltd., London, E.—Suits, Flying: A. Whyman, Ltd., Leeds; D. Moseley & Sons, Ltd., Manchester; G. Glanfield & Son, Ltd., London, E.; Robinson & Ensum, London, E.; Dunlop Rubber Co., Ltd., London, N.—Suits, Pylama: H. Bannerman & Sons, Ltd., Manchester.—Suppressors, Radio Interference: Johnson & Phillips, Ltd., London, S.E.; Plessey Co., Ltd., Ilford.—Switches, Charge Regulating: Telephone Manufacturing Co., Ltd., London, S.E.; Lissen, Ltd., London, N.—Tanks, Oil Heating: T. Morley & Co., Birmingham.—Tanks, Storage: South Durham Steel & Iron Co., Ltd., Stockton-on-Tees; Braithwaite & Co. (Engrs.), Ltd., Newport, Mon.—Thermometers, Air Temperature: Cambridge Instrument Co., Ltd., London, S.W.—Thermometers, Cambridge Instrument Co., Ltd., London, S.W.—Thermometers, W. and D. Bulb Recording: Negretti & Zambra, London, E.C.—Ties, Black Silk: Tom, Steer & Toms, Ltd., London, E.C.—Tractors: Ford Motor Co., Ltd., Dagenham; T. Grimble & Sons, Ltd., Staines.—Tractors, Diesel: J. Fowler & Co., Ltd., Leeds.—Trailers: Taskers of Andover, Ltd., Andover.—Trichlorethylene: Imperial Chemical Industries, Ltd., London, S.W.—Trucks: Robt. Hudson, Ltd., Leeds.—Tubing, Steel: Phoenix Steel Tube Co., Ltd., West Bromwich.—Tyres and Tubes: Pirelli, Ltd., Burton-on-Trent; Firestone Tyre & Rubber Co., Ltd., Brentford; Goodyear Tyre & Rubber Co., Ltd., Wolverhampton; Dunlop Rubber Co., Ltd., Birmingham; India Tyre & Rubber Co., Ltd., Inchinnan.—Units, Fusing: Automatic Telephone & Electric Co., Ltd., London, W.C.—Vices: C. & J. Hampton, Ltd., Sheffield.—W/T Equipment: Automatic Coil Winder Electrical Equipment Co., Ltd., London, S.W.—W/T Mains, Broadcasting: British Films, Ltd., London, S.W.—W/T Mains, Broadcasting Experimental Station: Radio Transmission Equipment, Ltd., London, S.W.—W/T Meters, Detonation: Mullard Radio Valve Co., Ltd., London, S.W.—W/T Moles, Aerial: Gramophone Co., Ltd., London, S.W.—W/T Winches, Aerial: Gramophone Co., Ltd., London, W.—W/T Spares: J.V.W. Corporation of Canada, Ltd., London S.W.—W/T Winches, Aerial: Gramophone Co., Ltd., Hayes.— Waders, Seaplane: Dunlop Rubber Co., Ltd., London, N.—Waist-coats, Life-Saving: A. Whyman, Ltd., Leeds.—Wheels, Aero Tyres and Bushes: Dunlop Rubber Co., Ltd., Birmingham.—Wood, Wool: J. G. Abbott, London, N.W.

Apparatus, Telegraphic: Creed & Co., Ltd., Croydon.—Apparatus, Telephonic: Automatic Telephone & Electric Co., Ltd., Liverpool; Ericsson Telephones, Ltd., Beeston, Notts.; Ferranti, Ltd., Man-Ericsson Telephones, Ltd., Beeston, Notts.; Ferranti, Ltd., Manchester; General Electric Co., Ltd., Coventry; W. Bryan Savage, Ltd., London, N.W.; Siemens Bros. & Co., Ltd., London, S.E.; Standard Telephones & Cables, Ltd., London, N.; Telephone Manufacturing Co., Ltd., London, S.E.—Apparatus, Telephone, Parts: Rotherham & Sons, Ltd., Coventry.—Apparatus, Testing and Protective: Automatic Telephone & Electric Co., Ltd., Liverpool; Chamberlain & Hookham, Ltd., Birmingham; Standard Fuse Co., Ponders End; Westinghouse Brake & Signal Co., Ltd., Chippenham.—Apparatus, Wireless: Standard Telephones & Cables, Ltd., London, E.—Battery Stores: Accumulators of Woking (1928) Ltd., Woking; Ever-Ready Co. (Ct. Britain). Ltd., London, E.: Trungstone Accumentations of Moking (1928) Ltd., Woking; Ever-Ready Co. (Gt. Britain), Ltd., London, E.; Tungstone Accumulator Co., Ltd., Market Harborough.—Bolts: Thos. Wm. Lench mulator Co., Ltd., Market Harborough.—Bolts: Thos. Wm. Lench, Ltd., Birmingham.—Braces, Arm: David Willetts, Ltd., Cradley Heath.—Cable: Connollys (Blackley), Ltd., Manchester; General Electric Co., Ltd., Southampton; Hackbridge Cable Co., Ltd., Hackbridge, Surrey; Pirelli-General Cable Works, Ltd., Southampton; Siemens Bros. & Co., Ltd., London, S.E.; Standard Telephones & Cables, Ltd., London, E.; United Telephone Cables, Ltd., Dagenham and Prescot.—Cartage of Miscellaneous Stores:
Ltd., Dagenham and Prescot.—Cartage of Miscellaneous Stores:
Huxham & Co., Plymouth.—Casing and Cover: Calders, Ltd.,
London, S.E.—Casks: I. J. Bayley, Wednesbury; H. Bennett
(Coopers), Ltd., London, S.E.—Castings, Iron: Carron Company,
Falkirk; Dudley & Dowell, Ltd., Cradley Heath.—Chains, NonSkid: R. Cadisch & Sons, London, W.C.—Cleaners, Vaccuum: British, Vacuum Cleaner & Engineering Co., Ltd., London, S.W.; Electrolux Ltd., Luton.—**Clips, Earth:** E. Showell & Sons, Ltd., Birmingham.— Clocks: F. W. Elliott, Ltd., Croydon; Stockall Marples & Co., Ltd. London, E.C.—Cords, Telephone: Reliance Electrical Wire Co., Ltd. London, E.C.—Cords, Telephone: Reliance Electrical Wire Co., Ltd., London, E.; Siemens Bros. & Co., Ltd., London, S.E.; Standard Telephones & Cables, Ltd., London, E.—Ducts: Jas. Oakes & Co. (Riddings Collieries), Ltd., Jacksdale; Stoneware (1928), Ltd., Tamworth; Thornton Fireclays, Ltd., Bradford.—Handcarts, Trucks, etc.: East & Son, Ltd., Berkhamsted; Thos. Holyoak & Sons, Ltd., Leicester.—Head-dresses: L. Silberston & Sons, London, E.—Heaters, Electric: Barlow Whitney, Ltd., London, N.W.—Insulators: Bullers, Ltd., Tipton.—Jelly, Petroleum: Dussek Bros. & Co., Ltd., Crayford, Kent.—Lamps, Electric: Joseph Lucas, Ltd., Birmingham.—Lamps, Hand, Acetylene: Premier Lamp & Engineering Co., Ltd., Leeds.—Metal Date Stamps: C.V.A. Jigs, Moulds & Tools, Ltd., Hove, Sussex.—Motors, Electric: Normand Electrical Coy., Ltd., London, S.W.—Plant, Ventilating: Thermotank, Ltd., Glasgow.—Rectifiers: Edison Swan Electric Co., Ltd., Rugby.—Rods, Stay: London, S.W.—Plant, Ventilating: Thermotank, Ltd., Glasgow.—Rectifiers: Edison Swan Electric Co., Ltd., Rugby.—Rods, Stay: Bullers, Ltd., Tipton.—Scales: Geo. Salter & Co., Ltd., West Bromwich.—Silica Gel: Kestner Evaporator & Engineering Co., Ltd., London, S.W.—Solder: Locke, Lancaster, and W. W. & R. Johnson & Sons, Ltd., London, E.—Spikes, Earth: Bullers, Ltd., Tipton.—Spreaders: Accles & Pollock, Ltd., Birmingham.—Tubes, etc.: Yorkshire Copper Works, Ltd., Leeds.—Twine: British Ropes, Ltd., London, S.E.; Wrights' Ropes, Ltd., Birmingham.—Voltmeters: Everett, Edgcumbe & Co., Ltd., London, N.W.—Wallets, Tool: Barrow, Hepburn & Gale, Ltd., London, S.E.—Wire, Switchboard: British Insulated Cables, Ltd., Warrington.

Barrow, Hepburn & Gale, Ltd., London, S.E.—Wire, Switchboard: British Insulated Cables, Ltd., Warrington.

Batteries: Bedford T.E.: D.P. Battery Co., Ltd., Bakewell.—
Cabling, etc.: Bangor-Holyhead: United Telephone Cables, Ltd., London, W.C. Sub-Contractor for Bangor-Holyhead: Salford Electrical Storage Co., Salford for Loading Coils.; Plymouth-Modbury-Start Point; Peterborough-Stamford: United Telephone Cables, Ltd., London, W.C. Sub-Contractor for Plymouth-Start Point and Peterborough-Stamford: Automatic Telephone & Electric Co., Ltd., London, W.C. for Loading Coils; Farnham-

Hindhead-Bordon; Wolverhampton-Shrewsbury; Aberystwyth-Pencader: United Telephone Cables, Ltd., London, W.C. Sub-Contractor for Farnham-Bordon, Wolverhampton-Shrewsbury, Aberystwyth-Pencader: Standard Telephones & Cables, Ltd., London, E. for Loading Coils; King's Lynn-Newmarket: Standard Telephones and Cables, Ltd., London, E.—Conduit Laying, etc.: Stanstead Abbotts and Stanstead Abbotts-Roydon: G. J. Anderson, London, E.—Phocos (Clam): Reproc Charlin & Co. Ltd. Cordin London, E.; Rhoose (Glam).: Barnes Chaplin & Co., Ltd., Cardiff; Tumble (Carmarthen): Bennett Bros. (Contractors), Ltd., Swansea; Denmark Hill, Bromley Road, etc.: J. E. Billings & Co., Ltd., Croydon, Surrey; Sunderland and Horden: G. H. Bramwell, Ltd., Tumble (Carmarthen): Bennett Bros. (Contractors), Ltd., Swansea; Denmark Hill, Bromley Road, etc.: J. E. Billings & Co., Ltd., Croydon, Surrey; Sunderland and Horden: G. H. Bramwell, Ltd., Newcastle-on-Tyne; London-Derby (Eastern District) (Sections I, II): C.D.L. Construction Co., Ltd., Egham, Surrey; Stornoway Radio Link: Christie & Middleton, Ltd., Banchory; London-Derby (Eastern District) (Secs. III, IV), London-Derby (N. Mid.) (Section VI): J. Cochrane & Sons, Ltd., London, S.W.; Waringstown (Co. Down), Ormeau (Belfast): J. E. Cull, Belfast; St. Just (Cornwall): A. H. Dingle, Redruth; Brighton-Eastbourne (Sections I, II, III, IV): J. L. Eve, Construction Co., Ltd., London, S.W.; Leicester-Rugby (Section IV), Bedford (Castle Road Area): H. Farrow, Ltd., London, N.W.; Ashford-Tenterden, Horsham-Cowfold, Dartford-Southfleet-West Kingsdown (Section I): W. & J. Glossop, Ltd., London, W.; North Cave, Stockton Heath (Warrington), Burnley-Colne-Skipton, Mobberley (Cheshire), Chester-Crewe (Sections I, II), Ringway (Cheshire), Boston-Skegness (Sections I, III), Newbiggin and Warkworth, Bury St. Edmunds-Haverhill (Sections II, III), W. P. & P. G. Hayes, Ltd., Warrington; Sketty (Glamorgan), Leicester-Rugby (Section I): Hodge Brothers (Contractors), Ltd., Northfield; Porlock (Somerset): Kings Asphalt, Ltd., Exeter; Fittleworth and Littlehampton (Sussex), Biggin Hill (South) Westerham, Langton: Lavender McMillan, Ltd., Worcester Park, Surrey; Garston (Liverpool): Longson & Darnley, Ltd., Stockport; Holme Hale and Ashwicken (Norfolk), Pakenham (Suffolk), Aylsham-Reepham (Norfolk), Southrepps (Norfolk): May, Gurney & Co., Ltd., Worrington; Slaithwaite, Marsden and Milnsbridge, Sandal: L. Mortimer, Hebden Bridge; Bradford Auto. Exchange Transfer; E. W. Moulson, Bradford; Glasgow (Cadogan Street): R. & C. Murray, Glasgow; London-Derby (N. Midland District), (Sections VIII, IX): Moore & Rowley, Northfield; Orford-Abingdon-Cumnor: H. J. Newport, Ltd., Towcester; Derby-Manchester (N. Midland District) (Section II), Burny St. Cooling Marshes Radio Receiving Station, Kent: Ruston & Hornsby: Lincoln.—Electric Lighting and Power Services: King's Lynn new P.O. and T.E.: Mann Egerton & Co., Ltd., Norwich.—Lifts: Peterborough T.E.: Evans Lifts, Ltd., Leicester.—Telephone Exchange Equipment: Eltham (London) (Automatic Extension No. 2), Southsea (Hants) (Automatic Extension No. 1), Kingston (London) (Automatic Extension No. 1), Wrexham (Denbighshire) (Automatic Extension No. 2), Wigan (Lancs.) (Automatic Extension No. Basford (Notts) (Automatic Extension No. 4), Laisterdyke, Eastham Bastord (Notts) (Automatic Extension No. 4), Laisterdyke, Eastham (Cheshire), Great Crosby (Lancs.), Hayling Island (Hants) (Automatic Extension No. 3), Allerton (Lancs.), Newport (Monmouth) (Automatic Extension No. 3), Rusholme (Manchester) (Automatic Extension No. 1), Wilpshire (Lancs.) (Automatic Extension No. 2), York (Automatic Extension No. 2), York (Automatic Extension No. 2), York (Automatic Extension No. 7), Southport (Lancs.) (Extension No. 3), (rearrangement of Power Plant), Oban (Power Plant): Automatic Telephone & Electric Co., Ltd., London, W.C.; Barnstaple (Extension No. 1), Culter (Aberdeen), Thorton (Lancs.) Unit, Derwent (London) Automatic Extension No. 2), Market Harborough (Extension No. 1), Chirk (Denbigh) Unit, Dingwall Unit, Ladbroke (London) (Automatic Chirk (Dendigh) Unit, Dingwall Unit, Lathforce (London) (Automatic Extension No. 1), Headley Down (Hants.) Unit, Balham (London), Bramley (Surrey) Unit, Kingskerswell (Torquay) Unit, Larkswood (London) (Automatic Extension No. 2), Stamford Hill (London) (Automatic Extension No. 2), Crewe (Cheshire) (Automatic Extension (Automatic Extension No. 2), Crewe (Cheshire) (Automatic Extension No. 2), Douglas (Glasgow) (Power Plant): Ericsson Telephone Works, Ltd., London, W.C.; Banbury (Automatic Extension No. 3), Harrow (Middlesex), Malden (London) (Automatic Extension No. 1), Denham (Bucks.), Fakenham (Norfolk), Chippenham (Extension No. 3), Heaton Moor (Cheshire) (Manchester), (Automatic Extension No. 3), Penn (Wolverhampton) (Extension No. 2), Bermondsey (London) (Extension No. 2), Southend-on-Sea (Extension No. 5), Hounslow (London) (Automatic Extension No. 3), Cheetham Hill (Manchester) (Power Plant): Standard Telephones & Cables, Ltd., London, N. Sub-Contractors for Cheetham Hill: Chloride Electrical Storage Co., Manchester for Batteries: Electric Construction Co. Storage Co., Manchester for Batteries; Electric Construction Co., Ltd., London, W.C. for Rectifiers; W. Jones & Co., London, S.E. for Ringing Machine. Tile Hill (Warwick) (Automatic Extension No. 1), Foleshill (Coventry) (Automatic Extension No. 3), Midland Tandem (Birmingham) (Extension No. 4), Frome (Somerset), Prospect (London) (Automatic Extension No. 2), Undercliffe, Frome (Somerset) (London) (Automatic Extension No. 2), Undercliffe, Frome (Somerset) (Power Plant): General Electric Co., Ltd., Coventry. Sub-Contractors for Frome: D.P. Battery Co., Bakewell for Batteries; Electric Construction Co., London, W.C. for Rectifiers; W. Jones & Co., London, S.E. for Ringing Machine. Warstock (Birmingham) (Automatic Extension No. 1), Hereford (Automatic Extension No. 5), Woolston (Southampton) (Automatic Extension No. 1), Rye (Sussex) Unit, Sheffield (Extension No. 7), Western (London) (Automatic Extension No. 5), Feltham (London) (Automatic Extension No. 2), Middleton

(Manchester) (Automatic Extension No. 1), West End (Southampton) (Automatic Extension No. 1), West (Aberdeen) (Power Plant), North (Aberdeen) (Power Plant), Kinross-Milnathort (Power Plant), Rickmansworth (Watford) (Power Plant): Siemens Bros & Co., Ltd., London, S.E. Sub-Contractors for Rickmansworth: Hart Accumulator Co., Ltd., London, E. for Batteries; Electric Construction Co., Ltd., London, W.C. for Rectifiers; W. Jones & Co., London, Co., Ltd., London, W.C. for Rectifiers; W. Jones & Co., London, S.E. for Ringing machines. Kimberley (Notts.) Unit (Power Plant), Pett (Sussex) Unit (Power Plant), Stony Stratford (Bucks) Unit (Power Plant), Bentley (Hants.) Unit (Power Plant) Siemens Bros. & Co., Ltd., London, S.E. Sub-Contractors for Kimberley, Pett, Stony Stratford and Bentley: Hart Accumulator Co., Ltd., London, E. for Batteries; Westinghouse Brake & Signal Co., London, N. for Rectifiers; W. Jones & Co., London, S.E. for Ringing machines. Humberstone (Leicester): Siemens Bros. & Co., Ltd., London, S.E. Sub-Contractors for Humberstone: Chloride Electrical Storage Co., Manchester for Batteries: Electric Construction Co., Ltd., London, S.E. Sub-Contractors for Humberstone: Chloride Electrical Storage Co., Manchester for Batteries; Electric Construction Co., Ltd., London, W.C. for Rectifiers. Banbridge (N. Ireland) (Unit Power Plant): Siemens Bros. & Co., Ltd., London, S.E. Sub-Contractors for Banbridge: Chloride Electrical Storage Co., Manchester for Batteries; Westinghouse Brake & Signal Co., London, N. for Rectifiers; W. Jones & Co., London, S.E. for Ringing machines—Telephone Repeater Equipment: Inverness T.R.S. (Power Plant, Belfast (Extension No. 1) (Power Plant): Austrilie, Ltd., Smethwick, Rimmingham: Pundee Telephone Repeater Station (Extension No. 1) Birmingham; Dundee Telephone Repeater Station (Extension No. 6), Aberdeen Telephone Repeater Station (Extension No. 7): Standard Telephones & Cables, Ltd., London, E.—Voice Frequency Telegraph Equipment: Leeds Telephonic Repeater Station (Extension No Edinburgh T.R.S. (Extension No. 4), Manchester T.R.S. (Extension No. 4) Faraday Building South (London) (Extension No. 29) Leeds T.R.S. (Extension No. 13), Leeds T.R.S. (Extension No. 12), Liverpool H.P.O. (Extension No. 5). Glasgow T.R.S. (Extension No. 14): Standard Telephones & Cables, Ltd., London, E.

June. 1938.

H.M. STATIONERY OFFICE.

Paper: Bowaters & Lloyds Sales Co., Ltd., Sittingbourne; Caldwell's Paper Mill Co., Ltd., Inverkeithing; Robt. Craig & Sons, Ltd., Caldercruix; East Lancashire Paper Mill Co., Ltd., Radcliffe; Empire Paper Mills, Ltd., Greenhithe; Golden Valley Paper Mills, Ltd., Bitton; Guard Bridge Paper Co., Ltd., Guard Bridge; Hollingworth & Co., Maidstone; Albert E. Mallandain, Ltd., London, N.W.; Portals, Ltd., Whitchurch; R. Somerville & Co., Ltd., Taunton; Portals, Ltd., Whitchurch; R. Somerville & Co., Ltd., Taunton; Superior Papers, Ltd., Cowley, Middlesex; Team Valley Paper Mills, Ltd., Gateshead-on-Tyne; Thomas & Green, Ltd., Wooburn Green; R. & W. Watson, Ltd., Linwood; J. A. Weir, Ltd., Kilbagie; Wiggins Teape & A. Pirie (Sales), Ltd., Chorley.—Printing, Ruling and Binding: Books, "R.A.F. Rough Note Book"—Air Ministry: E. J. Arnold & Son, Ltd., Leeds; Books, "R.A.F. Large Note Books"—Air Ministry: Waterlow & Sons, Ltd.; Dunstable; Books P.1037B—General Post Office: McCorquodale & Co., Ltd., Wolverton; Books "S.O. Book 135": Papworth Industries, Cambridge; Books "S.353 Engine Room Register" Admiralty: Waterlow & Sons, Ltd., London, E.C.; Booklets—General Post Office: Fosh & Cross, Ltd., London, E.G.; Booklets, Stamp Savings—General Post Office: Waterlow & Sons, Ltd., London, E.C.; Booklets, "Driving Licence" John Dickinson & Co., Ltd., Hemel Hempstead; Waterlow & Sons, Ltd., Dunstable; Cards, Tp25B—General Post Office: Fisher Clark & Co., Ltd., Boston; Folders (Overseas)—British Industries Fair 1938: Graphic Arts, Ltd., Folders (Overseas)—British Industries Fair 1938: Graphic Arts, Ltd., Woking; Handbook No. 1—Air Raid Precautions—Home Office: Joint Receivers for Greycaine, Ltd., Watford; Leaflets "Hold the Line"—General Post Office: Fosh & Cross, Ltd., London, E.; Photo-prints of Tracings and Drawings, Group 952 (1938): Cameragraph Co., Ltd., London, W.C.; Groups 953 (1938) and 954 (1938): Entwistle, Thorpe & Co. (London), Ltd., London, S.W.; Group 955 (1938): Economic Photo Service, Ltd., London, S.W.; Posters and Strips: British Industries Fair 1938: J. Weiner, Ltd., London, W.; Posters "What are you doing to Keep Fit"—Ministry of Health: Johnson Riddle & Co., Ltd., London, S.E.; Posters—Air Raid Precautions Dept., Home Office: Fosh & Cross, Ltd., London, E.; Posters Recruiting— War Office: Sir Joseph Causton & Sons, Ltd., Eastleigh; St. Michaels Press, Ltd., London, S.E.; J. Weiner, Ltd., London, W.; Printing and Selling Cause Lists and other Specified Works Group 426: (1938) Waterlow & Sons, Ltd., London, E.C.; Telegraph Forms A.24: Fisher Clark & Co., Ltd., Boston. Miscellaneous: Bags, Glazed, Brown, 11 in. by 9 in. and 12 in. by 6½ in.: J. Dickinson & Co., Ltd., London, N; Bags, Kraft Gussetted, 7 in. by $3\frac{1}{2}$ in. by $1\frac{3}{4}$ in. by $1\frac{3}{4}$ in. c. J. Dickinson & Co., Ltd., Hemel Hempstead; Binders, Moores' Modern Methods, Ltd., London, E.C.; Braid, Elastic: Tubb, Lewis & Co., Ltd., Wotton under Edge; Circlets, Elastic: G. E. Edmonds, Ltd., Elastics of the Co., Ltd., Wotton under Edge; Circlets, Elastic: G. E. Edmonds, Ltd., Ltd., Wotton under Edge; Circlets, Elastic: G. E. Edmonds, Ltd., Birmingham; Cloth, Opaque, White: Ritchie & Eason, Ltd., Manchester; Copier Composition: E. W. Edwardson & Co., Ltd., Enfield; Envelopes, Glazed Brown, Buff and Thick Buff B, C, D, Scotland (1938), Table II only: Chapman & Co. (Balham), Ltd., London, S.W.; Envelopes, Glazed Brown, Buff and Thick Buff, B, C, D, Scotland (1938) Tables III and IV only: John Dickinson & Co., Ltd., Hemel Hempstead; Envelopes, Buff, 5\frac{1}{2}\$ in: John Dickinson & Co., Ltd., London, N.; Envelopes, Buff, 7 in. by 4\frac{1}{2}\$ in: McCorquodale & Co., Ltd., Wolverton; Envelopes Buff, 8\frac{1}{2}\$ in. by 3\frac{1}{2}\$ in: McCorquodale & Co., Ltd., Wolverton; Pencils, Lead Ordinary "B": George Rowney & Co., Ltd., London, N.W.; Tags: Faire Bros. & Co., Ltd., Leicester; Wrappers, Green Manilla: Smith & Young, Ltd., London, S.E.

H.M. OFFICE OF WORKS.

H.M. OFFICE OF WORKS.

Building Services: Abercorn Telephone Exchange—Wood Block
Flooring: J. F. Ebner, Ltd., London, E. Adel (Leeds) Telephone
Exchange—Extension: Walter Ripley, & Sons, Ltd., Leeds.
Ministry of Agriculture, Addlestone, Surrey—Extensions to Veterinary Laboratories: H. Taylor (Epsom), Ltd., Epsom. Andover
(Hants) Telephone Exchange—Erection: G. W. Oliver & Sons,
Basingstoke. Bentley (Hants) Telephone Exchange—Erection:
H. W. Frampton & Co., Guildford, Bishopton Royal Ordnance

Factory—Execution of Drainage, etc. Sewage Disposal Plant, etc.: G. Wimpey & Co., Ltd., London, W. Blackburn Royal Ordnance Factory—Structural Steelwork: Banister Walton & Co., Ltd., Manchester. Blythe Bridge (Staffs.) Telephone Exchange—Erection: E. G. Lester, Ltd., Stafford. Brentwood, Essex—Erection of Joint Garage and Temporary Post Office: A. E. Symes, Ltd., London, E. Bridgend Royal Ordnance Factory—Erection of Buildings, Retaining Walls, Roads inside Buildings, Water and Fire Mains: Gee, Walker & Slater, Ltd., London, W. Buckingham Post Office. Sorting Office and Telephone Exchange—Erection. Buildings, Retaining Walls, Roads inside Buildings, Water and Fire Mains: Gee, Walker & Slater, Ltd., London, W. Buckingham Post Office, Sorting Office and Telephone Exchange—Erection: J. Honour & Son, Ltd., Tring. Bushy Park, Hawthorne Lodge—Alterations and Decorations: F. D. Hidden & Co., Ltd., Brentford—Cheltenham Telephone Exchange—Extensions: F. A. Middleton & Sons, Charlton Kings, Glos. Chorlton-cum-Hardy, Lancs. Telephone Exchange—Erection: H. Green & Son, Manchester. Dollis Hill Post Office Research Station—Erection of Acoustics Laboratory and Covered Way to Lodge and Floor over Garage: F. Troy & Co., Ltd., London, N.W. Easingwold, Yorks Anti-Gas School—Resurfacing Roads: W. & J. Glossop, Ltd., York. Ecclesfield Telephone Exchange—Erection: G. L. Bradshaw & Sons, Sheffield. Elgar (Harlesden) Telephone Exchange—Erection: E. A. Russell, Ltd., London, E. G.P.O.—Lavatory Accommodation: F. Troy & Co., Ltd., London, N.W.; Pavings and Wall Linings: Camden Tile & Mosaic Co., Ltd., London, N. Gloucester Telephone Exchange—Erection: Carwood, Ltd., Goring-by-Sea Telephone Exchange—Erection: Carwood, Ltd., Goring-by-Sea. Greenwich Royal Naval College—Construction of Subway: W. T. Champion & Son, Ltd., London, S.E. Guildford Telephone Exchange—Steel Casements: Doodson & Bain, Ltd., Manchester. Harrow Telephone Exchange—Erection: G. W. Gibson & Sons, Ltd., High Wycombe. H.M.S.O. Press, Harrow—Steel Casements: Crittall Manufacturing Co., Ltd., London, W.C.; Wood Block Flooring: Acme Flooring & Paving Co. (1904), Ltd., Barking. Ministry of Health, Acton—Erection of New Card Stack: Raglan Co., Ltd., Middlesex. Houses of Parliament, St. Stephens Court—Erection of New Offices and Paving Co. (1904), Ltd., Barking. Ministry of Health, Acton— Erection of New Card Stack: Raglan Co., Ltd., Middlesex. Houses of Parliament, St. Stephens Court—Erection of New Offices and Lavatory: J. Carmichael (Contractors), Ltd., London, S.W. Hum-Lavatory: J. Carmichael (Contractors), Ltd., London, S.W. Humberston Telephone Exchange (Lincs.)—Erection: S. Cartledge & Son, Grimsby. Irvine Royal Ordnance Factory—Steel Doors: J. Booth & Sons (Bolton), Ltd., London, S.W. Laisterdyke (Yorks) Telephone Exchange—Erection: W. Thompson & Sons, Leeds. Leeds Post Office Regional Director's Office—Superstructure: H. B. Bell & Co., Ltd., Halton, Leeds. Leicester Post Office, Engineers Garage—Extension and Alterations: Orton & Dalby, Ltd., Leicester. Mablethorpe Telephone Exchange—Erection: C. F. Bush, Mablethorpe. Millwall Dock—Erection of Customs and Excise Office: T. Bates & Son, Ltd., Barking. Mirfield Post Office Excise Office: T. Bates & Son, Ltd., Barking. Mirfield Post Office and Telephone Exchange—Erection: Baron R. Roff & Son, Keighley. National Physical Laboratory, Teddington—Alterations to Rolling Mill: Higgs & Hill, Ltd., London, E.C. Norwich Post Office Telephone Area Manager's Office—Adaptations: J. Youngs & Son, Ltd., Norwich. Nuneaton Telephone Exchange—Erection: T. Barker & Sons, Loughborough. Old Whittington (Derby) Telephone Exchange—Erection: W. D. Tuck, Southwell. Plymouth Telephone Manager's Office—Alteration Work and Demolition: Pearn Bros., Ltd., Plymouth. Renown Telephone Exchange, Parsons Green, S.W.—Erection: G. H. Gibson & Sons, Ltd., High Wycombe. Richmond Terrace, New Police Building—Steelwork: Dawnays, Ltd., London, S.W. Ripponden Telephone Exchange—Erection: Baron R. Roff & Son, Keighley. Roydon Telephone Exchange—Erection: C. S. Foster & Sons, Loughton, Essex. Skelmanthorpe Telephone Exchange—Erection: J. Wimpenny & Co., Huddersfield. Stalybridge Telephone Exchange—Erection: Fearnley & Sons, Ltd., Salford. Tewkesbury Telephone Exchange—Erection: Building & Public Works, Construction Co., Ltd., Swindon. Tunstall Unemployment Assistance Board—Adaptations: Shrewsbury Building Contractors, Ltd., Shrewsbury. Warrington New Branch Post Office—Alterations and Adaptations: J. Wainwright (Leigh), Ltd., Leigh, Lancs. Wendover (Bucks) Telephone and Telephone Exchange—Erection: Baron R. Roff & Son, Keighley. National Physical Laboratory, Teddington—Alterations New Branch Post Office—Alterations and Adaptations: J. Wainwright (Leigh), Ltd., Leigh, Lancs. Wendover (Bucks) Telephone Exchange—Erection: H. Wood, Aylesbury. Worcester Employment Exchange—Erection: J. & A. Brazier, Ltd., Bromsgrove. York Employment Exchange and Inland Revenue Office—Steel Casements: J. & A. Steane, Bournemouth. Painting Services: Dollis Hill Research Station—Internal Painting: W. T. Pickering & Sons, Ltd., Watford. Liverpool Custom House—Internal Painting: Decorators (Liverpool), Ltd., Liverpool. Mount Pleasant Station Post Office London Railway—Internal Painting and Cleaning: Decra, Ltd., London, W. Engineering Services: Bishopton Royal Ordnance Factory—Air Compressors with Motors, etc.: Station Post Office London Railway—Internal Painting and Cleaning: Decra, Ltd., London, W. Engineering Services: Bishopton Royal Ordnance Factory—Air Compressors with Motors, etc.: Alley & MacLellan, Ltd., Glasgow; Centrifugal Grit Extractors: Vickerys, Ltd., London, S.E. Blackburn Royal Ordnance Factory—Boilers, Combustion Equipment, Pumping Equipment, etc.: Foster, Yates & Thom, Ltd., Blackburn. Bridgend Royal Ordnance Factory—Artesian Well Pump House, Pumping Equipment, Storage Tank and Pipework: Sulzer Bros. (London), Ltd., London, W.C.;—Cup Moulding Press: H. O. Strong & Sons, Ltd., Bristol;—Platen Printing Machines, etc.: Harrild & Sons, Ltd., London, E.C.;—Varnish Spraying Plant: Aerograph Co., Ltd., London, S.E.;—Disc Presses: H. O. Strong & Sons, Ltd., Bristol;—Varnishing Machines for Primers and Tube Caps: R. Legg, Ltd., London, N. Chorley Royal Ordnance Factory—Air Dehydration Plants, etc.: L. Sterne & Co., Ltd., Glasgow—Platen Printing Machines, etc.: Harrild & Sons, Ltd., London, E.C.;—Varnish Spraying Plant: Aerograph Co., Ltd., London, E.C.;—Varnish Spraying Plant: Aerograph Co., Ltd., London, S.E.;—Guards for Operation of Assembling, Stabbing and Crimping Fuzes and Gaines: Clayton Goodfellow & Co., Ltd., Blackburn;—Low Tension Switchgear: Parmiter, Hope & Sugden, Ltd., Manchester;—Hydraulic Pellet Presses: Hydraulic Engineering Co., Ltd., Chester;—Electric Wiring in Fuse, Filled Shell Q.F. & H.E. Magazine Groups: T. Clarke & Co., Ltd., London, S.W.;—Filling Machines for Primer and Tube Caps: R. Legg, Ltd., London, N.;—Disc Presses: H. O. Strong & Sons, Ltd., Bristol; Varnishing Machines for Primers and Tube Caps: R. Legg, Ltd., London, N.;—Switchgear for Pillars:

Parmiter, Hope & Sugden, Ltd., Manchester;—Vertical Screw Filling Machines, etc.: Southall & Smith, Ltd., Birmingham. Faraday Buildings (North Block) Carter Lane—Re-arrangement of Boiler House: Fretwell Heating Co., Ltd., London, E. Finsbury Park Sub-District Office—Heating and Hot Water Services: Heath & Co., Ltd., London, W. Glascoed Royal Ordnance Factory—Horizontal Filling Machines for Projectiles: Greenwood & Batley, Ltd., Leeds. Guildford Sorting Office, Telephone Exchange and Garage (Telephone Exchange Section)—Heating and Hot Water Service: H. C. Goodman, Ltd., Reading. H.M.S.O. Shepherdess Walk—Alterations and Additions to Heating Apparatus: Norman Walk—Alterations and Additions to Heating Apparatus: Norman Turner Engineering Co., London, S.W. Kew Head Insurance Office—Heating System: Heath & Co., Ltd., London, W. Letch-Turner Engineering Co., London, S.W. Kew Head Insurance Office—Heating System: Heath & Co., Ltd., London, W. Letchworth Government Instruction Centre—Heating Installation: Norman Turner Engineering Co., London, S.W. Norwich Telephone Area Manager's Office—Heating and Hot Water Services: Johnson, Burton & Theobald, Ltd., Norwich. Rosyth Admiralty Training Establishment—Boilers: Alfred Dodman & Co., Ltd., King's Lynn. Southend Telephone Area Manager's Office—Heating and Hot Water Service: C. H. Lindsay & Son, Ltd., Colchester. Stowmarket Post Office—Heating and Hot Water Service: W. Freer, Ltd., Norwich. West Ealing Sub-District Post Office—Heating and Hot Water Service: W. Freer, Ltd., Holborn, W.C. Miscellaneous: Address Plate Cabinets: Milners Safe Co., Ltd., London, E.C. Airmen's Lockers: Waddells (Stratford Steel Equipment), Ltd., London, E.; Milner's Safe Co., Ltd., London, E. Chairs: B. North & Sons, High Wycombe; W. Hands & Sons, Ltd., High Wycombe. Chinaware: G. Jones & Sons, Ltd., Stoke-on-Trent. Clothes Cupboards: Hampton Timber Co., Ltd., Hampton, Middlesex; A. G. Farmer & Sons, Ltd., Bristol. Cupboards: Roneo, Ltd., London, W.C.; Sankey Sheldon (Harris & Sheldon), Ltd., London, E.C. Delivery Hose Straps: Morgan, Crossley & Co., Ltd., Manchester; C. Groom, Ltd., London, E.C. Dormant Claims Cupboards: G. A. Harvey & Co. (London), Ltd., London, S.E. Fire Extinguishers: Mather & Platt, Ltd., Manchester. Fire and Sand Pails: Sargeant Turner & Sons, Ltd., Stourbridge. Foundry Plant: Alldays & Onions, Ltd., Birmingham. Glassware: Stevens & Williams, Ltd., Briseley Hill. Insect Cabinets: G. Betiemann & Sons. Ltd. Onions, Ltd., Birmingham. Glassware: Stevens & Williams, Ltd., Brierley Hill. Insect Cabinets: G. Betjemann & Sons, Ltd., London, N. Locks: J. Worrall & Sons, Willenhall, Staffs; J. Parkes & Sons, Ltd., Williams, Ltd., Staffs. Locks for Steel Furniture: Parkes & Sons, Ltd., Willenhall, Staffs. Locks for Steel Furniture:
J. Parkes & Sons, Ltd., Willenhall, Staffs. Lorries—Hire of: G.
Bailey & Sons, Ltd., London, W.C. Matches: A.M.C. (Sales), Ltd.,
London, W. Maps: Pryke & Palmer, Ltd., London, E.C. Motor
Mechanics Benches: D. M. Davies (Slough), Ltd., Slough. Organs—
Portable: Imperial Organ & Piano Co., Ltd., London, N.W. Paper
Trays: F. Troy & Co., Ltd., London, N.W. Plan Presses: H. B. D.,
Ltd., London, E.; Central Shopfitting Co., Ltd., Bristol; D. M.
Davies (Slough), Ltd., Slough. Porcelain Enamelled Table Tops:
Marco Porcelain Enamel Products (Marco Refrigerators), Ltd.,
London, S.W. Racking: Steel Scaffolding Co., Ltd., London, W.
Rugs, Wilton: J. Crossley & Sons, Ltd., Halifax. Steel Card Index
Cabinets: Roneo, Ltd., London, W.C.; Art Metal Construction Co.,
London, S.W. Steel Cupboards: Sankey Sheldon (Harris & Sheldon),
Ltd., London, E.C.; Vickers-Armstrongs, Ltd., Dartford. Steel
Racks—Public Record Office, Canterbury: Walls, Ltd., Birmingham. Steel Vertical Filing and Card Index Cabinets: Art metal
Construction Co., London, S.W. Steel Vertical Filing Cupboards:
Vickers-Armstrongs, Ltd., Dartford. Stillages: Duncan Tucker
(Tottenham), Ltd., London, N. Toiletware: Mintons, Ltd., StokeTenet Trave for Address Plata Cabinata: Address Ltd., London (Tottenham), Ltd., London, N. Toiletware: Mintons, Ltd., Stoke-on-Trent. Trays for Address Plate Cabinets: Adrema, Ltd., London, W. Wax Floor Polish: Fortune & Co., Ltd., Preston.

CROWN AGENTS FOR THE COLONIES.

Air Compressors, etc.: Ingersoll-Rand Co., Ltd., London, E.C.—
Ambulance: Austin Motor Co., Ltd., Birmingham.—Amoa New
Agent: Amoa Chemical Co., Ltd., London, S.E.—Axles: J. Baker
& Bessemer, Ltd., Rotherham.—Bandages: Southalls (Birmingham), Ltd., Birmingham.—Banderolles: Waterlow & Sons, Ltd.,
London, E.C.—Bogie Water Tank Wagons: Hurst Nelson & Co.,
Ltd., Motherwell.—Boiler, etc.: Cochran & Co. (Annan), Ltd.,
Annan.—Boring and Turning Mill: Webster & Bennett, Ltd.,
Coventry.—Buoys: Gas Accumulator Co. (U.K.), Ltd., Brentford.—
Cable: Britannic Elec. Cable & Construction Co., Ltd., Iver.—
Edison Swan Cables. Ltd., London, W.C.; General Cable Manu-Edison Swan Cables, Ltd., London, W.C.; General Cable Manuturing Co., Ltd., Leatherhead.—Cable, etc.: Siemens Bros. & Co., Ltd., London, S.E.—Candles: Candles (Overseas), Ltd., London, S.W.—Cement: Cement Marketing Co., Ltd., London, S.W.—Clothing: G. Glanfield & Co., Ltd., London, E.; Hobson & Sons (Ldn.), Ltd., London, W.—Coal Tar: Lancashire Tar Distillers, Ltd., Manchester.—Concrete Mixers: J. Fowler & Co. (Leeds), Ltd., Leeds.—Cooper Ingots: British Copper Refiners, Ltd., Prescot.— Ltd., Manchester.—Concrete Mixers: J. Fowler & Co. (Leeds), Ltd., Leeds.—Gopper Ingots: British Copper Refiners, Ltd., Prescot.—Currency Notes: Bradbury Wilkinson & Co., Ltd., New Malden.—Dental Requisites: Amalgamated Dental Co., Ltd., London, W.—Desks: Andrew Bentley, Ltd., London, S.E.—Diesel Driven Blake Chipping Breaker: R. Broadbent & Son, Ltd., Stalybridge.—Diesel Engines, etc.: R. A. Lister & Co., Ltd., Dursley.—Diesel Locomotive: Hunslet Engine Co., Ltd., Leeds.—Diesel Rollers: Aveling-Barford, Ltd., Grantham.—Dredger Spares: Ferguson Bros. (Pt. Glasgow), Ltd., Port Glasgow.—Drill, Khaki: E. Spinner & Co., Manchester.—Dynamite and Detonators: Nobels Explosives Co., Ltd., London, S.W.—Electric Installations: Ruston & Hornsby, Ltd., Lincoln.—Electrical Materials, etc.: General Electric Co., Ltd., London, W.C.—Filters: United Filters & Engg., Ltd., London, E.C.—Fire Engine: Merryweather & Sons, Ltd., London, S.E.—Galvanised Iron Sheets: Baldwins, Ltd., London, W.C.—Galvanised Gutters, etc.: Wolverhampton C.I. Co., Ltd., Cheshire.—Gardening Tools, etc.: V. & R. Blakemore, Birmingham.—Grinding Machine: T. White & Sons, Ltd., Paisley.—Grinding Machine,

etc.: Churchill Machine Tool Co., Ltd., nr. Manchester.—Guttering: J. Lysaght, Ltd., Bristol.—Kelvin Diesel Engine: Bergius Co., Ltd., Glasgow.—Lathe: J. Lang & Sons, Ltd., nr. Glasgow.—Lathe, etc.: Morrison, Marshall & Hill, London, E.C.— Bergius Co., Ltd., Glasgow.—Lathe: J. Lang & Sons, Ltd., nr. Glasgow.—Lathe, etc.: Morrison, Marshall & Hill, London, E.C.—Locks, etc.: V. & R. Blakemore, Birmingham; J. Gibbons, Ltd., Wolverhampton.—Locomotives: Beyer, Peacock & Co., Ltd., Manchester.—Locomotive Copper Tubes: Yorkshire Copper Works, Ltd., Leeds.—Locomotive Fireboxes and Spares: R. Stephenson & Hawthorns, Ltd., Newcastle-on-Tyne.—Lorry Chassis: Morris Industries, Exports, Ltd., Cowley.—Manhole Covers, etc.: Burn Bros. (London), Ltd., London, S.E.—Meters: Ferranti, Ltd., Hollinwood.—Mild Steel: Whitehead Iron & Steel Co., Ltd., Newport.—Milling Machine: A. Herbert, Ltd., Coventry.—Oil, Grude: Shell Co. of West Africa, Ltd., London, E.C.—Paint: Red Hand Compositions, Ltd., London, S.W.; Torbay Paint Co., Ltd., London, S.W.—Paper, Printing: Empire Paper Mills, Ltd., London, E.C., A. E. Reed & Co., Ltd., London, E.C.—Paper, Printing, etc.: J. Dickinson & Co., London, E.C.—Paper for Tickets: Wm. Nash, Ltd., St. Paul's Cray.—Petrol Winches, etc.: R. H. Neal & Co., Ltd., London, W.—Pipes: Stewart & Lloyds, Ltd., Glasgow; Wellington Tube Works, Ltd., Tipton; J. Oakes & Co. (Riddings Collieries), Ltd., Notts..—Pipes, etc.: Turners Asbestos Cement Co., London, S.E.; Staveley Coal & Iron Co., Ltd., nr. Chesterfield; Stanton Ironworks Co., Ltd., nr. Nottingham; T. Wragg & Sons, Ltd., Swadlincote.—Poles: Newport & South Wales Tube Co., Ltd., Birmingham.—Postage and Revenue Stamps: Waterlow & Sons, Ltd., London, E.C.—Pumping Sets: English Drilling Equipment Co., Ltd., London, S.W.—Quinine, Stamps: Waterlow & Sons, Ltd., London, E.C.—Pumping Sets: English Drilling Equipment Co., Ltd., London, S.W.—Quinine, etc.: Howards & Sons, Ltd., Ilford.—Rail Anchors: Rail Anchors, Ltd., London, E.C.—Rails and Fishplates: United Steel Co., Ltd., Ltd., London, E.C.—Ralls and Fishplates: United Steel Co., Ltd., Workington.—Rail Motor Inspection Gars: D. Wickham & Co., Ltd., Ware.—Railings and Gates: Bayliss, Jones & Bayliss, Ltd., London, E.C.—Refuse Vehicles: Ford Motor Co., Ltd., Dagenham.—Rifles: Midland Gun Co., Birmingham.—Seals: Acme Seals, Ltd., London, E.—Sheffield Twinberrow Bogies: G. H. Sheffield & Co. (Engrs.), Ltd., London, S.W.—Slotting Machine: Butler Machine Tool Co., Ltd., Halifax.—Spares for Motor Rollers: Aveling-Barford, Ltd., Grantham.—Spares for Patrol Vessels: J. I. Thornycroft & Co. Ltd. Caversham.—Spares for Tin Warons: R. Hudson. Ltd. Co., Ltd., Caversham.—Spares for Tip Wagons: R. Hudson, Ltd., Leeds.—Spray Cooler Plant: Mather & Platt, Ltd., Leicester.—Steel Sleepers: Colvilles, Ltd., Glasgow; Anderston Foundry Co., Ltd., Middlebrough.—Steel Sheets, etc.: Baldwins, Ltd., London, W.C.—Steelwork: Dawnays, Ltd., London, S.W.; Dorman, Long & Co., Ltd., Middlesbrough.—Stoves: Forth & Clyde & Sunnyside Iron Co., Ltd., Middlesbrough.—Stoves: Forth & Clyde & Sunnyside Iron Co., Ltd., London, W.—Substation Equipment: Johnson & Phillips, Ltd., London, S.E.—Superheater Elements: Superheater Co., Ltd., London, W.C.—Switchboard Extension: British Thomson Houston Co., Ltd., London, W.C.—Switchgear: Ferguson Pailin, Ltd., Manchester.—Telephone Exchanges: Ericsson Telephones, Ltd., London, W.C.—Telegraph Ironwork: C. Richards & Sons, Ltd., Darlaston; Siemens Bros. & Co., Ltd., London, S.E..—Tin Ingots: R. M. Easdale & Co., Glasgow.—Train Lighting Spares: J. Stone & Co., London, S.W.; Chloride Electric Storage Co., Ltd., London, S.W.—Transformers: Metropolitan Vickers Elec. Export Co., Ltd., Manchester; British Thomson Houston Co., Ltd., London, W.C.; Brush Elec. Engineering Co., Ltd., Loughborough.—Trans-Ltd., Manchester; British Thomson Houston Co., Ltd., London, W.C.; Brush Elec. Engineering Co., Ltd., Loughborough.—Transmission Line Materials, etc.: Bullers, Ltd., London, E.C.—Tyres: Steel Peech & Tozer, London, S.W.—Uniforms, etc.: Milns, Cartwright, Reynolds, Ltd., London, E.—Voltage Regulators: Ferranti, Ltd., Hollinwood.—Wagon Spares: Metropolitan Cammel Carr. & Wagon Co., Ltd., Birmingham.—Water Meters: Manchester Water Meter Co., Manchester.—Water Purification Plant: Candy Filter Co., Ltd., London, W.—Wheels and Axles: Owen & Dyson, Ltd., Rotherham.—Wire, etc.: British Insulated Cables, Ltd., London, W.C.; F. Smith & Co., Salford; Whitecross Co., Ltd., Warrington.—Wool Waste: E. Illingworth & Co. (Bfd.), Ltd., Halifax.

COMMISSIONERS OF CROWN LANDS.

Windsor Estate, County Berks: Dredging 3 ponds in Windsor Great Park, Bradshaw Bros. (Contractors) Ltd., Leicester.

PRISON COMMISSION.

Thread: Blackstaff Spinning & Weaving Co., Ltd., Belfast.— Timber: Ingram, Perkins & Co., Ltd., London, E.C.

CUSTOMS AND EXCISE.

Construction of Motor Launch: Burt (of Falmouth), Ltd.,

NOTICE.

The MINISTRY OF LABOUR GAZETTE is published by H.M. Stationery Office on or about the 18th of each month, price 6d. net. The annual iption is 7s. post free.

All communications concerning subscriptions and sales should be addressed to H.M. Stationery Office at one of the addresses shown on the cover.

PRINTED UNDER THE AUTHORITY OF HIS MAJESTY'S STATIONERY OFFICE BY EYRE AND SPOTTISWOODE LIMITED, LONDON.