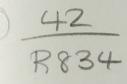

PA342 DS/42(HA25)

1974 & 75





Business Monitor

A publication of the Government Statistical Service

Report on the Censuses of Production

Ordnance and small arms



Department of Industry Business Statistics Office

HMSO

PA342



Report on the Censuses of Production 1974 & 75

Ordnance and small arms

Presented by the Secretary of State for Industry to Parliament in pursuance of the Statistics of Trade Act 1947 (10 & 11 Geo.6 Cha.39 sec 7)

Special Note for Purchasers

Commencing with the 1971 Census, the Census of Production reports are being numbered in a uniform series embracing all industrial inquiries in the Business Monitor series. These Business Monitors have a code P (for production) followed first by A (indicating that it is an annual series) or Q (quarterly) or M (monthly): and then by a number indicating the minimum list heading, or sub-division of a minimum list heading, of the Standard Industrial Classification (revised 1968).

The Census of Production (PA) reports are available on standing order (details on application to Her Majesty's Stationery Office, P.O. Box 569, London SE1 9NH. Telephone 01-928 6977), although they are not included in the global subscription arrangements for the Business Monitor series.

Government Statistical Service

A service of statistical information and advice is provided to the Government by specialist staffs employed in the statistics division of individual Departments. Statistics are made generally available through their publications and further information and advice on them can be obtained from the Departments concerned.

Enquiries:

Business Statistics Office Newport, Gwent NPT 1XG Newport 56111 (STD code 0633) ext 2455 Telex 497121 Answer Back BSONPT G

> **Department of Industry Business Statistics Office**

London: Her Majesty's Stationery Office

List of Industry Reports, etc.

PA1001	Introductory notes	PA369.1
PA101 PA102	Coal mining Stone and slate quarrying and mining	PA369.2
PA103	Chalk, clay, sand and gravel extraction	PA369.4
PA104 PA109	Petroleum and natural gas Miscellaneous mining and quarrying	PA370
PA211	Grain milling	PA380
PA212 PA213	Bread and flour confectionery Biscuits	PA381.1 PA381.2
PA213 PA214	Bacon curing, meat and fish products	PA382
PA215	Milk and milk products	PA383
PA216 PA217	Sugar Cocoa, chocolate and sugar confectionery	PA384
PA218	Fruit and vegetable products	PA390
PA219 PA221	Animal and poultry foods	PA391 PA392
PA229.1	Vegetable and animal oils and fats Margarine	PA393
	Starch and miscellaneous foods	PA394
PA231 PA232	Brewing and malting Soft drinks	PA395 PA396
PA239.1	Spirit distilling and compounding	PA399.1
PA239.2 PA240	British wines, cider and perry Tobacco	PA399.5 PA399.6
PA240 PA261	Coke ovens and manufactured fuel	PA399.8
PA262	Mineral oil refining	PA411
PA263 PA271.1	Lubricating oils and greases Inorganic chemicals	PA412 PA413
PA271.2	Organic chemicals	PA414
PA271.3 PA272	Miscellaneous chemicals Pharmaceutical chemicals and preparations	PA415 PA416
PA273	Toilet preparations	PA417.1
PA274	Paint Seen and determents	PA417.2
PA275 PA276	Soap and detergents Synthetic resins and plastics materials and	PA418 PA419
	synthetic rubber	PA421
PA277 PA278	Dyestuffs and pigments Fertilizers	PA422.1 PA422.2
PA279.1	Polishes	PA423
PA279.2 PA279.3	Formulated adhesives, gelatine, etc.	PA429.1 PA429.2
	Explosives and fireworks Formulated pesticides, etc.	PA429.2 PA431
PA279.5	Printing ink	PA432
PA279.6 PA279.7		PA433 PA441
PA311	Iron and steel (general)	PA442
PA312 PA313	Steel tubes Iron castings, etc.	PA443 PA444
PA313 PA321	Aluminium and aluminium alloys	PA445
PA322	Copper, brass and other copper alloys	PA446
PA323 PA331	Miscellaneous base metals Agricultural machinery (except tractors)	PA449.1 PA449.2
PA332	Metal-working machine tools	PA450
PA333	Pumps Valves	PA461.1 PA461.2
	Compressors and fluid power equipment	PA461.2
PA334	Industrial engines	PA463
PA335 PA336	Textile machinery and accessories Construction and earth-moving equipment	PA464 PA469.1
PA337	Mechanical handling equipment	PA469.2
PA338 PA339.1	Office machinery Mining machinery	PA471 PA472
	Printing, bookbinding and paper goods machinery	PA473
PA339.3	Refrigerating machinery, space-heating,	PA474 PA475
PA339.5	ventilating and air-conditioning equipment Scales and weighing machinery and portable	PA475 PA479
	power tools	PA481
PA339.7	Food and drink processing machinery and packaging and bottling machinery	PA482.1 PA482.2
PA339.9	Miscellaneous (non-electrical) machinery	PA483
PA341	Industrial (including process) plant and steelwork	PA484.1
PA342 PA349.1	Ordnance and small arms Ball, roller, plain and other bearings	PA484.2 PA485
PA349.2	Precision chains and other mechanical engineering	PA489
PA351 PA352	Photographic and document copying equipment Watches and clocks	PA491 PA492
PA353-	Surgical instruments and appliances	PA493
PA354 PA361	Scientific and industrial instruments and systems Electrical machinery	PA494.1 PA494.3
PA361 PA362	Insulated wires and cables	PA494.3 PA495
PA363	Telegraph and telephone apparatus and	PA496
PA364	equipment Radio and electronic components	PA499.1 PA499.2
PA365.1	Gramophone records and tape recordings	PA500
PA365.2	Broadcast receiving and sound reproducing	PA601
PA366	equipment Electronic computers	PA602 PA603
PA367	Radio, radar and electronic capital goods	PA1002
PA368	Electrical appliances primarily for domestic use	

PA369.1	Electrical equipment for motor vehicles, cycles
PA369.2	and aircraft Primary and secondary batteries
PA369.4	Electric lamps, electric light fittings, wiring
PA370	accessories, etc. Shipbuilding and marine engineering
PA380	Wheeled tractor manufacturing
PA381.1 PA381.2	Motor vehicle manufacturing Trailers, caravans and freight containers
PA382	Motor cycle, tricycle and pedal cycle manufacturing
PA383 PA384	Aerospace equipment manufacturing and repairing Locomotives, railway track equipment, railway carriages,
	wagons and trams
PA390 PA391	Engineers' small tools and gauges Hand tools and implements
PA392	Cutlery, spoons, forks and plated tableware, etc.
PA393 PA394	Bolts, nuts, screws, rivets, etc. Wire and wire manufactures
PA395	Cans and metal boxes
PA396 PA399.1	Jewellery and precious metals Metal furniture
	Drop forgings, etc.
PA399.6 PA399.8	Metal hollow-ware Miscellaneous metal manufacture
PA411	Production of man-made fibres
PA412 PA413	Spinning and doubling on the cotton and flax systems Weaving of cotton, linen and man-made fibres
PA413 PA414	Woollen and worsted
PA415	Jute
PA416 PA417.1	Rope, twine and net Hosiery and other knitted goods
PA417.2	Warp knitting
PA418 PA419	Lace Carpets
PA421 PA422.1	Narrow fabrics Household textiles and handkerchiefs
PA422.1 PA422.2	Canvas goods and sacks and other made-up textiles
PA423	Textile finishing Asbestos
PA429.1 PA429.2	
PA431 PA432	Leather (tanning and dressing) and fellmongery
PA432 PA433	Leather goods Fur
PA441 PA442	Weatherproof outerwear Men's and boys' tailored outerwear
PA443	Women's and girls' tailored outerwear
PA444 PA445	Overalls and men's shirts, underwear, etc. Dresses, lingerie, infants' wear, etc.
PA445 PA446	Hats, caps and millinery
PA449.1 PA449.2	Corsets and miscellaneous dress industries Gloves
PA450	Footwear
PA461.1 PA461.2	
PA461.2	Building bricks and non-refractory goods Pottery
PA463 PA464	Glass
PA469.1	Cement Abrasives
PA469.2 PA471	Miscellaneous building materials and mineral products Timber
PA472	Furniture and upholstery
PA473 PA474	Bedding, etc. Shop and office fittings
PA475	Wooden containers and baskets
PA479 PA481	Miscellaneous wood and cork manufactures Paper and board
PA482.1	Cardboard boxes, cartons and fibre-board packing cases
PA482.2 PA483	Packaging products of paper and associated materials Manufactured stationery
PA483	Wallcoverings
PA484.2 PA485	Miscellaneous manufactures of paper and board Printing, publishing of newspapers and periodicals
PA485 PA489	General printing and publishing
PA491 PA492	Rubber
PA493	Linoleum, plastics floor-covering, leathercloth, etc. Brushes and brooms
PA494.1 PA494.3	Toys, games and children's carriages Sports equipment
PA495	Miscellaneous stationers' goods
PA496 PA499.1	Plastics products Musical instruments
PA499.1 PA499.2	Miscellaneous manufacturing industries
PA500 PA601	Construction Gas
PA602	Electricity
UAGO2	Mater europhy

Water supply Summary tables

Electrical equipment for motor vehicles cycles

PA 342 ORDNANCE AND SMALL ARMS

The information in this report relates to establishments classified to the Ordnance and small arms industry, minimum list heading 342 in the Standard Industrial Classification (revised 1968). The activities of the industry include:-

Manufacturing guns, machine guns, mortars, rifles, pistols, revolvers, torpedoes, shell cases and components, bomb cases and components, cases and components for small arms ammunition, sporting guns, air rifles, etc.; swords, bayonets, etc.; manufacturing live military ammunition. Tanks are included but armoured cars and troop carriers are excluded.

In interpreting the data in the tables it is essential to bear in mind the notes and definitions which commence on page (iii).

LIST OF CONTENTS

Table No

10

е	Title
	Output and costs, 1971-1975
	Capital expenditure, 1971-1975
	Stocks and work in progress, 1971-1975
	Analysis of establishments by size, 1975
	Regional distribution of employment, net capital expenditure
	Percentage analysis of twelve-month periods covered by retur Kingdom establishments employing 20 or more persons, 1979
	Percentage analysis of employees, by full and part-time employees
	Sales of principal products of the industry by establishments persons, including sales by establishments classified to other i
	Purchases by establishments employing 100 or more persons, industry, 1974 Analysis of returns received, United Kingdom
	Payments to other organisations for certain services received respect of establishments with 300 or more employees, 1974

Page	
PA342	2
PA342	3
PA342	3
PA342	4-5
PA342	6
PA342	7
PA342	7

Does not apply

PA342 9

PA342 10

re and net output, 1975 Irns received from United 75

loyment and sex, 1975

s employing 25 or more industries, 1974-1975

, classified to the

by returns received in

PA342 2

Output and costs, 1971-1975

All United Kingdom establishments classified to the industry (a)

	Unit	1971	1972	1973	1974	1975
Enterprises (b)	Number	59	61	68	69	72
Establishments (b)	"	65	70	77	80	83
Sales of goods produced, work done and industrial services rendered (c)	£ thousand	ad M kasint wit is		99,602	128,085	161,819
Capital goods produced for establishments' own use (d)		- 70,335	85,392	338	(e)	(e)
Non-industrial services rendered (f)				344	6,985	484
Goods merchanted or factored	"	2,562	2,028	2,604	6,657	9,200
Total sales and work done (c)(f)	"	72,897	87,420	102,888	141,727	171,504
ncrease during the year, work in rogress and goods on hand for sale	"	6,512	6,665	1,385	8,231	10,377
Gross output (c)(f)	"	79,409	94,085	104,273	149,958	181,881
Purchases of materials for use in production, and packaging and uel (d)	"]		[47,959	66,818	92,767
urchases of goods for merchanting r factoring (d)		- 39,914	45,381 {	1,903	4,476	7,511
ncrease during the year, stocks of naterials, stores and fuel		2,204	2,304	956	3,863	8,376
Cost of industrial services received (g)		2,585	3,015	5,055	6,867	4,779
Net output	"	39,113	47,993	50,312	75,660	85,200
otal employment (h)	Thousands	19.7	20.7	20.0	19.8	18.8
Net output per head	£	1,985	2,319	2,521	3,820	4,542
ayments for non-industrial ervices (j)						
Rents, hire of plant and machinery (k)	£ thousand		ſ	279	288	306
Commercial insurance premiums				557	521	659
Bank charges				31	46	52
Other non-industrial services	"			1,334	1,818	2,962
icensing of motor vehicles (I)	" }			8	10	12
ates, excluding water rates (I)	"			909	1,169	1,369
Gross value added at factor cost				47,195	71,808	79,840
Gross value added at factor cost per head	£			2,365	3,626	4,256

For 1975, estimates for establishments employing less than 20 persons accounted for 2 per cent of the total employment of the industry. Estimates for unsatisfactory returns and non-response accounted for 1 per cent. For 1974, the comparable figures were (a) 2 per cent and 1 per cent respectively.

(b) Increase from 1972 to 1973 largely attributable to the improved estimates of the number of establishments with less than 20 employees - see notes on page (iii)

(c) The figures for 1971-1972 do not include receipts for repairs and maintenance.

(d) Not recorded separately for 1971-1972.

(e) Included in sales of goods produced, work done, and industrial services rendered.

(f) The figures for 1971-1972 do not include revenue from rents for industrial buildings.

(g) The figures for 1971-1972 exclude the amounts payable for repairs and maintenance.

(h) Average number employed (full and part-time; see table 7) during the year (including working proprietors) by the establishment.

(j) Not collected for 1971-1972 except for amounts payable to other organisations for transport of goods within the United Kingdom.

(k) For 1973, the figures include hire of vehicles.

(I) Not collected for 1971-1972.

TABLE 2

Capital expenditure, 1971-1975 All United Kingdom establishments classified to the industry (a) (b)

					1000			£ thous
		1971	1972		973	19	74	1975
and and buildings		- FERCING	All and a second second	and the second second				
New building work		844	976	1	,144	1,0	042	2,407
Land and existing buildings								
Acquisitions		nicenit-	754		300	1	197	23
Disposals		24	83		97		111	-
/ehicles								
Acquisitions								
Motor cars (c)	٦		100	ſ	61	a	104] 188
Other vehicles (c)	ł	127	120	1	54		73	5 100
Disposals	,							
Motor cars (c)	- B. C. A. J		0.85 J	ſ	13		31	} 33
Other vehicles (c)	Ĵ	32	25	l	6		4	5 33
lant and machinery								
Acquisitions		5,892	4,839	4	,961	5,	312	6,470
Disposals		224	251		313		277	240
Total net capital expenditure (d)		6,583	6,329	6	5,092	6,	306	8,815

(a) Including estimates for establishments not making satisfactory returns, non-response, and establishments exempted by virtue of size. (b) Capital expenditure in respect of manufacturing establishments where production had not commenced before the end of the

year, is included.

(c) Not recorded separately for 1971, 1972 and 1975.

(d) New building work plus acquisitions less disposals of land and existing buildings, vehicles and plant and machinery.

TABLE 3

Stocks and work in progress, 1971-1975 All United Kingdom establishments classified to the industry (a)

						£ thousand
a second decise and real temperation	1971	1972	1973	1974	197	75
	a dia figure no	Incre	ease	en de regrandan	e indengin om i bin og flædskilligder og	Value at end of year
Materials, stores and fuel	2,204	2,304	956	3,863	8,376	28,773
Work in progress	6,357	5,651	2,727	6,249	8,539	49,288
Goods on hand for sale	155	1,014	-1,342	1,982	1,838	6,710
Total	8,716	8,969	2,341	12,094	18,754	84,771

(a) Including estimates for establishments not making satisfactory returns, non-response, and establishments exempted by virtue of size.

PA342 4

Analysis of establishments by size, 1975

All United Kingdom establishments classified to the industry (a)

Size group (b)	Estab- lish- ments	Enter- prises (c)		Employment			Wages and	d salaries (e)	
			Total (b)	Opera- tives	Others (d)	Operatives		Others (d)	
			mare and		1948) 7	Total	per head	Total	per head
	Number	Number	Number	Number	Number	£ thousand	£	£ thousand	£
in the second hills	here in plantance			2					
1 - 10	40	40	182						
11 - 19	12	12	167						
20 - 49	9	9	311	> 776	249	1,689	2,177	811	3,255
50 - 99	6	6	405						
100 - 399	6	6	1,753	1,260	493	3,128	2,483	1,392	2,824
400 and over	10	4	15,941	11,534	4,407	30,164	2,615	16,907	3,836

Total	83	72	18,759	13,570	5,149	34,981(j)	2,578	19,110(j)	3,711

(a) Including estimates for establishments not making satisfactory returns, non-response, and establishments employing less than 20 persons.

(b) Average number employed (full and part-time; see table 7) during the year (including working proprietors) by the establishment.

(c) Some enterprises control establishments in more than one size group: the sum of the figures for the size groups therefore exceeds the total for the industry.

(d) Administrative, technical and clerical employees.

(e) Another important component of labour costs, employers' national insurance contributions, graduated pensions, contributions to other pensions and welfare schemes and the running costs of canteens, is estimated for the industry at £5,875 thousand. For 1974, the comparable figure was £6,713 thousand. In addition, the remuneration of outworkers on returns received was £77 thousand in 1974.

		Net output		Gross value added at factor cost		Net capital expenditure (g)	Total stocks and work in progress at end of year
the server and the	lennon agentenuti i tor reactives verti el su i tora comune d'observes	Total	per head	Total	per head		
£ thousand	£ thousand	£ thousand	£	£ thousand	£	£ thousand	£ thousand
			4.470	11.2	(1.)	100	0.107
9,643	9,761	4,767	4,476	(h)	(h)	190	3,187
22,380	22,332	9,157	5,224	12,287(h)	4,360(h)	814	7,321
139,481	149,788	71,276	4,471	67,552	4,238	7,811	74,263
171,504	181,881	85,200	4,542	79,840	4,256	8,815	84,771

PA342 6

Regional distribution of employment, net capital expenditure and net output, 1975 All United Kingdom establishments classified to the industry

Area	Employmen	t (a)	Net capital e	kpenditure (b)(c)	of establishm	and employment in the nents with more than 8 employment in the re	30 per
					Estimated net output	Average number emp as a percentage of to average number emp in the industry in the	tal loyed
	Thousands	per cent of United Kingdom	£ thousand	per cent of United Kingdom	£ thousand		Angua.ee
Standard regions of England							
North	*	*	*	*	*	*	
Yorkshire and Humberside	*	*	*	*	*	*	
East Midlands	•	*	*	*	•	*	
East Anglia	. *	*	•	*	*	*	
South East	3.3	17.4	521	5.9	12,920	89.1	
South West	0.2	1.0	38	0.4	*	*	
West Midlands	3.1	16.5	800	9.1	13,599	96.8	
North West	*	*	*	*	*	*	
England	17.9	95.5	7,341	83.3	78,131	96.7	
Wales	•	*	•	*	*	*	
Scotland	*	*	•	*	*	*	
Great Britain	18.8	100.0	8,815	100.0	82,580	96.8	
Northern Ireland	-	-	-	-	-	-	
United Kingdom	18.8	100.0	8,815	100.0	85,200(e)		

(a) Average number employed (full and part-time; see table 7) during the year (including working proprietors).

(b) Including estimates for establishments not making satisfactory returns, non-response, and establishments employing less than 20 persons.

(c) New building work plus acquisitions less disposals of land and existing buildings, vehicles and plant and machinery.

(d) Where a census return covered addresses in two or more regions an estimate was made of the net output attributable to the region only where more than 80 per cent of the establishment's employees were located in the region. The estimate was made by assuming that net output at each address covered by a return was proportional to employment at the address. The establishment's residual per output was included in unallocated part output. net output was included in unallocated net output.

Includes £2,620 thousand of unallocated net output of establishments covering addresses in two or more regions, plus estimates for unsatisfactory returns, non-response, and establishments employing less than 20 persons. (e)

TABLE 6

Percentage analysis of twelve-month periods covered by returns received from United Kingdom establishments employing 20 or more persons, 1975

Accountin	g year ended	Percentage of total returns received	Percentage of total number employed
		per cent	per cent
975	April (a)	0.0	0.0
	May	0.0	0.0
	June	0.0	0.0
	July	4.0	0.4
	August	0.0	0.0
	September	4.0	11.4
	October	0.0	0.0
	November	0.0	0.0
	December	40.0	16.5
1976	January	4.0	0.2
	February	0.0	0.0
	March (b)	48.0	71.5
		100.0	100.0

(a) From 6th April.

(b) Including returns made for twelve-month period ended 1st to 5th April 1976.

TABLE 7

Percentage analysis of employees, by full and part-time employment and sex, 1975(a)

Sex	Full-time	Part-time	All employees
	per cent	per cent	per cent
Male	79	-	79
Female	17	4	21
	96	4	100

(a) The percentages relate to the numbers employed (excluding working proprietors) in the United Kingdom at June, 1975.

PA342 7

Source: Department of Employment

PA342 8

Sales of principal products of the industry by establishments employing 25 or more persons, including sales by establishments classified to other industries, 1974-1975

Does not apply

Purchases by establishments employing 100 or more persons, classified to the industry, 1974 Analysis of returns received, United Kingdom

	Quantity	Value
	- indiane)	£ thousand
Materials for use in production		
Iron and steel in all forms except finished parts, wire and scrap	Th tonnes	
Iron castings	1.1	256
Steel		
Bars and rods (including wire rods), angles, shapes, sections, girders, beams, joists and pillars rolled (not fabricated), including tube rounds and squares	11.3	3,476
Plates and sheets (including electrical sheets)	53	2,267 1,489
Forgings (excluding drop forgings)	ι	714
Other steel products		5,771
Light metals and non-ferrous metals in all forms except finished goods, wire and scrap		11,545
Inorganic and organic chemicals (including gases), chemical mixtures and compounds for specific end uses		1,280
Paint, varnish, lacquers and stains		195
Manufactures wholly or mainly of natural or synthetic rubber, balata and gutta-percha including sheeting, but excluding replacement parts for the firms' own machinery, plant, vehicles, etc.	noldt Mulfort "standu	546
Products wholly or mainly of plastics	the many attacked.	303
Processed and semi-processed items of wood (excluding furniture and packaging materials) i.e. softwood and hardwood sawn or planed; wood and cork manufactures; plywood, blockboard, laminboard and battenboard		177
Components and accessories purchased for incorporation in goods of the firms' own manufacture	a characterization and a state of the	
Electrical machinery e.g. generators, transformers, switchgear, motors, etc.		2,376
Mechanical engineering products not elsewhere specified e.g. ball and roller bearings, gears and gear wheels of metal, precision chains, etc.		12,825
Measuring instruments, gauges and control instruments		796
Lubricating oils and greases (i.e. mineral, animal and vegetable)	danal servera milan	232
Stationery		250
Packaging materials		904
Fuel and electricity		
Derv fuel and motor spirit		103
Fuel oil	Th gal 6,659	981
Gas	Th therms 6,793	485
Electricity	Th kWh	
All other fuels	153,488	1,884
Replacement parts and consumable tools		237
Tyres and other spare parts for the firms' own road vehicles		0.0
Replacement parts for the firms' own machinery, plant and equipment	•	96
Consumable tools (including gauges)		1,304
Other purchases		1,051
TOTAL VALUE OF PURCHASES (other than for merchanting or factoring)		11,815


TABLE 9

PA342 9

TABLE 10	PA342 10
Payments to other organisations for certain services received, 1974 Returns received in respect of establishments with 300 or more employees	

al services received	5,912
irs and maintenance to	
uildings	646
oad goods vehicles	33
lant and machinery	506
: done on materials given out	4,540
r	187
ustrial services received	2,138
of buildings, hire of plant and machinery	207
mercial insurance premiums	472
charges	14
ige, telephone, telegrams, cables and telex	222
sport	
oad	128
ail and other means (excluding postal services)	93
r	1,003

Produced in Wales by Her Majesty's Stationery Office Reprographic Unit, Cardiff Dd.595377 K6 Cdf 116 6/78



Notes

These notes give the main information needed for interpreting the figures in the industry Business Monitors : more detailed information about the censuses is given in a separate Business Monitor-PA 1001 (Introductory Notes) of the Report on the Censuses of Production, 1974 and 1975.

GENERAL INFORMATION

Changes made for 1974 and 1975

The Censuses for 1974 and 1975 are in line with similar inquiries being conducted in other member countries of the European Economic Communities. From 1974, the Census has been extended to include the construction industry. For 1974, establishments with 300 or more employees were asked to provide additional information relating to industrial and nonindustrial services. These include amounts paid :

to other organisations for repairs and maintenance to buildings (including those in respect of rented buildings), road goods vehicles, plant, machinery and other capital equipment

for postage, telephones, telegrams, cables and telex

to other organisations for transport by road, rail or other means (excluding postal services)

In a separate inquiry for 1974, larger firms in each industry were also asked to provide a breakdown of the figure of total purchases (other than purchases of goods for merchanting or factoring). See paragraph on "Purchases".

Suppression of information relating to individual undertakings. The Statistics of Trade Act 1947 provides that-"No individual estimates or returns, and no information relating to an individual undertaking, obtained under the foregoing provisions of this Act shall, without the previous consent in writing of the person carrying on the undertaking which is the subject of the estimates, returns or information, be disclosed except-

(a) in accordance with directions given by the Minister in charge of the government department in possession of the estimates, returns or information to a government department or to the Import Duties Advisory Committee for the purposes of the exercise by that department or committee of any of their functions; or

(b) for the purposes of any proceedings for an offence under this Act or any report of these proceedings."

If a figure involved disclosure the contributor concerned was sometimes asked to give permission for its publication. In the majority of cases this permission was given but when it was refused and in cases where the contributors were not approached the figure has been suppressed, sometimes by combining it in some way with other figures, but sometimes-as in the regional tables by omitting the figure altogether.

Symbols used

The following symbols are used throughout the PA series of **Business Monitors:** not available

- nil or less than half the final digit shown
- figures cannot be shown owing to the risk of disclosing information about individual enterprises
- R revised

Rounding of figures

Figures in the tables have, where necessary, been rounded to the nearest final digit. Where figures have been so rounded the sum of the constituent items may not always agree exactly with the total shown.

Industrial classification

The United Kingdom Standard Industrial Classification (SIC) was first issued in 1948 and was subsequently revised in 1958 and 1968. It exists to promote uniformity and comparability in the official statistics of the United Kingdom. The general principles followed are those of the International Standard Industrial Classification of all Economic Activities of the United Nations Statistical Office but the United Kingdom SIC reflects the organisation and structure of industry and trade as it exists in the United Kingdom. The SIC is a classification by activity and is not a commodity classification. However, an index of all commodity headings for which sales data are provided in the Quarterly Business Monitors, is published as PQ 1000 in the Business Monitor Series.

lishments.

Statistical units

The statistical unit for the purpose of the Censuses is the establishment which is defined in the SIC as the smallest unit which can provide the information normally required for an economic census, for example, employment, expenses, turnover, capital formation. Usually the principal activities carried on in an establishment fall within a single heading of the classification (e.g. steel making or sugar refining). Typically the establishment embraces all the activities carried on at a single address e.g. a farm, a mine, or a factory, including those which are ancillary to the principal activities. Frequently distinct activities characteristic of different industries are carried on at one address, but normally these are not classified separately and the whole establishment is classified according to the main activity. If, however, the required range of data can be provided for each activity, each is taken to constitute a separate establishment. Sometimes activities which are conducted as a single business are carried on at a number of addresses. Where this is so, businesses are asked to provide the full range of separate information in respect of each address, whether or not the activities are different. Their activities may, however, be integrated to such an extent that they constitute a single establishment. In that case the establishment is defined to cover the combined activities at these addresses (termed local units). Separate figures are obtained, however, of employment and net capital expenditure at each unit.

Efforts are made by the Business Statistics Office to ensure, by negotiating with respondents, that the return from an establishment does not cover local units or addresses in more than one of the countries of the United Kingdom.

Further information about the statistical unit appeared in an article "The statistical unit in business inquiries" in Statistical News No. 13 May 1971.

Establishments are asked to exclude from their returns particulars relating to any department not engaged in production e.g. merchanting, transport, warehousing, for which they keep a separate set of accounts. Transfers of goods produced to such departments are treated as sales and respondents are asked to value them as far as possible as if sold to an independent purchaser. Where separate accounts are not kept they are asked to include details of all these activities in their return.

Particulars relating to head offices, which were mainly engaged in the administration of the production units within the scope of the censuses were included. Where more than one return was made the information in respect of the head office was apportioned among them.

For certain purposes in the annual censuses of production (especially the enterprise analyses of Business Monitor PA 1002) related establishments are combined. For these purposes an enterprise group is defined as a business consisting of either a single establishment, or of two or more establishments under common ownership or control. The bringing together of establishments into enterprise groups is also necessary for the purpose of ensuring that there will be no disclosure of the activities of any one enterprise group. Information about the relationship of establishments, the changing structure of groups of companies and about common ownership links is obtained from many sources, including the Stock Exchange Year Book, company reports, press reports and information supplied by individual estab-

THE REGISTER

The register permits a questionnaire to be sent direct to the reporting establishment on which the latter can include information relating to all the manufacturing (or local) units which it comprises

The inquiries provide a major source of information for keeping the register continuously up-to-date and act as a check on its detail and structure. For the establishments on the register which make returns to the quarterly inquiries, the industrial classification is derived from an analysis of their sales of commodities and is reviewed annually. Employment data is entered on the register from returns to the annual censuses of production. In cases where an establishment does not make a return to these inquiries the employment data is based on information provided by the Department of Employment from the annual censuses of employment.

Establishments with 20 or more employees are included in the censuses each year and the information they supply to the census is supplemented by the returns that those of them

with 25 or more employees provide to the quarterly inquiries. Information about establishments with less than 20 employees in most industries is less securely based, but increasing use has been made of data on these small establishments supplied by the Department of Employment. One benefit of using this information is an improvement in the estimates of the number of smaller establishments and enterprises, but there is little effect on other aggregates (e.g. employment, output, net capital expenditure).

Coverage

A return was required in the 1974 and 1975 Censuses from each establishment with 20 or more employees. Each establishment is classified to an industry, as defined in the SIC, whose principal products form the major part of the establishment's sales.

Regions

The regions defined in Table 5 take account of the boundary changes arising out of the Local Government Act 1972 and the Local Government Act (Scotland) 1973. These changes came into effect in April 1974 in England and Wales and May 1975 in Scotland.

TERMS USED IN THE CENSUS REPORT

Average number employed Establishments were required to state the number of persons

on the payroll on average during the year of return, whether full-time or part-time employees. Separate figures were

required for: (a) administrative, technical and clerical employees

(b) all other employees (operatives)

Averages could be calculated from the figures relating to the last week of each calendar month. Establishments were also required to state the number of working proprietors where appropriate and these are included in total employment figures. Outworkers (i.e. persons employed by establishments who worked in their own homes etc. on materials supplied by the establishment) are excluded. The figures include persons engaged on merchanting or factoring and canteen workers where particulars in respect of these activities could not be excluded from the return.

Working proprietors

These include all persons regarded as "self-employed" for national insurance purposes and members of their families who worked in the business without receiving a wage or salary; but such persons who worked less than half the normal number of working hours are excluded. Directors working in the business but not in receipt of a definite wage, salary or commission are included under this heading: directors paid by fee only are not included.

Employees

Administrative, technical and clerical employees include directors in receipt of a definite wage, salary or commission, managers, superintendents and works foremen; research, design employees (other than operatives); draughtsmen, editorial staff, advertising staff, travellers and all office employees.

Operatives include all other classes of employees, that is, broadly speaking, all manual wage earners. They include operatives employed in power stations, transport (including roundsmen), warehouses, stores, shops and canteens, inspectors, maintenance workers and cleaners. Operatives engaged in outside work of erecting, fitting etc. are also included, but outworkers are excluded.

Capital expenditure

Capital expenditure during the year in respect of manufacturing units where production had not started before the end of the year is included in the figures for 1971 to 1975. Establishments were asked not to deduct from the value of capital expenditure amounts received or expected to be received in grants or allowances from the Government or any statutory body or local authority. From 1973, establishments with 100 or more employees were asked to include a total net capital expenditure figure for each calendar year. This represents the cost incurred during the year of new building and other constructional work to be used in connection with the business covered by the return. The value is that charged to capital account during the year of return; it includes expenditure on new buildings and on the extension or reconstruction of old buildings, the value of works of a capital nature carried out by the establishment's own staff and the cost of any newly constructed buildings purchased. Figures shown include any legal charges, stamp duties, agents' commissions, etc.

(b) Land and existing buildings

The items shown are the capital cost of freeholds purchased and the capital cost or premium payable for leaseholds acquired (excluding the value of any assets acquired in taking over an existing business), and the amounts receivable for any freeholds or leaseholds disposed of. The value is that charged to capital account during the year of return.

(c) Plant, machinery and vehicles

The items shown are the value of plant and machinery and of vehicles acquired, both new and second-hand, and the amount received for items disposed of during the year. The value of plant and machinery acquired includes plant, etc., which firms produced for their own use in connection with the business covered by the return. The value of plant, etc., acquired is the expenditure charged to capital account during the year of return less any discounts received, but including the cost of transport and installation. Deductible value added tax is excluded but non-deductible value added tax on motor cars acquired is included. No deduction is made for depreciation, amortization or obsolescence. The proceeds of items disposed of during the year exclude amounts written-off for items scrapped.

Cost of industrial services

Includes amounts payable to other firms for work done on materials supplied by the establishment, payments for repairs and maintenance (including those in respect of rented buildings) and amounts paid to other firms for contracts which have been sublet. Payments to outworkers are excluded.

Cost of non-industrial services

Includes rent of industrial buildings and capital equipment, commercial insurance premiums, bank charges and amounts paid for professional services, postal etc. services, transport, advertising etc. Amounts payable on royalties for the right to use patents, trademarks, copyrights etc., manufacturing and quarrying rights and technical "know-how" are also included.

Gross output

In the calculation of gross output the value of total sales and work done is increased by the rise (or reduced by the fall) during the year in the value of work in progress and goods on hand for sale.

Net output

Net output, a customary census measure, is calculated by deducting from gross output the cost of purchases (reduced by the rise, or increased by the fall, during the year of stocks of materials etc.) and the cost of industrial services received, and where applicable, duties etc.

Net output per head

The figures of net output per head are derived by dividing the net output by the average number of persons employed (full and part-time) on all activities covered by the returns, including operatives, administrative, technical and clerical employees and working proprietors, but excluding outworkers.

Gross value added at factor cost

Gross value added at factor cost is calculated by deducting from net output the cost of non-industrial services (e.g. rent of buildings and capital equipment, commercial insurance premiums, bank charges and amounts paid for professional services, post office services, transport and advertising), rates (excluding water rates) and the cost of licensing motor vehicles. This estimate of gross value added approaches more closely than census net output to the definition of net output or value added in national accounts statistics.

Gross value added at factor cost per head

The figures of gross value added at factor cost per head are derived by dividing the gross value added by the average number of persons employed (full and part-time) on all activities covered by the returns, including operatives, administrative, technical and clerical employees and working proprietors, but excluding outworkers.

Purchases

Purchases include the cost of raw materials, components, semi-manufactured goods and workshop materials; of replacement parts and consumable tools not charged to capital account; of packaging materials of all types; of stationery and printed matter; of fuel, electricity and water; of materials to be used by the establishment or given out to other establishments for the production of machinery or other capital items for the establishment's own use; of materials for use by the establishment when working on goods supplied by customers; and of food, etc. for any canteen covered by the establishment's return. Transfers of goods to the establish ment from another department of the same firm not covered by the establishment's return are included at a cost corresponding to the estimated selling value recorded by the other department. Amounts payable to transport firms or credited to the firm's own transport department for delivery of materials are excluded, as are all purchases of machinery and plant charged to capital account. Purchases of goods for merchanting or factoring have been collected separately since 1973. The

factoring have been collected separately since 1973. The values shown exclude VAT. They include, in addition to the actual purchase price, the value of packaging material charged to the establishment. The value of returned goods or packaging material returned to suppliers and any trade discounts are excluded. Materials purchased duty-paid are included at their duty-paid value, less any drawback, rebate, etc. The cost of transport is included only if it is included with the purchase price in the firm's accounts. Imported goods are included at their full delivered cost. If in the firm's accounts the transport from docks or airport is not included in the cost of goods purchased, the cost is entered at c.i.f. plus duty (if applicable). Leasing, renting and hire purchase charges are excluded.

The information shown in Table 9 was obtained in an inquiry carried out as a supplement to the Census of Production for 1974, in which the larger firms in each industry were asked to provide a breakdown of the figure of total purchases (other than purchases of goods for merchanting or factoring) that they contributed to the Census. No establishment with fewer than 25 employees was asked to contribute to the inquiry; and this exemption limit was raised to exclude establishments with fewer than 50 or 100 employees, in those industries in which exempted establishments were estimated to account for less than 15 per cent of the industry's total purchases. A breakdown of purchases similar to that sought in the 1974 inquiry was previously obtained as part of the Censuses of Production for 1963 and 1968, and results were published in Table 10 of the Industry Reports of those Censuses.

Sales of goods produced, work done and industrial services rendered

Sales for the purposes of the annual censuses means deliveries on sale of goods made by establishments in the United Kingdom covered by the inquiry. Sales of goods made for these establishments by outworkers or by other establishments from materials given out to them are included; as also are sales of waste products. Any new building work and machinery or other capital items produced by establishments for hiring out or leasing are regarded as sales, the value included in the return being that adopted in the establishment's capital asset accounts. Forward sales and canteen takings are excluded. All sales in the period of the inquiry are included irrespective of when the goods were manufactured. Goods produced in one establishment and transferred either to ancillary departments not engaged in production and for which there are separate accounts, or to another establishment of the same firm not covered by the return, are treated as sales by the producing establishment and valued as far as possible as if they had been sold to an independent purchaser. Goods transferred to wholesale or retail selling organisations, for which separate accounts are kept are valued on the same basis.

The value shown for sales is the "net selling value" defined as the amount (excluding value added tax) charged to customers whether on an ex-works or delivered basis, after any trade discounts and agents' commissions have been deducted. The cost of packing materials less allowance for returnable cases is included. In industries where products attract Excise Duty the value stated is usually inclusive of duty if sold duty-paid and exclusive of duty if sold in bond or exported.

Figures for work done represent the amount charged for work carried out on materials supplied by a customer and include repair work. Within certain industries this heading covers a wide variety of activities. For example, within the food sector—butter packed on commission; within the textile industries—making up of garments, fur dressing and textile finishing; within printing and publishing—preparatory work on type-setting, block making and binding. Work done is also significant in the electrical machinery and heavy engineering industries, covering erection, installation and repair and jobbing work. Other activities within this heading include exploration work, research and development, glass cutting and dressing and planing of timber. Industrial services rendered includes repairs and maintenance, installation work, and technical research and studies rendered to other organisations.

Capital goods produced for establishments' own use

This includes all work carried out during the year by the establishments' own staff for their own use, which was of a capital nature.

Non-industrial services rendered

Includes rents received for commercial and industrial buildings, amounts charged for hiring out plant, machinery and other goods and amounts charged to other organisations for the provision of transport. Also includes amounts received for the right to use patents, trademarks, copyrights etc., manufacturing and quarrying rights and technical "know-how"; revenue from such staff facilities as canteens is also included.

Goods merchanted or factored

Merchanted goods are those (excluding canteen sales) sold without having been subjected to any manufacturing process by the seller.

Stocks and work in progress

Values are given of stocks of goods on hand for sale and of materials, stores and fuel, at the end of the year of return and of the change during the year, including any stocks of goods held for merchanting or factoring. Work in progress is defined as materials which have been partially processed by the establishment but which are not usually sold or transferred to another establishment without further processing. The values include the cost of materials consumed and labour used, together with a margin of overhead costs and profits. Progress payments made to sub-contractors are excluded and progress payments received from other organisations are not deducted.

Wages and salaries

These are amounts paid during the year to operatives and to administrative, technical and clerical employees. Payments to working proprietors, whether called salaries or not, are excluded. The values shown include all overtime payments, bonuses and commissions, whether paid regularly or not, and no deduction is made for income tax, insurances, contributory pensions etc. The value of redundancy payments less any amounts reimbursed from Government sources is included. The value of any payments in kind, travelling expenses etc. is excluded.

Remuneration paid to outworkers

The remuneration paid to outworkers (i.e. persons employed by the establishment who do their work in their own homes) is generally on a piece-work basis. Only amounts paid to outworkers whose names appear on the establishment's payroll are included. Amounts paid to outworkers by subcontractors are excluded.

Employers' insurance and welfare contributions

This item includes employers' contributions to national insurance and graduated pensions (and/or earnings related basic contributions under the Social Security Act, 1973) as well as commercial insurance premiums to provide pensions, superannuation or other retirement benefits, sickness benefits, personal accident benefits, disability or death benefits for employees or former employees or their dependants. Contributions to the running costs of canteens, social centres, children's holiday homes, etc. for employees, former employees and their dependants are also included.

© Crown copyright 1978

Her Majesty's Stationery Office

Government Bookshops

49 High Holborn, London WC1V 6HB 13a Castle Street, Edinburgh EH2 3AR 41 The Hayes, Cardiff CF1 1JW Brazennose Street, Manchester M60 8AS Southey House, Wine Street, Bristol BS1 2BQ 258 Broad Street, Birmingham B1 2HE 80 Chichester Street, Belfast BT1 4JY

Government publications are also available through booksellers

Extracts from this publication may be reproduced provided the source is acknowledged. Proposals for complete reproduction should be addressed to the Librarian, Business Statistics Office, Newport, Gwent NPT 1XG Ordnance and small arm