

## **BUSINESS MONITORS**

### SPECIAL NOTE FOR PURCHASERS

The Business Statistics Office, aided by industry and commerce, provides a great deal of the statistical data required by Government for monitoring the economy.

Much of this data is published in the form of Business Monitors, giving information about production, sales, employment and investment.

Full details of the range of Business Monitors are available in the form of a Business Monitor brochure, which can be obtained from the Librarian, Business Statistics Office, Government Buildings, Cardiff Road, Newport, Gwent, NP9 1XG. Telephone (0633) 2222973. Telex 497121 and 497122; answer back BSONPT G.

#### **Standing Order Service**

Placing a standing order with HMSO Books enables a customer to receive future editions of this title and/or other titles in this series automatically as published.

This saves the time, trouble and expense of placing individual orders and avoids the problem of knowing when to do so.

For details please write to HMSO Books (PC 13A/1), Publications Centre, PO Box 276, London SW8 5DT (or telephone 01-211 0363 for standing orders) and quoting reference X30.02.10.

The standing order service also enables customers to receive automatically as published all material of their choice which additionally saves extensive catalogue research. The scope and selectivity of the service has been extended by new techniques, and there are more than 3,500 classifications to choose from. A special leaflet describing the service in detail may be obtained on request.

# PA210

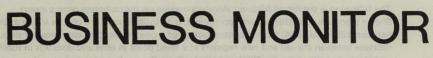
A publication of the Government Statistical Service

# Report on the **Census of Production** 1986

# Extraction and preparation of metalliferous ores

Presented by the Secretary of State for Trade and Industry to Parliament in pursuance of the Statistics of Trade Act 1947 (10 & 11 Geo.6 Cha.39 sec 7)

**Department of Trade and Industry Business Statistics Office** 



#### BUSINESS MONITORS MAKING UP THE COMPLETE CENSUS REPORT

The following is the list of Business Monitors making up the complete census report.

Shown alongside each title, where appropriate, is an indication of the change in the estimated employment in that industry that has arisen, between 1983 and 1984, from the introduction of a new, more up to date, register of businesses. The change shown reflects the increase or decrease between the old and new registers at a fixed point in time and does not in itself give any indication of the growth or contraction within any industry between 1983 and 1984. Over all manufacturing industry there was an increase between the two registers of 1.3%. Changes for individual industries have arisen not only from the addition of extra, mainly small, units but also from the reclassification of some small units from one industry to another.

Since estimates of census variables, based on register employment, are made for small establishments which are not required to complete census forms, the change will affect much of the data contained in the reports. This should be taken into account in interpreting the figures.

Employment

percentage

13

0

-3

variation PA1001 Introductory notes PA111 Coal extraction and manufacture of solid fuels PA120 Coke ovens PA130 Extraction of mineral oil and natural gas PA140 Mineral oil processing PA161 Production and distribution of electricity PA162 Public gas supply PA170 Water supply industry Extraction and preparation of metalliferous ores PA210 38 PA221 Iron and steel industry -1 PA222 Steel tubes Drawing, cold rolling and cold forming of steel PA223 -2 PA224 Non-ferrous metals industry 0 PA231 Extraction of stone, clay, sand and gravel -18 Extraction of miscellaneous minerals (including salt) PA239 -6 PA241 Structural clay products -1 PA242 Cement, lime and plaster 0 Building products of concrete, cement or plaster PA243 -9 PA244 Asbestos goods 0 Working of stone and other non-metallic minerals PA245 -2 PA246 Abrasive products -6 PA247 Glass and glassware 2 PA248 Refractory and ceramic goods PA251 Basic industrial chemicals PA255 Paints, varnishes and printing ink PA256 Specialised chemical products mainly for industrial and agricultural purposes PA257 Pharmaceutical products PA258 Soap and toilet preparations PA259 Specialised chemical products mainly for household and office use 0 PA260 Production of man made fibres 0 PA311 Foundries PA312 Forging, pressing and stamping 0 PA313 Bolts, nuts, etc; springs; non-precision chains; metals treatment 0 PA314 Metal doors windows etc 2 Hand tools and finished metal goods PA316 -1 PA320 Industrial plant and steelwork 4 PA321 Agricultural machinery and tractors PA322 Metal-working machine tools and engineers' tools PA323 Textile machinery 0 PA324 Machinery for the food, chemical and related industries; process engineering contractors 2 PA325 Mining machinery, construction and mechanical handling equipment 3 PA326 Mechanical power transmission equipment 14 PA327 Machinery for printing, paper, wood, leather, rubber, glass and related industries; laundry and dry cleaning machinery \_4 PA328 Miscellaneous machinery and mechanical equipment 0 PA329 Ordnance, small arms and ammunition 0 PA330 Manufacture of office machinery and data processing equipment 7 PA341 Insulated wires and cables 2 PA342 Basic electrical equipment PA343 Electrical equipment for industrial use, and batteries and accumulators 3 PA344 Telecommunication equipment, electrical measuring equipment, electronic capital goods and passive electronic components 2 PA345 Miscellaneous electronic equipment 3 PA346 Domestic-type electric appliances

PA347 Electric lamps and other electric lighting equipment

PA351 Motor vehicles and their engines

PA352 Motor vehicle bodies, trailers and caravans

London: Her Majesty's Stationery Office

2

#### BUSINESS MONITORS MAKING UP THE COMPLETE CENSUS REPORT (continued)

Motor vehicle parts PA353 PA361 Shipbuilding and repairing Railway and tramway vehicles PA362 PA363 Cycles and motor cycles PA364 Aerospace equipment manufacturing and repairing PA365 Miscellaneous vehicles PA371 Measuring, checking and precision instruments and apparatus PA372 Medical and surgical equipment and orthopaedic appliances PA373 Optical precision instruments and photographic equipment PA374 Clocks, watches and other timing devices PA411 Organic oils and fats PA412 Slaughtering of animals and production of meat and by-products PA413 Preparation of milk and milk products PA414 Processing of fruit and vegetables Fish processing PA415 PA416 Grain milling Bread, biscuits and flour confectionery PA419 PA420 Sugar and sugar by-products PA421 Ice-cream, cocoa, chocolate and sugar confectionery PA422 Animal feeding stuffs PA423 Starch and miscellaneous foods PA424 Spirit distilling and compounding PA426 Wines, cider and perry Brewing and malting PA427 PA428 Soft drinks PA429 Tobacco industry PA431 Woollen and worsted industry PA432 Cotton and silk industries PA433 Throwing, texturing, etc. of continuous filament yarn PA434 Spinning and weaving of flax, hemp and ramie PA435 Jute and polypropylene yarns and fabrics PA436 Hosiery and other knitted goods PA437 Textile finishing PA438 Carpets and other textile floorcoverings PA439 Miscellaneous textiles PA441 Leather (tanning and dressing) and fellmongery PA442 Leather goods Footwear PA451 PA453 Clothing, hats and gloves PA455 Household textiles and other made-up textiles PA456 Fur goods PA461 Sawmilling, planing, etc. of wood PA462 Manufacture of semi-finished wood products and further processing and treatment of wood Builders carpentry and joinery PA463 PA464 Wooden containers PA465 Miscellaneous wooden articles PA466 Articles of cork and plaiting materials, brushes and brooms PA467 Wooden and upholstered furniture and shop and office fittings PA471 Pulp, paper and board PA472 Conversion of paper and board PA475 Printing and publishing PA481 Rubber products PA483 Processing of plastics PA491 Jewellery and coins PA492 Musical instruments PA493 Photographic and cinematographic processing laboratories PA494 Toys and sports goods PA495 Miscellaneous manufacturing industries PA500 Construction PA1002 Summary tables

Employment percentage variation -2 0 0 0 4 0 -5 0 -4 -7 14 0 -2 -5 2 0 2 0 -1 0 -2 3 -3 -3 0 3 3 -5 8 2 7 -2 -27 -17 -4 -5 -6 7 3 -1 -5

67

#### PA210 EXTRACTION AND PREPARATION OF METALLIFEROUS ORES

PA210

The information in this report relates to establishments classified to the Extraction and preparation of metalliferous ores industry, Group 210 in the Standard Industrial Classification Revised 1980. The industry Group covers the following Activity Heading:-

#### 2100 Extraction and preparation of metalliferous ores

lining and extraction of metalliferous ores and their preparation (e.g. crushing, concentrating, washing). Preparation of indigenous or imported ores at separately identifiable establishments is included.

For a full description of the 1980 classification see Standard Industrial Classification Revised 1980, obtainable from Her Majesty's Stationery Office, price £3.95

> In interpreting the data in the tables it is essential to bear in mind the notes and definitions which commence on page 5.

#### LIST OF CONTENTS

OF CONTE		Page
Explanator	ry notes and definitions	5–7
Table 1	Output and costs, 1982–1986	8
Table 2	Capital expenditure, 1982–1986	2000 bits visite 9
Table 3	Stocks, 1982–1986	9
Table 4	Employment, labour costs, output, net capital expenditure and stocks and work in progress by size of total employment, 1986	10–11
Table 5	Percentage analysis of twelve-month periods covered by returns received for the 1986 Census by number of returns and total employment	and the second s
Table 6	Operating ratios, 1982–1986	12

# EXPLANATORY NOTES AND DEFINITIONS

#### INTRODUCTION

These notes give basic information to help with the interpretation of tables in this Industry Report. More general information about the Census is given in a separate Business Monitor Report on the Census of Production, Introductory Notes (PA1001)

Since 1980 Censuses have been conducted on the Standard Industrial Classification Revised 1980 (SIC(80)). The Standard Industrial Classification exists to promote uniformity and comparability in the official statistics of the United Kingdom. The SIC(80) is the result of an attempt to align the United Kingdom classification with the General Industrial Classification of Economic Activities within the European Communities (NACE). It is based on activity rather than commodities produced. A full description of SIC(80) is given in Standard Industrial Classification Revised 1980. obtainable from Her Majesty's Stationery Office, price £3.95.

#### REPORTING UNIT

As far as possible the reporting unit in respect of which information is collected is one whose activities fall within a single activity heading of the classification and which is situated at a single geographical location. Frequently, however, the information required cannot be provided on this basis. Where information covering a mixture of activities is all that is available, the unit is classified according to the main activity. Where a unit operates at a number of locations and the full range of information is not available for each location, the reporting unit is deemed to cover a number of locations. In most cases, separate information on employment and net capital expenditure is obtained for each location (local unit) in order to enable regional data to be compiled. The reporting unit, usually called the establishment is therefore defined as the smallest unit for which the information normally required in a production census can be provided.

Establishments are asked to exclude from their returns particulars relating to ancillary departments not engaged in production (such as merchanting or factoring organisations, transport organisations, canteens and warehouses) for which separate accounts are kept. Transfers of goods produced to such departments are treated as sales, valued as far as possible as if sold to an independent purchaser. Where separate accounts are not kept. establishments are allowed to include details in their returns. Establishments are asked to include details relating to head offices engaged mainly in the administration of production units within the scope of the Census. Where head office activity covers more than one return, details are included in the principal return

#### THE REGISTER

5. A register of production units throughout the United Kingdom is held on the BSO computer and provides the basis for BSO inquiries to the production sector. For each unit the register contains identification particulars and information about that unit's units in common ownership, its industrial classification, the nationality of its parent and location indicators for regional analyses. Regional and size analyses of manufacturing units are published in Business Monitor PA1003 - Analyses of United Kingdom Manufacturing (Local) Units by Employment Size. During 1984, for production inquiries, the BSO moved to an updated register which makes fuller use of information obtained from HM Customs and Excise VAT records

The annual Census and other inquiries provide a major source of information for updating and checking the register. For establishments on the register making returns to the Quarterly Sales nquiry, industrial classification is reviewed annually and is derived from an analysis of their commodity sales. Employment data are provided by the Quarterly Sales Inquiry and the Census of Production. Where establishments on the register do not make returns to these inquiries, employment is based mainly on information provided by the Department of Employment from Censuses of Employment. New additions to the register are obtained from various sources including HM Customs and Excise VAT records and Censuses of Employment.

#### COVERAGE

The Census covers United Kingdom establishments engaged in industrial production, i.e. mining and quarrying, manufacturing, construction, and gas, electricity and water supply industries (Divisions 1 to 5 of SIC(80)). Establishments in the Channel Islands and the Isle of Man are excluded.

Under the sampling arrangements agreed for the 1986 Census, forms were despatched to all establishments with 100 or more employed and, for most production industries, samples of 1 in 4 and 1 in 2 respectively being taken for establishments in the 20 to 49 and 50 to 99 employment size bands. For industries where there were few units in the sample size band or where response in earlier years was poor, it was necessary to increase the sample. About 16,200 forms were despatched to production establishments in the United Kingdom for the 1986 Census.

# PERIOD COVERED

ESTIMATION

11 Within employment size groups in each industry the "average per head" is calculated for each census variable by dividing the total returned value for each variable by the total returned employment. This value is multiplied by the employment thought to exist in each non-responding or unselected establishment to yield an estimated value for that establishment. Estimates for items not collected on the shorter form are made in a similar way using returned employment.

The accuracy of the totals produced by adding together 12 estimates and returned data is mainly dependent on two measures. The first of these is the extent to which establishments making satisfactory returns account for the overall total for any heading. In practice a measure of this is normally taken to be the employment of establishments making satisfactory returns expressed as a percentage of the total estimated employment (this is given in footnote (a) to Table 1). Thus the accuracy of data published in an Industry Report where 95 per cent of the employment in the industry is covered by returns made, will, in general, be better than that in an Industry Report where the coverage is only 70 per cent.

13 clearly marked.

INDIVIDUAL UNDERTAKINGS 14 that:

"The following provisions shall have effect with respect to any report, summary or other communication to the public of information obtained under the foregoing provisions of this Act -

15 Figures which would be likely to disclose particulars relating to an individual undertaking are not published unless the contributor has given written consent for their publication.

CHANGES MADE FOR 1986 equipment

SYMBOLS USED **Business Monitors:** 

-	nil or
*	figure
	inform
R	revise

Establishments were asked to make returns for the calendar year 1986 but, where this was not possible, returns for business years ending between 6 April 1986 and 5 April 1987 were accepted Returns covering fewer than twelve months were accepted for businesses which had started or ceased trading during the year.

10. All published Census results include estimates for nonresponders, unsatisfactory returns and establishments not selected for the Census. Estimates are also made for items not covered on the shorter form sent to smaller establishments.

The second measure is the extent to which individual headings in an Industry Report are related to employment. Thus an estimate of total earnings which bears a close relationship to total employment is likely to be more accurate than an estimate of capital expenditure where the relationship to employment is not so

SUPPRESSION OF INFORMATION RELATING TO Sub-section 9(5)(b) of the Statistics of Trade Act 1947 states

in compiling any such report summary or communication the competent authority shall so arrange it as to prevent any particulars published therein from being identified as being particulars relating to any individual person or undertaking except with the previous consent in writing of that person or the person carrying on that undertaking, as the case may be; but this provision shall not prevent the disclosure of the total quantity or value of any articles produced, sold or delivered; so, however, that before disclosing any such total the competent authority shall have regard to any representations made to them by any person who alleges that the disclosure thereof would enable particulars relating to him or to an undertaking carried on by him to be deduced from the total disclosed

The 1986 Census, like that for 1985, was a slimline one. Additional questions were asked for numbers of computer employees, costs of computer equipment purchased and, for larger establishments only, costs of hiring, leasing or renting computer

17. The following symbols are used throughout the PA series of

#### vailable

less than half the final digit shown es cannot be shown owing to the risk of disclosing nation about individual enterprises

#### ROUNDING OF FIGURES

Figures in the tables have been rounded to the nearest final digit where necessary and, in these instances, the sum of the constituent items may not always agree exactly with the total chown

EXPLANATION OF TERMS USED IN THE CENSUS REPORT The notes and definitions given in this section are based on 19 the instructions given to respondents as to the way in which returns were to be completed.

#### CAPITAL EXPENDITURE

This represents the value charged to capital account together with any other amounts which ranked as capital items for taxation purposes during the year to which each establishment's return related. The value is inclusive of any amounts received or expected to be received in grants and/or allowances from government sources, statutory bodies or local authorities. Where expenditure is spread over more than one Census year, payments are included in the years in which they were made. Capital expenditure during the year in respect of production units where production had not started before the end of the year and the value of CAPITAL GOODS PRODUCED FOR ESTABLISHMENTS' OWN USE by establishments' own staff are included. The value of any assets acquired in taking over an existing business are excluded. figures include non-deductible VAT but exclude deductible VAT. No allowance is made for depreciation, amortisation or obsolescence.

#### on LAND AND EXISTING BUILDINGS a

21. This represents the value of freeholds and the value or premium payable or receivable for leaseholds acquired or disposed The figures for acquisitions include architects' and surveyors' fees, legal fees, stamp duties, agents' commissions and Land Registry fees The figures for disposals are net of any such professional fees pavable.

#### ON NEW BUILDING WORK b.

This represents the value of new building and other construc-22. tional work such as the extension and reconstruction of old buildings, and the value of any newly constructed buildings acquired. The figures include architects' and surveyors' fees, lega fees, stamp duties, agents' commissions and Land Registry fees.

c. on PLANT AND MACHINERY, VEHICLES

23. This represents the value of new and second-hand plant and machinery and vehicles acquired or disposed of. The figures for acquisitions are net of any discounts received but include the cost of transport and installation and Customs and Excise car tax. The figures for disposals exclude amounts written off for capital assets which are scrapped.

CAPITAL GOODS PRODUCED FOR ESTABLISHMENTS' OWN USE

This represents the value of all work of a capital nature 24 carried out during the year by the establishments' own staff for use in the businesses covered by the returns.

#### COST OF INDUSTRIAL SERVICES RECEIVED

This includes amounts payable to other organisations for 25 work done on materials supplied by the establishment completing the return, for repairs and maintenance including those in respect of rented buildings, and for contracts which have been sublet. Direct payments to outworkers and amounts charged to capital account are excluded

#### COST OF NON-INDUSTRIAL SERVICES RECEIVED

26. This includes commercial insurance premiums, bank charges and amounts payable to other organisations for the hire of vehicles, plant and machinery, for the rent of industrial and commercial buildings, for the services of accountants, auditors, agents, solicitors and surveyors other than in connection with the acquisition or disposal of capital assets, for postal and telecommunications services, for carriage by all forms of transport within the United Kingdom, for advertising, market research etc., for the right to use patents, trade marks, copyrights etc., for manufacturing and quarrying rights and technical 'know-how'. Interest payments and amounts payable for sea and air freight on goods exported on materials and fuel imported are excluded.

EMPLOYERS' NATIONAL INSURANCE CONTRIBUTIONS ETC. 27 This includes employers' national insurance contributions under the Social Security Pensions Act 1975, commercial insurance premiums for policies providing pensions, superannuation or other retirement benefits, sickness benefits, personal accident benefits, disability benefits or death benefits for employees, including former employees, or their dependants. Also included are contributions to canteens social centres children's and holiday homes etc and the cost of supplying luncheon vouchers.

#### EMPLOYMENT

This is the average number of ADMINISTRATIVE. TECHNICAL AND CLERICAL EMPLOYEES and OPERATIVES on the payroll and the number of WORKING PROPRIETORS employed during the year of return. Full-time and part-time employees are included but outworkers (i.e. people who worked in their own homes on materials supplied by establishments) and casual employees such as jobbers are excluded. The average number of employees returned by individual establishments may have been calculated by for example, the average of the number of employees on the payroll for the last week of each calendar month.

#### ADMINISTRATIVE, TECHNICAL AND CLERICAL EMPLOYEES

This includes directors who received a definite wage, salary or 29. commission, managers, foremen, draughtsmen, editorial and advertising staff, travellers, all office employees and research and design employees other than operatives.

#### OPERATIVES

30. This includes all manual wage earners including operatives in power stations, operatives engaged in outside work of erecting, fitting, etc., inspectors, maintenance workers and cleaners. Staff engaged in transport (including roundsmen) and employed in warehouses, stores, shops and canteens are, in general, excluded,

#### WORKING PROPRIETORS C.

31. These are people who are regarded as self-employed for national insurance purposes, members of their families who worked in the business without receiving a definite wage or salary for at least half the normal working hours and directors who worked in the business but did not receive a definite wage, salary or commis sion. Part-time directors paid by fee only and directors who received a definite wage, salary or commission are excluded.

#### GROSS OUTPUT

This is calculated by increasing (or decreasing) the value of TOTAL SALES AND WORK DONE by the rise (or fall) during the year of WORK IN PROGRESS and GOODS ON HAND FOR SALE

#### GROSS VALUE ADDED AT FACTOR COST

33. This is calculated by deducting from NET OUTPUT the COST OF NON-INDUSTRIAL SERVICES RECEIVED, RATES and the cost of LICENSING OF MOTOR VEHICLES. This estimate of gross value added approaches more closely than NET OUTPUT the definition of net output or value added in national accounts statistics.

GROSS VALUE ADDED AT FACTOR COST PER HEAD This is calculated by dividing GROSS VALUE ADDED AT FACTOR COST by total EMPLOYMENT.

#### NET CAPITAL EXPENDITURE

This is calculated by adding to the value of NEW BUILDING 35 WORK acquisitions less disposals of LAND AND EXISTING BUILDINGS, VEHICLES and PLANT AND MACHINERY.

#### NET OUTPUT

This is a traditional census measure calculated by deducting 36. from GROSS OUTPUT the cost of PURCHASES OF MATERIALS FOR USE IN PRODUCTION AND PACKAGING AND FUEL and PURCHASES OF GOODS FOR MERCHANTING OR FACTORING, the COST OF INDUSTRIAL SERVICES RECEIVED and is adjusted for net duties and levies etc. where applicable. Purchases are adjusted for changes during the year of STOCKS OF MATERIALS, STORES AND FUEL.

#### NET OUTPUT PER HEAD

37. This is calculated by dividing NET OUTPUT by total EMPLOYMENT.

#### NON-INDUSTRIAL SERVICES RENDERED

This includes amounts charged for the hire of vehicles, plant 38. and machinery, for the rent of industrial and commercial buildings, for the right to use patents, trade marks, copyrights etc., for manufacturing and quarrying rights, for technical 'know-how' and for the provision of transport to other organisations. It also includes revenue from staff facilities such as canteens.

#### OPERATING RATIOS

These ratios are calculated using industry totals, i.e. including 39. the estimates for establishments not responding to or not selected for the Census. Respondents are able to compare the ratios for their own businesses with those for the industry as a whole

PURCHASES OF MATERIALS FOR USE IN PRODUCTION, AND ACKAGING AND FUEL. PURCHASES OF GOODS FOR MERCHANTING OR FACTORING

These include the cost of raw materials, components, semi-40. manufactured goods and workshop materials, replacement parts and consumable tools not charged to capital account, packaging materials of all types, stationery and printed matter, fuel, electricity and water, materials of all types used by the establishments or given out to other establishments for the production of machinery or other capital items for the establishments' own use and materials for use by the establishments when working on goods supplied by customers. The figures exclude VAT, purchases of machinery and plant, which are included in CAPITAL EXPENDITURE, and amounts payable to transport firms or credited to establishments' own transport departments for delivery of materials. The figures are net of the value of goods or packaging materials returned to suppliers and trade discounts receivable. Materials purchased duty-paid are included at their duty-paid value less drawbacks rebates etc. Imported goods are included at their full delivered cost. the transport from docks or airport of imported goods is not included in the cost of goods purchased, the cost is entered at cif plus duty, if applicable. Transfers of goods to an establishment from other departments of the organisation not covered by the return are included at the estimated selling value recorded by the other departments

#### REMUNERATION PAID TO OUTWORKERS

This represents amounts paid to outworkers i.e. people who 41 do work in their own homes generally on a piece-work basis, whose names appear on establishments' payrolls. Amounts paid to outworkers by subcontractors are included in the COST OF INDUSTRIAL SERVICES RECEIVED. Estimates are not made for remuneration of outworkers for establishments not completing Census returns.

#### SALES OF GOODS PRODUCED

42. This represents deliveries on sale of goods produced by establishments in the United Kingdom coming within the scope of the Census irrespective of whether or not they were produced in the year of the return. It also includes sales of goods made for establishments from materials given out by them to other organisations or to outworkers and sales of waste products and residues. The value of sales is the 'net selling value', i.e. the amount charged to customers whether valued 'ex-works' or 'delivered' less VAT, trade discounts, agents' commissions, etc. and allowances on returned goods. Where products attract Excise duty, the value is nclusive of duty if goods are sold 'duty-paid' and exclusive of duty if goods are sold in bond or exported. The cost of packaging materials less allowances for returnable containers is included. Sales of fixed assets and exceptional receipts are excluded. Transfers of goods produced by an establishment to departments not covered by the return (including other establishments in the same enterprise group) are treated as sales, valued as if sold to an independent purchaser

#### STOCKS

This represents the value of goods on hand for sale, including 43 goods for merchanting or factoring and of materials, stores and fuel held by establishments coming within the scope of the Census, whether held in the United Kingdom or abroad. Values include any duty payable but exclude VAT.

#### WAGES AND SALARIES

44. This represents amounts paid during the year to ADMINISTRATIVE, TECHNICAL AND CLERICAL EMPLOYEES and to OPERATIVES. All overtime payments, bonuses, commissions, holiday pay and redundancy payments, less any amounts reimbursed for this purpose from government sources, are included. No deduction is made for income tax or employees' national insurance contributions etc. Payments to WORKING PROPRIETORS, payments in kind, travelling expenses, lodging allowances etc. and EMPLOYERS' NATIONAL INSURANCE CONTRIBUTIONS ETC. are excluded.

#### WORK DONE AND INDUSTRIAL SERVICES RENDERED

This includes amounts charged for work carried out including that done by sub-contractors on customers' materials including amounts charged by establishments for materials supplied by them in the course of such work and for industrial services such as repairs and maintenance, installation work and technical research and studies rendered to other organisations. For certain industries this heading covers a wide variety of activities, for example, butter packed on commission in the food industries, making up of garments, fur dressing and textile finishing in the textile industries, and preparatory work on typesetting, block making and binding in the printing and publishing industries. Work done is an important part of the activities of the electrical machinery and heavy engineering industries, and includes erection, installation and repair and jobbing work.

#### WORK IN PROGRESS

46 This represents materials which have been partially processed and are awaiting further processing before being sold or transferred. Progress payments made to sub-contractors are excluded and progress payments received from other organisations are not deducted

7

6

#### TABLE 1

Output and costs, 1982-1986 All United Kingdom establishments classified to the industry (a)

A REAT IS A REPORT OF THE PROPERTY OF	Unit	1982	1983	1004	1005	1000
10. Det week ser distantions dien		1982	1983	1984	1985	1986
Enterprises	Number	32	32	14(b)	14	15
Establishments		34	34	15(b)	14	15
Sales of goods produced	£ million	25.2	23.4(c)	40.9(c)	33.3	20.0
Work done and industrial services rendered	each eachdolaid mar a na ann ann an	naante roluira Merceloriztiko	The figures are a shell incess to be a submand	ery of magnials. singunglandschin suns States	sector for delivery sector parale occurse destruction was	
Capital goods produced for establishments' own use		0.1	0.4	0.8(d)	0.4(d)	3.4
Non-industrial services rendered	entral area and area			(d)	(d)	0.2
Goods merchanted or factored		TAL GODOS	(c)	(c)	cobleconstant	1.4
Total sales and work done		25.3	23.8	41.7	33.7	25.0
Value of outward transport on goods sold :- by establishments' own staff		rational Trib				
by other organisations		0.6	1.8	0.2	0.4	0.2
ncrease during the year, goods on hand for sale	a inter particul 	-2.2	-0.2	-0.1	3.4	0.2
Gross output		23.7	25.4	41.8	3.4 37.4	25.3
Purchases of materials for use in pro-		25.7	23.4	41.0	37.4	23.3
luction, packaging and fuel	et engrande and	5.3	5.8(e)	12.3	15.4(f)	9.9
Purchases of goods for merchanting or actoring			(e)	untile golineos m Gostes vetil ton	ne United Kingdo Sve of whether or	1.4
ncrease during the year, stocks of naterials, stores and fuel	hall	0.3	-0.1	0.1	0.9	-0.4
Cost of industrial services eceived	neers nonations to at a symptot	1.1	0.2	1.3	(f)	6.3
Net output	ne pad land	16.9	19.3	28.3	23.0	7.3
otal employment	Thousand	1.2	1.2	1.4	1.5	1.0(g)
Net output per head	f	13,938	15,587	19,781	15,421	7,348
Cost of non-industrial services eceived						
Hire of vehicles, plant and machinery	£ million	0.1	0.1	0.3	0.7	0.3(h)
Rents of industrial and commercial buildings	651,000,000	ann ris <u>D</u> ann	partition and	a et toblet fridadi	n in suis- arts sti	and the second
Commercial insurance premiums	e de <b>n</b> in de la c	0.4	0.7	1.0	1.2	0.9
Bank charges		THE REAL POINT	ven sis-istei (ei	star ( inter-top and		ada-na bla <u>n</u> i na
Other non-industrial services		1.9	2.9	1.3	2.5	1.3
icensing of motor vehicles	10 "	anikation <del>s</del> tor	26 Pha	A home - operation	The man Bally	MARKINA BA
ates, excluding water rates	in an	0.4	0.3	0.3	0.4	0.3
Gross value added at factor cost		14.1	15.3	25.4	18.2	4.4
Gross value added at factor cost per head	f	11,619	12,365	17,797	12,193	4,486

(a) Satisfactory returns accounted for 93 per cent of the employment within the industry in 1986.

(b) Use of a new register of businesses of 1984 has affected the number of enterprises and establishments. Further information is given on page 2.

(c) Goods merchanted or factored included in sales of goods produced.

(d) Non-industrial services rendered included in capital goods produced for establishments' own use.

(e) Purchases of goods for merchanting or factoring included in purchases of materials for use in production, and packaging and fuel.

(f) Cost of industrial services received included in purchases of material for use in production, and packaging and fuel.

(g) Returned figures gave a total of 1 employee directly employed for all of the time on computer work. This figure was collected separately for 1986.

(h) Returned figures gave a total of £26 thousand for computer and associated data communications equipment. This figure was collected separately for 1986.

8

## TABLE 2

PA210

Capital expenditure, 1982-1986 All United Kingdom establishments classified to the industry

	1982	1983	1984	1985	1986	
and and buildings						
New building work Land and existing buildings	Operatives		0.7	1.6	0.2	
Acquisitions	· · · · · · · · · · · · · · · · · · ·	0.3	ets:		-	
	ngeri -	0.1		0.1	-	
Net	•	0.3	0.7	1.6	0.2	
ant and machinery						
Acquisitions	0.7	1.9	2.6	2.7	5.9(a)	
Disposals	0.6	-	0.1	0.1	0.1	
Net	0.1	1.9	2.5	2.5	5.9	
ehicles						
Acquisitions	-	-	0.1	0.1	-	
Disposals	-	-	-	-		
Net		-	0.1	0.1	- -	
Total net capital expenditure	1.2	2.3	3.2	4.2	6.0	

(a) Returned figures gave a total of £26 thousand for computer and associated data communications equipment. This figure was collected separately for 1986.

#### TABLE 3

Stocks, 1982-1986

All United Kingdom establishments classified to the industry

	1					£ million
	1982	1983	1984	1985	1986	Value at end of 1986
			Increase during	year		
Materials, stores and fuel	-0.3	-0.1	0.1	0.9	-0.4	1.8
Goods on hand for sale	-2.2	-0.2	·0.1	3.4	0.1	4.3
Total	-2.5	-0.3		4.3	-0.3	6.1

PA210	

#### TABLE 4

Employment, labour costs, output, net capital expenditure and stocks and work in progress by size of total employment, 1986

All United Kingdom establishments classified to the industry

group	Estab- lish- ments	Enter prises		Employme	nt		Wages and s	alaries (a)		
				Total including working proprietors	Opera- tives	Administr- ative,tech- nical and clerical	Operatives	2P 1( 4)	Administr technical clerical	
							Total	per head	Total	per head
	Number	Numbe	- r	Thousand	Thousand	Thousand	£ million	£	£ million	Loson Ens met
										chlorite
FIGURES C										

1	centage of this	19.1	SUIT	ristication to opene	S.4 1.5 7
Total sales	Gross	Net		Gross value	
and work done	output	output		added at factor cost	
		Total	per head	Total	- F

YOUR NEXT STEP

FIGURES CANNOT BE SHOWN OWING TO THE RISK OF DISCLOSING INFORMATION ABOUT INDIVIDUAL ENTERPRISES

this the ONLY Business the ONLY Business this the ONLY Business this the ONLY Business this the ONLY Business the

7.3

25.3

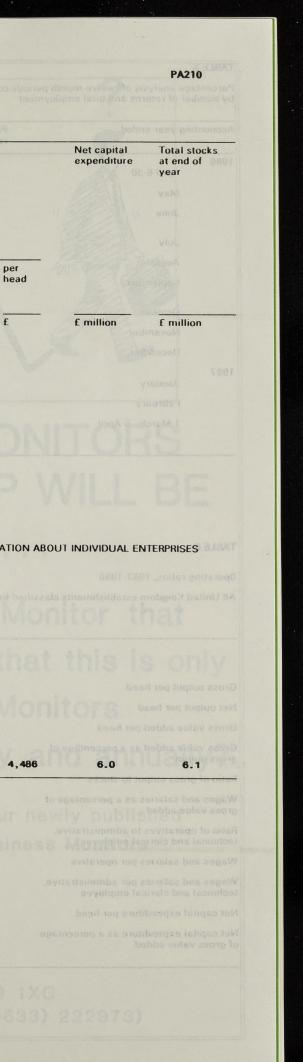
25.0

PARA Printed in the United Kingdom by Other Material Statistics Office at Cardin Da. 0239530 C4 Cat 255 9(87

11

4.4

7,348



#### TABLE 5

Percentage analysis of twelve-month periods covered by returns received for the 1986 census by number of returns and total employment

Account	ting year ended	centage of tota eived	l returns	Realized and a fell	Percentage of tot employment	al
1986	April 6-30	udded av Factor cast		intent.	- Huddeler	and work fone
	Мау	-			-	
	June	Dist-2			Meli-eisenen Restformun Attentedal	
	July	-				
	August	Total			ranan <u>na sana</u> na sa	
	September	-			-	
	October November	Theorether 1			nathanta	
	December	100.0			100.0	
1987	January	-			-	
	February	-				
	1 March - 5 April	-			-	

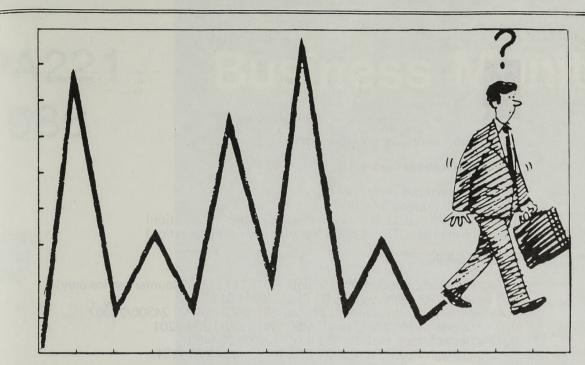
TABLE 6

Operating ratios, 1982-1986

All United Kingdom establishments classified to the industry

	Unit	1982	1983	1984	1985	1986
iross output per head	£	19,547	20,545	29,260	25,092	25,520
et output per head	£	13,938	15,587	19,781	15,421	7,348
ross value added per head	£	11,619	12,365	17,797	12,193	4,486
ross value added as a percentage of loss output	x	59	60	61	49	18
atio of gross output to stocks		2.7	16.4	16.1	5.6	4.1
ages and salaries as a percentage of oss value added	x	73	63	59	90	272
tio of operatives to administrative, chnical and clerical employees		3.5	4.7	4.3	4.0	3.9
ages and salaries per operative	£	8,869	8,131	10,293	10,589	11,879
ages and salaries per administrative, chnical and clerical employee	£	7,228	6,562	11,216	12,699	13,545
et capital expenditure per head	£	1,012	1,822	2,267	2,812	6,074
et capital expenditure as a percentage gross value added	*	9	15	13	23	135

Printed in the United Kingdom by Her Majesty's Stationery Office at Cardiff Dd. 0239530 C4 Cdf 235 9/87



# WITH BUSINESS MONITORS YOUR NEXT STEP WILL BE MORE CERTAIN ....

Is this the ONLY Business Monitor that you need? Are you aware that this is only one of over 300 Business Monitors published monthly, quarterly and annually?

If you would like a FREE copy of our newly published revised brochure listing all the Business Monitors currently available, contact:-

The Library **Business Statistics Office Government Buildings** Cardiff Road Newport Gwent (Tel no. Newport (0633) 222973)

PA210

NP9 1XG



HMSO publications are available from:

### **HMSO Publications Centre**

(Mail and telephone orders only) PO Box 276, London SW8 5DT Telephone orders (01) 622 3316 (queuing system in operation) General enquiries (01) 211 5656 (queuing system in operation)

#### **HMSO Bookshops**

49 High Holborn, London, WC1V 6HB (01) 211 5656 (Counter service only) 258 Broad Street, Birmingham, B1 2HE (021) 643 3757 Southey House, 33 Wine Street, Bristol, BS1 2BQ (0272) 24306/24307 9–21 Princess Street, Manchester, M60 8AS (061) 834 7201 80 Chichester Street, Belfast, BT1 4JY (0232) 234488 71–73 Lothian Road, Edinburgh, EH3 9AZ (031 228 4181)

## HMSO's Accredited Agents (see Yellow Pages)

And through good booksellers

'Brief extracts from this publication may be reproduced provided the source is fully acknowledged. Proposals for reproduction of larger extracts should be addressed to the Librarian, Business Statistics Office, Government Buildings, Cardiff Road, Newport, Gwent NP9 1XG.' Extraction and preparation of metalliferous ores

Crown copyright 1987 First published 1987

**£5.95 net** ISBN 0 11 514704 7