Board of Trade LABOUR GAZETTE.

THE TT TO OF ANT

PREPARED AND EDITED AT THE OFFICES OF THE BOARD OF TRADE, LONDON, S.W.

VOL. XVII.-No. 1.]

JANUARY, 1909.

PRICE ONE PENNY.

EMPLOYMENT CHART

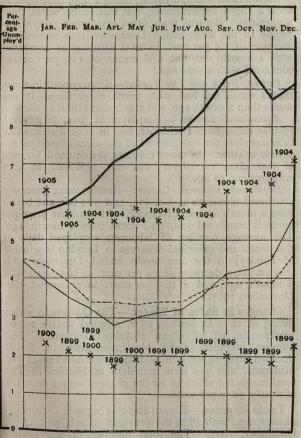
SHOWING PERCENTAGE UNEMPLOYED OF MEMBERS OF

TRADE UNIONS MAKING RETURNS.

- Thick Curve=1008. ----- Thin Curve=1907.

____ Dotted Curve=Mean of 1898-1907.

× The crosses indicate the maximum and minimum percentages of unemployed during the years 1898-1907 with the dates thereof.



Dullding	. 62,365	Paper, Printing & Book-	1 11 1
Coal Mining	. 133,314	binding	58,179
Engineering	. 162,891	Woodworking and Fur-	13.07
Shipbuilding	. 55,063	nishing	36,909
Other Metal Trades . Textiles	41,471	Miscellaneous	16,921
	. III,947	Total	679,060

STATE OF THE LABOUR MARKET IN DECEMBER.

[In addition to the 2,655 Employment Returns from Trade Unions used for the Chari, 3,755 were received from employers relating to 1,096,827 workpeople employed in coal and iron mining, the cotton, woollen, worsted and other textile trades, the building trades, the boot and shoe and other clothing trades, and the paper and glass trades. Besides these 6,410 statistical returns, a large number of returns of a non-statistical character were received from Employers' Associations, Trade Unions, Local Correspondents, and other sources.]

EMPLOYMENT in December' was, on the whole, much about the same as in November. There was some improvement in the cotton, worsted, linen and lace trades. There was the usual seasonal decline in the building trades, and the engineering and other industries were adversely affected by the usual holiday suspensions at the end of the year.

As compared with a year ago employment in all the principal industries showed a decline.

In the 416* Unions, with a net membership of 679,060* making Returns, 61,619 (or 9.1 per cent.) were reported as unemployed at the end of December, 1908, as compared with 8.7 per cent. at the end of November, 1908, and 5.6 per cent. at the end of December, 1907. Coal Mining. — Employment during December was

fairly good, and showed some improvement as compared with November. It was not so good as a year ago. The average number of days worked by the pits during the four weeks ended December 19th, 1908, was $5^{\circ}29$, as compared with $5^{\circ}19$ in November, 1908, and $5^{\circ}63$ in

December, 1907. Iron Mining. — Employment was good, and about the same as a month ago and a year ago. Pig Iron Industry. -- Employment in this industry

during December continued moderate. It was worse than a year ago. Returns relating to the works of 108 ironmasters employing 22,100 workpeople showed 286 furnaces in blast at the end of December, as compared with 289 in November, 1908, and 305 in December, 1907.

Iron and Steel Works .- Employment continued about the same as in the previous month. It was worse than a year ago. The volume of employment (*i.e.*, number employed multiplied by the number of shifts worked) during the week ended December 19th, 1908, at the works from which Returns were received was o'2 per cent. more than in the week ended November 21st,

1908, but 11:4 per cent. less than a year ago. *Timplate and Steel Sheet Manufacture.*—Employment during December continued very good. It was better than a month ago and a year ago. At the works covered by the Returns 456 tinplate and sheet mills were working, as compared with 444 in November, 1908, and 436 in December, 1907. Engineering Trades. — Employment continued slack,

with a considerable amount of short time, and was worse than a month ago and a year ago. The percentage

* The figures for earlier months differ slightly from those previously published owing to fuller and more accurate information being available as regards certain Trade Unions.

of Trade Union members unemployed at the end of December was 14.0, as compared with 13.0 a month ago, and 6.3 at the end of December, 1907. Holiday suspensions affected employment at the end of the month.

Shipbuilding Trades.—Employment continued bad, but showed a slight improvement compared with a month ago. It was much worse than a year ago. Trade Unions with 54,965 members, reported 24'7 per cent. unemployed at the end of December, as compared with 25'2 per cent. a month ago, and 14'2 per cent. a year ago.

Cotton Trade.—Employment in the Spinning and Weaving branches during December was moderate. In both branches it was better than in the previous month, but worse than a year ago. Short time was still worked to a considerable extent in the *weaving* branch. Returns received from firms paying wages to 115,863 workpeople in the week ended December 19th showed an increase of 7.8 per cent. in the amount of wages paid as compared with a month ago, and a decrease of 6.7 per cent. as compared with a year ago. Woollen Trade.—Employment was bad, and worse

Woollen Trade.—Employment was bad, and worse than a month ago and a year ago. Returns from firms employing 28,668 workpeople in the week ended December 19th showed a decrease of 2.5 per cent. in the amount of wages paid compared with a month ago, and of 10.7 per cent. compared with a year ago.

Worsted Trade. — Employment was moderate, and better than a month ago; it was worse than a year ago. Returns from firms employing 48,115 workpeople in the week ended December 19th showed an increase of 20 per cent. in the amount of wages paid compared with a month ago, and a decrease of 46 per cent. compared with a year ago.

Linen Trade.—Employment showed an improvement compared with a month ago, but was still slack; it was slightly worse than a year ago. Returns from firms employing 48,921 workpeople in the week ended December 19th showed an increase of 2.7 per cent. in the amount of wages paid compared with a month ago, and a decrease of 1.9 per cent. compared with a year ago.

Jute Trade.—Employment was fair, and showed little change compared with a month ago; it was worse than a year ago. Returns from firms employing 18,019 workpeople in the week ended December 19th showed an increase of 0.1 per cent. in the amount of wages paid compared with a month ago, and a decrease of 5.9 per cent. compared with a year ago.

Silk Trade. — Employment was moderate. It was rather worse than a month ago, and much worse than a year ago. Returns received from firms employing 7,937 workpeople, and paying £5,099 in wages in the week ended December 19th, showed a decrease of 1.8 per cent. in the amount of wages paid as compared with a month ago, and of 10.6 per cent. as compared with a year ago.

Lace Trade. — Employment in England continued moderate, and was worse than a year ago; in Scotland it was fairly good, and better than a month ago and a year ago. Returns from firms employing 7,605 workpeople in the week ended December 19th showed an increase of 2.1 per cent. in the amount of wages paid compared with a month ago, and a decrease of 1.5 per cent. compared with a year ago.

Hosiery Trade. — Employment in England was moderate, and worse than a month ago and a year ago. In Scotland it continued good, and was better than a year ago. Returns from firms employing 17,690 workpeople in the week ended December 19th showed a decrease of 2°1 per cent. in the amount of wages paid compared with a month ago, and of 2°5 per cent. compared with a year ago.

Tailoring Trade.—Employment in the bespoke branch in London showed a decline compared with a month ago; it was better than a year ago. In the provinces it was moderate. In the *ready-made* branch it continued slack, and was worse than a year ago. *Hat Trade.*—Employment in the Silk Hat trade was

hat I vade.—Employment in the Silk Hat trade was bad, and worse than a month ago and a year ago. In the Felt Hat trade it was slack, but better than a month ago; it was worse than a year ago.

Boot and Shoe Trade.-Employment continued moderate, and was worse than a year ago. Returns from firms employing 60,724 workpeople in the week ended December 19th showed an increase of 0.1 per cent. in the amount of wages paid compared with a month ago, and a decrease of 4.6 per cent. compared with a year ago.

Other Leather Trades.—Employment continued bad, and was worse than both a month ago and a year ago. Trade Unions with a membership of 3,369 had 8.6 per cent. unemployed at the end of December, as compared with 8.2 per cent. at the end of November, and 7.2 per cent. a year ago.

Paper Making Trades. — Employment in these trades was fair. It showed little change compared with a month ago, but was not so good as a year ago.

Printing and Bookbinding Trades.—Employment during December was fair on the whole, but slack with lithographic printers. It showed a seasonal improvement during the greater part of the month as compared with November, but declined towards the end of the month. The percentage of Trade Union members unemployed in the printing trades at the end of December was 5.7, as compared with 4.2 a month ago and 4.9 a year ago. In the bookbinding trade the percentages were 5.4, 4.4, and 2.8 respectively.

Building Trades.—Employment continued slack. It was worse than a month ago, and a year ago. Furnishing and Woodworking Trades.— Employment

Furnishing and Woodworking Trades. — Employment continued bad on the whole, and was worse than a year ago. Trade Unions with a total membership of 36,909 reported 10°8 per cent. of their members unemployed at the end of December, as compared with 10°1 per cent. at the end of November, and 8°0 per cent. a year ago. Glass Trades.—Employment, though dull, continued to

show a slight improvement, but was much worse than a year ago. Returns from firms employing 7,907 workpeople in the week ended December 19th showed an increase of 1.5 per cent. in total earnings as compared with a month ago, but a decrease of 12.4 per cent. as compared with a year ago.

Pottery, Brick and Tile Trades.—Employment in these trades continued bad with much short time. It was worse than a month ago, and much worse than a year ago. Agricultural Labour. — Employment was, in general, regular throughout December, but in most districts day labourers lost time at the end of the month through the severe weather. In many districts the demand for men of that class of labour was not sufficient to give employment to all.

Dock and Riverside Labour.—Employment generally continued moderate in London, and was fair, and better than a month ago, at Liverpool. At the other principal ports it continued dull, and worse than a month ago. The average number of labourers employed daily at the docks and principal wharves in London (exclusive of Tilbury) in the four weeks ended December 26th was 12,398, a decrease of 2.4 per cent. as compared with a month ago, and of 10.9 per cent. as compared with December, 1907.

Changes in Rates of Wages.—The changes in wages taking effect in December, 1908, affected nearly 24,000 workpeople, all of whom sustained decreases. The number included 1,000 blastfurnacemen in South Staffordshire, 20,000 iron puddlers and millmen in the Midlands, and 900 iron moulders at Sheffield. The total computed effect of all the changes was a decrease of nearly \pounds 850 per week.

Trade Disputes.—Eleven disputes began in December as compared with 28 in the previous month, and 17 in December, 1907. The total number of workpeople involved in disputes which began or were in progress during December, 1908, was 17,576, or 123,068 less than in November, 1908, but 6,742 more than in December, 1907. The aggregate duration of all the disputes of the

The aggregate duration of all the disputes of the month, new and old, amounted to 165,000 working days, or 580,600 less than in November, 1908, but 4,200 more than in December, 1907.

Definite results were reported in 7 disputes, new and old, directly involving 502 persons. Of these 7 disputes, 2 were decided in favour of the workpeople, 4 in favour of the employers, and 1 was compromised.

January, 1909. THE BOARD OF TRADE LABOUR GAZETTE.

EMPLOYMENT, WAGES, DISPUTES, AND PRICES IN 1908.

Employment.

THE general decline in employment which began during the second half of the year 1907, continued in 1908, and although there was some slight improvement during November and December, employment at the end of 1908 was worse than at the end of any year since 1892. The prolonged disputes in the engineering and shipbuilding trades and in the cotton trade adversely affected employment at many establishments not directly concerned in the disputes.

Employment in the coal mining industry continued good throughout the greater part of the year, though it was not up to the level of 1907, in which year the average number of days (5'51) worked per week by the pits was the highest recorded since the first collection of the statistics. At iron mines employment continued good. Employment in the pig iron industry and at iron and steel works was moderate throughout the year, but there was some slight improvement during the last three months, and the number of furnaces in blast at the end of December (286) showed an increase of 19 on the number in blast at the end of July, which was the lowest number for the twelve months. The tinplate industry was very busy throughout the year, and the average number of tinplate and sheet mills working (440) was only four below the average for 1907, which was the highest recorded. In the engineering and shipbuilding trades employment was very bad, even after allowance has been made for the great disturbance to these industries caused by the prolonged disputes. According to Lloyd's Return the tonnage of merchant vessels under construction at the end of December. 1908, was 764,520 tons gross, being 31,142 tons more than in September, 1968, but 184,310 tons less than in December, 1967. The textile trades declined con-siderably from the prosperous conditions obtaining in 1906 and 1907. Much short time was worked in the spinning branch of the cotton industry, and there was great slackness in the weaving branch. In the woollen and worsted trades employment was moderate. In the linen industry organised short time was worked throughout the year, and employment is still depressed, though there are some indications of improvement. Employment in the lace trade was bad, and in the jute trade fair. In the boot and shoe industry it was fairly good. Unemployment in the building trades increased, and the slackness which has characterised this industry for some years showed no signs of disappearing. In the paper, printing, and bookbinding trades employment was moderate.

Returns relating to over 600,000 members of Trade Unions show that the mean of the percentages of members returned as unemployed at the end of each month of 1908 was 7'8, as compared with 3'7 in 1907, 3'6 in 1906, and 5'0 in 1905. The fluctuations in the percentages* of unemployed in the period 1898-1908 are shown below:—

 	 2.8	1904	 	 6.0
 	 2.0	1905	 	 5.0
		1906		
 	 33	1907	 	 3.7
 	 4.0	1907 1908	 	 7.8
 	 4.7	a Bhi		

The mean of the monthly percentages for the year 1908 was 7'8, an increase of 4:0 on the mean of the preceding tentyears. The mean of the monthly percentage for the metal, engineering, and shipbuilding group of trades was 12:6 in 1908.

1903

The following Table shows the percentage unemployed at the end of each month in the years 1905-1908,* with the increases or decreases in 1908 as compared with the three previous years.

* The figures differ slightly from those previously published owing to fuller and more accurate information being available as regards certain Trade Unions.

E to and to	14. 14.	Percentage unemployed at the end of each month in*				Decre	rease (+) ase (-) i mpared	n 1908
	10 - 11 10 - 10	1908.	1907.	1906.	1905.	1907,	1905.	1905.
January February March May June August September December		5 ^{.8} 5 ^{.0} 6 ^{.4} 7 ^{.4} 7 ^{.9} 7 ^{.9} 8 ^{.5} 9 ^{.3} 9 ^{.5} 8 ^{.7} 9 ^{.1}	3'9 3'5 3'5 3'8 3'1 3'6 4'1 4'5 5'6	4'3 4'1 3'4 3'1 3'1 3'1 3'3 3'3 3'3 3'3 3'3 4'0 4'4	6:3 5:7 5:7 5:7 4:8 4:9 4:8 4:9 4:8 4:3 4:5	+ 1'9 + 2'5 + 3'2 + 4'3 + 4'4 + 4'8 + 4'7 + 4'9 + 5'2 + 5'3 + 4'2 + 3'5	+ 1'5 + 1'9 + 3'9 + 4'3 + 4'7 + 4'8 + 5'0 + 5'7 + 4'7	$\begin{array}{r} -55 \\ + 129 \\ + 271 \\ + 332 \\ + 449 \\ + 449 \\ + 446 \\ + 446 \\ \end{array}$
Mean		7*8	3.7	3.0	5.0	+ 4'I	+ 4'2	+ 2.8

Changes in Rates of Wages.

At the end of 1907 wages stood at a higher level than at the end of any year since statistics of changes in rates of wages were first systematically collected (1893). During the first two months of 1908 wages continued to rise, the advances, in the majority of cases, being based on prices and conditions which had ruled in 1907; but for the other months of the year the general movement was downwards. The general level of wages, however, remained higher at the end of December than at the end of any of the years 1893-1906.

The number of workpeople affected by changes in rates of wages during 1908 was 908,627, of whom 6_{3} ,802 received advances computed as amounting to f_{4} ,589 per week, and 46_{5} ,035 sustained decreases amounting to f_{66} ,486 per week. The remaining 379,790 had upward and downward changes, which left their wages at the same level at the end as at the beginning of the year. The net result of all the changes taking effect during the year was thus a reduction computed at f_{61} ,897 per week. The figures are exclusive of changes affecting agricultural labourers, seamen, railway servants, police and Government employees. The changes taken into account are only changes in rates of wages, and not fluctuations in the total amount of wages paid due to variations in the amount of employment available, or altered conditions of work, or increments automatically accruing under scales of pay. The number of workpeople affected by changes and

The number of workpeople affected by changes and the net results on their weekly wages, were as follows :---

Groups of Trades.	Numł Worky whose i wages chang	eople ates of were	Net Amount of Increase (+) or Decrease (-) in the Weekly Wages of those affected as compared with the preceding year.			
	1907.	1908.†	1907.	1908.†		
Building	9,928 806,339 17,041 3,101 16,681 52,595	11,982 (61,750 14,318 2,673 17,307 53,179	$ \begin{array}{r} $	$ \begin{array}{r} & \pounds \\ + & 222 \\ - & 47,085 \\ - & 2,937 \\ - & 2907 \\ - & 2,274 \\ - & 7,371 \\ - & 4.044 \\ \end{array} $		
Engineering and Shipbuilding Other Metal Trades Textile Trades Clothing Trades Glass, &c., Trades Other Trades Employees of Local Authorities	48,859 3,169 251,963 5,595 8,693 5,¢66 8,254 6,915	103,272 2,973 12,386 1,695 10,853 6,950 6,355 2,934	$\begin{array}{rrrrrrrrrrrrrrrrrrrrrrrrrrrrrrrrrrrr$	$\begin{array}{rrrr} - & 4,044 \\ - & 344 \\ + & 1,113 \\ + & 89 \\ + & 954 \\ + & 201 \\ - & 368 \\ + & 237 \end{array}$		
Total	1,244,739	908,627	+ 200,820	- 61,897		

The Table shows the marked change that took place in the movement of wages in 1908, as compared with the previous year. In 1907 the changes in each group of trades resulted in a net rise; in 1908 in most of the important groups they resulted in a net fall. This is especially noticeable in the case of coal-mining. In 1907, coal miners had an advance in rates of wages amounting to £173,613 per week, but in 1908 wages declined by £47,085 per week. Miners in every coalfield with the exception of South Wales participated in the changes, although in Lancashire, Yorkshire and the Midlands and in the Bristol and Radstock districts they had upward and downward changes which left their wages at the same level at the end as at the beginning of the

* See note * to previous column. † The figures for 1503 are preliminary and subject to revision



year. Of the changes in the other groups of trades, it will be seen from the Table that 103,000 workpeople in the engineering and shipbuilding industries, and 70,000 in pig iron and iron and steel manufacture, sustained net reductions of \pounds 4,000 and \pounds 9,600 per week respectively.

As previously stated, 1907 was a year of rising wages, as was also 1906. In each of the preceding five years wages fell, and those years were preceded by a five-year period in which wages rose. The number of workpeople affected and the net amount of change in each of these years are shown in the following Table :-

Year.	No. of Workpeople affected by	Computed Amount of change in Weekly Wages as compared with each preceding year.			
	Changes in Rates of Wages.	Net Increase per week.	Net Decrease per week.		
		£	£		
1896	598,865	26,152	1		
1897	582,333	30,494	-		
1898	1,0:0,057	80,572	-		
1899	1,165,478	89,816			
1900	1,110,031	205,772	-		
1901	907,199		77,902		
1902	883,191	-	72,865		
1903	892,923	and the state of the second second	38,557		
1904	799,959	1. 1. 1. 1. 1. 1. 1. 1. 1. 1. 1. 1. 1. 1	39,278		
1905	664,777		4,087		
1906	1,095,601	56,728	-		
1907	1,244,739	200,820	-		
1908*	908,627		61,897		
otal for Thirteen years (1895-1908)†	} =	691,354	294,586		

It will be seen that over the whole period the aggregate of the net increases exceeds that of the net decreases by £ 396,768 a week.

Changes in Hours of Labour.

The changes in weekly hours of labour taking effect in 1908 affected only 21,000 workpeople. Of these 3,000 had their aggregate working time increased by 5,500 hours per week, and 18,000 had reductions amounting to 26,000 hours per week.

Trade Disputes.

The number of disputes. The number of disputes causing stoppage of work in 1908 was 382, involving directly and indirectly 291,046 workpeople, with an aggregate duration of over $10\frac{3}{4}$ million working days. Although the number of disputes fell below that recorded in either of the two previous years, the number of workpeople involved and the aggregate duration of the disputes in 1908 were the greatest since 1898, the year of the great dispute in the South Wales coal trade. This increase was owing to the disputes in the engineering, shipbuilding, and cotton trades, which together accounted for no less than 166,000 workpeople, or 57 per cent. of all the workpeople involved in the disputes of the year, and for the loss of 84 million working days, or 77 per cent. of the aggregate duration of all the disputes. Apart from these three disputes, the number of other disputes recorded in 1908 (379), and the number of workpeople involved therein (125,000) were somewhat below the averages for the five previous years, viz., 437 and 133,000 respectively; the aggregate duration of the other disputes, however, $(2\frac{1}{2}$ millions), was slightly higher than the average for 1903-7, viz., 2,297,000 working days.

A comparison of 1908 with each of the preceding ten years is given in the following Table :---

Year.	No. of Disputes beginning in each year.	Total No. of Work- people involved in Disputes beginning in each year.	Aggregate Duration in working days of all Disputes in each year.
1898	711	253,907	15,289,478
1899	719	180,217	2,516,416
1900	648	188,538	3,152,694
IQOI	642	179,546	4,142,287
1902	442	256,667	3,479,255
1903	387	116,901	2,338,668
1904	354	87,208	1,484,220
1905	358	93,503	2,470,189
1906	486	217,773	3,028,816
1907	601	147,498	2,162,151
1908*	382	291,046	10,783,000

* The neures for 1900 are preliminary and subject to revision. + Exclusive of employees of Government Departments, police, agricultural labourers, esamen and railway servants. 1 t will be understood that although the same workpeople are counted only once in each year many of them appear in several years, and therefore no total can be made for the thirteen years (1595-1905).

Although the number of workpeople involved in 1908 appears large, it amounts to less than 3 per cent. of the total industrial population of the United Kingdom. Spread over this same industrial population, the amount of time lost in 1908 was only about one working day per head.

The textile group of industries was responsible for the greatest number of workpeople involved, and also for the greatest aggregate duration. The metal, engineering and shipbuilding industries follow next as regards aggregate duration, but the mining and quarrying group takes second place as regards numbers involved. All these groups showed large increases over the previous year in respect both of numbers involved and of aggregate duration. The clothing and transport trades howed a falling off on the previous year in every respect. The numbers involved in disputes in the building trades showed some increase on the figures for 1907, but were insignificant as compared with the total number of workpeople employed in these trades. An analysis of the figures for 1908 by groups of trades will be found on p. 31.

Wholesale Prices.

The general level of wholesale prices, as measured by the Board of Trade Index Number*, which is based principally on import and export average values, showed a fall of 2.7 per cent. in 1908 as compared with 1907, but with this exception was higher than in any year since 1891.

The Table below gives the Index Numbers, indicating the percentage rise or fall in wholesale prices during the period 1871-1908, each year of the period being compared with 1900, which is taken as the base year. The figure for 1908 is, however, subject to revision :--

Year.	Index No.	Year.	Index No.	Year.	Index No.
		1			
1871	136.0	1884	114.7	1897	30.I
1872	145'8	1885	107.7	1898	93'2
1873	152'7	1886	101.0	1899	92'3
1874	148.1	1887	99.6	1900	100.0
1875	141'4	1888	102'7	1001	96.9
1876	138.0	1889	104'0	1902	96-5
1877	141.6	1890	104'0	1903	96.9
1878	132.0	1891	107'4	1904	98.3
1879	126.6	1892	101.8	1905	97.6
1880	129.6	1893	100.0	1906	100.2
1881	127'3	1891	94'2	1907	105'7
1882	128.4	1895	0.10	1908	102.8
1883	126.8	1896	88.2		10000

Compared with 1907 there was a more or less considerable decline in the price of 28 out of the 45 articles comprising the Index Number, and an increase in the price of 16 articles. The average price of coal was the same in both years, although the price at the end of 1908 was considerably less than at the beginning. Excluding articles of food and drink, the greatest proportionate decreases were in the prices of British wool (32.5 per cent.), lead (29'4 per cent.), copper (28'0 per cent.), jute (26'0 per cent.), and tin (23'6 per cent.). The price The price of raw cotton fell 8.4 per cent., and of imported wool 9.6 per cent., while caoutchouc declined 10'3 per cent. and pig iron 14'5 per cent. The price of British wool in 1908 showed a great decline from the high prices of the years 1904-7, but it is still considerably higher than the prices in 1901 and 1902, which were the lowest recorded. The principal articles showing an increase in price were cotton seed (4.5 per cent.) and bricks (2.1 per cent.).

The average level of wholesale prices of food and drink (including tobacco) showed a rise of 1.5 per cent. in 1908, following on a rise of 4.6 per cent. in 1907. Eleven of the 23 articles composing the index number showed a decline, the most considerable decline being in the price of hops (27.6 per cent.). Cocoa declined 11.9 per cent., and bacon 7.9 per cent. As regards cereals, there was a rise of 4.7 per cent. in the price of British wheat, and of 9.2 per cent. in the price of imported wheat, and there were slighter rises in the prices of British and imported barley. Maize rose over 12 per cent. in price.

* For the method of construction of this Index Number, and the prices of the 45 stricles comprising it, see Report on Wholesale and Retail Prices in the United Kingdom in 1902 (H.C. 321 of 1903). The Index Number has, however, now been recalculated with the year 1900 as its base year instead of 1871.

THE BOARD OF TRADE LABOUR GAZETTE. January, 1909.

The price of British oats declined nearly 6 per cent., Among the other articles of food and drink which increased considerably in price were coffee (20.3 per cent.), rum (19.8 per cent.), sugar (70 per cent.), and tobacco (577 per cent.). Beef rose 1.8 per cent., while mutton fell 4.1 per cent.

Retail Prices.

The general level of retail prices of food in 1908 showed an increase of nearly 21 per cent. as compared with 1907, of over 5.0 per cent. compared with 1906, and of 8:4 per cent. compared with 1900. The Index Number constructed on the weighted retail prices in London of 23 of the principal articles of food was as follows for the years 1895-1908:

Year.	Index No.	Year.	Index No
1895 1896 1897 1898 1899	93.2	1902	101.6
1896	92'0	1903	103'2
1897	96.2	1904	104'3
1898	100.8	1905 1906	103'7
1899	96.4	1906	103'2
1900	100-0	1907 1908	105.8
1901	101.0	1908	105.4

As compared with 1907 the principal articles which advanced in price were oatmeal (12.4 per cent.), cocoa (10.6 per cent.), bread (7.8 per cent.), flour (6.2 per cent), beef (6.7 per cent.), butter (5.5 per cent.), potatoes (4.6 per cent.), and mutton (0.2 per cent.). The most important articles which declined in price were bacon, pork, and cheese, which decreased 5'7, 2'7, and 2'9 per cent. respectively. Eggs, sugar and rice also showed some decline.

According to the particulars obtained monthly as to the price of bread in London and 27 of the principal towns of the United Kingdom, there was in 1908 an average rise of 8 per cent. in the price as compared with There has, however, been some decline from the high prices which obtained in the beginning of 1908, and in none of the 28 towns was the price of bread at the end of December higher than a year ago. In 13 towns there have been reductions varying from 1d. to Id. per 4 lbs. as compared with the end of December, 1907. The quarterly returns from 363 co-operative societies in England and Wales and Scotland show an increase of about ²d. per 4 lbs. in 1908 as compared with 1907, although at December, 1908, the mean price was a trifle lower on the whole than at December, 1907.

COURT OF ARBITRATION.

THE following Regulations have been drawn up by the Board of Trade (after consultation with several eminent members of the Chairmen's Panel), in connection with the scheme lately devised for the appointment of Courts of Arbitration for the settlement of industrial disputes. The regulations deal with the procedure to be followed in respect of applications to the Board of Trade for the appointment of Courts of Arbitration, and with certain matters relating to the business of the Courts.

When both parties to an industrial dispute desire to have their differences settled by arbitration it is open to them jointly to apply to the Board of Trade under the Conciliation Act either (I) for the appointment of a single arbitrator, or (2) for the appointment of a Court of Arbitration in accordance with the scheme devised in 1908 by the President of the Board of Trade.

The following are the regulations above referred to as having been drawn up by the Board of Trade in connection with the appointment of a Court of Arbitration.

1. The application should state :

- (a) The subject-matter of the dispute
- (b) Whether the parties wish the Court to consist of (1) a Chairman and two arbitrators, or (2) a Chairman and four arbitrators;
- (0) Whether the parties desire the Board of Trade (i.) to appoint a Chairman and arbi-

trators all of whose names have been jointly selected by the parties from the respective panels, or (ii.) to appoint a Chairman whose name has been jointly selected by the parties from the Chairmen's panel, and to select and appoint the arbitrators from the respective panels, or (iii.) to select and appoint the Chairman from the Chairmen's panel, and to appoint arbitrators jointly selected by the parties from the respective panels, or (iv.) to select and appoint all the members of the Court fromt he respective panels.

5

Whether the parties wish the Court to appoint, or apply to the Board of Trade to appoint, a technical assessor or assessors.

3. A Court of Arbitration shall, if either party or both parties shall have so requested, or may on their own initiative, if they consider that the assistance of a technical assessor or assessors is expedient, appoint or apply to the Board of Trade to appoint, a technical assessor or assessors accordingly.

4. Technical Assessors shall not be members of the Court. They will be appointed solely for the purpose of giving the Court information on technical matters when required by them. They will only be entitled to be present at such stages of the proceedings as the Court may direct. Every Assessor before taking up his duties shall pledge himself in writing to keep secret all matters with which he shall in the course of the performance of such duties become acquainted.

5. All procedure in connection with the hearing of a case shall be settled by the Chairman after consultation with other members of the Court, including the mode of appearance thereat.

For the convenience of the Court, each application should be accompanied by a statement showing (a) whom the parties desire to represent them at the hearing (whether counsel, solicitor, secretary of the Association or Trade Union involved, &c.), and (b) the approximate number of witnesses each side desires to call.

6. The award of a majority of the members of the Court shall be the award of the Court. When no majority can be obtained in favour of an award, owing to the arbitrators being equally divided, then the matter shall be decided by the Chairman, acting with the full powers of an umpire.

7. After an award is made it shall be signed by the Chairman on behalf of the Court, and he shall then cause a copy to be sent to the representatives of both parties to the dispute. The original award, together with any shorthand notes and all relevant papers, shall be forwarded to the Board of Trade.

8. Shorthand notes (and transcripts of such notes) of any part of the proceedings shall only be paid for by the Board of Trade if the Chairman of the Court certifies that the notes were necessary for the purpose of the Court. The Board of Trade will also pay any expenses connected with the drawing of the Award, and for the hire of a room for the hearing of the case when necessary. They will also pay the expenses of the members of the Court.

The first application for the constitution of a Court of Arbitration has been received from the Board of Conciliation and Arbitration for the Boot and Shoe Trade of Northampton, in connection with a dispute as to the framing of a Quantities Statement for Clickers; and the following gentlemen have been appointed from the various panels to form the Court :- Sir Alfred Bateman, K.C.M.G. (Chairman), Sir Albert Spicer, Bart., M.P., and Mr. D. J. Shackleton, M.P. Two technical assessors (Messrs. Sears and Hornsey) have also been appointed on the application of the parties to assist the Court. A first hearing of the case took place at Northampton on January 6th, but an adjournment became necessary in order that further evidence on certain points might be placed before the Court by the parties to the dispute.

CONCILIATION AGREEMENT IN THE SHIPBUILDING INDUSTRY.

ON August 23rd, 1907, a provisional Agreement was entered into by the Shipbuilding Employers' Federation and the United Society of Boiler Makers and Iron and Steel Ship Builders which provided *inter alia* that con-ferences between these two bodies should be held in order to arrive at a permanent Agreement for ensuring that no extreme measures should be taken by either side without first having full discussion of the matter at issue.

Views were subsequently exchanged by the parties, but further proceedings were interrupted by the dispute involving shipwrights, joiners, &c., which broke out on the North-East Coast on January 22nd, 1908, and eventually led to a lock-out at other centres early in May. This dispute was settled at the end of May through the mediation of the Board of Trade, and one of the terms of settlement was a provision that these trades also should confer with the employers with a view to setting up permanent machinery to avoid disputes. Accordingly a joint committee of representatives of the Employers' Federation and of the various Trade Unions concerned was appointed to draw up an Agreement, and after many conferences their proposals were embodied in a Memorandum of Agreement, which was provisionally signed, on December 16th, by the President of the Employers' Federation and by the workmen's representatives on the committee. This Agreement is subject to a joint ballot of the members of the Trade Unions concerned, which is to be concluded by February 25th.

The following is a list of the 18 Trade Unions affected by the Agreement :-- United Society of Boiler Makers and Iron and Steel Ship Builders; National Amalgamated Society of Operative House and Ship Painters and Decorators; Amalgamated Union of Cabinetmakers; Amalgamated Society of Wood Cutting Machinists; Amalgamated Society of Carpenters and Joiners; Associated Carpenters' and Joiners' Society; General Union of Carpenters and Joiners; Amalgamated Society of Drillers and Hole Cutters; Wear Drillers' Association; General Union of Braziers and Sheet Metal Workers; Associated Blacksmiths' Society; Combined Smiths of Great Britain and Ireland Co-operative Smiths' Society; National Amalgamated Furnishing Trades Association; Scottish Amalgamated Society of House and Ship Painters ; Scottish Saw Mill Operatives and Wood Cutting Machinists' Society; Sheet Iron Workers', Light Platers' and Ship Range Makers' Society; and the Shipconstructive and Ship-wrights' Association and Drillers' and Hole Cutters' Department. It will be observed that the labourers' societies are not included in the Agreement.

The fundamental principle of the Agreement is that there shall be no stoppage of work by either party until the machinery for conciliation provided by the Agreement has been exhausted. Thus in regard to questions of general fluctuations in wages, provision is made for holding conferences to discuss any application for an alteration in wages, and no change in wages can be made until at least two conferences have been held.

On questions other than general fluctuations in wages, including district changes in wages, elaborate machinery has been set up to avoid a stoppage of work. In the first instance disputed matters are to be discussed between the employer and a deputation of the workpeople, with or without the Trade Union official; failing a settlement the question is then to be referred to a joint committee of three employers and three representatives of the Trade Union concerned, none of whom shall be directly connected with the yard where the dispute occurs. If this committee is unable to effect a settlement the matter is to be brought before a conference of the local employers' association and the local representatives of the Trade Union concerned, and if the matter is still unsettled either party may refer it to a central conference between the executive board of the Employers' Federation and the representatives of the Trade Union concerned, both sides having plenary powers of settlement. Finally, in the event of failure to settle at a central conference, either party may refer the dispute to a grand conference to be held between the Employers' Federation and all the Trade Unions parties to the Agreement.

January, 1909

Local arrangements for piecework may continue or be established, and be subject to the arrangements referred to above, and the existing arrangements for the settlement of demarcation questions are also allowed to continue.

An important feature of the Agreement is the provision that all changes in wages due to the general condition of the industry shall apply to all the trades comprised in the Agreement, and to every federated firm at the same time and to the same extent. The amount of each general change in wages is fixed at 5 per cent. for pieceworkers, and 15. per week, or ¹/₄d. per hour, for timeworkers, according to method of payment.

The Agreement is to continue in force for three years. and to be subject thereafter to six months' notice from either side.

The following is the text of the Agreement :----

The Federation and the Unions recognising that it is in the best interests of both Employers and Workmen that arrangements should be made whereby questions arising may be fully discussed and settled without stoppages of work HEREBY AGREE AS FOLLOWS :-

I.-GENERAL FLUCTUATIONS IN WAGES.

(1) Changes in wages due to the general conditions of the Shipbuilding Industry shall be termed general fluctuations. Such general fluctuations in wages shall apply to all the trades comprised in this Agreement and to every Federated firm at the same time and to the same extent.

Differences in rates of wages in any trade in different districts can be dealt with as heretofore under clause II., section 3. (2) In the case of all such general fluctuations the following

- provisions and procedure shall apply, viz. :--
 - (a) No step towards an alteration in wages can be taken until after the lapse of six calendar months from the date of the previous general fluctuation.
 - (b) Before an application for an alteration can be made, there shall be a preliminary conference between the Federation and the Unions, in order to discuss the position generally. Such conference shall be held within 14 days of the request for same.
 - (c) No application for an alteration shall be competent until the foregoing preliminary conference has been held, and no alteration shall take effect within six weeks of the date of the application.
 - (d) The application for a proposed alteration shall be made as follows :---

The Federation to the Unions parties to this Agreement: or

The said Unions to the Federation. (e) Within 14 days after the receipt of an application the

parties shall meet in Conference. (f) The Conference may be adjourned by mutual agreement,

such adjourned Conference to be held within 14 days

thereafter. (g) Any general fluctuation in tradesmen's rates shall be of the

following fixed amount, viz. :--

Piecework Rates ... 5 per cent.; and Time Rates ... 1/- per week, or ‡d. per hour where payment is made by the hour.

II. - QUESTIONS OTHER THAN GENERAL FLUCTUATIONS IN WAGES.

(1) When any question is raised by or on behalf of either an employer or employers, or of a workman or workmen, the following procedure shall be observed, viz :--

(a) A workman or deputation of workmen shall be received by their employers in the yard or at the place where a question has arisen, by appointment, for the mutual discussion of any question in the settlement of which both parties are directly concerned; and failing arrangement, a further endeavour may, if desired, be then made to negotiate a settlement by a meeting between the Employer, with or without an Official of the Local Association on the one hand, and the Official Delegate, or other Official of the workmen concerned, with or without the workman or workmen directly concerned, as deemed necessary.

(b) Failing settlement the question shall be referred to a Joint Committee consisting of three employers and three

THE BOARD OF TRADE LABOUR GAZETTE. January, 1909.

representatives of the Union or of each of the Unions directly concerned, none of whom shall be connected with the yard or dock where the dispute has arisen. (c) Failing settlement under Sub-section (b), the question shall

- be brought before the Employers' Local Association and the responsible Local Representatives of the Union or Unions directly concerned in Local Conference.
- (i) Failing settlement at Local Conference, it shall be competent for either party to refer the question to a Central Conference to be held between the Executive Board of the Federation and representatives of the Union or Unions directly concerned, such representatives to have executive nower.

(2) If the question is in its nature a general one affecting more than one yard or dock, it shall be competent to raise it direct in Local Conference, or if it is general and affecting the Federated Firms or Workmen in more than one district, it shall be competent to raise it direct in Central Conference without in either case going through the prior procedure above provided for.

(3) The questions hereby covered shall extend to all questions relating to Wages, including District alterations in wages and other matters in the Shipbuilding and Shiprepairing trade, which may give rise to disputes.

III.-GRAND CONFERENCE.

In the event of failure to settle any question in Central Conference under Clause II., Section I, Sub-section (d), either party desirous to have such question further considered, shall, prior to any stoppage of work, refer same for final settlement to a Grand Conference to be held between the Federation and all the Unions parties to this Agreement.

A Conference may by mutual agreement be adjourned. On any occasion when a settlement has not been reached, the Conference must be adjourned to a date not earlier than 14 days nor later than one month from the date of such Conference.

IV.-PIECEWORK QUESTIONS-SETTLEMENT OF. The existing local arrangements for dealing with questions arising out of Piece Price Lists, or in connection with Piece Prices or Piecework, may continue, or be established, with the following further provisions, viz. :--

- Failing settlement of any such question under the arrangements already existing, same shall be referred to a Joint Committee in accordance with Clause II., Section 1, Sub section (b) and, if need be, the further procedure under same Clause Section 1, Sub-sections (c) and (d), and Clause III.
- NOTE .- In districts where there is a Standing Committee, the question instead of being referred to (b) will be dealt with under (c), and, if need be, the further procedure named.

The settlement shall be retrospective. Any claim for alteration of price must be made before the commencement of the job.

The price to be paid during the time the question is under discussion shall, failing agreement between the employer and workman or workmen concerned, be fixed in the following manner, viz. :--

Two or three employers not connected with the Yard where the question has arisen shall give a temporary decision as to the price to be paid, but said decision shall be without prejudice to either party, and shall not be adduced in evidence in the ultimate settlement of the question.

V.-DEMARCATION QUESTIONS.

The existing local arrangements for the settlement of questions with respect to the demarcation of work shall continue meantime. VI.-GENERAL PROVISIONS.

At all Meetings and Conferences the representatives of both sides shall have full powers to settle, but it shall be in their discretion whether or not they conclude a settlement.

In the event of any stoppage of work occurring in any Federated Yard or Federated District either in contravention of the foregoing or after the procedure laid down has been exhausted, entire freedom of action is hereby reserved to the Federation, and any Federated Association, and to the Unions concerned, notwith standing the provisions of this Agreement. The suspension of the Agreement shall be limited to such particular stoppage, and the Agreement in all other respects shall continue in force.

Pending settlement of any question other than questions of Wages, Hours and Piece Prices (the last named of which is provided for above), two or three Employers not connected with the Yard where the question has arisen shall give a temporary decision, but such decision shall be without prejudice to either party, and shall not be adduced in evidence in the ultimate settlement of the question.

The expression "Employer" throughout this Agreement shall include an Employer's accredited representative.

The dispute had by this time spread to the men-employed by the Grand Canal Company; but arrangements were made whereby it was thought that a general resumption of work could take place.

dispute were to be referred to arbitration.

On November 19th Mr. Mitchell, an officer of the

Board of Trade, arrived in Dublin, and on the following day a conference took place between representatives of the parties, on the invitation of Sir James Dougherty, Under Secretary for Ireland, who presided. At this conference it was agreed that work should be resumed on November 23rd, on the understanding that the employers would at once consider the men's grievances : a further conference was to be held on November 27th, and, if no agreement was then arrived at, the points in-

On November 16th, 1908, 130 carters employed by four firms of general carriers at Dublin, struck work for an advance in wages, improvement in conditions and recognition of the local officials of the National Union of Dock Labourers, to which the men belonged.

character.

elapsed.

6

Until the whole procedure of this Agreement applying to the question at issue has been carried through there shall be no stoppage or interruption of work either of a partial or of a general

VII DURATION OF AGREEMENT This Agreement shall continue in force for three years, and shall thereafter be subject to six months' notice in writing on either side, said notice not to be competent until the three years have

> On behalf of the Shipbuilding Employers' Federation, (Signed) FRED. N. HENDERSON, President.

On behalf of the Societies whose members are employed in the Shipbuilding Industry,

(Signed) WILLIAM PATERSON. GEORGE M. SUNLEY. THOS. PARK. John Thomson. Alex. Colguhoun FRANK SMITH, President, ALEX. WILKIE, Secretary

RECENT CONCILIATION CASES.

(I) CASES UNDER THE CONCILIATION ACT. Boot and Shoe Operatives, Northampton.

A Court of Arbitration has been formed to deal with this case; for particulars, see p. 5.

Warpers, Huddersfield.

A dispute having arisen at a woollen mill near-Huddersfield the Huddersfield Warpers' Association applied to the Board of Trade, on January 3rd, for the appointment of a Conciliator to bring about a settlement. The Board of Trade, on January 4th, appointed Mr. John Burnett to act in that capacity.

Carters, etc., Dublin.

On November 23rd the carters resumed work, but some difficulty was experienced in connection with the return to work of the Grand Canal Company's men. Thereupon renewed friction arose between the carters and their employers, which developed so seriously during the week that the general carriers (employers) declined to attend the adjourned conference on November 27th. Three days later six hundred carters employed by 19 firms ceased work, and during the next ten days further stoppages took place, until over 1,000 men were affected, in addition to several hundred employees of the Grand Canal Company, traffic upon which had been brought to a complete standstill. Violent encounters between the strikers and the police occurred almost daily, and business throughout the city was seriously hampered.

On December 9th Archbishops Walsh and Peacocke, with the Lord Mayor of Dublin, intervened, but were unable to effect a settlement. The dispute had by this time become still further complicated by sympathetic strikes on the part of men at several other establishments, including 400 maltsters; the total number out in the middle of the month being estimated at about 2,000.

Meanwhile events had been closely followed by His Excellency the Lord-Lieutenant of Ireland, the Under Secretary, and the Board of Trade; and on December 17th Lord Aberdeen took advantage of the presence of a deputation from the Dublin Chamber of Commerce, which had waited upon him to point out the injury to trade caused by the dispute, to put forward certain suggestions for the termination of the dispute. Sir James Dougherty and Mr. Mitchell were again present on this occasion. As the result of Lord Aberdeen's mediation, negotiations were again opened up, and continued over several days; and on the evening of December 20th his Excellency was able to make the following statement :--

"The efforts of the Lord-Lieutenant and the Under Secretary have resulted in an agreement whereby the men will return to work to-morrow morning. The schedule of rates and hours which the men in the carrying trade submitted to the employers will be referred to arbitration. The arbitrators to be selected out of a panel already agreed upon; meanwhile work to be continued as before the dispute began.

"With respect to the other sections of men concerned, arrangements have been made or are in progress which will enable work to be resumed at the earliest possible moment."

Work was resumed on December 21st. (2) OTHER CASES.

Boot Operatives (Government Contract Work) Northamptonshire. Mr. G. R. Askwith, K.C., the umpire (appointed with the approval of the Board of Trade) to the Joint Standing Committee in connection with the Government Boot and Shoe Contractors, issued on December 18th an award on three matters which had been submitted to him for decision.

In the first case he decided that certain sub-divisions of operations were in force, and should be included in the revised statement of wages to be printed in accordance with his award of July 20th, 1908 (see LABOUR GAZETTE for August, 1908, p. 241). The second case arose out of a stoppage of work on

the question of the rate of wages paid on a certain contract. Mr. Askwith decided that the employers were justified in regarding the rate paid at the time of the stoppage as the "current" rate, it being the same as had been paid in the district for a similar contract in the previous year, without objection on the part of the operatives. The rate for future contracts must, however, be fixed by the Joint Committee.

The third case arose out of an alleged suspension of work at one firm following upon a change of system of working. Mr. Askwith decided that the altered system of working was not provided for in the terms of settlement of 1905, and could not be permitted unless a new price was fixed for the variations proposed by the firm. He further decided that the alleged suspension of work was due to a misunderstanding.

DISTRESS COMMITTEES IN DECEMBER. 1908.

NOTE.-Labour Bureaux which are identical with Distress Committees are included in this Table. For particulars of other Labour Bureaux see page 34. DURING December the Local Government Board issued

Orders establishing Distress Committees in Darwen, Grays Thurrock, Hartlepool, Hyde, Keighley, Lough-borough, Wallsend, Wimbledon, and Wood Green.

The Table given below summarises the information received from the various Distress Committees as to their operations in December, 1908. As regards the number of applicants the Committees were requested, in making up their returns, to exclude all who were known to have found work, or to have left the neighbourhood, since registration, and those who, on investigation, were found to be ineligible or disqualified. Those engaged on relief-works are, however, included. The particulars as to relief relate to employment provided by the London Central Body, and by the various Distress Committees, or towards the provision of which the Distress Committees are expected to

contribute. Works provided and entirely paid for by the Local Authorities, without any contribution from the Distress Committees are, as far as possible, excluded :-

Distress	Com	nittee	s.	Net No. of Applicants on Registers at end of Dec., 1908.	No. given Employ- ment- relief.	Aggregate duration of Employ- ment- relief.	Total Amount o Wages paid
London (Cer	itral	Body	·)	1.0.4	3,896	Days. 79,087	£ 14,892
Outer Londo	on:			The second second	-	Contraction of the local diversion of the loc	
Barking Croydon			••••		12	12	3
East Ham				I,425 I,368	409 722	2,000	403 760
Edmonton	•••	••••		1,250	203	2,981	529
Erith Hornsey	•••			509 250	161 63	800	267
Leyton			,	957	312	473 2,547	145 446
Tottenham Walthamsto				2,039 1,503	957 766	3,476	609
West Ham				2,584	551	3,003 11,326	6 51 1,900
Willesden				1,578	499	5,256	1,030
Total, Ou	iter L	ondor	ı	13,681	4,655	35,674	6,742
Provincial T Englar	nd an	d Wa	ales:			FORMAN	
Northern Cou Newcastle		:		928	317	2,882	514
South Shiel	ds		•••	1,616	457	2.210	444
Sunderland Tynemouth				1,710 594	204 36	1,206 350	221
Tynemouth West Hartle	epool		••••	1,020	477	4,601	71 837
Other Town	1S (4)			1,222	333	1,402	250
Total, No				7,090	I:824	12,660	2,347
Lancashire an Barrow-in-F				1,889			
Birkenhead	•••	•••	••••	524			
Bolton Burnley				1,264 790	204	2,310	402
Liverpool			••••	1,486	257 519	1,000 11,387	173 1,249
Manchester Preston	•••		••••	5,241	2,603	29,222	5,289
Salford				550 2,269	460	4,140	814
Stockport Other Town	s (12)			649 3,528	22 705	497	78
]	4,463	743
Total, Lar Yorkshire :	ICasin	Ches		18,190	4,770	53,019	8,748
Bradford				1,664	141	1,378	230
Halifax Hull			••••	530 1,639	135 24	528 60	91
Leeds				3,795	637	8,598	12 1,230
Sheffield York				4,027 966	1,080	14,150	2,163
Other Town	s (2)			657	53	263	47
Total, Yor	kshire	• •••		13,278	2,070	24,977	3,773
Midlands : Aston Manor					-		
Birmingham				546 4,089	175 506	778 5,456	122 910
Coventry	••••		•••	1,340	186	935	158
Derby Leicester				639 1,442	480 260	3,949 2,440	592 418
Nottingham Walsall		•••		1,010	301	2,639	302
West Bromy	vich			919 750†			N N
Wolverhamp Other Town	oton			740 1,642	539	2,836	429
Total, Mid		•••	•••	1,042	696 3,143	7,283 26,316	884
Rest of Englar			and the	And And		40,510	3,815
Brighton				2,180 2,101	894	4,137	585
Bristol Cardiff				1,219	792 590	6,084 2,950	1,223 859
Hastings Maidstone		•••	••••	798	360	3.300	555
Norwich			***	805 1,508	Return not 1 656	received.	1,143
Plymouth Portsmouth	•••	•••	•••	1,321	479	2,632 Nil.	345
Southampton	a			758 557	Nil. 32	Nil. 371	Nil. 52
Swansea Other Towns	····			722 2,926			
Total, Res			 1	14,895	436	3,495	478
	a	nd W	ales	<u></u>		34,329	5,241
Total, Prov			1000	66,570	16,046	151,301	23,924
Total, Engl	and a	nd W	ales .	117,335	24,597	266,062	45,558
Scotland: Aberdeen				1,418	729	5,909	749
Dundee Edinburgh		•••		1,724 2,729	188	4,063 23,879	744
Glasgow				1,665	I,747 I,994	28,960	2,916 3,300§
Govan Greenock		•••		1,229 832	374	5,164	629
Leith				716	490	6,082	682 #
Partick Other Towns	(4)			759 945	127‡ 116	2,336‡ 1,752	335
Total, Scot				12,018	5,765	78,145	149 9,504
reland:			-				515-4
Belfast				2,090	608	10,186	1,227
Droghada	•••			316 2,686	200 650	2,500† 15,328	307 1,876
Drogheda Dublin					and the second se		-,-,-
Dublin			-	E 000	7 458		
Drogheda Dublin Total, Irela Total, Uni	nd			5,092 - 134,445 -	1,458 31,820	28,014	3,410

* Applicants on registers of 29 Metropolitan Boroughs. † Estimated. 1 Including 13 men on plecework, the aggregate duration of whose employ-ment cannot be stated. § Includes cost of food and of lodging to men employed at Farm Colony. No employment-relief was provided by the Distress Committee, but the Municipality found work for some of the men.

THE BOARD OF TRADE LABOUR GAZETTE. January, 1909.

It will be seen that the net total number of applicants remaining on the registers (after deduction of persons disqualified, those who had found work, &c.) 134,445, of whom 50,765 were in London and "Outer London"; 66,570 in the provincial towns of England and Wales; 12,018 in Scotland; and 5,092 in Ireland. The great majority of the applicants to the Distress Committees were general labourers, or labourers in the building trades. Building trade artisans were also numerous, especially in some of the London and "Outer London " boroughs, and in Brighton, Bristol, Hastings, Norwich, Plymouth, Portsmouth, Aberdeen, and Edinburgh; and artisans in other trades accounted for a considerable proportion of the applicants in centres of the metal, engineering, and shipbuilding industries, Iparticularly Birmingham and the neighbouring towns, and the Clydeside burghs, in several of which the proportion of such artisans exceeded 60 per cent. of the total number of applicants.

The total number who received employment - relief was 31,820, of whom 8,551 were in London and "Outer London"; 16,046 in the provincial towns of England and Wales; 5,765 in Scotland; and 1,458 in Ireland. The average number of days' employment - relief provided was nearly 12 per man employed; and the wages paid amounted to about 36s. 9d. per man, or 3s. 1d. a day.

REPORT OF THE TRUCK COMMITTEE. THE Departmental Committee (with the Rt. Hon. T Shaw, K.C., M.P., Lord Advocate for Scotland, as Chairman) appointed to inquire into the operation of the Truck Acts have issued their Report.* The introductory paragraphs give a brief summary of the law. The Report then deals in detail with workers outside the Acts, and with deductions from wages.

I.—Workers Outside the Acts. (1) Outworkers.—It was pointed out in the Report of the Truck Commission of 1871 that the effect of certain legal decisions had been to establish that only those persons are protected by the Acts who contract for their own personal labour, as distinguished from what has been called the "result" of labour. In the Act of 1887 a special provision was inserted for the protection of persons not working under any contract of service at all, or contract to execute any work or labour, but engaged in making in their own homes with members of their family articles from materials supplied by themselves, and selling the result of their labour to shopkeepers or other dealers. The case of the person to whom work was let out or given out to be done was left untouched. The Act of 1896 extended the duties and powers of the inspectors for the enforcement of the provisions of the Acts to "any place where work is given out by the occupier of a factory or workshop, or by a contractor or sub-contractor." Investigations into the conditions existing in the home industries of Ireland disclosed a widespread system of truck. Successful prosecutions followed, but on appeal by one of the defendants against his conviction it was held by the Irish Court of Queen's Bench, that the Truck Acts did not apply to the case of these out-workers. because upon the evidence their contract would have been performed had they had the work done either in whole or in part by others or wholly by themselves. Therefore, because there had been no anterior contract to do work personally-although there might be no moral doubt that the work had in effect been personally done—the Truck Acts were held not to apply. The Committee recommend that the Truck Acts

should be extended to out-workers.

(2) Inmates of Charitable Institutions.-The Committee consider that the application of the Acts would seriously interfere with the beneficent work done by bona-fide charitable institutions, and no abuse has been brought to their notice requiring the intervention of the law. Where, however, under the guise of charity an institution is carried on really as a profit-making concern, they consider such an institution should be put under * Report of the Truck Committee. Vol. I.-Report and Appendices. [Cd. 4442] Price 75, 3d. Vol. II, and III.-Minutes of Evidence. [Cd. 4443 and 4444.] Price 3s. rd. each. Wyman & Sons, Ltd. the same law as to truck which applies to its commercial rivals.

(3) Shop Assistants and Others "Living in."-The Committee were required to consider and report whether the practice of shop assistants and report classes of workpeople being lodged and boarded by their employers gives rise to abuses needing remedy by an extension of the Truck Acts, or by other action of the State. They recommend :---

(a) That power should be given to a central authority to make regulations as to the accommodation provided in living-in establishments. These regulations should make provision with regard to sanitation, lavatory, bath and sanitary accommodation, ventilation and cubic space of the bedrooms, single beds, &c., and should prohibit the exclusion of workers returning after the hour of locking

up. The regulations should cover all establishments where assistants live in. Any distinction that may be necessary between establishments only employing one or two assistants and the larger establishments can be provided for in the regulations.

(b) That the law as to the sale of food unfit for human consumption should be extended to cover the case of an employer supplying, or having in his possession for the purpose of supplying, to his assistants food unfit for human consumption.

(c) That the law should provide for inspection of the living-in arrangements of shops by inspectors of the local authority, who already inspect under the Shop Hours Acts, and that it should be their duty to enforce the regulations made by the central authority.

II. Deductions from Wages.

The Committee recommend :----

That fines should be totally abolished in the case of young persons of sixteen and under in all employments. That the maximum fine or accumulation of fines in

any one week permissible by law should not exceed five per cent. of the wages of the workman for the week. That the deduction for or payment of a fine should be made only in the week in which it is imposed, and

that no claim for arrears of fines should lie. That the inspectors of the local authority who already enforce the provisions of the Shop Hours Act should be empowered to enforce the provisions of the Truck Acts in regard to fines in shops.

That where it is shown that a bonus is liable to be withheld as a punishment for unpunctuality, breaches of discipline, &c., the Court should have power, after considering all the circumstances of the case, to decide whether the bonus is used by the employer as a means of evading the requirements of the statute, and in the event of its deciding that it is so used, to convict the employer.

That in respect of deductions on payments for bad or negligent work, or injury to materials or other property of the employer, the existing provisions of the law should be repealed, and the matter be left to be regulated under the provisions suggested in regard to fines and the ordinary common law rights of the parties.

That in respect of materials, no deductions or payments should be allowed in respect of materials such as glue, thread, paste, twine, &c., which go into the substance of the fabric or product.

That in respect of the use of tools, machinery, standing room, light, heat, &c., no deductions or payments should be allowed; the alteration of conditions thus produced being left to find its economic adjustment in wage rates, and the employer to have power to sue for any loss occasioned to him by the mis-application or loss of tools, etc. supplied for the use of the workman.

That in respect of the provision of mess-rooms and similar facilities no deductions should be allowed; any charges for these facilities to be by way of a separate bargain and separate payment.

The Committee also make recommendations with regard to deductions for rent, medicine and medical attendance, benefit societies and hospitals.

Mrs. H. J. Tennant and Mr. Stephen Walsh, M.P., sign a minority Report recommending that fines, deductions for bad work and injury to materials, the living - in system, and the bonus system should be prohibited by law.

8

The volume contains a summary of the laws of the Colonies and certain foreign countries relating to truck and fines and deductions from wages, and details of the constitution of industrial tribunals in France and Germany.

A final appendix gives particulars of legal decisions since the passing of the Act of 1896.

SHIPS BUILT IN 1908.

According to Lloya's Register of British and Foreign Shipping the total tonnage of vessels launched in the United Kingdom during 1908 was 1,003,855 tons, or 738,510 tons below the total for 1907, and lower also

than in any year since 1893. The following Table shows the annual tonnage launched in the last fifteen years :--

Year.	Mercantile and other Vessels (not War Ships).	War Ships.		
	Tons (Gross).	Tons (Displacement).		
1894	1,046,508	32,956		
1805	g00,g67	148,111		
1896	1,159,751			
1897	952,486	163,958		
1898	1,367,570	95,465		
1899	1,416,791	191,555		
1900	1,410,791	168,590		
1901		68,364		
1902	1,524,739	211,969		
IGOS	1,427,558	94,140		
	1,190,618	151,890		
1904	1,205,162	127,175		
1905	1,623,168	129,801		
1906	1,828,343	108,450		
1907	1,607,890	134,475		
1908	929,669	74,186		

The following Table shows the districts in which the greatest tonnage, including warships, was launched in 1908, with comparative figures for the previous year :---

District.	Total ((including) laund	Increase (+)or Decrease (-) in	
an Ang the West	 1908.	1907.	1908, compared with 1907.
Glasgow Newcastle Sunderland Greenock Middlesbro' and Stockton Belfast Hartlepool and Whitby	 237,305 196,089 86,547 103,470 57,210 153,517 37,843	389,173 331,005 291,606 214,484 138,621 128,939 94,469	- 151,868 - 134,917 - 205,059 - 111,014 - 81,411 + 24,578 - 55,626

There were increases in the tonnage launched at Belfast, Dundee, Barrow, and Liverpool; but in all other districts there were large decreases as compared with 1907.

REPORT OF FAIR WAGES COMMITTEE.

THE Committee appointed by the Treasury to consider the working of the Fair Wages Resolution, as embodied in Government contracts, have presented their Report.* The "Fair Wages" Resolution was passed by the

House of Commons on February 13th, 1891, and was as follows :-

"That in the opinion of this House, it is the duty of the Government in all Government contracts to make provision against the evils recently disclosed before the Sweating Committee, to insert such conditions as may prevent the abuse arising from sub-letting, and to make every effort to secure the payment of such wages as are generally accepted as current in each trade for competent workmen.

The Committee point out that the last clause of the resolution is in practice interpreted to refer to the wages current in the district in which the work is carried out.

The Committee found that, on the whole, neither the evidence submitted to them, nor the number of cases brought to the notice of the Departments, seemed to indicate any widespread defects in the working of the Fair Wages clause in contracts; and the employers and some of the workpeople's representatives who gave evidence before the Committee appeared to be satisfied with the present arrangements. Others of the Trade Union representatives, however, considered that the clause had been of little use, their chief complaints being : the difficulty of protecting the workers in unorganised trades and in isolated factories; the employ

* Report, Cd. 4422, price 54d. Minutes of Evidence, Cd. 4423, price, 2s. ; d.

ment of women, girls, apprentices, &c., at lower rates of wages on work claimed by fully skilled men; sub-division, or "sectionising," of work; payment for piecework at rates yielding only the bare equivalent of the current time rate; delay in dealing with complaints of breaches of the clause.

The Committee dealt with these and other objections, their principal recommendations being as follows :---

Ascertainment of the "Current" Rate of Wages .- The Trade Union representatives generally desired that contractors should be required, not only to pay the Trade Union rate of wages, but also to observe Trade Union "conditions"—a term which includes such matters as hours of labour, rate of payment for overtime, proportion of apprentices to journeymen, &c.

As regards rates of wages, the Committee found that the proposed substitution of "Trade Union" for "current" rate would be either superfluous or inequitable—superfluous if the Trade Union rate was so far accepted by the employers that the majority of the workpeople in fact obtained that rate; inequitable if the Trade Union rate was obsolete, or was only observed by a minority of employers and workpeople.

As regards Trade Union "conditions," the Committee found that the enforcement of these conditions would entirely exclude some firms from tendering, even though they paid the Trade Union rate of wages. The Committee, however, thought that certain " conditions " might well be considered as falling within the scope of the Resolution when generally accepted, and should be enforced equally with the current rate of wages. For example, overtime should be paid for at the usual overtime rate; and the hours of labour should be those generally accepted. Otherwise, while nominally paying he current rate of weekly wages, a contractor might work his employees longer than the recognised hours for the same wages, and thus in effect pay less than the current rate of wages *per hour*. While the Committee do not recommend that Government contracts should be restricted to what are technically known by Trade Unionists as "fair houses," they think that great care should continue to be taken in selecting firms to be placed on the list of contractors, so as to ensure that only good employers should be admitted.

(ii.) Piecework Earnings .- In trades in which both time and piece rates of wages are paid, persons employed on piece-work are, as a general rule, expected to produce a greater output in a given period than those engaged on similar work and paid by time. The Committee think that the principle that piece-work earnings are expected to exceed time wages should be recognised, though no rule can be universally applied as to the exact proportion between the two amounts; individual complaints must be dealt with in accordance with the special circumstances of each case. In all cases where such a comparison between time and piecework earnings is likely to be required, the Committee recommend that contractors should be enjoined to keep records of the time worked by pieceworkers. (iii.) Unorganised Trades. — These are the trades (of

which tailoring is a conspicuous example) in which either the employers or the workpeople, or both, are so unorganised that no concerted action is possible by which a rate can be formally or tacitly agreed upon between the parties. In all such cases, and in any other case in which the Department concerned considers that difficulties are likely to arise in ascertaining the "current" rate of wages, the Committee recommend that one or other of the under-mentioned methods, or a combination of them, should be adopted :-

(a) The rates to be paid to the various classes of workpeople for each operation to be specified in the contract.

(b) A minimum time rate of wages to be fixed, below which no person engaged on the contract work should be paid.

(c) Wages in unorganised trades to be fixed by Wages Boards

(d) Contractors to be required, when tendering, to state rates of wages and hours of labour proposed to be paid and observed.

THE BOARD OF TRADE LABOUR GAZETTE. January, 1909.

The first of the above methods (a) has been adopted by the London County Council in their clothing contracts, and the second (b) by the Post Office in certain contracts. The Committee refer to the danger, with regard to method (a), that the rates fixed might be so high as to enable the contractor to employ his workpeople concurrently on private work at excessively low rates, and to the difficulty which arises in regard to (b) in cases where the workpeople are employed only part time on Government work in any one week. They suggest in both cases that an hourly rate might be fixed in the contract, and that it should be required that the earnings of any person who, for any portion of the week, was employed on contract work should not average less than such hourly rate for the whole time worked during the week, whether on Government or other work.

With regard to (c), the Committee observe that a general system of Wages Boards could not be set up for Government work only, but that the matter should be dealt with as part of the general question of the institution of Wages Boards. (See Report* of the Select Committee on Home Work.)

Method (d) is that adopted by the Canadian Government in some of their contracts. The Committee recommend that, if any scheme of this character should be adopted, the Government should signify that the rates submitted by the contractors were not necessarily accepted as the "current" rates, and that the obligation to pay " current " rates still continued.

(iv.) Isolated Factories.-Where the employer tendering for a contract is the only employer engaged in the for a contract is the only employer engaged in the particular trade in a district, it is impossible to decide upon the "current" rate of wages by reference to the rate paid by competing firms. In such cases the current rate might be decided by agreements between the employers' and workpeople's organisations, covering large areas; or fixed by analogy with other districts, or with other trades in the same district. The investigations of the Board of Trade into rents, prices, wages, and cost of living might be utilised in the fixing of suitable rates in such cases.

(v.) Subdivision of Work, or "Sectionising."-Operations for which a certain rate is current sometimes tend to be split up into a number of processes for which sectional rates are paid, some of which are lower than the current rate for the whole; and in some cases no "current" rate of payment for the various sectional processes can be said to exist.

The Committee recommend that such cases should be dealt with on their merits ; they point out that the whole tendency of modern industry is towards specialisation of this kind, and they see "no good reason for restricting Government contractors in particular"... to existing methods of production, "or for interfering with a natural and legitimate tendency in the development of economic production." (vi.) Employment of Women .- The Committee found that the competition of female labour was viewed with considerable alarm in certain trades by the representatives of the men; but they do not consider that the Government is called on to interfere so long as the current rate is paid for both kinds of labour. They do not consider that it was the intention of the Resolution to enforce the payment to women of the rate " current " for men employed on the same class of work, but they observe that the unorganised condition of women's labour tends to depress their rates of wages, and renders it necessary for Government Departments to watch very carefully the trades in which women are engaged on contract work.

(vii.) Other Recommendations.-Other recommendations of the Committee are :- That the "fair wages" clauses of the contract should be posted in all works in which Government contracts are being executed, it being left to the workers to see that the employer carries out his obligations in this respect ; that the names of successful tenderers, so far as practicable and at the discretion of the Departments concerned, should be published in the BOARD OF TRADE JOURNAL OF the BOARD OF TRADE * H.C.. 246 of Session 1908. Price 51d. A detailed account of this Report appeared in the LABOUR GAZETTE for August, 1908, pp. 239-40.

LABOUR GAZETTE ; that a uniform set of clauses should be drawn up for use by all Departments; and that the several Departments should co-operate in other matters (such as inspection, dealing with complaints, &c.) as much as possible. With a view to furthering the latter object it is suggested that an advisory Committee should be formed of representatives of the different contracting Departments, to meet from time to time for the discussion of matters of common interest and the settlement of disputed questions.

II

EMPLOYMENT IN THE COLONIES.*

(Monthly report, compiled by the Emigrants' Information Office, 31 Broadway, Westminster, S.W., from the latest official and other reports, newspapers, etc.)

Canada.

There is no demand now for more emigrants of any kind except farmers and female servants. There have been a large number of unskilled labourers out of work in the majority of the cities, as is usual during the winter season. Every emigrant, male or female, 18 years of age or over, who arrives in Canada, must have in his or her possession the sum of 25 dols.-or between January 1st and February 15th, 1909, the sum of 50 dols .- in addition to a ticket to his or her destination ; unless satisfactory evidence is furnished that the emigrant is going to some definite employment or to relatives or friends already settled in Canada who would take care of such emigrant. All emigrants sent out to Canada by British charitable societies or by public funds, must obtain certificates from the Canadian Emigration Authorities, Charing Cross, London, S.W., that they are suitable settlers for Canada. Special attention is drawn to the fact that whenever an immigrant has within two years of his or her landing in Canada become a public charge, or an inmate of a penitentiary, gaol, prison, or hospital or other charitable institution, he may, under existing Canadian Law, be deported together with all those dependent on him or her, after investigation of the facts.

Australia.

A large number of farmers, farm labourers and female servants went out under the assisted passage system last year to New South Wales. There is an excellent demand for these classes in that State, as well as in Queensland, Western Australia, and Victoria, all of which States grant reduced passages to emigrants. The prospects for mechanics are not so good unless they are specially skilled, and there is very little opening for miners or town labourers. There have been serious disputes as to wages at the large Broken Hill Silver Mines in New South Wales-which employ several thousand miners-and one or two mines have closed down.

New Zealand.

There is a good demand for farmers, farm labourers, shepherds, milkers, and female servants, and reduced passages are granted to approved members of these classes. There is no general demand for mechanics, but at this season of the year competent men can get work. There is no opening for men who want light work, nor for clerks; colonial experience is considered to be essential for clerks, and there is always a surplus of men awaiting engagements.

South Africa.

Cape Colony .- Emigrants should avoid Cape Colony at the present time, as there is no demand for them anywhere.

Natal.-The Municipality of Durban have issued a notice, warning all those who are in search of employment, that numerous artisans, mechanics, clerks, and labourers are unemployed, and that there is little prospect of newcomers obtaining work.

Transvaal and Orange River Colony.-The supply of labour in both these Colonies is greater than the demand, except in the case of female servants, for whom there are occasional openings.

* Handbooks (with maps) on the different Colonies may be obtained from the Emigrants' Information Office, at a penny each, post free.

TO

THE BOARD OF TRADE LABOUR GAZETTE. January, 1909.

LABOUR ABROAD.

LABOUR ABKOAD. [NOTE,—The following reports include an abstract of such official information as is available with regard to the state of employment in foreign countries, in order to indicate, as far as possible, the fluctuations in employment in each country from period to period. The bases of the official statistics published in these countries are, however, not the same as those for the United Kingdom, and therefore the figures quoted below cannot be properly used with those on p. 1 to compare the actual level of professment in the United Kingdom with that in foreign countries. (For further information on the subject of the bases of the unemployment statistics of the various countries, see p. 104 of Cd. 2337 of 1904, and pt. 5214 of Cd. 4032 of 1908.)] ERANCE *

FRANCE.*

Employment in November.—Employment declined in the building and allied trades. In the metal and engineering trades there was no change on the whole; there was much unemployment among watchmakers of the Franche-Comté. In the textile trades employment improved in the Nord Department, and continued satisfactory in the Vosges, but declined in the Ardennes ; in the Seine-Inférieure Department it was moderate. In silk manufacture the improvement in the St. Etienne district and with power-loom weavers in the Lyons district continued. In garment making employment showed scarcely any change from a month ago. In the printing trades it improved both at Paris and in the provinces. There was still much unemployment among leather dressers and tanners at Millau, and among dock and wharf labourers. Unemployment increased among vineyard workers in the south of France, as in the majority of centres winter work had not commenced. With wood-cutters, owing to differences between the Trade Unions and the wood merchants, there was no decrease in the number of unemployed. Among gardeners at Paris employment was satisfactory for the time of year.

Returns showing the number of members unemployed in November were received by the French Labour Department from 968 Trade Unions, with an aggregate membership of 223,063. Excluding returns from the miners' Unions in the Pas-de-Calais, 9:4 per cent. of the members were described as unemployed, as compared with 8.7 per cent. in the previous month, and 9.4 per cent. a year ago.

Coal Mining in November .- The average number of days worked per week by persons employed underground in coal mines in France during November was 5.97, as compared with 5.97 in October, and 6.01 in November, Taking surface and underground workers together, 95.69 per cent. worked full time (six days or over per week), and 3.63 per cent. from five to six days. In the previous month the corresponding percentages were 90.16 and 9.63, and in November, 1907, 97.41 and

Labour Disputes in November .- Forty-five disputes (42 strikes and three lock-outs) were reported to the French Labour Department as having begun in November, compared with 74 in the previous month, and 89† in November, 1907. In 39 of the new disputes 4,597 work-November, 1907. In 39 of the new disputes 4,597 work-people took part, as compared with 6,496 workpeople who took part in 73 of the October disputes, and 7,529 who took part in 77 disputes in November, 1907. The trades in which most disputes occurred were the textile (10), building (8), metal and transport (5 each). Of 41 new and old disputes which were reported to have terminated, 9 resulted in favour of the workpeople and 16 in favour of the employers while 16 were and 16 in favour of the employers, while 16 were compromised.

Conciliation and Arbitration in November. - Four instances of recourse to the law on conciliation and arbitration were reported to the French Labour Department in November. In one case a committee of conciliation was formed, but did not succeed in arriving at a settlement; the dispute, however, was terminated by direct agreement later. In the other three cases the employers refused to take part in the conciliation proceedings; in two of these the disputes were ultimately settled by direct agreement.

GERMANY.

Employment in November .- The following is a translation of a statement which appears in the issue of the * Bulletin de l'Office du Travail (Journal of the French Labour Department.)

Reichs-Arbeitsblatt (the journal of the German Labour with the previous month, the condition of the labour market in November showed a decline. This was due in the first instance to a number of seasonal influences, above all the decreased activity in the building trades, and the close of the season in various branches of the clothing trades, garment making in particular. addition to this slackness in the seasonal trades, there was a continuance of the decline in a number of the larger industries. Thus the Ruhr colliery industry continued depressed owing to insufficient orders coming in from consumers, more particularly from ironworks; for this reason short time was largely worked. The same was reported for lignite mining, where the state of trade was, on the whole, unsatisfactory. In the pig iron industry stocks continued to accumulate. In steel works and rolling mills employment was worse than a month ago, and the supply of labour exceeded the demand, especially in the north-west of Germany. In iron foundries there was likewise a large surplus of labour owing to the continued unsatisfactory state of trade. In railway carriage building there was a decline which had an unfavourable effect on the labour market. As regards the textile trades, employment in cotton-spinning, and to a large extent in cotton-weaving, was continuously unsatisfactory, and there was no longer any scarcity of workpeople, as had been reported in the earlier months of the year for these branches. The reports of the factory sick funds for the textile industry as a whole, however, showed a slight increase in the number employed. In the chemical trades, colour factories especially complained of decreased sales, both in the home and foreign markets. The electrical industry had still on the whole a sufficiency of work, though many workpeople offering their services could not be taken on, especially in the large towns. Against this decline in the larger industries there was an improvement, owing to the approach of Christmas, in a small number of industries, especially in commercial undertakings, in certain branches of the food preparation trades, and in the printing and bookbinding trades."

BELGIUM.*

Employment in November .- According to returns made to the Belgian Labour Department, 5 6 per cent. of the 43,257 members of 198 Trade Unions reporting were unemployed towards the latter part of the month, as compared with 5'7 per cent. in October, and 3'0 per cent. in November, 1907. (As regards foreign unem-ployment statistics in general, see note under "Labour Abroad" above.)

HOLLAND.+

Employment in November .- In general there was no improvement in the building trades, and in many towns unemployment increased. In the larger metal and engineering trades and in shipbuilding the state of employment varied. In the textile trades there was little change compared with the previous month. neither the ready-made nor the bespoke branches of the men's tailoring trade was there much activity for the time of year, and employment was less favourable than usual. In the boot and shoe trades employment generally was slack. The slackness continued in most branches of the woodworking trades, but in some cases, e.g., for cabinet makers, trunk makers and coopers, there was a slight improvement. In the printing trades the improvement continued, but the state of employment was still much below the normal. Most occupations connected with the cultivation of bulbs come to an end in November. In the margarine trades employment was rather better than in October, but the brewing and mineral water trades were passing through their slack season. Persons engaged in the cocoa and chocolate trades were busy, owing to the approach of Christmas.

* Revue du Travail (Journal of the Belgian Labour Department). † Maandschrift van het Centraal Bureau voor de Statistiek (Journal of the Dutch Central Statistical Office).

THE BOARD OF TRADE LABOUR GAZETTE. January, 1909.

ENG

Cum Sout Wes Land Deri

Labour Disputes in November .- Nine disputes, six of which directly affected 91 workpeople, were reported as having commenced in November. Six disputes (including three of the above) terminated during the month. Of three disputes of which the results were known, two ended in favour of the workpeople, and the remaining one was compromised.

SWEDEN.

State of Employment in November.—A despatch from H.M. Chargé d'Affaires at Stockholm, dated November 25th, states that at that date the adverse influence of general trade depression was being felt by the labour market. The industries chiefly affected by the stagnation in trade were the metal, engineering, woodworking, building and textile trades. A report issued by the Swedish Board of Trade, dealing with unemployment, stated that the number of unemployed was large relatively to Sweden's small population. In the building industry activity was 50 per cent. less than a year ago. Other industries suffered in consequence, especially the iron and wood trades, which were also affected by a reduced demand from abroad. In the iron and steel and engineering trades, in all branches of the wood trade, and in the wood-pulp, paper, textile, stone, margarine and cigar trades, production diminished; in the case of the tile and cement factories at Skane the reduction amounted to 60 per cent. Many dismissals and much short time were reported, and in some cases works were closed. In machine manufacture it is estimated that workpeople had to be reduced by 10 per cent. The public employment bureaux reported about 227 applicants for every 100 situations, or about double the proportion of last winter. The despatch estimates that there were about 6,000 unemployed in Stockholm, over 2,000 in Gothenburg, and about 1,800 in Helsingborg, with numbers of factory and farm hands in the south, in addition to several thousands in the sugar industry there. The report mentioned above recommends the Government and municipal and other communal authorities to undertake such suitable public works as will afford employment.

NORWAY.

Employment in November.*-The following Table shows the percentage of members unemployed in certain Trade Unions which made Returns to the Norwegian Central Bureau of Statistics for each of the three months, November and October, 1908, and November, 1907 :--

a cla still faith and	M	Membership.			Percentage Unemploye at end of		
Group of Trades.	Nov.,	Oct.,	Nov.,	Nov.,	Oct.,	Nov,	
	1908.	1908.	1907.	1908.	1908.	1907.	
Carpenters, &c	707	712	707	10'2	5'6	4'4	
Painters and Masons	720	806	827	35'0	177	25'2	
Metal Workers	5,336	5,268	5,169	3'6	3'4	0'8	
Boot and Shoe Makers	474	492	414	1'7	0'5		
Printers	1,325	1,322	1,268	0'5	0'5	0 8	
Bakers	210	200	172	12'4	16'5	11'6	
Wood Pulp & Paper Makers	680	694	675				
Sawyers and Planers	712	741	875	9'3	7'8	10'6	
Cablnet Makers	295	292	256	1'0	0'7	0'8	
Total	10,459	10,527	10,363	6.0	4'4	3'9	

Abroad " on p. 12.)

UNITED STATES OF AMERICA.

Employment in Chicago .- In a despatch to the Foreign Office from H.M. Acting-Consul at Chicago, dated December 14th, it is stated that about 120,000 persons were out of work in Chicago at that date, half of these being unskilled labourers. Although public and charitable agencies had more calls on them for assistance than ever before at that time of the year, they did not expect the suffering to be so acute as in the previous year, as so many foreigners had returned to Europe. It was most important, however, that people should not think of going to Chicago at present, especially those without a trade.

* Information supplied by the Norwegian Central Bureau of Statistics,

REPORTS ON EMPLOYMENT IN THE PRINCIPAL INDUSTRIES IN DECEMBER.

13

COAL MINING.

(Based on 502 Returns-440 from Employers, 52 from Trade Unions, and 10 from Local Correspondents.)

EMPLOYMENT in the coal mining industry was fairly good during the four weeks ended December 19th, and showed some improvement as compared with a month ago. It was not so good as a year ago.

Returns relating to 1,365 pits employing 653,239 workpeople showed that the average number of days* worked per week during the four weeks ended December 19th, 1908, was 5'29, as compared with 5'19 in November, and 5.63 a year ago.

Of the 653,239 workpeople covered by the Returns 500,176 (or 76.6 per cent.) were employed at pits working 20 or more days during the four weeks ended December 19th, 1908, while 345,863 (52.9 per cent. of the whole) were employed at pits working 22 days or more.

The highest average number of days worked per week in December was in South Wales and Monmouthshire (5.70), and the lowest in Nottingham and Leicester (4.61)

The following Table shows the average number of days worked per week by the pits during the four weeks ended December 19th, 1908, together with the figures for similar periods in November, 1908, and December, 1907:-

Districts.	No. of Workpeople employed in Dec.,	worked Collie	number per week eries in F eeks ende	Increase(+ or Decrease (-) in Dec., 1908, as com- pared with			
· Mintelling of	rgo8, at the Collieries included in the Table.	Dec. 19th, 1908.	Nov. 21st, 1908.	Dec. 21st, 1907.	A m'nth	A	
GLAND & WALES.		Days.	Days.	Days.	Days.	Days.	
thumberland	45,648	5'27	5'24	5'48	+ .03	- '21	
ham	114,443	5'45	5'35	5'59	+ .10	- '14	
nberland	7,457	5'15	4'94	5'50	+ '21	- '35	
th Yorkshire	68,282	5.28	5'27	5'90	+ '01		
st Yorkshire	24,836	4'99	4'71	5'25	+ '28	- '26	
cashire and Cheshire	58,133	5 05	4'76	5'58	+ '29	- '53	
byshire ··· ···	41,782	5'00	4'78	5'57	+ '22	- '57	
tingham and Leicester	35,024	4.61	4'70	5'16	- '09	- '55	
fordshire	29,293	5'11	5'03	5'65	+ '08	- '54	
wick, Worcester, and Salop	8,759	5'45	5'15	5'55	+ '30	10	
ucester and Somerset	8,185	5'13	4'98	5'58	+ .12		
th Wales	11,308	5'54	5'30	5'81	+ '24	- '27	
th Wales and Mon	144,048	5'70	5'57	5'93	+ .13	- '23	
ENGLAND AND WALES	597,198	5.82	5 •20	8.66	+ •12	- •34	
SCOTLAND.	and the second						
st Scotland	25,400	5'00	4'93	5'17	+ .02		
Lothians	4,438	5.08	5'14	5'46	102		
	25,485	5.06	5'36	5.49	- '30	- '43	
SCOTLAND	55,323	5.03	5.14	B ·32	- '11	- •29	
IRELAND	718	5'59	5'37	5'45	+ '22	+ '14	
United Kingdom	653,239	5.29	5-19	8.63	+ •10	- •34	

Employment during December was good generally in Northumberland, Durham and South Yorkshire, and showed some improvement as compared with a month ago. The average number of days worked was less than a year ago, especially in South Yorkshire. In Lancashire and Cheshire and in Derbyshire employment was moderate, and as compared with a year ago there was a decline of over half a day per week. In Leicestershire employment continued bad, and was worse than a year ago. In South Wales it was good, especially at pits producing anthracite. In Scotland the average number of days worked per week (5.03) was 0.29 lower than in December, 1907, the decline being most marked

* The figures in this article only show the number of days (allowance being made in all the calculations for short days) on which coal was hewn and wound at the collieries included in the returns received. It is not necessarily implied that all the persons employed at these collieries worked the whole number of days.

in Fifeshire; employment in the Lothians and in Ayrshire was fair; in Lanarkshire it was moderate.

The following Table shows the numbers employed and the average number of days worked per week, classified according to the principal kind of coal produced at the pits at which the workpeople were employed. At pits employing 218,059 workpeople it was not found possible to state which class of coal predominated, and they are entered in the Table under the term "mixed." Compared with a month ago there was some improvement at each class of pit. As compared with a year ago all classes, except anthracite, showed a decline, which amounted to 0.33 of a day per week at house coal pits and manufacturing and steam coal pits respectively.

Description of Coal.	No. of Workpeople employed in Dec., 1908, at the	worl by t	e number ked per w he Collie r Weeks	ries	Increase (+) or Decrease (-) in Dec., 1908, as com- pared with
	Collieries included in the Table.	Dec. 19th, 1908.	Nov. 21st, 1908.	Dec. 21st, 1907.	A A m'nth year ago. ago.
Anthracite Coking Gas House Manufacturing and Steam Mixed	7,987 33,717 39,247 83,771 270,458 218,059	Days. 5'83 5'45 5'44 4'99 5'38 5'23	Days. 5'73 5'31 5'34 4'81 5'31 5'12	Days. 5'73 5'73 5'54 5'35 5'54 5'35 5'71 5'63	Days. Days. + '10 + '10 + '14 - '28 + '10 - '10 + '18 - '36 + '07 - '33 + '11 - '40
All Descriptions	663,239	5-29	5.19	5.63	+ .1034

The **Exports** of coal, coke, and manufactured fuel in December, 1908, amounted to 5,371,904 tons, or 189,638 tons more than in November, 1908, but 47,037 tons less than in December, 1907.

IRON, SHALE, AND OTHER MINING AND QUARRYING.

(Based on 83 Returns-66 from Employers and Employers' Associations, 3 from Trade Unions, and 14 from Local Correspondents.)

EMPLOYMENT was good in iron and shale mines, and about the same as a month ago and a year ago.

It continued generally fair in tin, copper, and lead mines; and moderate, on the whole, in quarries.

Mining.

Iron Mining. — During the four weeks ended December 19th, 1908, the average number of days worked per week by all mines and open works included in the Returns was 5.75, as compared with 5.81 a month ago and 5.82 a year ago.

The Returns are summarised in the following Table:---

Districts.	No. em- ployed in Dec., 1908, at the	work	Number ed per w n 4 week	Increase (+) or Decrease (-) in December, 1908, a compared with		
	Mines included in the Returns.	Dec. 19th, 1908.	Nov. 21st, 1908.	Dec. 21st, 1907.	A month ago.	A year ago.
		Days.	Days.	Days.	Days,	Dave.
Cleveland	7,560	5.85	5.84	5'90	+ 0.01	- 0.02
Cumberland and Lancashire	4,568	5.75	5.82	5'78	- 0'07	- 0.03
Scotland	771	5'75	5'77	5'70	- 0'02	+ 0'05
Other Districts	2,420	5'42	5'69	5'71	- 0'27	- 0'29
All Districts	18,319	8•75	5•81	5-83	- 0.08	- 0.07

Of the total number of workpeople covered by the Returns 89'3 per cent. worked 22 or more days during the four weeks ended December 19th, as compared with 88'0 per cent. a month ago and 95'6 per cent. a year ago.

Shale Mining.—At the mines respecting which Returns have been received 3,431 workpeople were employed in the four weeks ended December 19th, as compared with 3,393 in the previous month, and 3,240 a year ago. The average number of days worked per week by the mines included in the Returns in the four weeks ended December 19th, was 5.81, as compared with 5.77 a month ago, and 5.80 a year ago.

Tin and Copper Mining.-Employment continued fair in the Camborne district, and some improvement on the previous month was reported from the St. Just district; elsewhere in Cornwall employment was slack. *Lead Mining*.—Employment was fair in North Wales, moderate in the Weardale district.

Quarrying.

Slate.—Employment continued slack in North Wales, and there was some short time both in the Carnarvon and in the Festiniog districts. Employment was quiet at Ballachulish (Argyllshire), where there was also short time.

Granite. — Employment in the macadam trade in Leicestershire was good. It was dull, but showed a slight improvement on a month ago, in Aberdeenshire. It was fair at Gunnislake, bad at Princetown, and dull in the Penryn district.

Limestone.—Employment was generally affected by bad weather. It was good in North Wales until the snow stopped all work; in Cumberland there was an improvement on a month ago. In the Cleveland district it was moderate, with some short time. In the Buxton district it was dull, but slightly better than a month ago. In the Somerset blue lias quarries, and in the Plymouth district, employment continued bad.

Other Stone. — Employment continued good in the Clee Hill road material quarries and in chert quarries at Bakewell. In sandstone quarries in North Wales it was good until affected by the weather. It was fair in the Forest of Dean, but slack in the Bath stone quarries. Employment was fairly good in the Sheffield district; in the grindstone trade it was slack at Barnsley and Wickersley. In grindstone and building stone quarries in the Rowsley district it was moderate. It was slack in grindstone quarries in the Gateshead district. In Forfarshire employment continued bad.

Settmaking.—Employment was good, and better than a month ago in Leicestershire. It was fair in Scotland, and in North Wales. It was also fair in the Sheffield district. In the Clee Hill district employment continued quiet.

China Clay.—Employment continued good in the St. Austell and Lee Moor districts.

PIG IRON INDUSTRY.

(Based on 114 Returns—109 from Employers and an Employers' Association, and 5 from Local Correspondents.)

EMPLOYMENT in this industry during December continued moderate. It was worse than a year ago. The total number of furnaces in blast at the end of

December, 1908, was 286, as compared with 289 in November, 1908, and 305 in December, 1907. During December 1 furnace was re-lit (in Yorkshire), and 4 were either damped down or blown out (1 each in the Cleveland district, Cumberland, Lancashire, and Derbyshire). The number of workpeople employed at the works respecting which returns were received was 22,100 in December 1908; a decrease of 3.5 per cent. as compared with a year ago.

Districts.	Number o the Retu	f Furnaces, i rns, in Blast	ncluded in at end of	Decreas	the $(+)$ or se $(-)$ in 1908, as red with			
	Dec., 1908.	Nov., 1908.	Dec., 1907.	A month ago.	A year ago.			
GLAND & WALES-		CALL IN	Car Killing	(Trans	1			
veland	80	81	78	- I	+ 2			
mberland & Lancs.	26	28	28	- 2				
and S.W. Yorks	II	10	14	+ 1	- 3			
rby & Nottingham	29	30	40	- I	-11			
cester, Lincoln, }	26	26	26		1.9			
fford & Worcester	34	34	34					
Vales&Monmouth	8	8	15		- 7			
er districts	7	7	7		ale and the			
gland & Wales	221	224	248	- 3	- 21			
tland	65	65	63		+ 2			
Total	285	289	305	- 3	-19			

Eng

Sco

January, 1909. THE BOARD OF TRADE LABOUR GAZETTE.

The Imports of iron ore in December, 1908, amounted to 535,872 tons, or 15,496 tons less than in November, 1908, but 15,507 tons more than in December, 1007

The **Exports** of pig iron from the United Kingdom in December, 1908, amounted to 86,315 tons, or 13,942 tons less than in November, 1908, and 7,245 tons less than in December, 1907.

IRON AND STEEL WORKS.

(Based on 213 Returns-196 from Employers, received partly direct and partly through the Trade Correspondent; 3 from Trade Unions; and 14 from Local Correspondents.)

EMPLOYMENT at iron and steel works during December continued about the same as in the previous month. It was worse than a year ago.

The aggregate number of shifts worked during the week ended December 19th, 1908 (*i.e.*, number employed multiplied by the number of shifts worked), was 456,300, an increase of 900 shifts (or 0.2 per cent.) as compared with November, 1908, but a decrease of 58,500 shifts (or 11.4 per cent.) as compared with December, 1907.

	empl	r of Wor oyed by king Ret			ge Numi vorked p		
	In week ended Dec.	Decrea	se (+) or se (-) as red with	In week ended Dec.	Decreas	Increase (+) or Decrease (-) as compared with	
	1908.	A month ago,	A year ago.	19th, 1908.	A month ago.	A year ago,	
Departments.	heper	1000	te line	A Los	osta a a		
Puddling Forges	9,293 3,766 419 1,803 621 1,756	$ \begin{array}{r} - & 107 \\ - & 40 \\ + & 19 \\ + & 6 \\ + & 94 \\ + & 4 \end{array} $	-1,234 -744 -67 -18 -33 -52	4.65 4.63 5.17 5.93 5.75 5.47	- 0'10 + 0'07 - 0'04 + 0'09 - 0'08 - 0'02	- 0'32 - 0'38 - 0'45 - 0'01 - 0'12 - 0'07	
Total, Iron	. 7,658	- 24	-2,148	4.91	- 0.03	- 0.26	
STEEL : Open Hearth Melting Fur- naces	7,446	- 112	- 743	5'78	+ 0.03	- 0'07	
Crucible Furnaces Bessemer Converters Rolling Mills Forging and Pressing Fonding Other Departments Mechanics, Labourers	521 1,567 13,761 2,559 6,627 6,528 7,075	$ \begin{array}{r} - & 3 \\ - & 89 \\ + & 52 \\ + & 37 \\ + & 20 \\ + & 9 \\ - & 145 \end{array} $	$\begin{array}{r} - & 60 \\ - & 212 \\ - & 1,414 \\ - & 201 \\ - & 821 \\ - & 74 \\ - & 924 \end{array}$	4'90 5'08 5'11 5'34 5'76 5'76 5'76	+ 0.69 + 0.02 + 0.31 + 0.47 + 0.09 - 0.01	- 0'85 - 0'09 - 0'23 - 0'35 - 0'14 - 0'11 - 0'03	
Total, Steel	46,084	- 232	-4,449	8.84	+ 0.12	- 0.15	
IRON OR STEEL (not dis- tinguished): Rolling Mills	9,982 603 708 3,276 6,580	$ \begin{array}{r} - 389 \\ - 103 \\ + 13 \\ + 38 \\ - 29 \\ \end{array} $	-1,580 -183 -32 -32 -3 +143	5.04 5'11 5'87 5'78 5'78	+ 0'20 + 0'05 + 0'02 - 0'02	- 0'15 - 0'27 - 0'07 - 0'01 - 0'03	
Total, Iron or Steel (not distinguished)	21,149	- 470	-1,655	5-41	+ 0.01	- 0.07	
Grand Total	84,891	- 726	-8,252	5-38	+ 0.08	- 0.15	
Districts. Northumberland & Durham Cleveland Sheffield and Rotherham Leeds, Bradford and other Varkhise Taemer	8,988 7,992 15,008 3,805	-395 +236 -32 -35	-2,241 + 168 -1,087 - 606	5.16 5.63 5.50 5.29	+ 0'05 - 0'01 + 0'36 - 0'04	- 0'28 - 0'02 - 0'22 - 0'42	
Yorkshire Towns Cumberland, Lancs, & Ches. Staffordshire Other Midland Counties Wales and Monmouth	8,762 9,627 4,710 9,816	+ 67 - 161 + 125 - 421	-2,353 - 743 - 567 - 765	5'38 5'22 5'26 5'53	- 0'07 - 0'06 - 0'03 + 0'03	- 0'12 - 0'26 - 0'27 - 0'08	
Total, England and Wales Scotland	\$8,708 16,183	- 616 - 110	-8,194 - 58	5'39 5'31	+ 0'07 + 0'02	- 0'19 + 0'01	
Total	84,891	- 726	- 8,252	5.38	+ 0.08	- 0.15	

As compared with a month ago there were increases in the number of workpeople employed in the Cleveland, Cumberland and Lancashire, and "Other Midland Counties" districts, but decreases in all the other districts. As compared with a year ago there was a slight increase in the Cleveland district; in all other districts there were decreases, most marked in Northumberland and Durham, Sheffield and Rotherham, and Cumberland and Lancashire. The departments chiefly affected by the decreases as compared with a month ago were the rolling mills and open hearth, melting furnaces; as compared with a year ago the decline was general, and was most marked at rolling mills and puddling forges.

The average number of shifts worked per man per week was 5'38, as compared with 5'30 in November, 1908, and 5'53 in December, 1907. Compared with a month ago there was no great change in the number of shifts worked, except in the Sheffield and Rotherham district, where there was an increase of 0'36 of a shift. None of the principal departments showed any marked change, except steel foundries (increase of 0'47 of a shift). Compared with a year ago there was a general decrease, which was greatest in the Leeds, Bradford, &c., district. The principal departments most affected were puddling forges and rolling mills.

The Imports of iron and steel and manufactures thereof during December, 1908, amounted to 101,823 tons, or 5,671 tons less than in November, 1908, but 1,153 tons more than in December, 1907.

The **Exports** of iron and steel and manufactures thereof (excluding pig and puddled iron, and tinned plates and black plates for tinning) during December, 1908, amounted to 188,533 tons, or 6,281 tons less than in November, 1908, and 6,291 tons less than in December, 1907.

TINPLATE AND STEEL SHEET WORKS.

(Based on 57 Returns-55 from Employers, 1 from a Trade Union, and 1 from a Local Correspondent.)

EMPLOYMENT in this industry continued very good. It was better than a month ago and a year ago.

At the works covered by the Returns, 406 tinplate mills were working at the end of December, as compared with 395 a month ago, and 388 a year ago. The numbers of sheet mills working at the same dates were 50, 49 and 48. The supply of and demand for labour continued about equal. The works to which these figures relate are principally in South Wales and Monmouthshire, and employ about 22,200 workpeople.

d of	Increase Decreas compare	e(-)as	Li at B			
		a with a	At end of Dec.,	Increase (+) or Decrease (-) as compared with a		
8.	Month ago.	Year ago.	1908.	Month ago.	Year ago.	
	+ 2	+ 1 	4c6 50	+ 11 + 1	+ 18 + 2	
Sa 12 1	+ 2	+ I	456	+ 12	+ 20	
	ne Ta	ago. + 2 + 2 ne Table inned shee	ago. ago. +2 $+1+2$ $+1+2$ $+1me Table below soinned sheets, an$	ago. ago. $\begin{array}{c c} +2 \\ +1 \\ -2 \\ +2 \\ +2 \\ +1 \\ 456 \\ -2 \\ +2 \\ +1 \\ 456 \\ -2 \\ -2 \\ -2 \\ -2 \\ -2 \\ -2 \\ -2 \\ -2$	ago. ago. ago. ago. $\begin{array}{c ccccccccccccccccccccccccccccccccccc$	

	Dec., 1908.	Nov.,	Dec.,	Decrease (-) in Dec., 1908, as compared with a		
	1908.	1908.	1907.	Month ago.	Year ago.	
·	Ti	nned Plat	es and Ti	nned Sheet	5.	
Co United States	Tons. 3;225 4;516 1;841 1;961 2;593 19;114 33,280	Tons. 4,879 2,897 3,044 1,124 2,056 17,640 31,640	Tons. 3;442 4;003 2;877 2;532 2;398 16;943 32;195	Tons. - 1,654 + 1,619 - 1,203 + 837 + 537 + 1,474 + 1,610	Tons. - 217 + 513 - 1,036 - 571 + 195 + 2,171 + 1,055	
		Black P	lates for I	linning.		
Total	5,833	4,818	5,848	+ 1,035	+ 5	

* It will be understood that in addition to the works returned as open, ; giving full or partial employment, a certain number of works were who idle at each of the dates to which the Returns relate; but the figures quote are believed to give approximately the total number of works and mills actual in operation.

15

SHIPBUILDING TRADES.

(Based on 342 Returns—5 from Employers and Employers' Associations, 321 from Trade Unions and their Branches, and 16 from Local Correspondents.)

EMPLOYMENT during December continued bad, but showed a slight improvement compared with a month ago. It was, however, much worse than a year ago.

Branches of Trade Unions with 54,965 members had 13,562 (or 24.7 per cent.) unemployed at the end of December, 1908, as compared with 25'2 per cent. a month ago, and 14.2 per cent. a year ago.

Compared with a month ago, there was a decline in employment in five districts, and an improvement in seven districts. The improvement was most considerable on the Wear. Compared with a year ago, all districts showed a decline, amounting to over 12 per cent. in the Tyne, Humber, Clyde, and Belfast districts, to nearly 20 per cent. in the Tees and Hartlepool district, and to nearly 34 per cent. at Dundee, Leith and Aberdeen.

District.		No. of Mem- bers* at end of Dec. 1908,	re	ercenta eturned employ end of	as ed at	Increase (+) or Decrease (-) in percentage for Dec., 1908, as compared with a		
		19	included in the Returns.	Dec., 1908.	Nov., 1908.	Dec., 1907.	Month ago,	Year ago.
Tyne and Blyth Wear Tees and Hartlepool Humber Thames and Medway South Coast Bristol Channel Ports Mersey Dundee, Leith and Abe Belfast	rdeen		9,914 3,521 4,661 2,494 4,351 4,134 2,580 4,151 11,030 2,002 3,155	25.6 42.8 39'3 23'5 12'3 3'9 20'2 23'5 28'5 41'1 14'9	27.6 52.4 40.1 27.2 12.1 4.0 20.7 20.7 20.7 26.5 37.9 13.8	13'1 39'0 19'7 9'9 9'3 2'1 14'2 15'1 14'7 7'2 2'8	$ \begin{array}{r} - 2.0 \\ - 9.6 \\ - 0.8 \\ - 3.7 \\ + 0.1 \\ - 2.8 \\ + 2.0 \\ + 3.2 \\ + 3.2 \\ + 3.1 \\ - 4.1 \\ - 2.2 \\ - 3.2 \\ + 3.2 \\ - 3.2 $	+ 12'5 + 3'8 + 19'6 + 13'6 + 3'0 + 18 + 6'0 + 8'4 + 13'8 + 33'9 + 12'1
Other Districts United Kingdom	 	•••	2,972 54,965	15.7 24.7	18'0 25·2	6·9 14·2	- 2'3 - 0.5	+ 8.8

On the Tyne employment continued slack generally, but was on the whole better than a month ago. On the Wear a considerable improvement on the previous month was reported, but employment was still very bad. On the Tees it was bad generally; at Middlesbrough, however, it was moderate. On the Humber employment continued bad, but at Selby it was fair.

In London employment continued slack. On the South Coast employment was fair on the whole; with shipwrights at Chatham, Portsmouth, and Devonport it was very good. At the Bristol Channel ports employment continued slack generally. On the Mersey it continued bad; at Barrow it was moderate.

On the Clyde employment continued slack. At Aberdeen, Leith, and Dundee it was bad. At Belfast employment was bad. At Dublin and Cork it continued bad.

TONNAGE UNDER CONSTRUCTION.

According to Lloyd's Returns there was at the end of December, 1908, an increase in the tonnage of merchant vessels under construction in the United Kingdom of 31,142 tons gross (or 4.2 per cent.), as compared with the end of September, 1908, and a decrease of 184,310 tons gross (or 19.4 per cent.) as compared with the end of December, 1907.

	Me	erchant Ve	ssels.	War Vessels.			
De	End of Dec., 1908.	Decreas end of D as compa	Increase (+) or Decrease (-) at end of Dec., 1908, as compared with end of		Increase (+) or Decrease (-) at end of Dec., 1908, as compared with end of		
		Sept. '08.	Dec., '07.	1908.	Sept., '08	Dec., '07	
	Tons Gross.	Tons Gross,	Tons Gross,	Tons Dis- placement	Tons Dis- placement	Tons Dis placement	
Clyde Belfast	245,753 196,160	+ 17,707 + 38,740	- 65,404 + 1,653	5,751	- 1,215	- 32,184	
Vear Hartlepool and	143,850 68,700 30,655	- 33,533 + 11,795	- 61,021 + 7,625	67,599	- 17,318	- 15,160	
Whitby Middlesbro' and	26,906	+ 4,495	- 7,275 - 34,357				
Stockton Barrow, Maryport and Workington	4,833	- 217	- 8,047	42,406	+ 346	+ 5,206	
Other Districts Royal Dockyards	47,663	+ 2,245	- 17,484	5,295 98,220	+ 920 - 14,600	- 1,598 - 5,710	
Total	764,520	+ 31,142	- 184,310	219,271	- 31,867	- 49,446	

Merchant Vessels. - Compared with the end of September, 1908, there were increases in four of the principal districts. The increase in the Belfast district amounted to nearly 40,000 tons. In the Tyne and in the Middlesbrough districts there were decreases of about 34,000 and 10,000 tons respectively. As compared with a year ago every district except Belfast and the Wear showed a decrease.

War Vessels. - There were decreases, as compared with September, 1908, on the Clyde and on the Tyne. In the Barrow district there was but little change. As compared with a year ago the tonnage under construction on the Clyde declined from 37,935 tons displacement to 5,751 tons displacement; there was also a decrease on the Tyne. At Barrow there was an increase of about 5,000 tons. At the Royal Dockyards the tonnage was 14,600 tons less than in the September quarter, and 5,710 tons less than in the December, 1907 quarter.

ENGINEERING TRADES.

(Based on 1,005 Returns-6 from Employers and Employers' Associations, 959 from Trade Unions and their branches, and 40 from Local Correspondents.)

EMPLOYMENT continued slack, and was worse than a month ago. It was much worse than a year ago. The usual holiday suspensions affected employment at the end of the month.

Returns from Trade Unions having a member-ship of 162,891 show that at the end of December the percentage unemployed was 14.0, as compared with 13.0 a month ago, and 6.3 at the end of December, 1907. Compared with a month ago there was a considerable decline in employment in the West Riding District and at Belfast and Dublin. Compared with a year ago every district showed a decline, the most noticeable being in Scotland, in the Oldham, Bolton and Blackburn district, and in the West Riding.

District.	No. of Members* of Unions at end of Dec., 1908,	turn	centag ed as U ed at e	Jnem-	Increase (+) or Decrease (-) in percentage unem ployed for Dec., 1908, as compared with a		
	included in the Returns.	Dec., 1908.	Nov., 1908.	Dec., 1907.	Month ago.	Year ago,	
North-East Coast	7,014	21.0	21.2	14.7	+ 0'4	+ 6.0	
fanchester and Liverpool District	18,555	13.0	12.4	5'0	+ 1.2	+ 89	
Oldham, Bolton, and Black- burn District	13,107	14.8	13.0	3.8	+ 0.0	+11.0	
West Riding Towns	12,320	21.8	17.7	IO'I	+ 4'I	+11'7	
Iull and Lincolnshire District	4,037	10.8	10'4	4'5	+ 0.4	+ 6'3	
Birmingham, Wolverhamp- ton, and Coventry District	6,983	10.7	9.8	5.2	+ 0'9	+ 5'2	
Notts, Derby and Leicester District	4,348	11.2	11.3	6*2	+ 0.2	+ 5'5	
ondon and Neighbouring District	11,960	82	8.3	6.0	- 0'I	+ 2.3	
outh Coast	4,412	4'0	4'4	2.0	- 04	+ 2.0	
outh Wales and Bristol	5,800	9.7	82	3'2	+ 1'5	+ 65	
District		31	~~	34	TII	+ 05	
lasgow and District	15,580	25'I	24'5	82	+ 1.0	+16.0	
ast of Scotland	4,078	24 5	22.7	9.0	+ 1.8		
Belfast and Dublin	3,550	20'5	15'0	13'6	+ 5'5	+15'5	
ther Districts	6,012	15.2	13.1	4'0	+ 2.4	+ 6'9 +11'5	
Inited Kingdom (Including certain Unions for which District figures are not available)	162,891	14:0	13.0	6.3	+ 1.0	+ 7•7	

On the North-East Coast employment continued slack, with a high percentage of Trade Union members unemployed. At Newcastle, however, it was moderate with engineers, and good in ordnance works; with pattern makers and ironfounders it continued bad. On the Wear employment continued very bad, but at Darlington it was moderate.

In Lancashire employment continued slack, much short time being worked. With makers of textile machinery, employment declined, and was reported as nly moderate.

In the West Riding of Yorkshire employment was ad, and showed a considerable decline upon the previous month, while short time was general. With vool-comb, hackle and gill makers it was good. On he Humber employment was still slack, but rather

Exclusive of Superannuated members

THE BOARD OF TRADE LABOUR GAZETTE. January, 1909.

better than a month ago; at Lincoln and Doncaster it was moderate.

In the Midland Counties employment was slack generally. Makers of refrigerating and sugar machinery at Derby were well employed, as also hosiery and lace machine builders and brass bobbin and carriage makers at Nottingham. The cycle and motor trade in the Birmingham and Wolverhampton district continued to improve, although there are still many unemployed. At Leicester employment continued good with shoe machinery makers, and a further improvement was reported with tool makers.

Employment continued slack in London. It was dull on the South Coast, but rather better than a month ago. In the Royal Dockyards it continued fair. At Bristol and in South Wales employment was slack on the whole, but moderate with some branches of ironfounders and patternmakers.

In Scotland employment continued bad, nearly onefourth of the Trade Union members being out of employ-ment, while short time was general. At Belfast and Dublin employment was bad, and considerably worse than in November.

The Imports of machinery in December, 1908, amounted to £333,178, as compared with £269,943 in November, 1908, and £402,911 in December, 1907; and the Exports for the same months amounted to £2,355,890, £2,533,028, and £2,751,959 respectively.

MISCELLANEOUS METAL TRADES. (Based on 96 Returns-2 from Employers' Associations, 72 from Trade Unions, and 22 from Local Correspondents.)

EMPLOYMENT continued dull, and was worse than a year ago. Trade Unions with a membership of 24,415 had 50 per cent. unemployed at the end of December, compared with 4.8 per cent. a month ago and 2.5 per cent. a year ago.

Brasswork, Bedsteads, etc. - Employment was bad generally; it was fair with brassworkers at Manchester.

Nuts, Bolts, Nails, etc.-At Blackheath and Halesowen employment was good at the beginning of the month, quiet at the end. With nut and bolt makers at Birmingham it continued quiet; at West Bromwich it was slack; at Winlaton bad. With shoe rivet and wire nail makers at Birmingham employment was fair; with cut nail makers it was moderate.

Wire .- Employment was moderate on the whole. It was fair at Warrington; bad at Birmingham.

Locks, Keys and General Hardware.—At Wolverhampton employment was moderate in the hollow-ware trade; at Wolverhampton and Willenhall it was bad with lock and latch makers.

Stoves, Grates, etc .- Employment continued slack, with much short time.

Cutlery, Tools, etc.-At Sheffield employment was slack generally; it was moderate with file forgers and cutters. At Redditch it was fair on the whole with needle and fish-hook makers.

Tubes .- In South Staffordshire employment was bad, and worse than a month ago; in South Wales it was slack; at Birmingham, fair.

Chains, Anchors and Springs.—At Cradley Heath employment with chain makers continued bad. With railway spring fitters it was bad at Sheffield, fair at Rotherham. In the spring trade at West Bromwich it was fair. With anchor smiths at Cradley and on the Wear, and with anvil and vice makers at Dudley, it was bad.

Sheet Metal, etc. - Employment was bad at Manchester, fair at Aberdeen ; in London it was not so good as a month ago. With tin-plate workers employment was bad at Oldham; slack at Wolverhampton, Edinburgh and Leith; fair in the Lye district. With iron-plate workers it was fair at Lye, quiet at Birmingham.

Gold, Silver, Britannia Metal, etc.-Employment with goldsmiths and jewellers in London was fair. With jewellers at Birmingham it was quiet. With silversmiths it was bad at Birmingham and Sheffield. With silver

and electro-plate operatives employment was good in London ; with finishers at Sheffield it was moderate. At Birmingham it was bad with electro-plate workers," fair with Britannia metal workers. With watchmakers at Coventry it continued quiet.

Farriers .-- Employment was fair generally.

Imports and Exports. - The Table below shows the value of cutlery and hardware imported and exported for the months stated :--

Description.	Dec., 1908.	Nov., 1908.	Dec.,	Increas Decreas Dec., 1 compare	908, as
				Month ago.	Year ago.
Imports : Cutlery Hardware Cutlery Hardware Implements and Tools	£ 19,830 81,609 50,614 167,266 148,099	£ 19,731 81,079 48,878 170,463 154,257	£ 13,963 93,151 57,848 195,657 178,180	£ + 99 + 530 + 1,736 - 3,197 - 6,158	£ + 5,867 - 11,542 - 7,234 - 28,391 - 30,081

COTTON TRADE.

(Based on 458 Returns-367 received from Employers, partly direct, and partly through the Trade Correspondent, 81 from Trade Unions, and 10 from Local Correspondents.)

EMPLOYMENT in the Spinning and Weaving branches during December was moderate. In both branches it was better than in the previous month, but worse than in December 1907. Short time was still worked to a considerable extent in the weaving branch.

Returns relating to 115,863 workpeople paid wages in the week ended December 19th showed that as compared with a month ago the number employed increased by 2.4 per cent., and the amount of wages paid by 7.8 per cent. As compared with a year ago there was a decrease of 3.3 per cent. in the number employed, and of 6.7 per cent. in the amount of wages paid.

	W	orkpeople	B.	I	Earnings.			
	No. paid Wages in week ended	or Decre	npared	Aggre- gate Amount of Wages paid in week		ease (-)		
and the second sec	Dec. 19th, 1908.	A month ago.	A year ago.	ended Dec. 19th, 1908.	A month ago.	A year ago.		
		Per	Per		Per	Per		
Departments.		cent.	cent.	£	cent. + 0.8	+ 0.3		
Preparing	13,688	+ 0'0	- 0.7	12,760 23,228	+ 17	- 3'5		
Spinning	23,658 53,876	+ 0.4	- 1'9 - 4'3	45,139	+ 9'9	- 11.0		
Weaving	10,296	+ 2'I	- 2'5	11,049	+ 10.1	- 4'5		
Other	14,345	+ 8.0	- 2'5	15,350	+ 17.2	- 5'2		
Departments net spectada	-41345							
Total	115,863	+ 2'4	- 3'3	107,526	+ 7.8	- 6.7		
	1		1		A STATE	San Maria		
Districts.	1997 - 1988 - 1988 - 1988 - 1988 - 1988 - 1988 - 1988 - 1988 - 1988 - 1988 - 1988 - 1988 - 1988 - 1988 - 1988 -							
Ashton District	8,160	+ 0.7	- 1'4	8,021	+ 6.5	- 2'0		
Stockport, Glossop, and	7,105	- 0.0	- 1.0	7,068	+ 1.2	- 0.5		
Hyde	8.0	+ 0.1	- 2.6	12,963	- 0'I	- 1.8		
Oldham District	11,840 14,402	+ 57	- 0'5	13,581	+ 8.8	- 0'I		
Bolton and Leigh Bury, Rochdale, Heywood,	8,815	+ 0.0	+ 0'8	8,227	+ 4'5	- 3'4		
Walsden, & Todmorden	01043			10.00				
Manchester	9,040	+ 1'5	- 3'9	7,098	+ 1'9	- 79		
Preston and Chorley	12,730	+ 5'0	- 4'7	10,971	+ 9.6	- 8'3		
Blackburn, Accrington, &	13,958	+ 3'3	- 2.2	13,033	+ 7'2	- 8.7		
Darwen						- 18.1		
Burnley, Padiham, Colne,	13,620	+ 2'2	- 3'9	13,287	+ 2.7	- 10.1		
and Nelson		1		4,402	+ 79	- 5'2		
Other Lancashire Towns	5,066	+ 4.6	- 9'0 - 4'0	5,175	+ 10'3	- 82		
Yorkshire Towns	5,633	+ 1.0	- 78	3,700	+ 6.0	- 13'4		
Other Districts	5,464	- 10	10					
Total	115,863	+ 2.4	- 3'3	107,526	+ 7.8	- 6.7		

As compared with a month ago there was some increase both in the numbers employed and in the wages paid in every department. In the weaving department the wages paid showed an increase of about 10 per cent. Compared with a year ago there was a decrease in the number employed in all departments; the wages paid showed a slight increase in the preparing department, but in all other departments there was a decrease, which, in the weaving department, amounted to II per cent.

In the Oldham district there was, as compared with a month ago, but little change in either the number employed or the amount of wages paid. In the Bolton and Preston districts the numbers employed showed increases of 5.7 and 5.0 per cent., and the amount of wages paid increases of 8.8 and 9.6 per cent. respectively. In the Blackburn district there was an increase of 7.2 per cent. in the amount of wages paid. As compared with a year ago there was a decrease both in the number of the decrease of the second paid in the second second in the numbers employed and in the wages paid in every district, except in the case of the Bury district, which showed some increase in the numbers employed. The decrease amounted to 18 1 per cent. in the wages paid in the Burnley district, and to over 8 o per cent. in the Preston and Blackburn districts. In the Bolton district there was but little change, and in the Oldham district the decrease was less than 2 per cent.

18

Raw Cotton.

American Cotton.—During the month of December the average price of raw cotton "middling American" at Liverpool was 4.91d. per lb., the highest price on any one day being 5.02d. and the lowest 4.80d. per lb. The price for November, 1908, was 5.06d. per lb., and for December, 1907, 6.24d. per lb. For the period from January 1st to 11th, 1909, the average price of "middling American" was 5'07d. per lb.

Egyptian Cotton.—The price of "good fair Egyptian" during December, 1908, averaged 8.32d. per lb., the highest price on any one day being 8½d. and the lowest 84d. per lb. The price for November, 1908, was 7.96d., and for December, 1907, 9.64d. per lb. For the period from January 1st to 11th, 1909, the average price of "good fair Egyptian" was 8.21d. per lb.

The visible supply of American cotton for the United Kingdom on January 8th, 1909, was estimated by the Liverpool Cotton Association to be 1,366,680 bales, as compared with 1,109,080 bales on January 10th, 1908.

Particulars of the various descriptions of cotton forwarded from ports to inland towns are given below for the months stated :-

Description of Cott	on. Dec., 1908.	Nov., 1908.	Dec., 1907.	Decreas Decembe	e (+) or se (-) in r, 1908, as ed with a
				Month ago.	Year ago.
American Brazilian East Indian Egyptian Miscellaneous	Bales. 265,619 8,208 1,525 46,166 9,363	Bales. 226,980 9,819 2,054 27,471 7,737	Bales. 287,171 7:357 3,667 49,494 6,597	$\begin{array}{c c} Bales. \\ + & 39,639 \\ - & 1,611 \\ - & 529 \\ + & 18,695 \\ + & 1,626 \end{array}$	Bales. - 20,552 + 851 - 2,142 - 3,328 + 2,766
Tota	1 331,881	274,0бі	354,286	+ 57,820	- 22,405

Exports of Cotton Goods.

The Table below shows the quantity of exported cotton yarn and cotton piece goods for the months stated :

Description.		Dec., 1908.	Nov., 1908.	Dec.,	Increase (+) or Decrease (-) in December, 1908, as compared with		
					A month ago.	A year ago.	
transmission of the second second		000	1,000	1,000	1,000	1,000	
Cotton Yarn and Twist_ Grey		bs.	lbs.	lbs.	ibs.	lbs.	
Bleached and Dyed		,102	8,789	16,601	+ 4,313	- 3,499	
Dicached and Dyed	2	2,049	2,698	2,437	- 649	- 388	
Cotton Total	15	,151	11,487	19,038	+ 3,664	- 3,887	
Thread for Coming	2	,356	2,030	3,248	+ 326	- 892	
	1.0	000	1.000	1.000	1,000	1,000	
Cotton Piece Goods-		da.	yds.	yds,	vds.	yds.	
Grey or Unbleached	128	8,682	133,658	162,377	- 4,976	- 33,695	
		,442	110,333	138,420	+ 1,109	~ 26,978	
Printed		1,417	66,211	83,033	+ 8,206	- 8,616	
Dyed or Manufactured Dyed Yarn	of 73	3,832	68,750	93,608	+ 5,082	- 19,775	
Total	388	3,373	378,952	477,438	+ 9,421	- 89,065	

WOOLLEN AND WORSTED TRADES.

(Based on 417 Returns-393 received from Employers and Employers Associations, 15 from Trade Unions, and 9 from Local Correspondents.) Woollen Trade.

January, 1909.

EMPLOYMENT was bad, and worse than a month ago and a year ago.

Returns from firms employing 28,668 workpeople in the week ended December 19th showed a decrease of o'6 per cent. in the number employed, and of 2.5 per cent. in the amount of wages paid, compared with a month ago. Compared with a year ago there was a decrease of 3.4 per cent. in the number employed, and of 10.7 per cent. in the amount of wages paid.

		Workpeople covered by returns.		1	Earnings.		
	No. em- ployed in week ended Dec.	Decreas	ase (+) or se (-), as pared th a	Aggre- gate amount of Wages paid in week ended	Decreas	use (+) or se (-) as pared th a	
	19th, 1908.	Month ago.	Year ago.	Dec. 19th, 1908.	Month ago.	Year ago.	
Departments. Wool Sorting	5,745 12,316 8,287 1,645	Per cent. - 0'I - 0'9 - 0'8 - 0'5 + I'I - 0'6	Per cent. - 1'9 - 6'2 - 3'9 - 1'5 + 0'2 - 3'4	£ 659 4,828 9,921 7,917 1,418 24,743	Per cent. - 2'8 - 1'5 - 3'5 - 2'6 + 1'4 - 2'5	Per cent. - 4'6 - 12'8 - 11'9 - 9'8 - 0'5 - 10'7	
Districts. Huddersfield District Leeds District Dewsbury & Batley District Other Parts of Wort Biding		- 2'3 + 0'7 - 0'8	- 6.6 - 8.6 - 5.1	4,582 2,709 4,082	- 5'9 - 2'7 - 2'7	-16.8 -16.6 -20.1	

Leeds District Dewsbury & Batley District Other Parts of West Riding	3,290 4,779 2,334	+ 0'7 - 0'8 - 2'4	- 8.6 - 5.1 - 0.7	2,709 4,082 2,128	- 2.7 - 2.7 - 2.3	-16.6 -20'I - 4'0
Total, West Riding Scotland	15,147 7,423 6,098	- 1'2 - 0'1 + 0'3	- 5'7 - 1'5 + c'2	13,501 6,344 4,898	- 3.8 - 2.6 + 1.2	-16'1 - 5'3 - 0'4
Total, Woollen	28,668	- 0'6	- 3'4	24.743	- 2'5	-10'7

Employment was bad in the Huddersfield, Leeds, and Dewsbury and Batley districts; it was worse than a month ago, and much worse than a year ago; much short time was reported. Employment was reported as slack at Hawick, and fair at Selkirk and Galashiels.

Worsted Trade.

Employment was moderate, and better than a month ago; it was worse than a year ago.

Returns from firms employing 48,115 workpeople in the week ended December 19th showed an increase of 0.6 per cent. in the number employed, and of 2.0 per cent. in the amount of wages paid, compared with a month ago. Compared with a year ago there was a decrease of 1.4 per cent. in the number employed, and of 4.6 per cent. in the amount of wages paid.

Aller Aller Strang roles 		y return		Earnings.			
and a second data as	No. em- ployed in week ended Dec. 19th, 1908.	em- ployed as compared with a anded		Aggre- gate amount of Wages paid	Increase (+) or Decrease () as compared with a		
		Month ago.	Year ago.	in week ended Dec. 19th, 1908.	Month ago.	Year ago.	
Departments. Wool Sorting & Combing pinning Weaving Dither Departments Jnspecified	5,226 27,036 9,381 5,019 1,453	Per cent. + 0.6 + 0.7 + 0.5 + 0.5 - 0.3	Per cent. + 2.3 + 0.5 - 7.6 - 1.8 - 3.6	£ 5,090 14,582 8,136 5,052 1,047	Per cent. + 1'I + 2'2 + 1'5 + 2'2 + 6'7	Per cent. + 1.8 - 2.6 - 12.0 - 3.5 - 3.9	
Tota!	48,115	+ 0.6	- 1:4	33,907	+ 2.0	- 4.0	
Districts. Bradford District	23,757 7,225 5,372 5,612 3,378	+ 0'8 + 0'5 + 0'1 - 0'4 + 1'1	$ \begin{array}{r} - 2.2 \\ - 0.5 \\ + 1.2 \\ - 1.5 \\ + 1.7 \end{array} $	16,520 5,170 3,408 5,038 2,076	+ 1'5 + 3'2 + 6'0 - 0'9 + 2'8	- 5'4 - 5'7 + 0'2 - 6'F + 1'I	
Total, West Riding	45,344 2,771	+ 0.6	- 1'2 - 4'5	32,212 1,695	+ 1'9 + 2'6	- 4 ^{.6} - 4 ^{.5}	
Total, Worsted	48,115	+ 0.6	- 1·4	33,907	+ 2'0	- 4.6	

January, 1909.

In the Bradford, Keighley and Halifax districts employment was moderate; during the latter part of the month a decided improvement was shown. In the Huddersfield district employment was fair, but showed a slight decline compared with a month ago; it was not so good as a year ago.

Prices of Raw Material.

The prices of wool and tops in Bradford are shown below for the three months specified :---

and the state of the		Dec., 19	908.	No	v., 19	08.	Dec.,	1907.
Average Prices: Lincoln Hoggs 40's Crossbred tops 60's Super Botany tops		Pense pe 9 113 242		Pent	e per 81 10441 234	1b. 1	I	perlb. 1 6 ²
Course of Prices durin month : Lincoln Hoggs 40's Crossbred tops 60's Super Botany tops	ng the	9 11 ³ / ₄ , 11 ¹ / ₂ 24 ¹ / ₂ , 24,	, 118 242		8-9 93, 11 3, 24			11 12 , 26
The line for the state	Imports	and E	kport	ts.	in an Figure		1.154 85.51.51	a landi isle na sta
1.1993047	Dec., 1908.	Nov., 1908.		ec.,	I	Increa Decrea Dec., ompai	ise (- 1908,) in as
The stands						onth ago.	111 123 1063	Year ago.
Import	s and Ex	ports of	Raw	Wool	I (SH	EEP O	R LA	MBS').
Imports 1,000 lbs. British Exports ,, Re-Exports of Imported Wool	73,637 5,743 49,208	52,231 5,012 24,776	74.	755 901 388		21,400 731 24,432	5 - +	1,118 4,842 16,820
Yarn:	British	and Iris	h Ma	nufa	cture	es Bx	porte	đ.
Woollen 1,000 lbs. Worsted " Alpaca & Mohair ,,	150 4,411 1,251	144 3,951 1,074	3,	187 811 228	++++++	460	+ 1	37 600 23
Total, Yarn ,,	5,812	5,169	5,	226	+	643	+	586
Piece Goods: Woollen 1,000 yds. Worsted ,,	6,545 7,766	5,187 5,130		722 082	++	1,358	3 -	177 316
Total, Piece Goods ,,	14,311	10,317	14,	804	+	3,99		493

LINEN TRADE.

(Based on 122 Returns—111 from Employers and Employers' Associations, 6 from Trade Unions, and 5 from Local Correspondents.)

EMPLOYMENT was slack, but showed an improvement compared with a month ago; it was slightly worse than a year ago.

Returns from firms employing 48,921 workpeople in the week ended December 19th showed an increase of 1'3 per cent. in the number employed, and of 2'7 per cent. in the amount of wages paid, compared with a month ago. Compared with a year ago, there was no change in the number employed, and a decrease of 1'9 per cent. in the amount of wages paid.

	Wor	kpeople cov Returns	ered by	Ea	rnings.	12
	Numbe paid wages in week ended	Decrea	se (+) or se (-) as red with	Aggregate amount of Wages paid in	Decrea	e (+) or ase (-) as ed with
	Dec. 19th, 1908.	A month ago.	A year ago.	week ended Dec. 19th, 1908.	A month ago.	A year ago,
Denastments	The state	Per cent.	Per gent.	£	Per cent.	Per cent.
Departments Preparing	6,632	+ 1'5	+ 1'I	3,347	+ 3'4	- 1'7
Spinning	··· 12,349	- 0'I	+ 0'4	5,328	+ 2'3	- 4'6
Diller	••• 15,906	+ 2'4	- 2'0	9,311	+ 3.6	- 0'4
Tel amontford	···· 7,131 6,903	+ 0'9	+ 0'9	5,455 3,687	+ 15	+ 1.2
Not specified	••• 0,903	T 10	- T X 0	3,007	e104)	-
Total	48,921	+ 1.3		27,128	+ 2 7	- 1'9
Districts. Belfast	17,138	Per cent. + 2'2	Per cent. - 0.9	£ 9,265	Percent + 2'4	Percent - 4'8
Other Places Ireland	1n 16,764	+ 1,3	+ 1'5	8,576	+ 4'I	- 1.0
Total, Ireland	33,902	+ 1.7	+ 0'3	17,841	+1 3'2	- 3.0
	6,490		- 0'3	4,092	+ 1'9	+ 6'1
Scotland	6,514	+ 0'6	I'5	3,953	+ 0'2	- 3'2
Total, Scotlar	nd 13,004	+ 0'3	- 0'9	8,055	+ 1.0	+ 1'3
Eugland	2,015	- 0'2	- 0'2	1,232	+ 6:0	6.7
United Kingdom	} 48,921	+ 1.3		27,128	+ 2.7	11 19

Fla Un Export Liner Liner

and of 5'9 per cent. in the amount of wages paid. Of

EMPLOYMENT was fair, and showed little change com-pared with a month ago; it was worse than a year ago. Returns from firms employing 18,019 workpeople in the week ended December 19th showed a decrease of 01 per cent. in the number employed, and an increase of o'I per cent. in the amount of wages paid, compared with a month ago. Compared with a year ago there was a decrease of 2.6 per cent. in the number employed, the 18,019 workpeople covered by the Returns, 15,527 (or 86 per cent.) were employed in the Dundee district.

Dep

Prepar Weavi Other Not sp

THE BOARD OF TRADE LABOUR GAZETTE.

In the Belfast district employment was still bad, but showed an improvement compared with November; it is reported that a number of mills have started running 40 and 44 hours per week instead of 32 hours since the beginning of 1909. In the other parts of Ireland a further improvement was shown. In Fifeshire employment was fairly good, and better than a month ago and a year ago. In the other parts of Scotland the improvement reported in November was maintained. Imports and Expects.

Description.	Dec., 1908.	Nov., 1908.	Dec.,	Increase (+) or Decrease (-) in Dec., 1908, as compared with		
			Quess tab	Month ago.	Year ago.	
s: (Dressed and dressed, Tow or lilla) Tons	9,097	3,620	4,336	+ 5,477	+ 4,761	
S Yarn 100 Lbs.	11,209	11,780	13,472	- 571	- 2,263	
100 Yds.	167,909	132,531	139,438	+35,378	+ 28,471	

JUTE TRADE.

(Based on 32 Returns—29 from Employers and Employers' Associations, and 3 from Local Correspondents.)

	Work		Returns.	ered by	E	Earnings.			
artments.		Number paid wages in week ended	Decreas	se $(+)$ or se $(-)$, as red with	Aggregate Amount of Wages paid in week	[Decrease (-), as			
		Dec. 19th, 1908.	A month ago.	A year ago.	ended Dec. 19th, 1908.	A month ago,	A yeaz ago.		
ng ^{1g} ^{1g} ^{1g}		4,172 5,256 5,818 1,910 863	Per cent. - 0'7 + 0'7 - 0'3 - 0'1 - 0'3	Per sent. - 1'2 - 1'3 - 5'1 - 0'5 - 4'0	£ 2,705 3,189 4,172 1,892 541	Per cent + 0'1 - 0'2 + 0'2 + 0'4 	Per cent - 3'7 - 2'9 - 7'0 - 4'9 - 24'2		
Total		18,019	- 0.1	- 2.6	12,499	+ 0.1	- 5'9		

Compared with a month ago the number employed and the amount of wages paid showed little change in ny department. Compared with a year ago, every lepartment showed a decline both in the number mployed and in the amount of wages paid, the decline eing most marked in the weaving department.

Imponta	and	Exports.
THIDDLES	anu	TTTTTTTTTTTTTTTTTTTTTTTTTTTTTTTTTTTTTT

Description.		Dec., 1908.	Nov., 1908.	Dec., 1907.	Decreas	ie (+) or ie (-) in 1908, as ed with a
		a general services		Cirria)	Month ago.	Year ago.
ts :	Tons	58,879	46,399	60,902	+ 12,480	- 2,023
varn Piece Goods	100 Lbs. 100 Yds.	42,390 157,193	33.137 157,309	62,763 111,085	+ 9,253 - 116	- 20,373 + 45,103

LACE TRADE.

Based on 87 Returns—83 from Employers, 2 from Trade Unions, and 2 from Local Correspondents.)

EMPLOYMENT in England continued moderate, and was worse than a year ago; in Scotland it was fairly good, nd better than a month ago and a year ago.

Returns from firms employing 7,605 workpeople in the week ended December 19th, showed an increase of 0.7 per cent. in the number employed, and of 2.1 per cent. in the amount of wages paid, compared with a month ago. Compared with a year ago there was a decrease of 3.5 per cent. in the number employed, and of 1.5 per cent. in the amount of wages paid.

20

At Nottingham employment was reported as bad in the levers branch, fair in the curtain branch, and good in the plain net branch; short time was reported by a number of firms, and employment was worse than a year ago. In the Long Eaton district employment showed an improvement compared with a month ago, but many firms were still working short time. In the West of England employment was slack in the plain net branch, but better than a month ago; it was worse than a year ago. In Scotland employment in the curtain branch was fairly good, and better than a month ago and a year ago.

an esta lave in and		Workpeople covered by Returns.			Earnings	
	No. paid wages in week ended Dec. 19th, 1908.	Decre as con	e (+) or ase (-) apared h a	Aggre- gate Amount of Wages paid in week	Decrea	e (+) or ase (-) npared h a
A SA SERVICE CON		Month ago.	Year ago.	ended Dec. 19th, 1908.	Month ago,	Year ago.
Branches. Levers	3,105 2,878 1,749 873	Per cent. + 0'I + 1'3 + 1'3 - 1'4	Per cent. - 8.6 + 0.8 - 2.3 - 6.5	£ 2,551 2,806 1,277 534	Per cent. + 1'7 + 3'0 + 7'0 - 9'9	Per cent. + 1'5 + 2'4 - 7'4 - 17'0
Total	7,605	+ 0'7	- 3.2	7,168	+ 2'I	- 1.2
Districts. Nottingham City Long Raton and other outlying districts	1,913 1,546	- 1.5 + 1.8	- 7 ^{.6} - 4 ^{.9}	1,654 1,933	- 5'5 + 6'3	- 8.6 + 4.2
Other English districts	2,072 2,074	+ 0'9 + 1'4	- 3'3 + 1'4	1,687 1,894	+ 3'9 + 3'7	- 4'5 + 2'7
Total	7,605	+ 0'7	- 3'5	7,168	+ 2'I	- 1'5

Imports and Exports .- The Table below shows the values of lace imported and exported for the months stated -

Description.		Dec., 1908.	Nov., 1908.	Dec., 1907.	Decreas Dec.,	se (+) or se (-) in 1908, as ed with a	
			1		Month ago.	Year ago.	
Imports : Silk Lace			£ 26,233	£ 20,059	£ 15,614	+ £ 6,174	£ + 10,619
Exports :	930 844	 	299,628 10,821	313,738 8,232	411,286 7,937	+ 85,890 + 2,589	- 11,658 + 2,884

HOSIERY TRADE.

(Based on 108 Returns-100 from Employers and Employers' Associations, 3 from Trade Unions, and 5 from Local Correspondents.)

EMPLOYMENT in England was moderate, and worse than a month ago and a year ago; in Scotland it continued good, and was better than a year ago.

Returns from firms employing 17,690 workpeople in the week ended December 19th showed a decrease of 0.5 per cent. in the number employed, and of 2'1 per cent. in the amount of wages paid, compared with a month ago. Compared with a year ago there was a decrease of o.6 per cent. in the number employed, and of 2.5 per cent. in the amount of wages paid.

At Leicester employment was quiet, and worse than a year ago; at Hinckley it was fairly good in some departments, slack in others; at Loughborough it was fair. With power-frame workers at Nottingham and in Derbyshire employment was moderate; with handframe workers in the country districts it was moderate, with much short time. In Scotland it was good, and better than a year ago.

Workpeople covered Earnings.

January, 1000.

District.	No. paid wages in week ended	Decre as cor	ase $(+)$ or ase $(-)$ npared th a	Aggre- gate Amount of Wages paid in week	Decrea	ase (+) or ase (-) npared th a
	Dec. 19th, 1908.	Month ago.	Year ago.	ended Dec. 19th, 1908.	Month ago,	Year ago.
Lelcester	8,047 2,912 3,894 2,167 640	Per cent. - 0.6 - 0.5 - 0.4 - 0.7 - 0.3	Per cent. - 1.7 + 0.5 - 3.0 + 5.5 + 4.4	£ 6,275 2,124 2,783 1,492 393	Per cent. - 2'I - 1'6 - 1'6 - 4'7 + 0'8	Per cent. - 3'2 - 5'6 - 2'4 + 2'9 + 5'9
Total, United Kingdom	17,690	- 0.2	- 0.6	13,067	- 2'I	- 2.2

The Returns are summarised in the following Table:-

Imports and Exports .- The following Table shows the value of woollen and cotton hosiery imported and exported for the months stated :-

	Dec., 1908.	Nov., 1908.	Dec.,	Decrease 1908, as	se (+) or (-) in Dec., compared th a	
				Month ago.	Year ago.	
Imports (less Re-Exports) : Hosiery, Woollen Cotton	£ 20,535 85,675	£ 19,486 81,266	£ 28,252 99,302	+ 1,049 - 5,409	- 7,717 - 12,627	
Hosiery, Woollen	96,745 29,250	71,309 22,153	113, 634 41, 0 40	+ 25,436 + 7,097	- 16,889 - 11,790	

SILK TRADE.

(Based on 56 Returns-53 from Employers, I from a Trade Union, and 2 from Local Correspondents.)

EMPLOYMENT was moderate. It was rather worse than a month ago, and much worse than a year ago. Returns received from firms employing 7,937 workpeople, and paying £5,099 in wages in the week ended December 19th, 1908, showed that, as compared with November, there was a decrease of 0.8 per cent. in the number of workpeople employed, and of 1.8 per cent. in the amount of wages paid. Compared with a year ago, there was a decrease of 5'3 per cent. in the number of workpeople employed, and of 10'6 per cent. in the amount of wages paid.

The Returns are summarised in the following Table :-

		people co y Return			Earnings.			
	No, paid wages in week ended Dec.	Decre as cor	ase (+) or ase (-) npared ith a	Aggre- gate Amount of Wages paid in week	Decrea	ase (+) or ase (-) apared h a		
	19th, 1908.	Month ago.	Year ago.	ended Dec. 19th, 1908.	Month ago.	Year ago.		
Branches. Throwing Spinning Weaving Other Not specified	886 2,527 9,312 1,091 121	Per cent. - 1'2 + 0'2 - 1'3 - 1'7 + 0'8	Per cent. - 11'3 - 2'2 - 9'5 + 8'1 - 6'9	£ 400 1,824 1,992 824 59	Per cent. + 1'5 + 0'6 - 5'4 + 0'7 + 1'7	Per cent. - 9'3 - 3'8 - 20'0 + 1'2 - 6'3		
Total	7.937	- 0.8	- 5'3	5.099	- 1.8	- 10.6		
Districts. Lancashire and W. Riding of Yorkshire Macclesfield, Congleton and District Bastern Counties	3,106 915 2,078	+ 0'2 - 3'4 - 0'4	- 4.0 - 5.0 - 3.6	2,305 577 1,199	+ 0.0 - 10.0 - 1.3	- 4'4 - 13'8 - 6'3		
Other Districts, including Scotland	1,838	- 1.7	- 9'3	1,018	- 2'5	- 24'3		
Total	7.937	- 0.8	- 5'3	5,099	- I.8	- 10 6		

With throwsters and spinners employment was fair at Macclesfield and moderate at Congleton, where much short time was worked. At Congleton it was fair with trimming weavers. With throwsters and trimming weavers employment at Leek was bad, and worse than a year ago; it was fair with spinners; in all branches much short time was worked. At Macclesfield employment with powerloom weavers was moderate; with

TF

THE BOARD OF TRADE LABOUR GAZETTE. January, 1909.

Increase (+) or Decrease (-) in Dec., 1908, as compared with a

Year ago.

5,055 6,523 88,337

Tt

Month ago.

67,415 3,747 2,271 94,940

1,469 + 841 2,753 - 2,183 95,503 + 100,456

Bespoke Branch.

London. - Employment during December showed a decline compared with a month ago; it was better than a vear ago.

Firms paying £10,417 to their workpeople during the four weeks ended December 19th showed a decrease of 12.7 per cent. in the amount of wages paid compared with a month ago, and an increase of 2.3 per cent. compared with a year ago.

Other Centres.-Employment was reported as dull at Liverpool, slack at Edinburgh, bad at Glasgow, fair at Dublin and Belfast.

Ready-made Branch.

London .- Employment continued moderate, and was worse than a year ago.

Leeds .- Employment continued slack, and was worse than a year ago; the numbers employed showed a slight improvement, but much short time was still worked. Firms employing 7,318 workpeople in their factories (in addition to persons employed on work for them in workshops) in the week ended December 19th showed an increase of 0.8 per cent. in the number employed compared with both a month ago and a year ago.

Other Centres. — Employment continued slack at Manchester; at Bristol it was bad, and worse than a month ago; at Glasgow it was moderate, and better than a month ago; at Norwich it was moderate. In all these centres it was worse than a year ago.

The Imports of apparel, not waterproofed, in December, 1908, were valued at $\pounds 209,238$, as compared with $\pounds 182,978$ in November, 1908, and $\pounds 183,913$ in December, 1907; and the **Exports** for the same months at £387,504, £376,616, and £404,392 respectively.

BOOT AND SHOE TRADE.

(Based on 493 Returns-475 received from Employers, partly direct and partly through the Trade Correspondent, 6 from Trade Unions, and 12 from Local Correspondents.)

EMPLOYMENT continued moderate, and was worse than a vear ago.

Returns from firms employing 60,724 workpeople in the week ended December 19th showed a decrease of 0.2 per cent. in the number employed, and an increase of 0.1 per cent. in the amount of wages paid, compared with a month ago. Compared with a year ago, there was an increase of 1.3 per cent. in the number employed, and a decrease of 4.6 per cent. in the amount of wages paid.

		the Retu		a data	Earning	5.
District.	No. paid wages in week ended	Decreas	e (+) or se(-) as pared h a	Aggre- gate Amount of Wages paid in week	Increase (+) o Decrease (-) compared with a	
and ending of a bar	Dec. 19th, 1908.	Month ago.	Year ago.	ended Dec. 19th, 1908.	Month ago.	Year ago,
ENGLAND & WALES. London Leicester Country Dis- trict Northampton Northampton Country District Kettering Stafford & District Bristol & District Hingswood Leeds & District Manchester & District Birmingham & District Other parts of England	2,305 12,763 3,093 7,941 8,744 3,982 2,537 3,202 1,830 1,825 1,937 2,775 848 2,745	Per cent. + 0'I + 1'4 - 0'8 - 0'8 - 1'0 + 1'0 + 1'2 + 2'2 - 3'2 - 3'2 - 0'3	Per cent. + 0'3 + 3'4 + 2'3 + 2'3 + 4'2 + 4'2 + 4'2 + 4'2 + 4'2 + 4'2 + 4'2 + 1'4	£ 2,305 12,671 2,840 7,331 7,842 2,732 1,671 2,269 1,671 2,238 2,338	Per cent. + 1'3 + .'4 + 1'9 + 1'1 - 3'0 + 2'9 + 10'2 + 2'9 + 2'9 + 2'4 - 17'1 - 6'1 - 3'0 + 2'4 - 17'1 - 3'0 + 2'9 + 2'4 + 1'3 + 3'0 + 1'3 + 1'4 + 1'3 + 1'4 + 1'9 + 1'1 + 1'4 + 1'9 + 1'1 + 1'1 + 1'4 + 1'9 + 1'1 + 1'1	Per cent. - 5'5 - 3'9 - 5'9 - 1'6 - 8'9 - 0'8 + 1'7 + 2'9 - 7'1 - 24'5 - 1'2 - 5'7 - 5'7 - 2'9
and Wales ENGLAND & WALES	56,517	- 0'2	+ 1'2	51,858	+ 0'2	- 48
SCOTLAND IRELAND	3,927 280	+ 0'2 - 2'4	+ 2.4 + 4.5	3,690	- 0.7 + 2.8	- 1.8 + 13.3
UNITED KINGDOM	60,724	- 0'2	+ 1.3	55,769	+ 0.1	- 4.6

21

"outside" handloom weavers it was bad and worse than a month ago and a year ago; with handloom

weavers working in factories it was good. In the

Bradford district employment was quiet, and showed

little change as compared with November. In the

Eastern Counties employment was rather worse than a

Imports and Exports .- The Table below shows the

Nov., 1908.

5,636 55,058 325,887

OTHER TEXTILE TRADES.

(Based on 61 Returns-26 from Employers and Employers' Associations,

25 from Trads Unions, and 10 from Local Correspondents).

Carpet Trade.

was better than in the previous month, but worse than a year ago. Much short time was worked. Returns

received from firms employing 6,212 workpeople and

paying $f_{5,092}$ in wages in the week ended December 19th showed an increase of 1.6 per cent. in the number

employed, and of 5.2 per cent. in the amount of wages

paid, as compared with November. As compared with

a year ago there was a decrease of 5.3 per cent. in the number employed, and of 7.8 per cent. in the

Printing, Dyeing, Bleaching, and Finishing.

Riding was slack; it was slightly better than a month

ago, but worse than a year ago. The Trade Union

Cotton Dyers .- Employment continued bad, and was worse than a year ago; much short time was reported.

Silk Dyers .- Employment at Macclesfield and Leek

Calico Printers, & c.- Employment generally continued slack, with much short time, and was worse than a year With calico printers' engravers in Derbyshire

employment showed an improvement. In Glasgow it was bad with calico printers, engravers and block

Hosiery and Lace Dyers, Trimmers, &c.-At Leicester

employment showed a further decline; at Hinckley it

continued bad; at Loughborough it showed an improve-

ment compared with both a month ago and a year ago. With dyers at Nottingham employment was good ; at

Basford and Bulwell it was fairly good with bleachers,

and moderate with hosiery trimmers; on the whole

employment in Nottinghamshire was better than a month ago and a year ago, and some overtime was

Calenderers, &c.-At Glasgow employment was fair, and better than a month ago; it was however not so

TAILORING TRADE.

EMPLOYMENT in the bespoke branch in London showed

a decline compared with a month ago; it was better

than a year ago. In the provinces it was moderate. In the *ready-made* branch it continued slack, and was

(Based on 116 Returns-87 from Employers, 3 from Trade Unions, and 26 from Local Correspondents.)

continued fair. Some short time was worked

Woollen and Worsted Dyers.-Employment in the West

Employment during December continued bad.

Dec.,; 1907.

96,785 37,357 23,734 078,393

quantities of raw and manufactured silk imported and

month ago, and much worse than a year ago.

Dec., 1908.

exported for the months stated.

lbs 140,993 42,412 30,257 4,000,056

n Silk ... lbs 4,167 Silk Yarn ... ,, 57,811 oad-Stuffs... yards 421,390

amount of wages paid.

ago.

printers.

reported in each branch.

good as a year ago.

worse than a year ago.

dyers reported much short time.

Description.

THE BOARD OF TRADE LABOUR GAZETTE. [anuary, 1909.

worse than a year ago, and many firms were still working short time. At Northampton and Kettering employment was still slack, but showed an improvement compared with November; with army bootmakers in Northamptonshire it was bad, but slightly better than a month ago. At Bristol employment was bad. In the heavy boot trade at Kingswood and Leeds employment was bad, and much worse than a year ago. In Scotland employment on the whole showed little change.

Imports and Exports .- The following Table shows the quantities and values of the boots and shoes imported and exported for the months stated :--

an tan estantions ()	Dec., 1908.	Nov., 1908.	Dec.,	Decreas Dec.,	se (+) or se (-) in 1908, as ed with a	
erthemori da Intrasforma e La conercianda entrefo		1900.	1907.	Month ago.	Year ago.	
Imports (less Re-Exports) Quantity Dozen pairs Value £	25,653 56,872	25,347 56,982	20,857 5 6 ,188	+ 306 - 110	+ 4,796 + 684	
Exports (British and Irish) Quantity Dozen pairs Value	82,632 186,757		86,573 191,601	+ 752 - 9,512	- 3,941 - 4,834	

OTHER LEATHER TRADES. (Based on 39 Returns-24 from Trade Unions and 15 from Local Correspondents.)

EMPLOYMENT continued bad, and was worse than both a month ago and a year ago. Trade Unions with a membership of 3,369 had 8.6 per cent. unemployed at the end of December, as compared with 8.2 per cent. at the end of November, and 7.2 per cent. a year ago.

Skinners, Tanners, Curriers, Dressers .-- Employment with skinners was fair at Birmingham and Leeds; dull, and worse than a month ago and a year ago, in London. With curriers it was bad in London, Walsall, Birmingham and Edinburgh; fair at Glasgow and Leeds. With dressers employment continued slack. With leather workers generally employment was fair at Bolton, Bury and Wigan ; quiet at Leeds ; bad at Manchester.

Saddle and Harness Makers .-- In London employment was fair with brown saddlers, bad with harness makers. At Walsall employment with saddlers and harness makers was bad, and worse than both a month ago and a year ago; short time was general. With saddlers at Dublin it was dull; at Glasgow, moderate.

Miscellaneous Leather Trades. - With fancy leather workers employment continued bad generally, and short time was worked. With portmanteau and trunk makers employment was bad in London and Manchester; short time was general.

Imports and Exports.

The Table below shows the imports of hides and undressed skins and of leather, and the exports of saddlery and harness, for the months stated :-

Description.	Dec., 1908.	Nov., 1908.	Dec., 1907.	Increase (+) or Decrease (-) in Dec., 1908, as compared with a		
11 - 11 - 11 - 15		- 14:5 		Month ago.	se (-) in 1908, as	
Imports: Hides, raw, and pieces thereof, dry	cwts. 33,896	owts. 29,872	cwts. 20,843	owts. + 4,024		
Ditto, wet	64,380	45,514	47,064	+ 18,866	+ 17,316	
Total, hides, dry and wet	98,276	- 75,386	67,907	+ 22,890	+ 30,369	
Goat skins, undressed (No.) Sheep skins ,, (value) £		905,765 198,765		+ 269,357 - 8,055		
Leather*	cwts. 116,028	cwts. 92,866	owts. 91,490	owts. + 23,162		
Exports: Saddlery and harness (value)	£ 32,585	£ 39,193	£ 44,876	- £,608	- £ 12,291	

* Includes hides tanned, tawed, curried, or in any way dressed, and goat and sheep skins tanned or dressed as leather.

HAT TRADE.

(Based on 12 Returns—1 from an Employers' Association, and 11 from Trade Unions.)

EMPLOYMENT during December in the Silk hat trade was bad, and worse than a month ago and a year ago. The percentage of Trade Union members unemployed at the end of December was 190, compared with 181 a month ago, and 17'4 a year ago. In the Felt hat trade employment was slack, but

showed a slight improvement compared with a month ago; it was worse than a year ago. The percentage of Trade Union members unemployed at the end of December was 4.6, compared with 4.7 a month ago, and 3.1 a year ago. Employment was quiet at Denton and Stockport, with much short time. In Warwickshire it was fair, but not so good as a month ago and a ear ago.

Imports and Exports.—The Table below shows the umber of hats and bonnets, trimmed and untrimmed,

Description.	Dec., 1908.	Nov., 1908.	Dec.,	Increase (+) or Decrease (-) in Dec., 1908, as compared with a		
				Month ago.	Year ago.	
Imports: All kinds	Dozens. 36,945	Dozens. 19,026	Dozens. 27,845	Dozens. + 17,919	Dozens. + 9,100	
Straw	37,510 37,129 6,416	31,374 34,264 7,626	26,739 35,075 4,597	+ 6,136 + 2,865 - 1,210	+ 10,771 + 2,054 + 1,819	
Total	81,055	73, 264	66,411	+ 7,791	+ 14,644	

OTHER CLOTHING TRADES.

(Based on 169 Returns-160 from Employers, 4 from Trade Unions, and 5 from Local Correspondents.)

EMPLOYMENT in London in the dressmaking trade was fair with retail firms, and moderate with court dressmakers; in both branches it was better than a year ago. In the wholesale mantle, costume, blouse, &c., trades it was moderate, and better than a year ago. In the shirt and collar trade generally, and in the corset trade, it was moderate.

Dressmaking, Millinery, and Mantle Trades. -- Returns from retail firms in London, chiefly in the West-End, employing 1,683 dressmakers in the week ended December 19th, showed a decrease of 3.5 per cent. in the number employed compared with a month ago, but an increase of 7'4 per cent. compared with a year ago. Employment during the month was fair. Court dressmakers employing 857 workpeople in the week ended December 19th showed a decrease of 3.5 per cent. in the number employed compared with a month ago, but an increase of 2.9 per cent. compared with a year ago. Employment during the month was moderate. With milliners in the West-End employment was moderate.

In the wholesale mantle, costume, blouse, underclothing and infants' millinery trades, firms in London employing 2,550 workpeople on their premises (in addition to outworkers) in the week ended December 19th showed a decrease of 6.4 per cent. in the number employed compared with a month ago, but an increase of 3.6 per cent. compared with a year ago. Employment during the month was moderate, and showed the usual seasonal decline.

Returns from two Employment Bureaux in London showed a decline in the demand for and supply of dressmakers and milliners as compared with a year ago.

In Manchester employment with mantle makers was quiet, and worse than a month ago. In the costume and skirt trade employment during the month was fair; firms employing 1,784 workpeople in the week ended December 19th showed an increase of 0.8 per cent. in the number employed compared with a month ago, and of 10.5 per cent. compared with a year ago.

In Glasgow employment in the mantle trade was quiet, and worse than a month ago and a year ago.

Shirt and Collar Trade .- Returns received from shirt and collar manufacturers in England, Scotland and

THE BOARD OF TRADE LABOUR GAZETTE. January, 1909.

Ireland, employing 6,432 workpeople in their factories (in addition to outworkers), and paying $\pounds 4,158$ in wages, in the week ended December 19th, showed a decrease of 0.4 per cent. in the amount of wages paid compared with a month ago, and of 6:4 per cent. compared with a year ago. Employment during the month was moderate.

Corset Trade. - Returns received from corset manufacturers, employing 3,124 workpeople in their factories (In addition to outworkers) in the week ended December 19th showed a decrease of 0.6 per cent. in the number employed compared with a month ago, but an increase of 6.7 per cent. compared with a year ago. Employment during the month was moderate.

PAPER, PRINTING, AND BOOK-BINDING TRADES.

(Based on 429 Returns—141 from Employers and Employers' Associations, 267 from Trade Unions and their branches, and 21 from Local Correspondents.)

PAPER TRADES.

Employment in these trades was fair on the whole, but short time was reported at a number of mills. In the machine-made paper trade employment was rather worse than a month ago, and much worse than a year ago; while in the hand-made trade a slight improvement was shown compared with both a month ago and a year ago.

people in the last week of the month showed that there was a decrease of 0.5 per cent. in the total number of workpeople employed as compared with a month ago, but an increase of 1.8 per cent. as compared with a year ago.

	Number of Workpeople paid Wages in last week of December,	Percentage I or Decre in No. of Wo compare	ease (-) orkpeople as
Souther industrians for a	1908, by firms making Returns.	Month ago.	Year ago,
Machine-made Paper and Milled Boards: Northern Counties	6,698 1,946 7,284 6,108	- 0'5 + 0'6 - 1'1 - 0'2	- 0'3 - 2'0 + 6'5 + 0'7
Total, Machine-made Paper, &c.	22,036	- 0'5	+ 1.0
Hand-made Paper	827	+ 0'I	- 1.I
Total	22,863	- 0'5	+ 1.8

Trade Unions in the machine-made paper trade with 1,614 members had 3.8 per cent. unemployed at the end of December, as compared with 3'2 per cent. a month ago, and 1.7 per cent. a year ago. In the hand-made paper trade, Trade Unions with 585 members had 4.6 per cent. unemployed, compared with 5.8 per cent. a month ago, and 5'9 per cent. a year ago.

The Imports of paper in December, 1908, amounted to £473,294 as compared with £432,168, in November, 1908, and £ 521,755 in December, 1907; and the Exports for the same months amounted to £200,992, £188,215, and £189,561 respectively.

PRINTING TRADES.

Employment with letterpress printers was fair, and showed a seasonal improvement compared with November, but it declined towards the end of the month, the percentage of Trade Union members out of employment at the end of December being greater than at the end of November, 1908, and December, 1907. With lithographic printers employment remained slack.

London .- Employment during December was fair with letterpress printers, but declined towards the end of the month. With lithographic printers it was slack. At the end of December 6.6 per cent. of Trade Union members were unemployed, as compared with 4'I a month ago, and 6.0 in December, 1907.

Other Centres.-Employment with letterpress printers was fair generally, and overtime was frequently resorted to on Christmas work. It was better than in November, but declined towards the end of the month. It was slack during the month with general printers at Leeds, and also with press and machinemen at Edinburgh, with whom it was worse than a month ago and a year ago. With lithographic printers employment continued slack.

23

Districts.	No. of Members of Unions at end of Dec., 1908,		tage retu ployed at			(-) in per-
	included in the Returns.	Dec., 1908.	Nov., 1908.	Dec., 1907.	Month ago.	Year ago.
mobao	20,720	6.6	4'I	6.0	+ 2'5	+ 0.6
Northern Counties and Yorkshire	5,277	5.3	3'4	4'4	+ 2'5 + 1'8	+ 0.8
angs, and Cheshire	6,715	5'3	4.4	4'I	+ 0.0	+ 1.3
last Midland and Eastern Counties	2,460	3.7	4'4 2'3	3'7	+ 1'4	
Vest Midlands	2,382	3.8	4'2	3'9	- 0'4	- 0'I
& S. W. Countles and Wales	3,519	3.8	2'9	2.0	+ 0'9	+ 1.3
cotland	5,494	5.7	4'4 8'9	3.3	+ 1'3	+ 2'4
reland	2,461	7.1	8.9	8.8	- 1.8	- 1.2
United Kingdom	49,028	5'7	4'2	4'9	+ 1'5	+' 0'8

BOOKBINDING TRADES.

Employment was fair in London during the first part of the month, some overtime being worked, but it fell off during the second half of the month, and short time was resorted to in some cases. In the provinces employment was quiet on the whole, but rather better than a month

	No. of Members of Unions at end of Dec., 1908,		tage retu ployed at		Decrease centage u	e (+) or (-) in per- nemployed ared with a
	included in the Returns.	Dec., 1908.	Nov., 1908.	Dec., 1907.	Month ago.	Year ago.
London Other Districts	 3,603 3,344	5'7 5'I	3 [.] 6 5'3	3'4 2'1	+ 2'I	+ 28 + 3'0
United Kingdom	 δ,947	5'4	4'4	2.8	+ 1.0	+ 2.6

BUILDING TRADES.

(Based on 2,195 Returns-776 from Employers and Employers' Associations, received parily direct and parily through the Trade Correspondent, 1,364 from Trade Unions and their branches, and 55 from Local Correspondents.)

EMPLOYMENT in December was slack in all parts of the United Kingdom. It was worse than in November, and much worse than in December, 1907. At the end of the month a heavy fall of snow seriously interfered with building operations. With plumbers employment generally showed little change.

0	Date and the second	COLOR BOX	2	Salar		Carlo Carlos	7614	· 00	bod ~		
	Skille	ed Tr	ade	sme	en.	J	Labo	ny v			
District.	No. of Work- people paid	Dec	reas	se (-	+) or -) as with	No. of Work- people paid	In De co	ere e	end e in and		
	wages on the last pay-day of Dec.	A mon ago	th	y	A ear go.	wages on the last pay-day of Dec.	m				
London Northern Counties and Yorkshire	7,248 2,007		105 239		100 434	5,048 1,585		R.	ia-		
Lancashire and Cheshire Midland & Eastern Counties S. & S.W. Counties & Wales	3,049 2,212 2,562	- 1	538 132 217	1 K I	473 335 576	2,554 1,717 1,525	111		on,		
England and Wales	17,078	- I,4	131	= 1	1,918	12,429	- 3	,247	ol.		
Scotland reland	2,559 315	- 2	205 87	-	313 450	1,296 521	-	119 17	- a - 21		
United Kingdom	19,952	- 1,7	123	- 1	2,681	14,246	- 1	,383	- 2,097		
the second second	Lad	ls and	l Bo	oys.			Total.				
Dec.	1 1100	P 1	1	150	13	10.010	Kasa	i vaa	400		
Northern Counties and Yorkshire	547 493	Ξ	12 10	1 -	12 73	12,843 4,085	-	438 450	- 108 - 860		
Lancashire and Cheshire Midland & Eastern Counties	943	-	28 12	-	14 31	6,546	- 1	,333	- 598		
S. & S.W. Counties & Wales	316 418	-		-	75	4,508	-	292	- 1,243		
England and Wales	2,717	- 0	65		205	32,224	+ 2	8,743	- 3,405		
Scotland	740 77	-	19 7	-	165	4,595 913	11	343 111	- 1,085 - 714		
United Kingdom	3,534		91	1	376	37,732	- 3	,197	- 5,154		

ago.

Returns received from firms employing 22,863 work-

antinia de de la societa da e prochiza a ser alponeta este magnetica ;	Number of Workpeople paid Wages in last week of December, 1908, by firms making Returns.	Percentage 1 or Decre in No. of We compare	ease (-) orkpeople as
and the start permanent		Month ago.	Year ago,
achine-made Paper and Milled Boards: Northern Counties	6,698 1,946 7,284 6,108	- 0'5 + 0'6 - 1'1 - 0'2	- 0'3 - 2'0 + 6'5 + 0'7

Returns received from 715 firms employing 37,732 workpeople at the end of December show that there was a total decrease in the number of workpeople. employed of 7.8 per cent., compared with a month ago, and of 12.0 per cent. compared with a year ago. The decline in employment as compared with both a month ago and a year ago affected every district.

The percentage of Trade Union carpenters and joiners unemployed at the end of December was 15.9, as compared with 13.5* a month ago and 11.6* a year ago; and for plumbers, at the same dates, the percentages were 12.1, 12.0, and 9.0 respectively. In both cases the percentages for December, 1908, were highest in the Northern Counties and in Scotland, where many carpenters and plumbers are engaged in shipbuilding. For London the Trade Union Returns show that 15's per cent. of carpenters and joiners were unemployed, as compared with 13.6 a month ago and 14.5 a year ago; the corresponding percentages for plumbers being 15.2, 16.6 and 14.9 respectively.

Employment was slack in nearly every large centre, the only towns of any size where carpenters were reported as moderately well employed being Middleton, Stockport, Barnsley, Huddersfield, Swansea, Llanelly, and Dundalk. Masons and plasterers at Dundee were reported as fairly well employed, as also were bricklayers and masons at Cardiff and masons and labourers at Cheltenham. An improvement was reported at Dudley and Wolverhampton, and also at Felixstowe, Halstead, and Bury St. Edmunds.

FURNISHING AND WOODWORKING TRADES.

(Based on 184 Returns-2 from Employers' Associations, 151 from Trade Unions, and 31 from Local Correspondents.)

EMPLOYMENT during December continued bad on the whole, and was worse than a year ago. Much short time was worked. Trade Unions with a total membership of 36,909 reported 10.8 per cent. of their members unemployed at the end of December, as compared with io i per cent. in the previous month, and 8 o per cent. a year ago.

Furnishing Trades.

Employment generally continued bad with cabinet makers, upholsterers and french polishers, and was worse than a year ago. Short time was reported in many places. The percentage of Trade Union members unemployed at the end of December was 13.8, as co Dubhi with 12.9 a month ago, and 11.4 a year ago.

M Imports of furniture and cabinet ware in worber, 1908, were valued at $\pounds_{30,586}$, as compared time 32,532 in November, 1908, and $\pounds_{47,735}$ in emplor, 1907; and the **Exports** for the same time were valued at £61,705, £68,922, and £62,840 ively.

Tl Millsawyers and Woodworking Machinists.

undroyment generally continued bad, and was worse saddyear ago. Trade Unions reported 9.7 per cent. members unemployed at the end of December, pared with 8.7 per cent. a month ago, and 5.4 at. a year ago. Employment continued fair at

aports .- The Table below shows the quantities of .ewn and sawn timber, and the values of house frames. &c., imported for the months stated.

Description.	Dec., 1908.	Nov., 1908.	Dec., 1907.	Decrea Dec.,	se (+) or se (-) in 1908, as ed with a
				Month ago.	Year ago,
Timber, hewn ,, sawn	Loads. 53,450 316,218	Loads. 51,737 406,962	Loads. 62,458 362,809	Loads. + 1,713 - 50,744	Loads. - 9,008 - 46,591
House Frames, Fittings and Joiners' Work (value)	£ 15,274	£ 15,224	£ 15,251	+ £ 50	+ £

Coopers.

Employment on the whole was dull, and showed a decline compared with a month ago. It was, however, reported to be fair at Belfast and Manchester, and good at Dublin.

Coachbuilding.

Employment continued bad, and was worse than a year ago. Much short time was worked. Trade Unions reported 10.6 per cent. of their members unemployed at the end of December, as compared with 10.9 per cent. a month ago, and 8.1 per cent. a year ago.

Miscellaneous.

Brushmakers.—Employment continued bad, and was worse than either in the previous month or a year ago. A considerable amount of short time was reported. The percentage of Trade Union members unemployed at the end of December was 9.4, as compared with 6.6 a month ago, and 7.5 a year ago. Employment was reported to be good at Dublin and also at Bristol, where some overtime was worked.

Other Trades.—With packing-case makers employment was bad on the whole, showing little change compared with a month ago. With basket makers it was bad in London, although better than a month ago, and bad also at Leicester.

The Imports of brushes and brooms in December, 1908, were valued at $f_{27,004}$, as compared with $f_{27,373}$ in November, 1908, and £31,850 in December, 1907; and the **Exports** for the same months at £15,150, \pounds 14,426 and \pounds 16,879 respectively.

GLASS TRADES.

(Based on 96 Returns-62 from Employers and Employers' Associations, 23 from Trade Unions, and 11 from Local Correspondents.)

EMPLOYMENT, though dull, continued to show a slight improvement, but was much worse than a year ago.

Returns received from firms employing 7,907 work-people in the week ended December 19th, and paying £9,709 in wages, showed an increase of 1.3 per cent. in the number employed, and of 1.5 per cent. in the total earnings paid, as compared with a month ago. As compared with a year ago there was a decrease of

10.0 per cent. in the number employed and of 12.4 per cent. in the total earnings. The decline was principally in the Lancashire and Yorkshire districts.

	Returns.			Earnings.			
<u>. </u>	Number paid Wages in week	Decre as con	e (+) or ase (-) npared ith	Aggregate Amount of Wages paid in week	Decreas	e(+)or se(-)as sed with	
and address to a	ended Dec. 19th, 1908.	A Month ago.	A Year ago.	ended Dec. 19th, 1908.	A Month ago.	A Year ago,	
Branches. Glass Bottle Plate Glass Flint Glass Ware (not Bottles)	5.048 687 1,811	Per cent. + 1'7 - 0'1 + 0'9	Per cent. - 11.6 - 18.9 - 1.8	£ 6,426 814 2,026	Per cent. + 2'9 - 6'0 - 0'6	Per cent. - 14'7 - 15'6 - 3'3	
Other Branches Total	361 7,907	+ 1.3	- 10,0 - 0.5	443 9,709	+ 6.7 + 1.2	- 8.8 - 12.4	
Districts. North of England Yorkshire Lancashire Worcester and Warwick Scotland Other parts of the United Kingdom	879 4,007 590 1,215 784 532	$ \begin{array}{r} + 6.8 \\ - 0.3 \\ + 7.3 \\ \dots \\ - 0.1 \\ + 2.8 \end{array} $	+ 0'1 - 12'0 - 19'8 - 7'7 - 8'9 + 2'8	I,TOT 5,024 732 1,510 I,010 332	+ 5 ² + 1 ⁶ + 6 ⁹ - 2 ⁶ + 0 ³ + 1 ²	$ \begin{array}{r} + & 0.6 \\ - & 15.9 \\ - & 26.1 \\ - & 6.2 \\ - & 6.7 \\ + & 0.6 \end{array} $	
Tetal							

Total ... 7,907 + 1'3 - 70'0 9,709 + 1'5 - 12'4 Employment with glass bottle makers continued good at Glasgow and Bristol, moderate in the North of England, and dull at Dublin. It was bad in Lancashire and in Yorkshire, except at Leeds where it was moderate; it was slack at Portobello. With flint glass makers and with cutters employment was generally fair. Employment continued slack with plate glass bevellers. at Birmingham, dull with glass blowers in London, and moderate with sheet glass flatteners at St. Helens. It was bad, and worse than a month ago, with pressed glass makers on the Tyne and Wear.

THE BOARD OF TRADE LABOUR GAZETTE. January, 1909.

Imports and Exports .- The Table below shows the quantities of the various descriptions of glass imported nd exported during the months stated :

Description,	Dec., Nov., 1908. 1908.	Dec., 1907.	Increase (+) or Decrease (-) in Dec., 1908, as compared with		
Better of strate in	19001	- Jon		A Month ago.	A Year ago.
Imports:	cwts.	owts.	owts.	cwts.	cwts.
Window & German Sheet Glass, including Shades, &c.	133,204	113,716	111,968	+ 19,483	+ 21,23
Plate	27,737	24,139	31,592	+ 3,598	- 3,85
Flint, plain, cut or orna- mental, &c.	69,692	64,647	70,663	+ 5,045	- 97
Manufactures, other sorts	234 gross	257 gross	gfoss	- 23 gross	- 72 gross
Bottles	106,111	95,707	136,322	+ 10,404	-,30,21
Exports:	owts.	cwts,	cwts.	cwts.	cwts.
Plate	13,606	16,950	12,143	- 3,344	+ 1,46
Flint	6,732	5,209	4,863	+ 1,523	+ 1,86
Manufactures, other sorts	31.919	- 41,152	31,834	- 9,233 gross	+ 8 gross
Bottles	gross 56,955	gross 72,586	gross 61,737	- 15,631	- 4,78

POTTERY AND BRICK AND TILE TRADES.

(Based on 27 Returns-8 from Employers and Employers' Associations, 6 from Trade Unions, 13 and from Local Correspondents.) EMPLOYMENT generally continued bad.

Pottery Trade .- Employment in Staffordshire was bad generally, worse than a month ago, and much worse than a year ago; short time was general. Employment was dull, with some short time, at Glasgow, and in Devonshire and Cornwall. It was bad, with short time, at Bristol. In South Yorkshire a further slight improvement was reported, but employment remained worse than a year ago. With clay tobacco pipe makers it was good at Manchester, and dull at Newcastle and Gateshead.

Brick and Tile Trades.-Employment was fair in North and South Wales, moderate in the Tees district, and good with glazed tile makers in Shropshire. In all other districts it was bad.

The **Imports** of chinaware or porcelain and earthen-ware in December, 1908, were valued at \pounds 76,710, as compared with \pounds 69,302 in November, 1908, and \pounds 93,759 in December, 1907; and the **Exports** for the same months at \pounds 165,564, \pounds 185,668, and \pounds 206,082 respectively.

AGRICULTURAL LABOUR IN ENGLAND.

(Based on 209 Returns from Correspondents in various districts.) EMPLOYMENT was, in general, regular throughout December, but in most districts day labourers lost time at the end of the month through the severe weather. In many districts the demand for men of that class of labour was not sufficient to give employment to all.

Northern Counties .- Employment was fairly regular in Northumberland, Cumberland and Westmorland, in which counties the supply of day labourers was fully equal to a somewhat limited demand. Threshing and other work provided a fair amount of employment in Lancashire. number of agricultural labourers were reported to be in irregular work in Yorkshire, partly on account of stormy weather at the end of the month, and partly on account of an insufficient demand for their services

Midland Counties. - Unfavourable weather interrupted the employment of day labourers at the end of the month in Cheshire and Derbyshire, where there was only a moderate demand for this class of labour. Threshing, root-lifting, and manure-carting provided fairly regular employment in Nottinghamshire and Leicestershire. There was a fair demand for day labourers in Staffordshire and Shropshire, but in many districts the supply was more than sufficient. A few day labourers were in irregular employment in Worcestershire and Warwickshire. There was generally regular work for agricultural labourers in Northamptonshire and Oxfordshire until the end of the month, when bad weather

caused day labourers to lose time. In Buckinghamshire the demand for day labourers was not equal to the supply, and some men were consequently in irregular Employment was generally regular in Hertfordshire and Bedfordshire, except during the last week, when day labourers lost time through wet and snowy weather ; the supply of labour was about equal to the demand.

Eastern Counties .- Threshing, hedging, ditching, etc., caused a fairly good demand for extra labour in Huntingdonshire and Cambridgeshire, and little or no surplus was reported. Employment was generally regular in Lincolnshire, with the supply of labour about equalled by the demand; in the Lincoln Union a correspondent stated that more day labourers could have been employed. Work on the root crops, threshing, carting manure, hedging and ditching afforded a good deal of employment in Norfolk and Suffolk; in several districts, however, the demand for extra labourers was affected by the forward state of work, and there was a consequent irregularity of employment for some men of this class. Employment was fairly regular in Essex, but owing to the forward state of work the supply of day labourers was somewhat in excess of requirements, and in addition some men of this class were hindered at the end of the month by bad weather.

Southern and South-Western Counties.-Employment was fairly regular in Kent; a number of day labourers, however, were unable to get regular work, on account of an insufficient demand. Threshing, hedge-trimming, and manure carting provided fairly full and regular employment in Survey and Sussex, but the supply of day labourers tended to be in excess of the demand. A scarcity of men for permanent situations was reported from certain districts. Some day labourers in Hampshire were in irregular employment owing to an excess in the supply of labour, while bad weather at the end of the month caused further loss of time to this class of men. Difficulty in obtaining men for tending stock owing to an objection to Sunday work, was reported in the Petersfield Union. In Berkshire employment was generally regular, and the supply of day labourers about equal to the demand. Threshing, securing root crops, hedging and ditching, and manurecarting caused a fair demand for extra labour in Wiltshire, but it was generally more than met by the supply. The supply of and demand for day labourers were generally about equal in Dorset and Somerset. There was only a moderate demand for extra labour in Herefordshire, but employment was fairly regular on the whole; some scarcity of men for permanent situations, however, was reported. Threshing, hedge-trimming, ditching, and manure-spreading caused a fairly good demand for labour in *Gloucestershire*, but the supply was sufficient. Employment was fairly regular in Devon and Cornwall, though somewhat interrupted at the end of the month by wet weather. Day labourers were in fair demand for hedge-trimming, carting manure, and work on the root crops.

DOCK AND RIVERSIDE LABOUR.

Based on 135 Returns—116 from Employers and Employers' Associa-tions, 5 from Trade Unions, and 14 from Local Correspondents.) EMPLOYMENT generally continued moderate in London, and was fair, and better than a month ago, at Liverpool. At the other principal ports it was dull, and showed a further decline compared with the previous month.

London.*-Employment generally continued moderate during December, and was worse than a year ago. The average number of labourers employed daily at the docks and principal wharves in the four weeks ended December 26th was 12,398, a decrease of 2'4 per cent. as compared with a month ago, and of 10'9 per cent. as compared with December, 1907. The daily numbers in December, 1908, ranged from

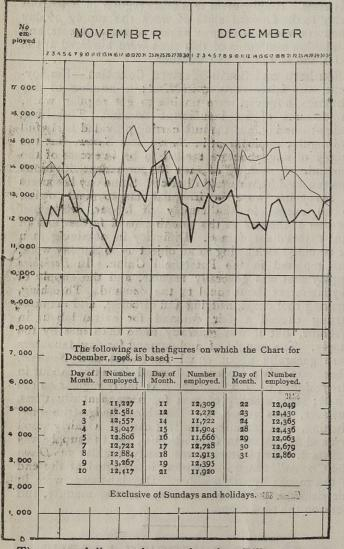
11,227 on the 1st to 13,267 on the 9th. During December, 1907, the numbers ranged from 12,365 † on the 28th to 14,929 † on the 10th.

> + Revised figures. * Exclusive of Tilbury.

	Average Da	aily Number ad at Principa	urers employes in Lond	loyed in Docks don.		
		In Docks*		La million		
Period. By Dock Companies or through Contractors Week ended Dec. 5th '' '' 12th '' '' 12th '' '' 3,852 '' '' 3,852 '' '' 4,046	By Ship- owners, &c.	Total.	At 110 Wharves making Returns.	Total Dock and Principal Wharves,		
11 11 11 11 19th	4,672 3,802	1,684 2,181 2,685 2,583	6,475 6,852 6,487 6,629	5,993 5,793 5,734 5,562	12,468 12,645 12,221 12,191	
Average for 4 weeks ended Dec. 26th, 1908	} 4,353	2,256	6,609	5,789	12,398	
Average jor Nov., 1908	4,260	2,155	6,415	6,288	12,703	

Average for Dec., 1907 4,947 2,628 7,575 6,343 13,918 Chart showing the total estimated number of Labourers employed at all the Docks, and at 110 of the principal Wharves, for each day during the months of November and December, 1908. The corresponding curve for November mont and T , 1907, is also given for compari

[The thick curve applies to 1908, and the thin curve to 1907.]



The mean daily number employed at Tilbury Dock was 1,443 during December, as compared with 1,137 a month ago, and 1,427 in December, 1907.

Employment with dock labourers and quay and railway carters at Liverpool was generally fair, and better than a month ago.

Other Ports .- Employment with dock labourers on the Tyne and Wear was bad, and worse than a month ago; it was fair with trimmers and teemers. Employment was slack and worse than a month ago at Hartlepool and Middlesbrough. At Hull and Grimsby it was bad with dock labourers, and moderate with coal porters, a general decline being reported; there was, on the other hand, some improvement at Goole, where employment was reported as fair. It was moderate at Yarmouth and Lowestoft. At Plymouth it was quiet. Employment was dull at Bristol; and fair, but not so good as a month ago, at the South Wales ports. It was bad at Manchester. At Leith dock labourers were slack, but

* Exclusive of Tilbury.

+ Revised figures

coal trimmers continued well employed. Employment was dull generally at Greenock, good at Dundee, and bad at Aberdeen. It was quiet with dock labourers at Belfast, and fair at Dublin.

SEAMEN SHIPPED IN DECEMBER. (Based on 27 Returns received through the Marine Department of the Board of Trade.)

RETURNS received from certain selected ports (at which about 83 per cent. of the total tonnage in the foreign trade is entered and cleared) show that during December 34,920 seamen*, of whom 3,817 (or 10'9 per cent.) were toreigners, were shipped on foreign-going vessels. As compared with December, 1907, there was a decrease of 1,031. Increases occurred at four ports, the greatest increase being at Bristol. At the other ports there were decreases, the most considerable occurring at Liverpool, the Tyne Ports, Middlesbrough and Hull.

For the year ended December, 1908, the total number of seamen* shipped was 482,049, a decrease of 8,813 as compared with 1907. At Glasgow, Cardiff, Hull, Liver-pool, and Middlesbrough there were large decreases, and smaller decreases at most of the other ports. The only large increase was at Southampton.

		Number of Seamen* shipped in					
Principal Ports.	The second	Decemb	er,	January-December,			
	1907.	1908.	Inc. (+) or Dec.(-) in 1908.	1907.	1908.	Inc.(+) or Dec.(-) in 1908.	
ENGLAND AND WALD East Coast. Tyne Ports Sunderland	2,504	2,302	- 202	30,485	29,712	- 773	
Middlesbrough Hull Grimsby	309 360 1,087 37	161 895 40	-199 -192 +3	4,590 4,795 14,625 1,327	4,555 3,519 12,218 1,787	- 35 - 1,276 - 2,407 + 460	
Bristol Channel. Bristolt Newport, Mon. Cardifit Swansea	524 724 4,784 437	698 719 4,762 342	+ 174 - 5 - 22 - 05	7,422 11,000 61,235	7,204 11,348 57,150	- 218 + 348 - 4,085	
Other Ports. Liverpool London Southampton	437 13,127 5,340 3,186	12,861 5,468 3,170	- 95 - 266 + 128 - 16	5,902 182,047 72,659 41,575	4,942 180,706 73,388 47,915	- 960 - 1,341 + 729 + 6,340	
Crongomenth	313 and 305	192 184	- 121 - 121	4,963 2,915	4,052 2,519	- 911 - 396	
Glasgow IRELAND.	2,566	2,620	+ 54	42,137	37,960	- 4,177	
Dublin Belfast	42 246	32 185	- 10 - 61	683 2,502	681 2,393	- 2 - 109	
Total	35,951	34,920	-1,031	490,862	482,049	- 8,813	

FISHING INDUSTRY.

(Based on 17 Returns—2 from the Board of Agriculture and Fisheries, 8 from the Collectors of Fishery Statistics for England and Wales and the Fishery Board for Scotland, 1 from the Department of Agriculture and Technical Instruction for Ireland, and 6 from Local Correspondents.)

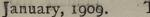
THE fish landed in December, 1908, showed a decrease both in quantity and value as compared with December,

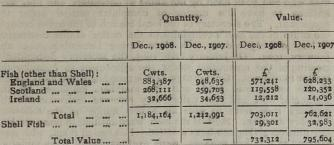
Employment at the principal ports was generally moderate, and worse than a month ago.

At Yarmouth the herring fishery ended at about 21st December, and employment with fish dock labourers and fish curers was not so good as in November. At Grimsby, Hull and Lowestoft employment was moderate generally; it was worse than in the previous month at Grimsby and Lowestoft, and about the same as before at Hull. At Aberdeen it was good with fishermen, and moderate with fish dock labourers and fish curers. It was generally bad at Peterhead, and worse than a month ago. At Macduff and Fraserburgh employment continued moderate, except with dock labourers at Fraserburgh, with whom it was bad. Off the south-west coast of England the industry on the whole was slack.

The following Table shows the quantity and value of the fish landed in December, 1908 and 1907 :--

* It will be understood that the numbers given are the numbers of separate ingagements, and not of separate individuals. + Including Avonmouth and Portishead. ‡ Including Barry and Penarth. engagements, and in + + Including Avonn





The Exports of herrings, cured or salted, in December, 1908, were valued at £369,993, as compared with £501,524 in November, 1908, and £354,436 in December, 1007.

LEGAL CASES AFFECTING LABOUR.

THE following are among the more interesting legal cases affecting labour reported in December. The accounts are based principally upon reports appearing in newspapers:-

(1) Workmen's Compensation Act. ACCIDENT ARISING OUT OF AND IN THE COURSE OF THE EMPLOY-MENT : SEAMAN RETURNING TO SHIP.

Compensation for injuries by accident received by a workman is payable under the Workmen's Compensation Act, 1906, only where the accident was one arising out of and in the course of the employment

ovment. emp A fireman on board a British ship lying in a foreign port went A fireman on board a British ship lying in a foreign port went ashore with some of his companions. At that port it is the law that seamen from a foreign ship going ashore must be provided with written passes. The men went ashore in order to obtain ordinary necessaries of life, such as clothing and soap. They had some drink while on shore, but when they returned to the ship were apparently quite capable of taking care of themselves. The access to the ship was by a ladder fixed to a stay on the ship, with the other end resting on the quay. While climbing up this ladder the fireman fell over into the water and was drowned. His widow claimed compensation.

CONTINUED INCAPACITY : LIABILITY TO PAY COMPENSATION. Compensation is only payable under the Act during total or partial incapacity for work resulting from the injury. In the course of a workman's employment in February. 1907, a heavy weight fell upon his foot and seriously injured it. The employers paid the injured man compensation till the end of January, 1908. After the accident the man's foot was treated at the hospital and two or three small operations were performed. Then the second toe and part of the big toe were removed. Later, or it may found that the man still had pain in the big toe the claimed compensation. The County Court judge was not satisfied on the evidence that the men had passes, but he decided that if they had not it was because their superior officer omitted to give them, and that he knew they were going ashore. He decided that the man had not been guilty of any serious or wilful misconduct, and that the accident had arisen out of and in the course of the man's employclaimed compensation. as it was found that the man still had pain in the big toe, the X rays were used to examine it, and it was found that a small piece of bone which had been broken away from the bone of the big toe in the accident was still locse in the stump of the big toe. The workman refused to have this piece of bone removed, and the ment. An award was accordingly made in the widow's favour. The shipowners appealed on the ground that the accident was not one arising out of and in the course of the employment. The employers stopped the weekly payments. The man then demanded arbitration; but on May 1st, the day fixed for the hearing, it was Court of Appeal dismissed the appeal. - Moore v. Manchester Liners Ltd., Court of Appeal, December 17th, 1908. agreed between him and his employers that he was to be paid compensation up to date, and that he would forthwith submit himself to examination by his own doctor and the doctor of the ACCIDENT ARISING OUT OF AND IN THE COURSE OF THE employers in consultation, and would submit to the operation if the two doctors advised him so to do. In the meantime as long as Employment: Commencement of Employment. EMPLOYMENT: COMMENCEMENT OF EMPLOYMENT. A colliery company had two pits about two miles apart, connected by a siding belonging to a railway company which started on the colliery company's premises at the West pit, and ran to their premises at the East pit. The railway company, by arrangement with the colliery company, ran four trains a day over this siding to enable the workmen to get from one pit to the other free of charge. A miner who was on duty in the night shift at the East pit entered the colliery company's premises by a gate at the West pit, which he was obliged to do in order to reach the train by which he was to be conveyed to the East pit. While passing along a pathway on his employer's premises to reach the train be he followed the advice of the two doctors and continued in a state of incapacity for work, compensation was to be paid; but if he refused to follow the advice of the doctors no further compensation was to be paid pending the decision of a judge on the workman's claim. He was accordingly examined by the two doctors named in the agreement, and both of them advised him to submit to the however, refused to undergo the operation, and proceeded with his however, refused to undergo the operation, and proceeded with his claim for an award of compensation. On hearing the evidence, the County Court judge decided that the operation recommended was a simple one, not involving any appreciable risk, and which any man of ordinary nerve would in his own interests be willing to undergo; that the workman was 30 years of age and in good health; and that without the operation it was doubtful whether the toe would ever recover. In these circumstances the judge said that if he were free to do so he would refuse to make an award in the man's forcent but that he fall bound by previous decidings of the Court of a pathway on his employer's premises to reach the train he caught his foot in some points, fell and was injured. He claimed compensation; but the colliery company resisted his claim on the ground that when he met with the accident his employment had not begun, and that it was a mere coincidence that the accident had happened to him upon their premises, over which he was passin as one of the public, the public being constantly allowed to use the favour, but that he felt bound by previous decisions of the Court of Appeal to decide contrary to his own opinion of what he thought just. He accordingly awarded the man compensation. The pathway. For the claimant it was contended that he was on his employers' premises in connection with his contract to work. The County Court judge held that the claimant's employment must be employers appealed.

held to have begun as soon as he reached his employer' premises from which the train was to start by which he had, as workman, the right to travel to the place where he had to work; and that therefore the accident had arisen out of and in the course of his employment, and he was entitled to compensation. From this decision the colliery company appealed. The Court of Appeal held that the decision of the County Court

Judge was right and dismissed the appeal.-Blackburn v. The Sheffield Coal Company, Limited, Court of Appeal, December 2nd, 1908. ACCIDENT ARISING OUT OF AND IN THE COURSE OF THE EMPLOY MENT: ASSISTANT TO A LION TAMER: FATAL ACCIDENT

MISCONDUCT.

Where it is proved that an injury to a workman is attributable to the wilful and serious misconduct of that workman, compensation must be disallowed, unless the injury caused death or serious and permanent disablement.

COMPUTATION. A lady, who exercised the vocation of a lion tamer and exhibitor A lady, who exercised the vocation of a fion tamer and exhibitor of performing lions, employed a man as her assistant in looking after the lions and cleaning out their cages. She used to travel with her show to various theatres and such like places. Last July, while the lions were in their cages at a certain theatre where the lady was giving her performance, and after the cages had been Where incapacity for work results from an injury to a workman by accident so as to entitle him to compensation, the compensation is computed according to his "average weekly earnings," and is to be computed in such manner as is best calculated to give the rate per week at which the workman was being remunerated.

26

THE BOARD OF TRADE LABOUR GAZETTE.

Value: 628,233 120,352 14,036 571,241 119,558 12,212 762,621 703,011 29,301 795,604 732,312

The

cleaned out and everything put in order, the man was left in charge of the lions during the lady's absence. His orders were merely to see that no harm came to them, and that they did not do any harm. In the course of the afternoon the man requested one of the stage hands employed in the theatre to help him to one of the stage hands employed in the theatre to help him to move a lion from one cage to another. When this had been done it appears that a lion escaped and got into a dressing-room. Whereupon the two men pushed an empty cage up against the dressing-room door. The man went into the dressing-room to try and drive the lion into the cage while the stage hand got on top of the cage ready to let the door down behind the lion when he entered. While the man was trying to drive the lion into the cage the animal turned on him and killed him. A dependant of the man then claimed compensation under the Act in respect of the fatal accident, both against the proprietors of the theatre and the lady. At the hearing it was contended for the respondents that the accident did not arise out of and in the course of the employ-ment. The County Court judge held that on the facts the deceased must have interfered with the lion, not in performance of his duty, but for some purpose of his own. There was no evidence to show that he had acted in any emergency, and most probably he was making an attempt at lion taming. The judge therefore disallowed the claim, and also decided that in any case the theatre proprietors

were not liable. The dependant appealed. The Court of Appeal held that the judge was right in deciding that the theatre proprietors were in no way liable, but that he was wrong as far as the lady was concerned. There was no evidence to show whether the lion had escaped by accident or through the fault of the deceased ; but as death had resulted from through the fault of the deceased; but as death had resulted from the accident it was immaterial whether the accident was due to serious and wilful misconduct or not. Therefore, as the deceased was left in charge of the lions, it was his duty to try and get the escaped lion back into the cage. That duty arose out of and in the course of his employment, and the claimant was entitled to compensation.—Hasselmann v. Poole, Court of Appeal, December 8th, 1008. December 8th, 1908.

REFUSAL OF WORKMAN TO UNDERGO SURGICAL OPERATION: CONTINUED INCAPACITY : LIABILITY TO PAY COMPENSATION.

The Court of Appeal, on reference to the papers in Rothwell v. Davis, stated that according to the medical evidence in that case it appeared that a surgical operation would have been attended with very considerable risk, and that the decision in that case was not one leading any support to the suggestion that an injured workman who refused to submit to a simple operation was entitled to claim compensation for continued incapacity which that operation might terminate; that in this case the continuance of the incapacity was due to the man's unreasonable refusal and not to the accident; and and that, therefore, the case must go back to the County Court judge to make an award as he thought just and fitting.—Warnchen v. Richard Moreland & Son, Limited, Court of Appeal [Reported], December 5th, 1908.

AVERAGE WEEKLY EARNINGS : ENFORCED STOPPAGE OF WORK : VOLUNTARY ABSENCE FROM WORK : CORRECT MODE OF

A miner in the employment of a colliery company was injured in circumstances which admittedly entitled him to compensation. Application, however, was made to the County Court judge for an award, as the parties were unable to agree as to the mode of calculating the average weekly earnings of the claimant before the accident. It was proved that he had been in the employment of the company for the whole period of twelve months, but there were fourteen weeks when work was stopped, and two weeks in addition when there was no work owing to recognised holidays. Therefore the man could only have worked thirty-six weeks in the year. In fact, as he was ill for two weeks, and took a holiday for one other week, he actually only worked thirty-three weeks. The total amount of his earnings during the year amounted to f_{c} 68. The claimant, not being satisfied with the judge's basis of calcu-The claimant, not being satisfied with the judge's basis of calcu-lation, appealed to the Court of Appeal.

lation, appealed to the Court of Appeal. The Court of Appeal held that the true test for computing the weekly earnings was to ascertain what were the earnings of a workman in a normal week, taking into account days in which he could not have worked even if he had wished to, and been well enough to do so. The division of f_{c} 68 by 33 gave the average amount of the mark earnings during each week in which he had amount of the man's earnings during each week in which he had actually worked, but as he could only have worked thirty-six weeks, it was necessary in order to obtain the correct average for the whole year to take $\frac{3.6}{52}$ of the amount. Therefore the true average weekly earnings was represented by the fraction $\frac{3.6}{52}$ of $\frac{6.6}{53}$. This was the method adopted by the County Court judge, and therefore the appeal was dismissed.—Onslow v. Cannock Chase Colliery Co., Limited, Court of Appeal, December 1st and 9th, 1908.

PRINCIPAL AND CONTRACTOR : SHIPOWNER AND SEA CAPTAIN.

It is provided by the Act that where a principal for the purposes of his trade or business contracts with any other person for the execution by or under the contractor of the whole or any part of any work undertaken by the principal, the principal shall be liable to pay to any work undertaken by the principal, the principal shall be hable to pay to any workman employed in the execution of the work any compensation which he would have been liable to pay under the Act if that workman had been immediately employed by him. But where the principal is liable to pay compensation in this way, he is entitled to to be indemnified by any person who would have been liable to pay compensation to the workman independently of this provision this provision.

Colliery proprietors had coal depots in various parts of the world. For the purpose of their business at these depots it was necessary for them to use lighters and to have new lighters built from time to time. When a new lighter was built it was their custom to contract with some sea captain to take the lighter out to the depot. They had two lighters built for use at St. Vincent, and contracted with a sea captain to take them out under their own sail. Under the contract the contractor was to engage the crew and find everything necessary for the voyage for a lump sum. The captain took command of one lighter himself and entrusted the command of the other to another captain employed by him. The boatswain of the second lighter was injured during the voyage and claimed compensation from the colliery proprietors. The County Court judge made an award in his favour, and the colliery

County Court judge made an award in his favour, and the contery proprietors appealed. The Court of Appeal held that the appellants in the course of or for the purpose of their trade or business had contracted with the captain for the execution by him of part of the work proper to their undertaking, and that the case fell precisely within the provisions of the Act. Therefore the claimant was entitled to compensation and the appeal must be dismissed. — Dittmar v. Wilson, Sons & Co., Limited, Court of Appeal, December 9th and 17th, 1008 1908

(2) Trade Union Acts.

PROCURING WORKMEN TO BREAK CONTRACTS: ACTION AGAINST TRADE UNION: CAN PROCURING BE JUSTIFIED?

In the year 1904 a master plasterer took a contract for plastering a large building some fourteen miles from Birmingham. He engaged as foreman a man who in the previous year had been expelled from a trade union of workmen. An agreement was in force between this trade union and two associations of employers, representing plasterers and builders. By this agreement it was provided that no boycotting or black-listing was to take place by the workmen's union where the employers' firms adhered to rules mutually agreed upon that in the event of any dispute between mutually agreed upon; that in the event of any dispute between his men and any employer who belonged to either of the contracting associations no strike should be sanctioned by the union until six clear working days had expired from receipt of notice from the district branch of the union, during which time the matter in dispute should be considered by a joint committee of employers and workmen; that failing a settlement by such committee reference of the matter should immediately be made to a standing joint committee of members of the employers' and workmen's central bodies, and that no strike or lock-out should be sanctioned by the central bodies of either the employers or the men until this joint committee had met and discussed the grievance; that workmen, members of the union, should not be required to that workmen, members of the union, should not be required to work with defaulters or men who had made themselves especially objectionable to the trade union; and that no employer should be required to pay more than the local standing rate of wages to men engaged in the town or district where work was being executed, or where no such rate existed, that of the nearest town or district. The union also undertook not to take any steps to compel men regularly employed as foremen or superin-tendents to become members, and the employers undertook not to take store to compel men to abetain from becoming members take steps to compel men to abstain from becoming members. The men belonging to the union who were employed on the work in question objected to work with the foreman and with some other

men who had been fined by the union as defaulters, and they were men who had been fined by the union as defaulters, and they were anxious to have the matter of complaint settled under the agreement. The secretary of the local branch of the union brought the cause of the men's complaint to the notice of the contractor. A long correspondence took place during December, 1904, and January, 1905. On January 11th, 1905, the secretary demanded a meeting of the committee under the agreement to consider the meeting of the committee under the agreement to consider the matter in dispute. On January 14th a meeting of the local branch of the union was held, and the members employed by the contractor were told that unless they received instructions to the contrary they were to give an hour's notice on the following Tuesday evening. Most of the men were entitled to leave work at any time on giving one hour's notice. But two of them, who were engaged as scagliola workers, were working, one of them under an agreement for a term of five years from Christmas, 1901, and the other under an agreement for three years from March, 1904. Previously to this the local conciliation committee consisting of six employers and six men had met, but the employers refused to six employers and six men had met, but the employers refused to discuss the matter with the men on the ground that the building upon which the work was being carried out was too far away from

January, 1909.

upon which the work was being carried out was too far away from Birmingham to be within their jurisdiction. In pursuance of the instructions given to the men on January 14th, 1905, they all gave an hour's notice on the evening of the 17th, and refused to return to work. The union paid strike pay to all their members on strike including the two scagliola workers. The contractor then brought an action against the trade union and its trustees and the secretary of the Birmingham Local Branch for an injunction and for damages for inducing the men to break their contracts, and against the two scagliola workers for damages for breach of contract. The judge found that the defendants, the central union, had authorized and sanctioned the calling out of the men; that neither the central officials nor the district secretary knew when the men were called out that the two scagliola workers knew when the men were called out that the two scagliola workers had been engaged under agreements; that the union ratified the action of the local branch after they knew of those agreements and continued to pay strike pay to the men, but that such ratification was not sufficient to enable the plaintiff to recover against the union for wrongfully inducing the men to break their agreements; that the members of the union *bona fide* believed that the employers were trying to avoid having the dispute settled under the agreement; that the employers represented on the local conciliation committee were wrong in refusing to attempt to settle the matter in dispute; and that the union had acted *bona fide* in calling out the men after such refusal. As far as the two men were concerned, however, they had broken their agreements and were liable to pay damages. Judgment was accordingly given in favour of all the defendants except these two men. The plaintiff was awarded \pounds^{25} damages for breach of agreement against each of them.

damages for breach of agreement against each of them. The plaintiff appealed against this judgment, contending that he was entitled to succeed against the defendants in whose favour judgment had been given. The Court of Appeal held that the judge was wrong in his opinion that a refusal by employers to refer a dispute to arbitration under an existing agreement would justify a union in calling out men in breach of agreements into which they had entered; that in this case a *bona fide* belief on the men's part that the employers were trying to evade their agreement would not that the employers were trying to evade their agreement would not justify the union in ratifying the action of the branch and continuing to pay strike pay after they knew men were breaking their agreements by refusing to work; that the branch knew of the agreements on January 14th and before the men were called out; that this knowledge by the branch legally amounted to knowledge by the union; that there can in law be no excuse for inducing or procuring a man to break a contract which that man had a right to make, and that therefore the plaintiff was until to induce the union. With reserve to the that man had a right to make, and that therefore the plaintiff was entitled to judgment against the union. With regard to the recretary, however, as the judge at the trial had found that he had no knowledge of the agreements when the men were called out, and as there was evidence in support of such finding, the judgment in his favour was not disturbed. The decision of the Court of Appeal that the action was not barred by the Trades Disputes Act. 1906, as it was begun before that Act came into force, was delivered on an earlier day. If See LABOUR CAZETTE for November 1908 on an earlier day. [See LABOUR GAZETTE for November, 1908, p. 357.]—Smithtes v. The National Association of Operative Plasterers and Others, Court of Appeal, December 21st, 1908.

(3) Trade Disputes Act.

ACTION FOR LIBEL AGAINST TRADE UNION: NO TRADE DISPUTE: LIABILITY OF UNION.

It is provided by the Trade Disputes Act, 1906, that an action against a trade union, whether of workmen or masters, or against any members or officials thereof, on behalf of themselves and of other members of the trade union in respect of any tortious act alleged to have been committed by or on behalf of the trade union, shall not be entertained by any court. A duly registered trade union was the proprietor of a newspaper. A solicitor who had at one time acted professionally for the trade

A solicitor, who had at one time acted professionally for the trade union, alleging that he had been litelled in this paper, brought an action for damages against the editor, printers, and the trade union. On behalf of the trade union it was contended at the trial that the action could not succeed against them because of the provisions of the Act. It appeared that there was no trade dispute either in existence or in contemplation. The judge held that the immunity which Parliament had given to trade unions from liability for a tortious act did not extend to such an act committed otherwise than in furtherance or in contemplation of a trade dispute, and as there was no evidence that the libel was published in furtherance or contemplation of any trade dispute, the union were liable. The plaintiff recovered damages against the union, as well as against the other defendants.—Richards v. Bartram and Others, King's Bench Division, December 15th, 1908.

THE BOARD OF TRADE LABOUR GAZETTE. January, 1909.

PRICES OF BREAD, WHEAT, AND FLOUR.

I.-BREAD.

RETURNS showing the predominant price of 4 lbs. of bread on January 1st, 1909, have been received from 140 of the principal Master Bakers' Associations in the United Kingdom, and 30 from other sources. The Returns are summarised in the following Table, in which the highest predominant rates and the lowest predominant rates are shown, together with the mean of all the predominant rates in each district :--

	Ist	1st Jan., 1909.			1st Dec., 1908.		
Distriot.	High- est.	Low- est.	Mean.	High- est.	Low- est.	Mean.	
London:-	d.	d.	d.	d.	d.	d.	
N. & N.W E. & N.E S.E W. & W.C N. Counties & Yorks,	555667	555555	5'3 5'3 5'4 5'6 5'7 5'8	555667	4 ¹ 2 5 5 5 5 5 5 5 5 5 5 5	5'I 5'4 6'4 5'6 5'6 5'8	
Lancs. & Cheshire Midlands Bastern Counties Southern Counties S. Western Counties and Wales	6 6 6 2 3 6	5 5 42 5	5'4 5'4 5'9 5'5	6 6 6 ¹ / ₂ 6	5 5 4 2 5	5°4 5°4 5°9 5°5	
Scotland	7	5월	6'I	7	5월	6 .1	
Great Britain	7	4코	5.6	7	41	5.6	

Compared with a month ago the mean of the prices remains unaltered. As compared with a year ago a slight decrease is shown.

In the next Table the predominant price is shown for 28 of the principal towns.

Place.		Predominant Price per 4 lbs.		Increase (+) or Decrease (-) as compared with		Last Change.		
Place	-	on Jan. 1st, 1909	A Month ago.	A Year ago.	Date.	Am'nt per 4 lbs		
		d.	d.	d.		d.		
London		5월			Oct. '07	- 1		
Birmingham		5 & 5		- 1	Aug. '08	+ 1		
Bolton		6			Oct. '07	+ 1		
Bristol		53 & 6			Sept. '07	+ 1		
Cardiff		5 & 51		- 2	Mar. '08	-1		
Derby		5	3		April '08			
Huddersfield		5						
Hull		5월	and the second of the	- 1	Mar. '08	- 1		
Ipswich		6			Oct. '07	+ 1		
Leeds		6			Sept. '07	+ 1		
Leicester		Contraction of the second s			Feb. '08	- 4		
Liverpool .		5			Sept. '07	+ 1		
Manchester		5		- I	Oct. '08	+ 4		
Middlesbroug		54		- 1	April '08			
Newcastle	· · · · · · · · · · · · · · · · · · ·	51			Jan. '08			
Norwich		5		- 1	Feb. '08			
Nottingham		5	in the second	A STATISTICS	Sept. '08	+ 1		
0111				- +	Aug. '08	+ +		
		4 ¹ / ₂ 6	•••		Sept. '07	+ 1		
Portsmouth .					Sept. '07	+ 1		
Detter		6		•••	Aug. '08	+ 1		
Wolverhamp		5	•••	- 1	Feb. '08	- 13		
woivernamp	ton	5		- 2		S MARCHINE STAT		
Aberdeen .		51		- 1	May 'o8	- 1		
Dundee .		51 & 61			Dec. '07	- 3		
Edinburgh .		61			Sept. '07	+ 1		
Glasgow .		6			Sept. '07	+ 1		
Beliast .		6			Sept. '07	+ 1		
Dublin .		6		- 4	Mar. '08			

As compared with a month ago, no change in the price of bread occurred in any of the towns shown in the Table. As compared with a year ago, 15 of the towns (including London) show no change, one (Birmingham) shows a decrease of $\frac{1}{4}$ d., per 4 lbs., nine show decreases of $\frac{1}{4}$ d., one (Cardiff) a decrease of $\frac{3}{4}$ d., and two (Manchester and Middlesbrough) decreases of Id.

II .- WHEAT AND FLOUR.

The imports of wheat during September-December, 1908, amounted to 29,983,795 cwts., or 421,805 cwts. less than in the corresponding months of 1907. The imports of flour during September-December, 1908, amounted to 4,712,989 cwts., or 419,351 cwts. less than in September-December, 1907. The following Table gives the mean London Gazette

28

Ist	1st Jan., 1908.							
High- est.	Low- est.	Mean.						
d.	d.	d.						
566667	5-455555	5°5 5°4 5°5 5°6 5°7						
613 63 63 7 63 7 63	5555	5'7 5'8 5'1 5'8						
7	5월	6.3						
7	4월	5'8						

price of British wheat, the average declared value of wheat and flour imports, and the market price of London flour (Town Households) for the periods stated.

S Month.	British Wheat. Mean London Gazette Price			Average Monthly Price of Flour(Town Households) ex Mill for
	(England and Wales).	Wheat.	Wheat-meal and Flour,	cash.
1907. December 1908. November	Per cwt.* s. d. 8 o	Per cwt. s. d. 8 11 8 7	Per owt. s. d. II 1 ¹ / ₄ II I	Per cwt. s. d. 12 0 11 3
November	7 4 7 6	8 7 8 8 ¹ / ₂	II I II O	II 3 II 3

HOME OFFICE ORDERS.

Factory and Workshop Act, 1901: Dangerous Trades: Vitreous Enamelling .- It is provided by the Factory and Workshop Act, 1901, that where the Home Secretary is satisfied that any manufactory, machinery, plant, process or description of manual labour, used in factories or workshops, is dangerous or injurious to health, or dangerous to life or limb (either generally or in the case of any class of persons) he may certify the same to be dangerous ; and thereupon he may, subject to the provisions of the Act, make such regulations as appear to him to be reasonably practicable and to meet the necessity of the case. In pursuance of this power the Home Secretary has certified the process of vitreous enamelling of metal or glass to be dangerous, and has accordingly made Regulations⁺, dated December 18th, 1908, to apply to all factories and workshops in which the said process is carried on, and to come into force on April 1st, 1909. The Regulations do not apply to (a) the enamelling of jewellery or watches; or (b) the manufacture of stained glass; or (c) enamelling by means of glazes or colours containing less than I per cent. of lead. "Enamelling" in the Regulations means crushing, grinding, sieving, dusting or laying on, brushing or woolling off, spraying, or any other process for the purpose of vitreous covering and decoration of metal and glass. Provision is made for ventilation, light, cleanliness, protection from dust and spray, and protection from noxious gases. No child or young person under 16 years of age may be employed in the process at all; and every person employed must be examined once in every three months (or at such other intervals as may be prescribed in writing by the Chief Inspector of Factories) by the Certifying Factory Surgeon of the district, or by some other medical practitioner appointed by the Chief Inspector. H.M. Inspectors are given power at any time to take samples for analysis of the enamelling material being used, or mixed for use, but must (if so required) deliver to the occupier a sealed duplicate.

East Indian Wool .- In further pursuance of the powers above specified, the Home Secretary has made Regulationst, dated December 18th, 1908, to apply to all factories in which East Indian wool is used, and to come into force on January 1st, 1909. Under these Regulations it is provided that no East Indian wool or hair shall be treated in any dust-extracting machine unless such machine is covered over, and the cover connected with an exhaust fan, so arranged as to discharge the dust into a furnace or into an intercepting chamber ; and that the occupier shall provide suitable overalls and respirators to be worn by all persons employed in collecting and removing the dust.

Derivatives of Benzene: Explosives: dinitrobenzol.-The Home Secretary has also certified the manufacture of nitro and amido-derivatives of benzene and of explosives with the use of dinitrobenzol or dinitrotolnol to be dangerous; and has accordingly, under the above-mentioned powers, made Regulations§ dated December 30th, 1908, to apply to all factories and workshops in which these manufactures are carried on. Provision is made by these Regulations for proper ventilation and for getting rid of steam, vapour and dust of a harmful nature; forbidding certain operations to be performed by hand; for the periodical examination by the surgeon of all persons employed for the suspension by him of such persons as he thinks fit; for the provision of suitable overalls and clothing, suitable rooms for meals, and suitable cloakrooms and lavatories; forbidding persons to eat, drink or smoke in any room in which a process is carried on; and for other purposes.

* In accordance with Section 8 of the Corn Returns Act, 1882, the rate of conversion from quarters to cwts. is made at the rate of 60 imperial pounds = 1 bushel of wheat. † Statutory Rules and Orders, 1908. No. 1258. † Statutory Rules and Orders, 1908. No. 1287. § Statutory Rules and Orders, 1908. No. 1310.

DISEASES OF OCCUPATIONS IN FACTORIES AND WORKSHOPS.

THE total number of cases of poisoning and of anthrax reported to the Home Office under the Factory and Workshops Act during December, 1908, was 45, consisting of 43 cases of lead poisoning, and two cases of anthrax. In addition 25 cases of lead poisoning (8 of which were fatal) were reported during December among house painters and plumbers.

During the twelve months ended December, 1908, the total number of cases of poisoning and of anthrax was 727, as compared with 653 in 1907. The number of deaths during the same period was 40 in each of the two years, 1908 and 1907. In addition there were 239 cases of lead poisoning (including 44 deaths) among house painters and plumbers during 1908, as compared with 174 cases (including 39 deaths) during 1907.

Analysis by Industries

[Cases include all attacks, fatal or otherwise, reported to the Home Office during the month, and not previously reported, so far as is known, during the preceding 12 months. Deaths include all fatal cases reported during the month, whether included (as cases) in previous returns or not.]

Industry.	Month	Mo	elve nths			elve
	Dec. 1908.		ec.,	Month of Dec., 1908.		nths ded ec.,
where a due as server burge it's an	1908.	1908.	1907.	13001	1908.	1907
ni sy control first subraction		L	ead P	oisonin	. g .	
Smelting of Metals	4	70	28	_	.12	2
Brass Works	I	6	96	_	E	1
Plumbing and Soldering	I	27	20 26	1 2	- 2	2
Printing	31	30 9	10		2	3
Cinning and Enamelling of Iron	I	IO	25	10	-	-
Hollow-ware White Lead Works	2	79	71	1 2 3	3	
Red and Yellow Lead Works		12	7	1000	tes es	-
Litho-Transfer Works	5	117	103	101-1	12	9
lass Outting and Polishing	I	3	4	-	· I	1 -
Inamelling of Iron Plates	ī	7 25	6 21	6-12	ī	-
Paint and Colour Works	5	25	35	-	-	I
Coach Making	23	70 15	70	I	3	3
Paint used in other Industries	5	47	49	-	I	2
Other Industries	7	78	56		5	2
Total in Factories and Workshops	43	646	578	1	32	26
House Painting and Plumbing	25	239	174	8	44	39
an silge li te da e vice sa	0	ther l	Forms	of Poi	sonin	g.
Sarometer and Thermometer Making	_	2				
Furriers' Processes	170 41	5	6	-	***	
Other Industries	157.1	3	I			
Total	-	10	7			-
Phosphorus Poisoning-	2018	1200	No cell	at land	1996.2	I
Lucifer Match Works			<u> </u>	Z	-	-
Total		1	1	-		1
rsenic Poisoning—				Contraction of		
Paints, Colours, and Extraction of Arsenic	1000	16	- 4	1000	I	-
Other Industries	199 <u>1</u>	7	5	<u>a-</u> 8		2
Total	-	23	9		1	2
Total, "Other Forms of Poisoning"		94	17		1	3
player in the survey of a			Anti	ifax.		
Vaclas Anna Carl Anna Anna Anna Anna Anna Anna Anna Ann	-	18	23		3	3
Nool	-	11	17	- 10	I	4
Skins (Tanners, Fellmongers, &c.)	2	13	12		I	2
Other Industries		5	б	- 1	2	2
Total, Anthraz	2	47	58	-	7	11

throughout the country

* Of the 5 persons affected in the China and Earthenware Industry, 2 were

FATAL INDUSTRIAL ACCIDENTS REPORTED IN DECEMBER.

(Based on information supplied by the Home Office and the Board of Trade.) EXCLUSIVE of seamen, the number of workpeople reported as killed in the course of their employment during December, 1908, was 246, an increase of 18 as compared with the previous month, but a decrease of 31 as compared with the previous month, but a decrease of 31 as compared with a year ago. The mean number for December in the years 1903-1907 was 249, the maximum year being 1907 with 277 deaths, and the minimum year 1903 with 223 deaths. The total number of fatal accidents at mines and

quarries in December, 1908, was 115, as compared with 103 in November, 1908, and 112 a year ago. The total number of fatal accidents reported under the Factory and Workshop Act during December, 1908, was 90, as compared with 82 in the previous month, and 112 a year ago. The corresponding figures for workpeople employed in the railway service were 39, 41, and 47 respectively. The number of fatal accidents to seamen reported

during December, 1908, was 76, as compared with 156 in November, 1908, and 115 in December, 1907.

During the twelve months ended December, 1908, the total number of workpeople (exclusive of seamen) reported as killed in the course of their employment was 2,892, as compared with 3,035 in the preceding twelve months. The total number of seamen reported as killed during the same period was 1,283 in 1908, and 1.363 in 1007

Trade.	Numb	er of Work killed durin	Increase (+) or Decrease (-) in Dec., 1908, as compared with a		
A CONTRACTOR OF THE OWNER	Dec., 1908.	Nov., 1908.	Dec., 1907.	Month ago.	Year ago.
Railway Service— Brakesmen and Goods Guards	2	3	S	- I	- I
Engine Drivers		Î	2	- I	- 2
Firemen	2 I	4 I	2	- 2	+"1
Firemen Guards (Passenger) Permanent Way Men (not	3	IO	16	- 7	- 13:
including Labourers) Porters	5	4	4	+ 1	+ I
Shunters	4	3	2	+ 1	+ 2
Miscellaneous Contractors' Servants	19 3	13	18	+ 6 + 1	+ I + 3
Total, Railway Service	39	41	47	- 2	- 8
Minss		87 70 0	-	1	Marca -
Underground Surface	86 19	83 14	97 12	+ 3 + 5	- II + 7
Total, Mines	105	97	109	+ 8	- 4
Quarries over 20 feet deep	10	6	3	+ 4	+ 7
Factories and Workshops-	Carl Carl				desetter i i
Textile- Cotton	2	3	5	- I	- 3.
Woel and Worsted	4	2	3	+ 2	+ I
Other Textiles	2	I		+ 1	+ 2
Extraction of Metals Founding and Conversion	2 9	3 10	10 8	- I - I	- 8. + I
of Metals Marine and Locomotive	2	4	2	- 2	
Engineering Ship and Boat Building	IO	10	12		- 2
Wood	3	2	3	+ 1	
Chemicals Laundries	4	4	I 		+ 3.
OtherNon-Textile Industries	33	24	35	+ 9	- 2
Total, Factories	71	63*	79	+ 8	- 8
Accidents reported under					A CONTRACT
Factory Act, Ss. 103-5- Docks, Wharves and Quays	12	7	16	+ 5 - 1	- 4
Warehouses Buildings to which Act applies	··· 7	II	6 11	- I - 4	- 6
Total under Factory Act,	19	19	33		- 14
8s- 103-5			19 A		
Accidents reported under Notice of Accidents Act, 1894	2	2	6		- 4
Total, exclusive of Seamen	246	228*	277	+ 18	- 31
Seamen-					1. 1. 1. A
On Trading Vessels -	化和普拉	尼大河 北望			and they
Sailing Steam	11 56	79 70	44 53	- 68 - 14	- 33 + 3
On Fishing Vessels-		The second		Contraction Contraction	
Sailing Steam	3 6	I 6	3 15	+ 2	- "9
Total, Seamen	76	156	115	- 80	- 39
		384*	392	- 62	- 70

January, 1909.

Number and Magnitude. - Eleven disputes commenced in December, 1908, as compared with 28 in November, 1908, and 17 in December, 1907. By the 11 disputes, 3,051 persons were directly and 4,618 indirectly involved; and these figures, when added to the number of workpeople involved in old disputes which began before December, and were still in progress at the beginning of the month, give a total of 17,576 persons involved in trade disputes in December, 1908, compared with 140,644 in November, 1908, and 10,834 in December, 1907.

New Disputes in December, 1908.—In the following Table the new disputes in December are summarised by trades :-

	No. of	No. of Workpeople involved					
Trades,	Disputes.	Directly.	Indirectly.	ly. Total.			
Coal Mining Textile Other Trades	 5 5 1	2,090 951 10	4,595 23	6,685 974 10			
Total, December, 1908 .	 II	3,051	4,618	7,669			
	 	15,390	1,396	16,786			
	 17	3,824	399	4,823			

Causes .---- Of the 11 new disputes, 2 arose on demands for increased wages, I on an objection to a reduction in wages, and I on a question as to readjustment of wages, 4 on questions of the employment of particular classes or persons, 2 on details of working arrangements, and 1 in sympathy with other workpeople.

Results .- Definite results were reported in the case of 4 new disputes, directly involving 196 persons, and 3 old disputes, directly involving 306 persons. Of these 7 new and old disputes, 2, directly involving 139 persons, were decided in favour of the workpeople; 4, directly involving 133 persons, were decided in favour of the employers; and 1, directly

Occupations.‡	Locality.	Work	ber of people olved. Date when Dispu		Dura- tion in Work-	Alleged Cause or Object.	Result.1		
on received suce the last		Di- rectly.	Indi- rectly.‡	began in 1908.	ing Days.		al second resources the		
Coal Mining- Drivers, Rope Lads, Hewers, Shifters, &c,	Newcastle- on-Tyne (near)	119	1,119	15 Dec.	2	For advance in wages	Dispute to be referred to repre- sentatives of owners and of men.		
Pony Drivers, Miners, Daymen, Sur- facemen, Sc.	Leeds (near) 23		776	14 Oct.	40	Against proposed 5 per cent. reduc- tion in wages	Scale in force at another colliery belonging to same owners to be paid.		
Steel Manufacture- Steel Workers (Bessemer Mill) and Other Workpeople	Leeds	95	530	21 Nov.	25	Against proposed reduction in wages of 10 per cent.	Work resumed pending arbitra- tion.		
Cotton Weaving - Weavers	Preston	750		18 Dec.	2	Because of discharge of a weaver for alleged disorderly conduct	Weavers fined; discharged man reinstated, investigation to be made into charges against him.		
Transport – Carters, Dock Labourers, Canal Workers and Maltsters	Dublin	2,000		16 Nov.	30	For advance in wages, improvement in working conditions, and recogni- tion of Trade Union officials	Work resumed pending arbitra tion.		

* Disputes involving less than 10 workpeople, and those which lasted less than one day, have, as usual, been omitted from the statistics, except when the aggregate duration exceeded 100 days. † In making up the totals for the several months of the year, the figures previously published are amended in accordance with the most recent information. ‡ The occupations printed in italies are those of workpeople "indirectly involved," *i.e.* thrown out of work at the establishments where the disputes occurred but not themselves on strike or locked out. The statements of cause and result do not apply to these persons. § The figures for 1908 are preliminary only, and are subject to revision.

CONCILIATION COUNCILS IN NEW ZEALAND. The Industrial Conciliation and Arbitration Amendment Act, 1908, provides that in future no industrial dispute shall be referred to the district conciliation boards, which are to cease to exist on the expiration of the term of office of their present members. No industrial dispute is to be referred to the Court of Arbitration until it has been first referred to a Council of Conciliation. The Governor is empowered to appoint paid Conciliation Commissioners (not exceeding four in number), who shall exercise

30

TRADE DISPUTES IN DECEMBER.*

involving 230 workpeople, was compromised. In the case of 5 disputes terminated during the month, work was resumed pending further negotiations.

Aggregate Duration. — The aggregate duration in December of disputes that started or were settled in that month was 101,700 working days. In addition, 63,300 working days were lost in December owing to disputes which began before that month and were still in progress at the end of the month. Thus the total duration in December of all disputes, new and old, was 165,000 working days, compared with 745,600 in the previous month and 160,800 in December, 1907.

Summary for the years 1907 and 1908[†].-The following table summarises by trades the number of disputes, the number of workpeople involved, and the aggregate duration in working days, for the years 1907 and 1908 respectively. Other particulars of the disputes of 1908 are given on p. 4.

and and Bring the		1907.		and a	1908.§				
Groups of Trades.	No. of Dis- putes.	Number of Work- people involved.	Aggregate Duration in Working Days.	No. of Dis- putes.	Number of Work- people involved.	Aggregate Duration in Working Days.			
Building Mining and Quarrying Metal, Engineering and Shipbuilding Textile	22 112 134 153	1,230 52,567 19,576 47,429	23,128 569,061 467,633 642,460	19 137 59 66	2,795 82,281 59,234 132,589 4,587	71,000 1,276,000 3,849,000 5,378,000 69,000			
Clothing Transport Other Trades	64 29 87	11,643 8,708 6,345	277,949 85,471 95,449	32 21 48	4,603 4,956	49,000 91,000			
Total	601	147,498	2,162,151	382	291,046	10,783,000			

Principal Disputes .- Particulars of the principal disputes which began, or were settled, in December are given below. The details of the other disputes in progress in December are not separately stated in this Table, but they are included in the preceding statistics.

jurisdiction in such industrial district or districts as may be assigned to them by the Governor. The Conciliation Commissioner for the district in which a dispute arises, together with assessors nominated by the parties to the dispute, and approved by him, are to constitute a Council of Conciliation. The Act imposes penalties on employers who dismiss workers merely because they have been officially concerned in conciliation negotiations or proceedings, or merely because they are entitled to the benefit of an award.

CHANGES IN RATES OF WAGES AND HOURS OF LABOUR.*

Wages.

32

Changes taking effect in December .- The net result of all the changes taking effect in December, 1908, was a decrease of $\pounds 845$ per week, as compared with a decrease of £4,560 per week in November, 1908, and an increase of £11,455 per week in December, 1907. The number of workpeople affected was 23,852, all of whom sustained decreases. The total number affected in the preceding month was 138,119, and in December, 1907, 284.867.

One change, affecting 900 workpeople, was arranged

by a Conciliation Board; and four changes, affecting 22,592 workpeople, took effect under sliding scales. The remaining change, affecting 360 workpeople, was arranged directly between representatives of employers and workpeople without stoppage of work.

Hours.

No changes in hours of labour were reported as taking effect in December, 1908.

Summary of Changes in 1908.

See article on pp. 3 and 4.

PRINCIPAL CHANGES IN RATES OF WAGES IN DECEMBER.

Trade.	Itakes effect in 1908. Itakes effect effect in 1908. Itakes effect effect in 1908. n South Staffs 1st making- up day in Dec. Blastfurnacemen A Steel acture Midlands (including parts of S. Lancs. and S. Yorks.) y Dec. Puddlers S. Wales and Monmouthshire y Dec. Iron Puddlers, Iron and S men, Enginemen, &c. Sheffield 1g Dec. Iron Moulders Birkenhead 3 Dec. Fitters, Turners, Smiths, men, Brass Moulders & F	Occupation.	on, Approximate Number of Workpeople affected by		Particulars of Change, (Decreases in statics.)	
Trade. Locality. from which change takes effect in 1908. Occupation Occupation Pig Iron Manufacture South Staffs. Ist making- up day in Dec. Blastfurnacemen making- up day in Dec. Blastfurnacemen Millmen Iron and Steel Manufacture Midlands (including parts of S. Lancs. and S. Yorks.) S. Wales and Monmouthshire 7 Dec. Puddlers Engineering Sheffield 19 Dec. Iron Puddlers, Iron men, Enginemen, 3 Dec. Fitters, Turners, S	and any vision breaking	In- crease.	De- crease,			
Pig Iron Manufacture	South Staffs	making- up day	Blastfurnacemen		1,000	Decrease, under sliding scale, of 23 per cent.
Iron and Steel	parts of S. Lancs.				20,0 CO {	Decrease, under sliding scale, of 3d. per ton (8s. 9d. to 8s. 6d.). Decrease, under sliding scale, of 2½ per cent.
Manuacture	Figure 1, Sector 2000 and Sector 2018 (2019) Sector 2019	7 Dec.	Iron Puddlers, Iron and Steel Mill- men, Enginemen, &c.		1,528	Decrease, under sliding scale, of 2 ¹ / ₂ per cent.
Engineering {	Sheffield	19 Dec.	Iron Moulders		900	Decrease of 5 per cent. off piece rates and of 2s. per week off time rates (42s. to 40s.)
	Birkenhead	3 Dec.	Fitters, Turners, Smiths, Machine- men, Brass Moulders & Finishers, Patternmakers, &c. (on new work)	Ψ.	360	Decrease of 22 per cent. off piece rates and of 1s. per week off time rates.

Note.-Since the publication of the last GAZETTE the following important changes have been arranged to take effect in January. Full particulars will appear in the February GAZETTE :--

Coal Mining :--Wages of miners in Northumberland have been reduced by 3¹/₂ per cent. *Pig Iron Manufacture* :-- Under the sliding scale arrangements the wages of blastfurnacemen have been reduced in Cleveland and Durham by ³/₄ per cent., and in S. Wales and Monmouthshire by 5¹/₄ per cent., and have been increased in West Cumberland by ¹/₄ per cent. *Iron and Steel Manufacture* :-- In S. Wales and Monmouthshire the wages of iron and steel workers have been reduced by 5¹/₄ per cent.

* Based on information obtained from all available sources, verified and corrected by direct application to the Employers, Trade Unions, and other parties concerned. In making up the totals for the several months of the year, the figures previously published are amended in accordance with the most recent information. The following kinds of changes are not included in the statistics :-(1) Changes in wages affecting agricultural labourers, seamen, and railway servants (2) Interments accruing under scales of pay, as in the case of policemen, some municipal employees, &c. (3) Changes in pay of individuals, the grant of extra pay as compensation for extra work, &c.

PROFIT-SHARING IN 1906-7.

In continuation of the Report on Profit-Sharing published by the Department in 1894 (C. 7458 of 1894), and of the statements on this subject contained in previous numbers of the BOARD OF TRADE LABOUR GAZETTE,* the following details bring the information previously supplied up to the end of June, 1907.

From the information available there were at that date 51 firms in the United Kingdom which were practising profit-sharing. It was ascertained that 5 of the firms previously included in the statistics had abandoned profit-sharing, and particulars were obtained with regard to one firm which had adopted profit-sharing since the last report :--

Contraction (1)	Pront-Sharl	ng schemes Aban	aonea.	
Profit- baring.	Name.	Business.	No. of em- ployees.	Cause of cessation of Profit-sharing
82-1906	Birmingham Coffee	Temperancecatering	279	Diminution

.....

3661-1881	Birmingham Coffee	Temperance catering	279	Diminution of
	House Co., Ltd.	and hotel		profits.
1886-1937	J. W. Arrowsmith	Printer and Publisher	68	Increase of
Merries States				wages granted
1800-1907	A. B	Fruit	10-18	Wantofsuccess
	Dobson and Barlow,		2.800	Apathy of em-
	Ltd.		-1000	ployees.
1000-1007	S. Gallery & Sons	Slipper	116	Reconstruction
(11) (T)		manufacturers		of company.

The firm which had adopted profit-sharing since the last report was the Levant Mining Co., Cornwall, with about 500 employees. The scheme took the form of payment of a cash bonus.[†] The total number of persons employed by the 51

* See July, 1895, p. 207; July, 1896, p. 208; September, 1896, p. 275; July, 1897, p. 195; August, 1898, p. 228; August, 1899, p. 227; August, 1900, p. 227; August, 1901, p. 231; March, 1902, p. 70; July, 1902, p. 183; October, 1903, p. 272; October, 1904, p. 293; September, 1905, p. 253; and April, 1907, p. 101. This scheme was abandoned in September, 1907, owing to dissatisfaction of employers with results.

firms known to be practising profit-sharing at June 30th, 1907, was minimum 43,729, maximum 45,898. The number varies between these limits according to season, &c. The corresponding number of firms, in 1906, according to information received since the last

report, was 55 with 46,450-48,524 employees. With regard to the addition made to the wages of the participating employees by the bonus allotted in 1906, information was received respecting 45* cases covering 39,296 employees. The results are summarised in the following Table :---

Ratio of Bonus to Wages in 1906.

Ratio of Bonus allotted 1906 to Wages.	in	No. of cases in which the Bonus in Col. 1. was paid.	No. of Em- ployees (mean between minimum and maximum) in 1906.	No. of participants in 1906.
Nil		7	1,974	1.00.00
I and under 2 per cent.		4	968	862
2 ,, 3 ,,		5	19,876	2,982
3 " 4 "	••••	3	60 6	452
4 " 6 "	••••	12	4,853	3,259
- II	•••	2	715	674
	•••	2	5,999	5,423
10 ,, 12 ,, 12 ,, 16 ,,	•••	2	170	170
6 00	•••	5	1,574	1,205
	•••	2	2,449	1,670
Over 50 per cent	••••	I	112	5

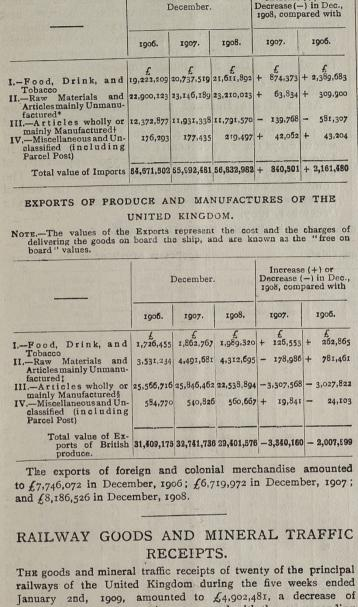
The figures show a mean bonus of 6.6 per cent. on wages paid in 1906 in the above cases (compared with 5.5 per cent. in 1905 in the 52 cases for which information was available). Excluding 7 cases in which no bonus was earned, the bonus allotted in 1906 in the remaining 38 cases was at the mean rate of 8 o per cent. (compared with 7.2 per cent. for 42 cases in 1905).

* In a case in which the bonus is stated se parately for distinct branches of a business, the ratios are also stated separat ely. The 45 cases include 2 in which profit-sharing ceased to be in force after t he date in 1506 for distribution of bonus

January, 1909.

FOREIGN TRADE OF THE UNITED KINGDOM. Summary for December.

IMPORTS OF FOREIGN AND COLONIAL MERCHANDISE. Norg.-The values of the Imports represent the cost, insurance, and freight, or, when goods are consigned for sale, the latest sale value of such goods.



THE goods and mineral traffic receipts of twenty of the principal railways of the United Kingdom during the five weeks ended January 2nd, 1909, amounted to £4,902,481, a decrease of £120,412 (or 2.4 per cent.) as compared with the corresponding period of 1907.

During the fifty-three weeks ended January 2nd, 1909, the receipts amounted to £55,370,547, a decrease of £2,543,207 (or 4'4 per cent.) as compared with 1907.

		s ended 2nd, 1909.	53 weeks ended January 2nd, 1908.			
	Amount.	Increase(+) or Decrease (-) as com- pared with 1907.	Amount.	Increase(+) or Decrease (-) as com- pared with 1907.		
English Lines :—	1	£	f	f		
L. & N. W., Midland, Gt. Central, N. London, and	1,784,942	- 77,888	£ ≈0,443, 56 2	- 1,265,891		
N. Staffs. Gt. Northern, Gt. Eastern,	545,436	- 6,399	6,078,348	- 202,810		
and London & Tilbury Lancs. and Yorks., and	926,849	- 57.967	10,177,137	- 627,389		
N. Eastern L. & S.W., and Gt. Western L. B. & S. C., and S. E. & C.	722,500 178,351	+ 23,090 + 2,184	8,433,500 1,968,156	- 39,910 - 49,127		
Scottish Lines : N. British, Caledonian, and Glasgow & S. Western	601,319	- 13,567	6,694,489	- 365,323		
Irish Lines : Gt. Southern and Western, Midland, G.W. and Gt. Northern	143,084	+ 10,135	1,575,355	+ 7,243		
Total	4,902,481	- 120,412	55,370,547	-2,543,207		

Yarns and textile fabrics, manufactures of metal and leather, chemicals, &c. f Coal, wool, oil, seeds, &c., hides and skins. Yarns, textile fabrics and apparel, metal manufactures, chemicals, &c.

January, 1909.

THE BOARD OF TRADE LABOUR GAZETTE.

crease ease(- , comp	-)	in Dec., ed with
07.		1906.
£ 74,373	+	£ 2,389,683
63,834	+	309,900
39,768	22/22/22	581,307
42,052	+	43,204
	1	

Increase (+) or Decrease (-) in Dec. 1908, compared with

State State	1.1.2.5	C.B.C. Ward Logan
907.		1905.
£ 126,553	+	£ 262,865
178,986	+	781,461
307,568	-	3,027,822
19,841	-	24,103
340,160	-	2,007,599
COURSER OF		and the second second second

PAUPERISM IN DECEMBER.

(Data supplied by the Local Government Boards in England, Scotland, and Ireland.

THE number of paupers relieved on one day in December, 1908, in the 35 selected urban districts named below corresponded to a rate of 237 per 10,000 of the estimated population.

Compared with November, 1908, the total number of paupers increased by 6,464 (1.5 per cent.) and the rate per 10,000 by 3. The number of indoor paupers increased by 4,399 (2.4 per cent.), and the number of outdoor paupers by 2,065 (0.9 per cent.). Increases occurred in 29 districts, the most marked being in the Stockton and Tees district (24 per 10,000). There were decreases in 4 districts, the greatest occurring in the Bolton district (20 per 10,000). In the Newcastle and Nottingham districts no changes occurred.

Compared with December, 1907, the rate per 10,000 increased by 14. The number of indoor paupers increased by 9,675 (5.4 per cent.), and the number of nucleor paupers increased paupers by 19,042 (8.8 per cent.). Decreases occurred in 5 districts, the most marked being in the Galway district (10 per 10,000). In 29 districts there were increases, the greatest being in the Stockton and Tees district (232 per 10,000). In the Barnsley district there was no change.

and a second to the	Pausecond	week o	one day f Dec.,	in 1908.	Lucrease	3(-) in
Selected Urban Districts.	In- door.	Out- door.	TOTAL.	Rate per 10,000 of Esti- mated	rate per of Popula comp wite	ation as
				Popula- tion.	month ago.	year ago,
ENGLAND & WALES.*				1.5 5 V.24 (SE)		
Metropolis. West District	12,510	3,421	15,931	187	+ 4	- 5
West District	17,294	11,384	28,678	264	- 6	+ 8
Central District	7,016	2,538	9,554	515	+ 6	- 5
East District	16,721	9,056	25.777	357	- I + 8	+ 26
South District	27,965	22,638	50,603	265	+ 8	
Total, Metropolis	81,506	49,037	130,543	275	+ 3	+ 8
West Ham	4,755	14,031	18,786	257	+ 8	+ 20
Other Districts.				195		a del
Newcastle District	2,885	5,959	8,844	520	+ 24	+ 4
Stockton & Tees District	1,619	9,950 6,605	11,569	145	- 20	+ 13
Bolton, Oldham, &c	4,703 2,467	6,001	8,468	208	+ 1	+ 2
Wigan District	11,916	10,663	22,579	233	+ 2	+ 31
Manchester District	13,859	11,922	25,781	843	+ 5	4 18
Liverpool District Bradford District	2,238	2,822	5,060	136	+ x	+ 11
Halifax & Huddersfield	1,394	4,239	5,633	154	+ 4	+ 9
Leeds District	3,264	5.225	8,489	171	+ 9	+ 4
Barnsley District	845	2,886	3,731	147	+ I	
Sheffield District	3.733	3,725	7,459	164	+ 5	+ 9
Hull District	1,863	5,982	7,845	\$75	+ 14	+ 24
North Staffordshire	2,603	8,244	10,847	281	+ 10	+ 23 - I
Nottingham District	2,366	6,034	8,400	193	+ 10	- x + 9
Leicester District	1,764	5,029 12,095	6,793 15,274	283	+ 3	+ 4
Wolverhampton District	4,179 5,825	4,508	10,333	243	+ 6	+ 17
Birmingham District	3,166	6,233	9,399	235	+ 3	- 6
Bristol District Cardiff & Swansea	2,542	7,692	10,234	262	+ 3	+ 2
Total, "Other Districts"	73,231	125,815	199,046		+ 3	+ 17
SCOTLAND.*			-		antéon	-
Glasgow District	6,472	18,827	25,299	Carlor of Construction of the	+ 8	+ 17
Paisley & Greenock District	986	2.789	3.775		+ 9	+ 15
Edinburgh & Leith District	1,957	5,661	7,618	CONTRACTOR STOR	+ 2	+ 5
Dundee & Dunfermline	1,002	2,759	3.761		+ 7	+ 4 + 10
Aberdeen Coatbridge & Airdrie	456	3,389 1,676	4,178	1	+ 9 + 1	+ 10
Total for the above Scottish Districts	11,662	35,101	46,763	221	+ 6	+ 12
IRELAND.		12	A REPORT	C Santan		han she
Dublin District	7,465	5,689	13,155	328	+ 5	+ 9
Belfast District	4,450	981	CALL STATISTICS AND ADDRESS	100	1 + 6	-4- 25
Cork, Waterford & Limerick	4,658	5,127		STREET.	1 + 10	4 8
District) Galway District	362	343	Distant a series		- 3	- 20
Total for the above Irish Districts		12,140	-		+ 7	+ 10
Total for above 35 Dis- tricts in Dec., 1908	188.090	236,124	424,21	237	+ 3	+ 16

* Exclusive of Vagrants; of Patients in the Fever and Small Pox Hospitals of the Metropolitan Asylums Boards; and of Lunatics in Asylums, Registered Hospitals, and Licensed Houses. † Excluding Casuals, but including persons maintained in Institutious for the Blind, Deaf and Dumb, &c., who are classified as not able-bodied.

LABOUR BUREAUX IN DECEMBER.*

NOTE.—Labour bureaux whose registers are identical with those of Distress Committees are excluded from this Table. For statistics of the work of Distress Committees in December, see page 8.

RETURNS were received relating to the work of 45 | Labour Bureaux during December; of these Bureaux 28 were in London (including West Ham), and 17 in the Provinces. Of the 28 London Bureaux 25 are affiliated to the Central Employment Exchange, and are under the control of the Central (Unemployed) Body for London.

The total number of applications for work during the month was 24,868, of which 15,861 were in London, and 9,007 in the Provinces. The number of situations filled through the Bureaux was 6,210, or 39'1 per cent. of the applications received, and 89.7 per cent. of the situations offered. The number of permanent situations filled was 2,344 (or 37'7 per cent.), and temporary 3,866 (or 62'3 per cent.). The majority of situations found were in unskilled occupations. persons for whom situations were found through the London Exchanges affiliated to the Central Exchange were divided by trades, as follows : building trades (artisans and labourers), 307; wood-working trades, 39; metal and engineering trades, 153; other skilled trades,

97; "transport and general," 628; other trades, 166; boys, 374; women and girls, 616. The figures for the non-affiliated Bureaux are as follows: building trades, 129; metal and engineering trades, 60; carters and stablemen, clerks, warehousemen, porters and messengers, 195; general labourers, 141; bill distributors, &c., 851; employees of local authorities, 495; charwomen and domestic servants, 180; other occupations, 215. In addition, the Salvation Army authorities found work for 176 men, and the General Post Office for 1,388 men.

At 42 of the Bureaux mentioned below figures for 1907 are available. The number of applicants registered at these Bureaux was 24,740 in December, 1908, of whom 6,172 (or 25 per cent.) obtained situations. In December, 1907, there were 12,559 applicants, of whom 3,419 (or 27 per cent.) obtained situations. The number of workpeople on the registers at the end of December 1908, was 33,695, as compared with 13,963 in December, 1907.

TABLE SHOWING WORK DONE BY EACH BUREAU DURING DECEMBER, 1908.

	N. Maria	THE STAR	Situations Filled.									cants R	emainin	g on th	ne Regi	egisters.			
Name of Bureau or Exchange	New Appli- cants.	Situa- tions offered.	Build- ing Trades.	Metal and En- gineer- ing Trades.	Trans- port and General	Other Occu- pations. Men & Boys.	Women and Girls.	All Perma- nent.	Situation Tem- porary	Total	ing	Metal and En- gineer- ing Trades	and	Other Occu- pations. Men & Boys.	Women and Girls.	Total			
London Employment Ex-		and and a second		1			the state						in the second	A TO SE		and the second			
changes (under Central Body Battersea (252, Park Rd., S.W. Bermondsey (3, Fort Buildings Southwark Park Rd.)	320	72 56	7 17	_I	53	18 6	28 16	52 33	6 10	58 43	13 18	8 10	39 54	36 40	24 19	12 14			
Bethnal Green (11, Green St., E.) amberwell(131 PeckhamRd S.E)	934 744	83 119	77		2 23	16 36	41 35	44 98	22 6	66 104	13 50 †	28 31	90 133	151 128	71 43 +	35			
helsea (91, Church St., S.W.)† ity of London (78, Temple Chambers, Temple Aven, E.C.)		46 105	2	1 5.	9 13	16 19	15 36	41 74	2	43 74	+ 	+ e 	+	+	+-	+			
eptford (13 Deptford Bridge) insbury and Holborn (48. Myddleton St.)	661 591	104 239	14 3	* 5	15 95	51 48	15 42	81 70	16 123	97 193	25 50	48 65	44 208	50 214	20 193	18			
ulham Effie Rd., Walham Green) reenwich (10. Nelson St.) ackney & Stoke Newington (24, Amhurst Rd.)	468 459	133 60 93	12 7 2	4 1 3	25 12 13	62 24 33	29 16 30	104 60 55	28 26	132 60 81	119 7 26	26 21 24	87 16 95	110 29 82	24 9 24	36			
ammersmith (20, Queen St., W.) lington (93, St. Paul's Rd., N.) ensington (55, Clarendon Rd.) ambeth (120a, Lambeth Rd.) swisham (246, High St.)	375 335	66 120 95 63 82	15 3 13 4 10 70	7 1 1 2	13 69 43 10 10	17 13 16 27 12	3 16 11 18 19	26 32 53 53 43	29 69 31 7 10	55 101 84 60 53	80 93 17 31 21	17 29 7 24 5	55 213 30 83 27 80	55 57 28 80 30	17 4 19 16 9	22 59 10 23			
addington (303, Harrow Rd., W.) oplar (127, East India Dock Rd.) t. Marylebone (25, Paddington St., W.)		326 74 88	12 7	 19 1	97 2 19	48 9 25	42 16 29	77 58 67	180 14	257 58 81	79 51 6	16 47 3	80 85 58	100 89 21	61 22 12	33 29 10			
Pancras (19, Crowndale Rd.) hore-itch (1347, Kingsland Rd.) uthwark (23 New Kent Rd.) epney (463, Commercial Rd., E.) ardsworth (213, Garrett Lane) 'oolwich (20, Albion Rd.)	542 350 695 379 540 553	237 108 94 77 141 206	68 4 3 15	I I 10 2 4 79	63 19 15 12 37 4	43 15 29 26 27 40	29 35 28 13 21	55 70 70 23 94	149 4 15 33 10	204 74 85 56 104	53 22 20 23 46 16	24 16 13 9 18	98 68 85 105 41	63 60 48 53 69	15 32 18 42 20	25 19 18 23 19			
	11,514	2,887	307	153	628	676	33 616	154 1,587	3 793	157 2,380	879	36 525	34 1,828	39	728	5,59			
Other London Bureaux. lvation Army (20-22, White-	4,021	1,088	22	100	5	1,061		176	912	7,088	81		074	-	NAME AND A	9508			
chapel Rd., E.) est H&m (29, Broadway, Strat- ord, E.)	157	30	3	2	I	5	2	I	12	13	26	42 23	214 40	213 62	22	55			
estminster (Caxton Hall, S.W.)	169	128	16		49	37	7	19	90	109	41	40	318	426	435	1,26			
Total, "Other London "	4,347	1,246	41	2	55	1,103	9	196	1,014	1,210	148	105	572	701	457	1,98			
Provincial Bureaux. rmingham (144, Gt. Charles St.) oventry (3, Market Hall Arcade) oydon (Town Hall) dley (Stone St.) swich (135, Fore St.) verpool (Municipal Buildings,	771 156 353 23 9 122	61 59 92 35 3 59	22 3 15 	5 31 4 2	3 20 35 1	17 16 44 52	I *** I ***	13 53 59 3	35 25 32 3	48 53 84 35 3	437 60 1,177 22	1,823 688 19 57 3	1,237 88 513 214 5	766 196 138 46 1	1 52	4,264 1,032 1,899 339			
Dale St.) anchester (King St., West	2,155	629	41	3	20	3951	85	83	45 461	54 544	407	 804	6,053	5 953	174 524	18			
Deansgate) wcastle-on-Tyne (22, Royal arcade)	1,457	246		3	18	197§	81	11	225	236	143	218	1,514	83	54	2,01			
rwich (Free Library Buildings ading (Abbatoirs Road) (ford (Town Hall) arrington (Bank House, San- ey St.)	6 228 285 85	14 51 36 38	 7 3 	 	 40 1 4	II I J J	 31 9	1 48 22 8	10 14 9	11 48 36 17	44 62 45 12	15 6 20 62	107 74 59 85	84 24 43 77	 2 202 125	250 160 360			
rdeen (r, Adelphi) ndee DudhopePk orTownHall inburgh 27, 1effrey St.) isgow (15-17, Duke St.) van Town Hall)	533 9 659 1,962 194	230 3 720 511	20 36 5	I 3 	209 33 170 	 676 241¶	 5 73	 14 237	230 3 700 261	230 3 720 498	228 722 169 50	205 385 266 683	882 2 556 804 472	90 2 744 369 28	13 5 50 201	1,41 2,45 1,80			
Total, Provincial Bureaux	9,007	2,787	125	53	564	1,654	224	56t		2,620	3.580	-	12,669	3,648	 I,403	1,233			
Grand Total	24,868	6,920	478	208	1,247	3,433	849	2,344	3,866	6,210	4,607		15,069	8,981		34,130			

THE BOARD OF TRADE LABOUR GAZETTE. January, 1909.

WOMEN'S EMPLOYMENT BUREAUX IN DECEMBER.

DURING December 632 fresh applications (including 378 applications from domestic servants, &c.) for work were registered by 8 Bureaux furnishing returns, and 446 situations were offered by employers; work was found for 137 persons, of whom 87 were domestic servants (including lady nurses, working housekeepers, and mothers' helps). Of the 137 situations found for applicants, 93 were of a more or less permanent character, while 44 were temporary only. The demand for cooks, parlourmaids, and children's

nurses was in excess of the supply; the supply of house-keepers, housemaids, ladies' maids and companions, was greatly in excess of the demand.

The work done by the Bureaux during December is shown in the following Table :---

	Applications by Work- people during		Situations offered by		Number of engaged by		
Littleren & Bicher				Employers during Perma nently			
	Dec., 1908.	Dec., 1907.	Dec., 1908.	Dec., 1907.	Dec., 1908.	Dec., 1907.	
the elonation broke	Summary by Bureaux.						
Central Bureau 9, Southampton Street, High Holborn. Y.W.C.A. :	101	93	63	51	22	18	
26, George Street { (1) Hanover Sq., W. { (2) Dublin :	305 98	260 82	280 24	304 26	39 10	57 9	
30, Molesworth Street Other Bureaux (Liverpool, Watford, Edinburgb, and	41	48	32	26	4	9	
Glasgow)	87	76	47	59	18	16	
Total of 8 Bureaux Birmingham Leeds	632 7 22}	559 *	446 9 21}	466 *	93 8}	109 *	
a construction of the optimized		Su	ry by	Decupa	tions.		
Superintendents, Forewomen, etc. Shop Assistants Dressmakers, Milliners, etc. Secretaries, Clerks, Typists Apprentices and Learners Domestic Servants Miscellaneous	47 31 43 83 2 378 48	50 22 50 48 4 275 110	19 1 17 16 9 343 41	18 23 20 4 339 60	7 1 6 5 2 6 56	5 1 7 7 4 996	
Total of 8 Bureaux	632	559	446	466	93	109	

In addition to the above registered applications, the Returns show that 16 persons in London, 28 in Edinburgh, and 20 in Glasgow were referred to other Agencies; 141 persons in London, 38 in Leeds, and 40 in Dublin were given advice as to training, &c., but were not registered.

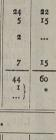
PUBLICATIONS RELATING TO LABOUR **RECEIVED DURING DECEMBER,**

UNITED KINGDOM.

(All the United Kingdom Official Reports may be obtained from Wyman & Sons, Limited, Fetter Lane, London, E.C., direct, or through any bookseller.) (All the United Kingdom Official Reports may be obtained from Wyman & Sons, Limited, Fetter Lane, London, E.C., direct, or through any bookseller.) Fair Wages Committee. Report of Committee appointed by the Treasury on 14th August, 1907, to consider the working of the Fair Wages Resolution of the House of Commons of 13th February, 1891, as embodied in Government contracts. Report with Appendices. [Cd. 4422: pp. 56; price 5½d.] Minutes of Evidence with Index. [Cd. 4423: pp. 326: price 2s. 7d.] Regulations made by the Local Government Board under the Unemployed Workmen Act, 1905. (1) Supplemental Regulations amending the Regulations (Organisation for Unemployed), 1905, so far as regards the conditions under which an application may be entertained by a Distress Committee. (2) Regulations rescinding the Supplemental Regulations and making further Regulations for the like purpose. [H.C. 300: pp. 4: price $\frac{1}{2}$ d.] Old Age Pensions Act, 1908. Financial Instructions for Pension Committees and Sub-Committees (revised January 1st, 1909).

Committees and Sub-Committees (revised January 1st, 1909). [Cd. 4449: pp. 4: price $\frac{1}{2}$ d.] Old Age Pensions Act, 1908. Copy of a circular issued to Local Pension Committees and Sub-Committees in England and Wales by the Local Government Board, dated 11th December, 1908. [Cd. 4428: pp. 4: price $\frac{1}{2}$ d.] Railway Servantss (Hour of Labour). Return of railway servants of certain classes who were on one or more occasions during the monthof July, 1908, on duty for more than twelve hours, at a time, or who, after being on duty more than twelve hours were allowed to resume work with less than nine hours rest. Board of Trade. [Cd. 4417: pp. 22: price $\frac{1}{2}$ d.] d. 4417 : pp. 22 : price 21d.]

Workpeople Employers Tem-porarily. Dec., Dec. 1908. 1907. 6



Technical Education of Soldiers. War Office Report on the step taken during 1907 to provide Technical Education to Soldiers to fit them for civil life. [Cd. 4059: pp. 12: price 12d.] Poor Law Relief. Return of paupers relieved in a year, and periods of Relief. England and Wales. Local Government Board.

periods of Relief. England and Wales. Local Government Board. [H.C. 250: pp. xviii. + 81: price 10d.] *Poor Law Relief (Ireland)*. Return of persons (excluding tramp night lodgers) who were in receipt of Poor Law Relief at any time during the year ending 31st March, 1908. Local Government Board for Ireland. [H.C. 306: pp. 145: price 1s. 3d.] *Local Taxation Returns (Scotland)*. The Annual Local Taxation Returns (Scotland) for the year 1906-1907. Contains the financial transactions of Distress Committees under the Unemployed Workmen Act, 1905, during the years 1905-6 and 1906-7. [H.C. 302: pp. 294: price 2s. 10d.]

302: pp. 294: price 23. rod.] Public Works, Ireland. Seventy-sixth Annual Report of the Commissioners of Public Works of Ireland with Appendices for the year ending 31st March, 1908. Loans for labourers' dwellings and housing of the working classes, &c. [Cd. 4228: pp. 127:

price IS.] Dublin Metropolitan Police. Return showing the amount of Annual Expenditure incurred for the Upkeep of the Dublin Metropolitan Police, &c. [H.C. 342: pp. 2: price $\frac{1}{2}$ d.]

BRITISH COLONIES.

Canada. The Labour Gazette, November, 1908. Proceedings under the Industrial Disputes Investigation Act during October; revision of Fair Wages schedule in civic contracts at Winnipeg, &c. New Zealand. Journal of the Department of Labour, November, 1908. Condition of trade and employment, industrial accidents, persons assisted to employment during September, &c. Awards, Recommendations and Decisions under the Industrial Conciliation and Arbitration Act during September and October, 1908. [Wellington: John Mackay, Government Printer: pp. 189.]

October, 1908. [Weilington: John Mackay, Government Printer: pp. 189.] New South Wales. The Industrial Arbitration Reports and Records. Vol. VII., Part I., 1908. Reports of 15 cases. [Sydney: W. A. Gullick, Government Printer; pp. viii. + 64 + xvi.] Western Australia. Seventh Annual Report of Proceedings under the Industrial Conciliation and Arbitration Act, and under the Trade Unions Act, 1902. Registrar of Friendly Societies of Western Australia. [Perth, W.A.: F. W. Simpson, Government Printer: DD. 25.] pp. 25.]

FOREIGN COUNTRIES.

Commonwealth of Massachusetts. (1) Eighth Annual Report on Strikes and Lock-outs in Massachusetts. (2) First Annual Report on Commonwealth of Massachusetts. (1) Eighth Annual Report on Strikes and Lock-outs in Massachusetts. (2) First Annual Report on Changes in Rates of Wages and Hours of Labour. Forming Parts VI. and VII. of the Annual Report of the Bureau of Statistics of Labour for 1907. [Boston, Wright & Potter Printing Co., State Printers, pp. 84 and 96]. Cotton Fabrics in Middle Europe: Germany, Austria - Hungary, Switzerland. Report to Department of Commerce and Labour. [Washington: Government Printing Office: pp. 171.] Pennsylvania. Annual Report of the Secretary of Internal Affairs. Part III. Industrial Statistics. Vol. XXXV.; 1907. [Harrisburg : Harrisburg Publishing Co., State Printers, pp. 278.] Wisconstn. Thirteenth Biennial Report of the Bureau of Labour and Industrial Statistics, 1907-8. Part II. Manufacturing Returns. Number of persons employed, wages paid, &c. [Madison : Democrat Printing Co. : State Printers : pp. 328.] General.

General

United States.

Reports to the 8th International Congress of Social Assurance, Rome, 1908. [Rome : Jean Bertero & Cie.] France.

Journal of the French Labour Department, November, 1908. Report on application of labour laws in 1907. [Paris: Berger Levrault et Cie: price 2d.] Germany.

The German Imperial Insurance Department and the International Congresses of Workpeople's Insurance, 1908. [Berlin: Behrend & Co.:

Congresses of Workpeople's Insurance, 1908. [Berlin: Behrend & Co.: pp. 34.] The Meaning of Industrial Incapacity in Relation to Insurance. [1908: Berlin: Behrend & Co.: pp. xxviii. + 211.] Report of the 49th Congress of the General Federation of Co-operative Societies of Germany, held at Frankfort-on-Main, August 24th-29th, 1908. Dr. H. Crüger, Anwalt des Verbandes. [Berlin: J. Guttentag, W., Lützowstrasse 107/108: pp. 424.) Statistical Yearbook of Dresden, 1907, with supplement of adminis-trative statistics 1905, 1906 and 1907. Workpeople's insurance, labour registries, trade unions, unemployed census of October 12th, 1907, prices, &c. Municipal Statistical Office. [Dresden: Zahn & Jaensch: pp. 214 + 63.] Quarterly Journal of Statistics of the German Empire, Part 4, 1908. Prices of cereals and meat in German and other towns, 1901-September, 1908; labour disputes in third quarter of 1908. Imperial Statistical Office. Berlin: Puttkammer & Mühlbrecht: price 2s.]

price 2s.] Workpeople's Sickness Insurance in Berlin in 1907. Municipal Statistical Office. [Berlin : P. Stankiewicz : pp. 32.] Report on Railways of Saxony, 1907. Wages, hours, &c., of employees and workpeople. Ministry of Finance of Saxony. [Dresden : pp. 171.] Statistical Journal of Saxony. Part I., 1908. Housing statistics of towns of Saxony (including rents) : inquiry of December 1st, 1905. [Dresden : Zahn & Jaensch : price 1s. 6d.]

Germany (continued)-

Journal of the German Labour Department, December 1908. Text of Prussian circular of November 12th, urging expedition of public works to relieve unemployment; hours of labour in Wurtemberg, October 1st, 1908 : workmen's insurance in 1907. [Berlin : Carl Heymann : price 1d.]

Austria-Hungary.

Austria-Hungary. Journal of the Austrian Labour Department, November 1908. With supplement giving text of Government Bill of November 3rd, 1908, on social insurance, and summary of old age pension regulations in Belgium, Germany, France, Great Britain and Italy. [Vienna: A. Hölder: price 2d. Supplement, pp. 338.] Statistical Journal of Hungary, September-October, 1908. Working conditions and institutions (sick funds, dining rooms, &c.) in the Hungarian tobacco factories. [Vienna: A. Hölder.] Report for 1907 of the Federation of German Co-operative Societies in Austria. Karl Wrabetz. [Vienna: Im Selbstverlage des Allgemeinen Verbandes: pp. xxiv. + 55.] Mining Inspection in Austria, Reports for 1906. Ministry of Public Works, 1908. [Vienna: Verlag des Manzschen k.u.k. Hof-Verlags-und Universitäts Buchhandlung, I., Kohlmarkt, 20; pp. 527).

und Universitäts Buchhandlung, I., Kohlmarkt, 20; pp. 527).

Italy.

Journal of the Italian Labour Department, November, 1908. Regulations under law of 1907, on weekly rest. [Rome: Fratelli

Treves : price 3d.] Proceedings of the Higher Council of Labour, June, 1908. Italian Labour Department. [Rome : Fratelli Treves : pp. 226 : price

15. 7d.] Health and Sanitary Conditions in the Italian Tobacco Industry. Ministry of Finance, 1908. [Rome: pp. 227.]

Belgium.

Journal of the Belgian Labour Department. November 30th (labour disputes in October), and December 15th (Employment in November). [Brussels: F. Vanbuggenhoudt; price 1d. each part.]

Yearbook of Labour Legislation of 1907. Contains texts of laws, decrees, &c., relating to labour, issued in 1907 (by countries). Belgian Labour Department. [Brussels: Albert Dewit, 53 rue

Beigian Labour Department. [Brussels: Albert Dewit, 53 rue Royale: pp. xx. + 947: price 4s. iod.] Almanac of Belgian Co-operative Societies for 1909. [Brussels: 17 rue James Watt: pp. 64: price 1¹/₂d.] Home Work in Belgium. Vol. IX. Inquiry as to wages in the men's garment industry. Belgian Labour Department. [Brussels: J. Lebègue & Cie, rue de la Madeleine, 46: pp. 52 + 411: price

3s. 7d.] General Bibliography of Home Work. Supplement to reports on "Home Work in Belgium." Belgian Labour Department, 1908. [Brussels: Albert Dewit, rue Royale 53: pp. 301: price 2s. 5d.]

Holland.

Journal of the Dutch Central Statistical Office, November, 1908. Employment and labour disputes in October. [The Hague :

Gebroeders Belinfante: price 2d.] Reports of Dutch Chambers of Labour, 1907. [The Hague: Gebroeders Belinfante : pp. 636.)

Denmark.

Statistical Yearbook of Denmark, 1908. Insurance, labour disputes, co-operation, trade unions, old age assistance, &c. Danish Statistical Office, 1908. [Copenhagen: Gyldendalske Boghandel-Nordisk Forlag: pp. xviii. + 207.)

Sweden.

Industrial Accidents in Sweden in 1906. Swedish Labour Depart-

Industrial Accidents in Sweden in 1906. Swedish Labour Depart-ment, 1908. [Stockholm: pp. xiii. + 257: price 1s. 8d.] Factory Inspection in Sweden in 1907. [Stockholm: K. L. Beckman: pp. 368.] Unemployment in Sweden in the Autumn of 1908, and Measures taken by the Municipalities. Swedish Labour Department. [Stockholm: K. L. Beckman: pp. 107: price 1s. 1d.] Journal of the Swedish Labour Department, Nos. 9-10, 1908. Reports on industrial accidents, factories, and labour of children and young persons in 1906. [Stockholm: P. A. Norstedt and Söner: price 2d.] Söner: price 2d.]

Bulgaria.

Monthly Journal of the Statistical Office of Bulgaria, No. 1, October, 1908. Prices of food and wages of labourers and masons in various towns.

Spain.

istu?S

Labour Legislation in Spain, July 1907 to June 1908. Spanish Labour Department. [Madrid: Calle Mayor 93: pp. 559: price 18. 5d.]

INDUSTRIAL UNIONS AND SOCIETIES

REGISTERED OR DISSOLVED DURING DECEMBER. (Based on information supplied to the Department by the Chief Registrar of Friendly Societies.)

(T) REGISTERED.

THE total number of Industrial Unions and Societies registered in December was as follows:-Under the Trade Union Acts, 5; under the Industrial and

Provident Societies Acts, 19; under the Friendly Societies Act, 55 (including 27 Branches); under the Building Societies Acts, 5; in all, 84.

Among the new Societies registered in December were the following :---

- Trade Unions.—England.—5, viz., Met. Tramway Officials' Assoc., 58, Lyndhurst Road, Peckham, S.E.; Nat. Fed. of Women Workers, Club Union Buildings, Clerkenwell Road, E.C.; Progress. Sheet Metal Workers' Soc., Canal Tavern, Leicester Row, Coventry; Manchester, Salford and Dist. Journeymen Hairdressers' Trade Soc., Crosby Hotel, Withy Grove, Manchester; Internat. Union of Journeymen Hair-dressers of London, 107, Charlotte Street, W. Scotland.—Nil. Iveland.—Nil. Ireland .- Nil.
- Industrial and Provident Societies. England and Wales. 18, viz., Retail Distributive Societies: (3) Clee Hill and Dist. Co-op. Soc., Ltd., Titterstone House, Bitterley, Ludlow; Grove Co-op. Soc., Ltd., Crown Wharf, Deptford, S.E.; Hastings and St. Leonard's Co-op. Soc., Ltd., 155, Queen's Road, Hastings. Agricultural Distributive Societies; (3) Marsh-land and Wingland Agric. Trading Assoc., Ltd., The Tele-phone Hall, Walpole, Halesworth; Timberland & Dist. Agric. Union Ltd. Timberland, Lincoln; Littleton & Badsev hand and Winglaud Agne. Halming Assoc., Edd., File Fee-phone Hall, Walpole, Halesworth; Timberland & Dist. Agric. Union, Ltd., Timberland, Lincoln; Littleton & Badsey Growers, Ltd., 2, Orchard Cottage, Aldington, near Evesham. Small Holdings Societies: (5) Blyth Small Holdings and Allot-ments Assoc., Ltd., 92, Waterloo Road, Blyth; Pickering Small Holdings and Allotments Assoc., Ltd., 21, Hurgate, Pickering; Woking Village and Mayford Allotments and Small Holdings Assoc., Ltd., High Street, Old Woking; Coychurch Lower Small Holdings and Allotments Assoc., Ltd., Shelf Farm, Coychurch, Bridgend; Oakdale Small Holdings Assoc., Ltd., I, The Pavement, Ashley Road, Upper Parkstone, Dorset; Working Men's Chubs: (4) Vale of Derwent Social Club, Ltd., Club House, Rowlands Gill, Newcastle-on-Tyne; West Stanley Workmen's Union, Club and Inst., Ltd., High Street, West Stanley, S.O., co. Durham; Chippenham and Dist. Constitutionel Club, Ltd., Foghamshire, Chippenham; Backworth Club, Ltd., Back-worth, Newcastle-on-Tyne. Productive Society: (1) Co-partner-ship Publishers, Ltd., 6, Bloomsbury Square, W.C. Mis-cellaneous: (2) Scotland. — Nil. Ireland. — I, viz., Agricultural Productive Society: (1) Ballinamore (New) Co-op. Creamery, Ltd., Ballinamore, co. Leitrim. Ltd., Ballinamore, co. Leitrim.
- Friendly Societies.—England and Wales.—28, viz., Woolston and Dist. Trades and Labour Club, Woolston, Southampton; Plaxtol Working Men's Club and Inst., Plaxtol, Sevenaks; Urmston Working Men's Club, Urmston, Manchester; Caversham Working Men's Social Club, Caversham; Warminster and Dist. Conservative Working Men's Club, Warminster; York, Layerthorpe and Dist. Working Men's Club, Warminster; York, Layerthorpe and Dist. Working Men's Club, York; Goldthorpe Recreation Working Men's Club, and Inst., Goldthorpe Recreation Working Men's Club, York; Goldthorpe Recreation Working Men's Club, Huddersfield; Hope Working Men's Club and Inst., Goldthorpe, Rotherham; Trafalgar Working Men's Club, Huddersfield; Hope Working Men's Club and Inst., Thrybergh, Rotherham; Frickley Colliery Working Men's Club and Inst., Thrybergh, Rotherham; Frickley Colliery Working Men's Club and Inst., Thrybergh, Rotherham; Frickley Colliery Working Men's Club and Inst., Thrybergh, Rotherham; South Wales and Monmouthshire Permanent Money Soc., Cardiff; Woolston Amalg. Medical Assoc., Woolston, Southampton; All Soul's Female Sick Benefit and Burial Tontine Soc., Liverpool; Hindley and Dist. Miners' Burial Soc., Hindley, Wigan; St. Elizabeth's Catholic Sick and Burial Soc., Litherland, Liverpool; Manchester and General Collecting Soc., Manchester; Council of the Metropolitan Borough of Hackney, Superannuation Scheme, Hackney, N.E.; British Guardian Collecting Soc., St. George's Circus, S.E.; St. John's No. 2, Sick Benefit Soc., Clerkenwell, E.C.; Honourable Soc of Ancient Potters, Holborn Bars, E.C.; Prospective Oddfellows Ind. Friendly Soc., Batley Carr, Dewsbury. Scottand.—Nil. Ireland.—Nil.
 (2) SOCIETIES AND UNIONS CEASING TO EXIST.

(2) SOCIETIES AND UNIONS CEASING TO EXIST.

	Notices Receiv		
	Commence- ment of Dissolution or Winding-up.	Termination of Dissolution or Winding-up,	Registry Cancelled
Trade Unions	2	••• 9	7 I
Friendly Societies	 I	23 14 8	6

Printed for His Majesty's Stationery Office by VEALE, CHIFFERIEL & Co., LTD., 31-37, Cursitor Street, London, E.C.; and to be purchased, either directly or through any Newsagent, from WYMAN & SONS, LTD., Fetter Lane, E.C., or OLIVER & BOYD, Tweeddale Court, Edinburgh; or E. PONSONEY, 116, Grafton Street, Dublin.—Price Id.—January, 1909.